PROGRAM GUIDE





WELCOME

Welcome to the 2011 APS-IPPC Joint Meeting in Honolulu, Hawaii!

Introducing a NEW look! Based on the success of this print piece last year, APS has expanded the contents and added more note pages at the back. The format of the former program book has been changed to a resource guide that provides session and poster content, exhibitor information, and recognition.

We hope you find these new formats a convenient way to navigate the annual meeting. APS would like to thank BASF Corporation for their contribution to making this guide possible!



GENERAL INFORMATION



New Mobile App – Now Available...App into the 2011 Joint Meeting! Connect now!

APS is introducing our mobile app for the 2011 APS-IPPC Joint Meeting. This app is available for iOS (iPhone and iPad) and Android devices. Blackberry users have access to a mobile website that will offer the same functionality.

The new app allows you to:

- Access general meeting information and maps
- View program schedule
- Gather information about sessions and speakers, and posters
- Create a personal schedule of people to meet, exhibitors to see, and sessions

Get the app....it's **FREE!** Search the app store for APS 2011; blackberry users go to mobileapp.apsnet.org

Registration Hours

Kamehameha Hall III Lobby

Saturday, August 6	12:00 – 6:00 p.m.
Sunday, August 7	7:00 a.m. – 6:30 p.m.
Monday, August 8	7:00 a.m. – 4:30 p.m.
Tuesday, August 9	7:00 a.m. – 1:00 p.m.
Wednesday, August 10	7:30 a.m. - 1:00 p.m.

Exhibit and Poster Hours

Kamehameha Hall III

Sunday, August 7

8:00 a.m. – 3:00 p.m.	Exhibit Set-Up
12:00 – 3:00 p.m.	Poster Set-Up
4:30 – 6:30 p.m.	Welcome Reception with Exhibitio
4:30 – 8:00 p.m.	Poster Viewing

Poster Viewing

Exhibits Open

Monday, August 8 7:30 a.m. – 8:00 p.m.

11:00 a.m. – 1:00 p.m.

11.00 u 1.00 p	Zimiono o pen
3:00 – 7:00 p.m.	Exhibits Open
3:30 – 8:00 p.m.	Poster Viewing
4:00 – 5:30 p.m.	Poster Authors Present-
	even-numbered posters
5:30 – 7:00 p.m.	Poster Authors Present—
	odd-numbered posters

Tuesday, August 9

7:30 - 9:00 a.m.	Coffee with the Exhibitors
7:30 – 11:30 a.m.	Exhibits Open
7:30 a.m. – 8:00 p.m.	Poster Viewing
12:00 – 3:00 p.m.	Exhibit Take-Down

Wednesday, August 10

8:00 – 10:00 a.m. Exhibit and Poster Take-Down

Concession Service Available

A variety of breakfast items, beverages, snacks, and lunches (hot and cold entrees) will be available for purchase at the convention center during the meeting on the 3rd floor.

Sunday, August 7	8:00 a.m2:00 p.m.
Monday, August 8	7:00 a.m3:00 p.m.
Tuesday, August 9	7:00 a.m1:00 p.m.
Wednesday, August 10	8:00 a.m3:00 p.m.
T 1 . 1	20 1.1

Lunch service begins at 10:30 a.m. daily.

2011 Abstracts—Available Online and at Printing Stations

Abstracts will **NOT** appear in printed form at the meeting. Searchable abstracts are available at www.apsnet.org/meet and abstract printing stations are available in the exhibit hall and in the meeting room area for your convenience.

Have a Job Opening? Looking for a Position?

The meeting is a perfect place for job networking. Post copies of your job/candidate information on the Job Board by registration. A one-on-one opportunity is available on Monday, August 8, during the Early Career Professionals Social, where candidates can hear first-hand from employers about various opportunities. Don't forget, the APSnet Job Center provides access to the most recent jobs and candidates year-round.

Be. Grow. Give with the APS Foundation

Check out the newly designed APS Foundation booth in the registration area, where donations are creating possibilities for plant pathology! Back by popular demand; buy your raffle ticket for a chance to win either a new Apple iPad or a Kindle eReader! The drawing will take place at 10:00 a.m. on Wednesday, August 10. Winners do not need to be present to win. All proceeds will support the APS FOUNDATION Foundation Endowment.



Growing Global Awareness One Bid at a Time!

What will you bid on during the 2011 OIP Silent Auction? This unique fundraising event includes hand-picked items from across the globe. Stop by anytime on Sunday, August 7, from 12:00 to 6:00 p.m. Support the OIP Global Experience Program!



Connect with Your Colleagues on the Happenings in Honolulu

A world-class meeting like this is exciting; connect and share your experience. Tweet using the hashtag #apsippc11, upload videos to www.youtube.com/plantdisease, or visit the APS Facebook page to create discussions, share photos, make comments, and post videos.

See What's New and On Sale in the APS PRESS Bookstore!

Check out new APS PRESS books from Rick Latin and Frank Dugan and a dozen other new titles in plant pathology. Shop early for best selection on all the new t-shirts this year; including a tee to bring home to a budding "Future Plant Pathologist." If you have a book idea, APS PRESS wants to hear about it and can help you publish your passion. While visiting the APS PRESS Bookstore, ask how the Compendium of Plant Disease Series is getting "smarter" in 2011.



Open Meeting Room

A small meeting room is available for use throughout the meeting at the convention center and at the Hilton Hawaiian Village. To check availability and location and to reserve a room, stop by the meeting Registration Desk.

Photo Release

Photographs will be taken during the meeting. By registering for this meeting, you agree to allow APS and IAPPS to use your photo in any of their publications or on their websites.

Dress

The official dress for the meeting is business casual.

Meeting Facilities

Hawaii Convention Center

1801 Kalakaua Avenue, Honolulu, HI 96815-1513 808.943.3500

Hilton Hawaiian Village

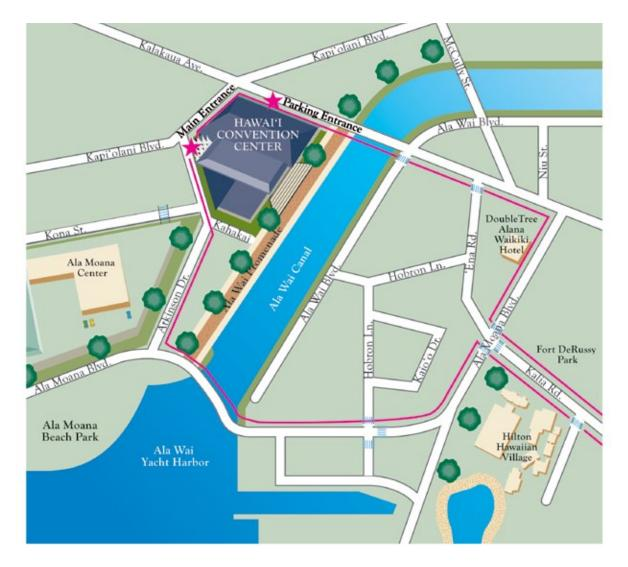
2005 Kalia Road, Honolulu, HI 96815 808.949.4321

DoubleTree by Hilton Alana Waikiki

1956 Ala Moana Blvd., Honolulu, HI 96815 808.941.7275



MEETING HOTELS AND CONVENTION CENTER



Directions to the Hawaii Convention Center from Joint Meeting Hotels

From the Hilton Hawaiian Village

Shortest walk: Take 'Ena Rd. to Kalakaua Avenue and go left. Stay on Kalakaua Avenue until you reach Kapi'olani Blvd. and go left.

For a longer stroll: Take Ala Moana Blvd. to Atkinson Dr. and go right.

From the Double Tree Hotel

Take Kalakaua Avenue to Kapi'olani Blvd. and go left.

The joint meeting takes place at the Hawaii Convention Center unless otherwise noted.

■ SATURDAY, AUGUST 6

_ 0, 11 0 11 2, 11 , 7 10 1		
3:30 a.m. –9:45 p.m.	Field Trip: Application of Biotechnology to	Offsite
	Meet the Challenges of Crop Production in the Tropics	
6:45 a.m. – 9:15 p.m.	Field Trip: Fruit, Vegetable, and Ornamental Field Tour	Offsite
7:30 a.m. – 4:00 p.m.	Workshop: DNA-Based Pathogen Detection Methods:	Offsite
	Ralstonia solanacearum, A Case Study	
8:00 a.m. – 12:00 p.m.	Workshop: KNOw New Pathogens: Why and How	S. Pacific 2, Hilton
	(Improving Infrastructure and Capacity to Predict, Detect,	
	and Respond to New Pest Introductions)	
8:00 a.m. – 4:00 p.m.	IPM CRSP Meeting	308 B
8:00 a.m. – 4:30 p.m.	Field Trip: Turfgrass Field Tour	Offsite
8:00 a.m. – 5:30 p.m.	Field Trip: Pre- and Postharvest Diseases of Tropical Fruit	Offsite
8:00 a.m. – 6:00 p.m.	Field Trip: Tropical Forest Pathology	Offsite
8:30 a.m. – 12:30 p.m.	CGIAR SP-IPM Strategy Meeting	308 A
10:00 a.m. − 12:00 p.m.	APS Office of International Programs (OIP) Board Meeting	302 A
10:00 a.m. − 1:00 p.m.	Leadership Opportunity: Start with Talent, Finish	S. Pacific 4, Hilton
	with Strength Workshop, sponsored by Monsanto	
12:00 – 3:00 p.m.	APS PRESS Board Meeting	302 B
12:00 – 6:00 p.m.	Registration	Main Lobby
1:00 – 3:30 p.m.	Workshop: Coordinated Agricultural Projects: Making	S. Pacific 1, Hilton
	CAPs Work for You!	
1:00 – 4:00 p.m.	Workshop: Contemporary Methods in Population Genetics	304 A
	for Plant Pathology	
1:00 – 4:00 p.m.	Workshop: Microbial Collections: Practice and Management	304 B
3:00 – 4:30 p.m.	APS Committee Chair/Vice Chair Orientation	321 AB
3:30 – 6:00 p.m.	APS Publications Board Meeting	302 B
4:00 – 6:00 p.m.	Microbial Forensics Interest Group	305 B
4:30 – 5:30 p.m.	First Timers' Orientation	301 B
5:00 – 6:30 p.m.	APS PDMR Editors' Meeting	S. Pacific 1, Hilton
5:30 – 8:30 p.m.	IPM for Feed the Future Workshop	S. Pacific 3, Hilton
6:30 – 8:00 p.m.	Committee Meetings	
	Bacteriology Committee	303 B
	 Chemical Control Committee 	302 B
	 Crop Loss Assessment and Risk Evaluation (CARE) 	302 A
	 Diseases of Ornamental Plants Committee 	305 A
	 Early Career Professionals Committee 	308 A
	Forest Pathology Committee	307 A
	• Genetics Committee	308 B
	Graduate Student Committee	321 AB
	 Molecular and Cellular Phytopathology Committee 	317 A
	Mycology Committee	304 A
	 Plant Pathogen and Disease Detection Committee 	301 B
	Teaching Committee	304 B
8:00 – 9:30 p.m.	Committee Meetings	
	Biotechnology Committee	302 A
	 Collections and Germplasm Committee 	303 B
	 Committee for Diversity and Equality 	317 A
	• Diagnostics Committee	317 B


■ SATURDAY, AUGUST 6 (continued)

• Emerging Diseases and Pathogens Special Committee,	321 AB
by invitation	
• Integrated Plant Disease Management Committee	305 A
Pathogen Resistance Committee	308 B
Phyllosphere Microbiology Committee	307 A
Postharvest Pathology Committee	301 B
Regulatory Plant Pathology Committee	304 A
Tropical Plant Pathology Committee	304 B
Vector-Pathogen Complexes Committee	305 B

■ SUNDAY, AUGUST 7

See Program Resource Book for Special and Technical Session Presentations.

· · · · · · · · · · · · · · · · · · ·		
7:00 – 8:30 a.m.	APS Auxiliary Meetings Board Breakfast	305 A
7:00 – 9:00 a.m.	APSnet Education Center Editorial Board Meeting	Sea Pearl 3, Hilton
7:00 – 9:00 a.m.	Vegetable Extension & Research Plant Pathologist'	306 A
	Breakfast, by invitation	
7:00 a.m. – 6:30 p.m.	Registration	Main Lobby
8:00 - 8:30 a.m.	Moderator Orientation	317 A
8:00 – 9:00 a.m.	APS Phytopathology Senior Editors' Meeting	S. Pacific 1, Hilton
8:00 – 9:00 a.m.	APS Plant Disease Senior Editors' Meeting	S. Pacific 2, Hilton
8:00 – 10:00 a.m.	Awards & Honors Committee Meeting, by invitation	303 B
8:00 a.m. – 3:00 p.m.	Exhibit Set-Up	Hall III
8:30 – 10:00 a.m.	Committee Meetings	
	Biological Control Committee	321 A
	 Epidemiology Committee 	305 B
	• Extension Committee	318 AB
	Host Resistance Committee	321 B
	• Industry Committee	326 AB
	 Mycotoxicology Committee 	325 AB
	 Nematology Committee 	317 B
	Seed Pathology Committee	324
	 Soil Microbiology and Root Diseases Committee 	323 A
	 Turfgrass Pathology Committee 	307 A
	Virology Committee	323 C
9:00 – 10:00 a.m.	IAPPS Opening General Session and Awards Ceremony	316 A
9:00 – 10:00 a.m.	APS Phytopathology Editorial Board Meeting	S. Pacific 1, Hilton
9:00 – 10:00 a.m.	APS Plant Disease Editorial Board Meeting	S. Pacific 2, Hilton







10:30 a.m. – 12:00 p.m.	APS Opening General Session and Awards & Honors Ceremony	Ballroom AB
12:00 – 1:00 p.m.	Lunch Break (with concessions)	
12:00 – 1:30 p.m.	Widely Prevalent Fungi Working Group	307 A
12:00 – 2:00 p.m.	APS Division Officers' Luncheon	305 B
12:00 – 3:00 p.m.	Poster Set-Up	Hall III
12:00 – 6:00 p.m.	APS-OIP Silent Auction	Main Lobby
12:15 – 3:00 p.m.	PMN Oversight Committee Meeting, by invitation	305 A
	Special Sessions	
1:00 – 4:00 p.m.	 The Developing Crisis, International Movement of Insects and Pathogens in Commercial Trade 	316 A
1:00 – 4:00 p.m.	 International Perspectives on IPM Education for Advancing Sustainable Agricultural Systems 	325 AB
1:00 – 4:00 p.m.	• Management of Insect-Transmitted Plant Virus Diseases in the Tropics	323 B
1:00 - 4:00 p.m.	• Omics Approaches for the Characterization of Interactions	319 AB
	Between Human Enteric Pathogens and Plants: A Plant Pathologists Perspective	
1:00 – 4:00 p.m.	Phytopathological Phreakonomics	323 A
1:00 – 4:00 p.m.	Plant Protection and Food Security in a Changing World	324
1:00 – 4:00 p.m.	Why Care About Crop Loss? Impacts on Science,	318 AB
•	Production, and Society	
	Technical Sessions	
1:00 – 4:00 p.m.	 New and Emerging Pests and Diseases 	317 A
1:00 – 4:00 p.m.	Plant-Fungal Interactions	323 C
1:00 – 4:15 p.m.	 PDM Chemical and Biological Control 	317 B
2:00 – 4:00 p.m.	APS Nominations Committee Meeting	303 B
3:00 – 4:00 p.m.	PMN Plant Health Progress Editorial Board Meeting, by invitation	305 A
3:00 – 5:00 p.m.	IAPPS Governing Board Meeting	307 A
4:00 – 4:45 p.m.	University Alumni Socials	313 ABC
	Cornell University	
	Iowa State University	
	Louisiana State University	
	Michigan State University	
	North Carolina State University	

continued





Ohio State University Old West Trails

Oregon State University Penn State University Purdue University University of Arkansas



■ **SUNDAY, AUGUST 7** (continued)

University of California, Davis
University of Florida
University of Georgia
University of Hawaii
University of Illinois
University of Minnesota
Washington State University

	Washington State University	
4:30 – 6:30 p.m.	APS PRESS Bookstore	Hall III
4:30 – 6:30 p.m.	Welcome Reception with Exhibition and Posters	Hall III
4:30 – 8:00 p.m.	Extended Time! Poster Viewing	Hall III
6:15 – 9:30 p.m.	Industry & Extension Social — Ali'I Kai Catermaran, Evening Sunset	Off site
·	Sail Dinner (buses depart from the main entrance to the convention center,	
	plan to arrive a minimum of 15 minutes prior to time listed)	
6:30 – 8:30 p.m.	Leadership Opportunity: Committee for Diversity and	306 A
•	Equality presents CULTURE SHOCK 101 and Social	

■ MONDAY, AUGUST 8

See Program Resource Book for Special and Technical Session Presentations.

3	,	
6:30 – 8:00 a.m.	Extension Plant Pathologists Breakfast	316 B
7:00 – 9:00 a.m.	IAPPS Governing Board Meeting	307 A
7:00 – 11:00 a.m.	APS Public Policy Board Meeting	321B
7:00 a.m. – 4:30 p.m.	Registration	Main Lobby
7:30 a.m. – 8:00 p.m.	Poster Viewing	Hall III
-	Special Sessions	
8:30 – 10:00 a.m.	• IPM and Biological Control of Insect Pests, Plant Pathogens, and Invasive Weeds in the Pacific Islands: Where Are We Heading?	325 AB
8:30 – 11:00 a.m.	• Schroth Faces of the Future in Nematology	323 C
8:30 – 11:30 a.m.	Biology and Molecular Biology of Closteroviruses	323 A
8:30 – 11:30 a.m.	• International Mycotoxin Issues in a Changing World	316 A
8:30 – 11:30 a.m.	• Invasive Weeds as a Threat to Agriculture and Human Health	324
8:30 – 11:30 a.m.	 Laboratory Methods for Detecting and Characterizing Fungicide Resistance 	319 AB
8:30 – 11:30 a.m.	What Else Is There? New Genes, Metabolites, and Regulatory Pathways Involved in Biocontrol by Bacteria	318 AB
	Technical Sessions	
8:30 – 11:30 a.m.	Epidemiology—Biology of Pathogens	317 A
8:30 – 11:45 a.m.	• Detection and Diagnosis of Plant Diseases	323 B
8:30 – 11:45 a.m.	• Fungicide Resistance and Efficacy	317 B
9:00 – 11:00 a.m.	APS Affiliates' Meeting	305 B
9:00 a.m. – 7:00 p.m.	APS PRESS Bookstore	Hall III
10:30 – 11:30 a.m.	APS Leadership Institute Committee Meeting	305 A
11:00 a.m. – 1:00 p.m.	Exhibits Open	Hall III
11:30 a.m. – 1:00 p.m.	Graduate Student & Industry Lunch	316 B

11:30 a.m. – 1:00 p.m.	Lunch Break (with concessions)	
11:30 a.m. – 1:00 p.m.	APS Pacific Division Lunch Meeting	316 C
11:30 a.m. – 1:00 p.m.	Curcurbit Downey Mildew ipmPIPE Luncheon	307 A
11:30 a.m. – 1:00 p.m.	Past Presidents' Lunch, by invitation	303 B
11:30 a.m. – 1:00 p.m.	Storkan-Hanes-McCaslin Research Foundation Luncheon	306 A
11:45 a.m. – 12:45 p.m.	USDA-ARS Meeting	308 AB
1:00 – 3:30 p.m.	Plenary Session: Implementing Change: Meeting Global	Ballroom AB
	Plant Protection Challenges	
3:00 − 7:00 p.m.	Exhibits Open	Hall III
3:30 – 4:30 p.m.	APS PRESS Book Signing Event - Meet Rick Latin, author of the	Hall III
	new bestselling Practical Guide to Turfgrass Fungicides	
3:30 – 5:00 p.m.	APS Divisional Forum	305 A
3:30 – 5:00 p.m.	Diagnostics Working Group	308 AB
3:30 – 6:00 p.m.	APS Office of Industry Relations (OIR) Board Meeting	305 B
3:30 – 8:00 p.m.	Extended Time! Poster Viewing	Hall III
	4:00 – 5:30 p.m., even-numbered poster authors present	
	5:30 – 7:00 p.m., odd-numbered poster authors present	
6:30 – 8:30 p.m.	Early Career Professionals' Social with Employer	308 AB
	Networking Opportunity	
6:30 – 8:30 p.m.	Graduate Student Social	316 C
7:00 – 8:00 p.m.	APS Journal Senior Editors' Reception, by invitation	321 A
7:00 – 10:00 p.m.	Ornamental Discussion Group	S. Pacific 1, Hilton

continued









■ TUESDAY, AUGUST 9

See Program Resource Book for Special and Technical Session Presentations.


7.00 0.20	ADCC A	221 4
7:00 – 8:30 a.m.	APS Sustaining Associates' Breakfast, by invitation	321 A
7:00 – 9:00 a.m.	APS Annual Meeting Board Meeting	305 A
7:00 – 9:00 a.m.	IAPPS Governing Board Meeting	307 A
7:00 a.m. – 12:00 p.m.	•	S. Pacific 3, Hilton
7:00 a.m. – 12:00 p.m.	APS Foundation Board Meeting, by invitation	303 B
7:00 a.m. – 1:00 p.m.	Registration	Main Lobby
7:30 - 9:00 a.m.	Small Fruit Diseases Workers' Discussion	308 AB
7:30 - 11:30 a.m.	Exhibits Open	Hall III
	7:30 – 9:00 a.m., Coffee with the Exhibitors	
7:30 a.m. – 4:30 p.m.	APS PRESS Bookstore	Hall III
7:30 a.m. – 8:00 p.m.	Extended Time! Poster Viewing	Hall III
	Special Sessions	
8:30 – 11:30 a.m.	 11th I. E. Melhus Graduate Student Symposium: "Today's Students Making a Difference in Plant Disease Epidemiology and Disease Management" 	323 C
8:30 – 11:30 a.m.	Ag and Food Biosecurity: A Decade of Progress and Reality	316 A
8:30 – 11:30 a.m.	Challenges to the Production and Distribution of Quality	318 AB
0.50 – 11.50 a.m.	Planting Materials, Seed, and Seed Systems for Farmers in Developing Countries	310 AD
8:30 – 11:30 a.m.	Fungal Comparative Genomics and the Impact of Next	323 A
	Generation Sequencing	
8:30 – 11:30 a.m.	New Products and Services	323 B
8:30 – 11:30 a.m.	Using Translational Biotechnology to Deploy Disease	319 AB
	Resistance Traits in Crop Plants	
8:30 – 11:45 a.m.	• Innovative Chemical and Biological Approaches to Plant Protectio	n 324
	Technical Sessions	0
8:30 – 11:30 a.m.	• IPM	317 A
8:30 – 11:30 a.m.	Microbial Ecology and Biological Control	325 AB
8:30 – 11:30 a.m.	Molecular Biology of Plant Viruses	317 B
11:30 a.m. – 1:00 p.m.	Lunch Break (with concessions)	0-7-
12:00 – 1:00 p.m.	APHIS Widely Prevalent Bacteria Committee Meeting,	307 A
12.00 1.00 p.m.	by invitation	30, 11
12:00 – 3:00 p.m.	Exhibit Take-Down	Hall III
	Open Afternoon to Participate in Organized Field Trips (all field to	
	depart from main entrance of the convention center, plan to arrive a minimum of 15 minutes prior to scheduled time listed)	T
12:00 – 6:30 p.m.	North Shore Field Trip to Waimea Valley	
12:00 – 6:45 p.m.	Diversified Agriculture of Central Oahu Field Trip	
12:30 – 4:30 p.m.	• Rainforest Hike Field Trip	
12:30 – 6:15 p.m.	Watershed Walk – Heeia Field Trip	
12:30 – 6:45 p.m.	Hawaiian Environment from a Hawaiian Perspective Field Trip	
1:00 – 4:30 p.m.	Nalo Farms Field Trip	
1:00 – 5:00 p.m.	Bishop Museum Behind-the-Scenes Field Trip	
1:00 – 5:00 p.m.	Lyon Arboretum and Botanical Garden Field Trip	
1:00 – 5:15 p.m.	Botanical Gardens Old and New Field Trip	
1:00 – 7:30 p.m.	Hawaiian Fungal Foray (APS member-organized field trip)	
1.00 / .50 p.m.	Tamanan Lungai Lotay (1110 member-organized neid tilp)	

■ WEDNESDAY, AUGUST 10

See Program Resource Book for Special and Technical Session Presentations.

7:00 – 8:30 a.m.	Food Safety Working Group	S. Pacific 2, Hilton
7:00 – 9:00 a.m.	IAPPS Governing Board Meeting	307 A
7:30 a.m. – 1:00 p.m.	Registration	Main Lobby
8:00 - 10:00 a.m.	Exhibit Take-Down	Hall III
8:00 – 10:00 a.m.	Poster Take-Down	Hall III
8:00 – 10:00 a.m.	APS Office of International Programs (OIP) Board Meeting	321 B
8:00 – 11:00 a.m.	APS PRESS Bookstore	Hall III
	Special Sessions	
8:30 – 11:30 a.m.	 Better Use of Entomopathogenic Microbes in IPM 	323 C
8:30 – 11:30 a.m.	 Crop Health Management for Food Safety and 	319 AB
	Agroecosystem Health in Developing Countries	
8:30 – 11:30 a.m.	 Current Advances of Molecular Plant Pathology in China 	323 A
8:30 – 11:30 a.m.	 Pesticide Resistance in Agriculture—A Global Issue 	316 A
8:30 – 11:30 a.m.	Tropical Forest Pathology	317 A
8:30 – 11:45 a.m.	 New and Emerging Technologies in Turfgrass Disease 	324
	Management	
8:30 – 11:45 a.m.	• Digital Identification Tools: Their Role in Biosecurity and	318 AB
	Pest Management	
	Technical Sessions	
8:30 – 11:00 a.m.	 Induced Plant Response and Disease Resistance 	325 AB
8:30 – 11:30 a.m.	Biology of Plant Pathogens: Fungi	323 B
8:30 – 11:30 a.m.	 Diseases of Horticultural Crops and Forests 	317 B

continued











■ WEDNESDAY, AUGUST 10 (continued)

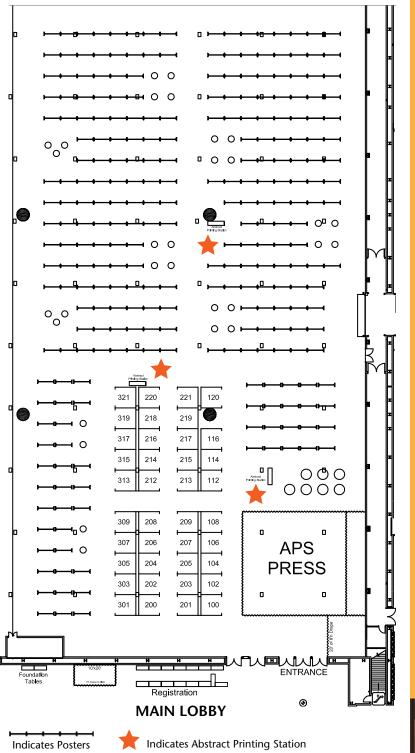
9:00 – 11:00 a.m.	APS Membership Forum Meeting	326 AB
9:30 – 11:30 a.m.	APS 2012 Program Planning Meeting	321 A
11:30 a.m. – 1:00 p.m.	Lunch Break (with concessions)	
11:30 a.m. – 1:00 p.m.	APS Phytopathology News Advisory Committee Meeting	Offsite
11:30 a.m. – 2:00 p.m.	APS Council Meeting	Executive Mtg Rm
-	Special Sessions	
1:00 – 4:00 p.m.	Disease Complex Between Nematodes and Other Plant	325 AB
	Pathogens	
1:00 – 4:00 p.m.	 IPM Program for Vegetable Crops in the Tropics and 	324
	Opportunities for IPM Graduates	
1:00 – 4:00 p.m.	 MRLs: A Growing Agricultural Export Issue 	323 B
1:00 – 4:00 p.m.	 Parasitic Weeds—The Drawback of the Hungry World 	316 A
1:00 – 4:00 p.m.	 Role of Fatty Acids and Lipids in Host-Pathogen Interactions 	323 A
1:00 – 4:00 p.m.	 Technology Outlook: Detection Innovations and Successes 	319 AB
1:00 – 4:00 p.m.	 Wheat Blast—A Potential Threat to Global Wheat Production 	323 C
	Technical Sessions	
1:00 – 4:00 p.m.	 Entomology and Insect Vectors 	317 B
1:00 – 4:00 p.m.	 Molecular Biology of Bacteria and Nematodes 	317 A
1:00 – 4:15 p.m.	 Pathogen Population Genetics 	318 AB
1:30 – 4:00 p.m.	APS Office of Public Relations & Outreach (OPRO)	307 A
	Board Meeting	
6:00 – 9:00 p.m.	New Day and Time! Final Night Luau & Polynesian Spectacula	r Rooftop,
		4th Floor







EXHIBIT HALL III FLOOR PLAN



See Program Resource Book for exhibitor descriptions.

EXHIBITORS

Listed in numerical order.

Listeu	in numerical order.
100/201	Agdia, Inc.
102	Gylling Data Management Inc.
104	AC Diagnostics, Inc.
106	Dow AgroSciences LLC
108/209	EnviroLogix, Inc.
112/213	BASF Corporation
114	British Society for Plant
	Pathology
116	Conviron
120	Microbiology International
200/301	Bayer CropScience
202	Environmental Growth Chambe
203	Campbell Scientific
204	IAPPS
205	APS 2012 Annual Meeting
206	CABI
208/309	Dupont Crop Protection
212	Natural Industries
214	APS Diagnostics
216	APS Office of Public Relations
	& Outreach (OPRO)
218	APS Public Policy Board
219	N.A. Cobb Foundation
220	Bio Chambers Inc.
221	BigC Dino Lite Scopes
303	National Plant Diagnostic
	Network (NPDN)
305	BIOREBA AG/Eurofins STA
	Laboratories
307	LemnaTec GmbH
313	American Peat Technology LLC
315	Percival Scientific, Inc.
317	Burkard Manufacturing
319	Springer



Spectrum Technologies, Inc.

321

POSTER SCHEDULE AND TITLES BY CATEGORY

Taking photographs of poster content is strictly prohibited without permission of the author(s). **See the Program Resource Book for poster titles and author information.** For abstracts, visit the abstract printing stations onsite or the meeting website at **www.apsnet.org/meetings**.

Biology of Plant Pathogens Bacteria: Systematics/Evolution/Ecology 1–16 Fungi: Systematics/Evolution/Ecology 17–51 Nematodes: Systematics/Evolution/Ecology 52–57 Phytoplasmas/Spiroplasmas/Isatidious Prokaryotes 58–66 Postharvest Pathology and Mycotoxicology 67–75 Viruses: Systematics/Evolution/Ecology 76–90 Disease Sof Plants Crop Loss Assessment 91–97 Disease Systematics/Evolution/Ecology 98–174 Diseases: Cereals, Field, and Fiber Crops 175–225 Diseases: Cereals, Field, and Fiber Crops 175–225 Diseases: Turits and Nuts 226–261 Diseases: Turitis and Nuts 226–261 Diseases: Vegetables 302–336 Diseases: Vegetables 302–336 Forest Pathology 327–339 Seed Pathology 340–341 Tropical Plant Pathology 342–351 Emerging Pests/Invasive Species Emerging Pests/Invasive Species 352–356 Insects 357–363 Plant Pathogens 400–438 <td< th=""><th>POSTER CATEGORIES</th><th>Poster Numbers</th></td<>	POSTER CATEGORIES	Poster Numbers
Fungi: Systematics/Evolution/Ecology	Biology of Plant Pathogens	
Fungi: Systematics/Evolution/Ecology	Bacteria: Systematics/Evolution/Ecology	1–16
Nematodes: Systematics/Evolution/Ecology 52–57 Phytoplasmas/Spiroplasmas/Fastidious Prokaryotes 58–66 Postharvest Pathology and Mycotoxicology 76–75 Viruses: Systematics/Evolution/Ecology 76–90 Diseases of Plants Crop Loss Assessment 91–97 Disease Detection and Diagnosis 98–174 Diseases: Cereals, Field, and Fiber Crops 175–225 Diseases: Turits and Nuts 262–283 Diseases: Turitgrasses 284–301 Diseases: Urgrasses 284–301 Diseases: Vegetables 302–326 Forest Pathology 340–341 Tropical Plant Pathology 340–341 Emerging Pests/Invasive Species Emerging Pests/Invasive Species 352–356 Insects 357–363 Plant Pathogens 364–397 Weeds 398–399 Entomology Entomology 400–438 Epidemiology/Ecology/Environmental Biology of Pathogens Bacteria 439–454 Biology 498 Climate Change		
Phytoplasmas/Spiroplasmas/Fastidious Prokaryotes 78-66 Postharvest Pathology and Mycotoxicology 76-75 75 75 75 75 75 75 75	e.	
Postharvest Pathology and Mycotoxicology Viruses: Systematics/Evolution/Ecology Diseases of Plants Crop Loss Assessment Pisease Detection and Diagnosis Piseases: Fruits and Nuts Piseases: Fruits and Nuts Piseases: Ornamentals Piseases: Ornamentals Piseases: Turfgrasses Piseases: Turfgrasses Piseases: Turfgrasses Piseases: Vegetables Porest Pathology Porest Pathology Porest Pathology Porests/Invasive Species Emerging Pests/Invasive Species Emerging Pests/Invasive Species Plant Pathogens Pathology Entomology Ent	•	
Diseases of Plants 76-90 Crop Loss Assessment 91-97 Disease Detection and Diagnosis 98-174 Diseases: Cereals, Field, and Fiber Crops 175-225 Diseases: Fruitis and Nuts 226-261 Diseases: Ornamentals 262-283 Diseases: Vegetables 302-326 Forest Pathology 327-339 Seed Pathology 340-341 Tropical Plant Pathology 342-351 Emerging Pests/Invasive Species 357-363 Emerging Pests/Invasive Species 357-363 Plant Pathogens 364-397 Weeds 398-399 Entomology 400-438 Entomology 400-438 Epidemiology/Ecology/Environmental Biology of Pathogens 439-454 Biology 400-438 Epidemiology 493-454 Biology 493-497 Ecology 498 Nematodes 499-503 Pathogen: Vector Interactions 504-510 Phyllosphere/Rhizosphere Microbiology and Ecology 511-528 Population Genetics		67–75
Crop Loss Assessment 91–97 Disease Detection and Diagnosis 98–174 Diseases: Cercals, Field, and Fiber Crops 175–225 Diseases: Futits and Nuts 260–261 Diseases: Ornamentals 262–283 Diseases: Turfgrasses 284–301 Diseases: Vegetables 302–326 Forest Pathology 327–339 Seed Pathology 340–341 Tropical Plant Pathology 342–351 Emerging Pests/Invasive Species Emerging Pests/Invasive Species 352–356 Insects 357–363 Plant Pathogens 364–397 Weeds 398–399 Entomology Entomology 400–438 Epidemiology/Ecology/Environmental Biology of Pathogens Bacteria 439–454 Biology 455–492 Climate Change 493–497 Ecology 498 Nematodes 499–503 Pathogen: Vector Interactions 504–510 Phyllosphere/Rhizosphere Microbiology and Ecology 511–528 Population Genetics	e e.	
Disease Detection and Diagnosis 98–174 Diseases: Cereals, Field, and Fiber Crops 175–225 Diseases: Fruits and Nuts 226–261 Diseases: Ornamentals 262–283 Diseases: Turfgrasses 284–301 Diseases: Vegetables 302–326 Forest Pathology 327–339 Seed Pathology 340–341 Tropical Plant Pathology 342–351 Emerging Pests/Invasive Species Emerging Pests/Invasive Species 357–363 Plant Pathogens 364–397 Weeds 398–399 Entomology Entomology 400–438 Epidemiology/Ecology/Environmental Biology of Pathogens Bacteria 439–454 Biology 455–492 Climate Change 493–497 Ecology 498 Nematodes 499–503 Pathogen: Vector Interactions 504–510 Phyllosphere/Rhizosphere Microbiology and Ecology 511–528 Population Genetics 529–552	Diseases of Plants	
Disease Detection and Diagnosis 98–174 Diseases: Cereals, Field, and Fiber Crops 175–225 Diseases: Fruits and Nuts 226–261 Diseases: Ornamentals 262–283 Diseases: Turfgrasses 284–301 Diseases: Vegetables 302–326 Forest Pathology 327–339 Seed Pathology 340–341 Tropical Plant Pathology 342–351 Emerging Pests/Invasive Species Emerging Pests/Invasive Species 357–363 Plant Pathogens 364–397 Weeds 398–399 Entomology Entomology 400–438 Epidemiology/Ecology/Environmental Biology of Pathogens Bacteria 439–454 Biology 455–492 Climate Change 493–497 Ecology 498 Nematodes 499–503 Pathogen: Vector Interactions 504–510 Phyllosphere/Rhizosphere Microbiology and Ecology 511–528 Population Genetics 529–552	Crop Loss Assessment	91–97
Diseases: Cereals, Field, and Fiber Crops 175–225 Diseases: Fruits and Nuts 226–261 Diseases: Ornamentals 262–283 Diseases: Turifgrasses 284–301 Diseases: Vegetables 302–326 Forest Pathology 327–339 Seed Pathology 340–341 Tropical Plant Pathology 342–351 Emerging Pests/Invasive Species Emerging Pests/Invasive Species 357–363 Plant Pathogens 364–397 Weeds 398–399 Entomology Entomology 400–438 Epidemiology/Ecology/Environmental Biology of Pathogens Bacteria 439–454 Biology 455–492 Climate Change 493–497 Ecology 498 Nematodes 499–503 Pathogen: Vector Interactions 504–510 Phyllosphere/Rhizosphere Microbiology and Ecology 511–528 Population Genetics 529–552	•	
Diseases: Fruits and Nuts 226–261 Diseases: Ornamentals 262–283 Diseases: Turfgrasses 284–301 Diseases: Vegetables 302–326 Forest Pathology 340–341 Tropical Plant Pathology 340–341 Tropical Plant Pathology 342–351 Emerging Pests/Invasive Species 352–356 Insects 357–363 Plant Pathogens 364–397 Weeds 398–399 Entomology 400–438 Epidemiology/Ecology/Environmental Biology of Pathogens 439–454 Biology 455–492 Climate Change 493–497 Ecology 498 Nematodes 499–503 Pathogen: Vector Interactions 504–510 Phyllosphere/Rhizosphere Microbiology and Ecology 511–528 Population Genetics 529–552	· · · · · · · · · · · · · · · · · · ·	175–225
Diseases: Turfgrasses 284–301 Diseases: Vegetables 302–326 Forest Pathology 327–339 Seed Pathology 340–341 Tropical Plant Pathology 342–351 Emerging Pests/Invasive Species Emerging Pests/Invasive Species 352–356 Insects 357–363 Plant Pathogens 364–397 Weeds 398–399 Entomology 400–438 Epidemiology/Ecology/Environmental Biology of Pathogens 400–438 Epidemiology/Ecology/Environmental Biology of Pathogens 439–454 Biology 455–492 Climate Change 493–497 Ecology 498 Nematodes 499–503 Pathogen: Vector Interactions 504–510 Phyllosphere/Rhizosphere Microbiology and Ecology 511–528 Population Genetics 529–552		226-261
Diseases: Vegetables Forest Pathology Seed Patholog	Diseases: Ornamentals	
Diseases: Vegetables Forest Pathology Seed Patholog	Diseases: Turfgrasses	284-301
Seed Pathology 340–341 Tropical Plant Pathology 342–351 Emerging Pests/Invasive Species 352–356 Insects 357–363 Plant Pathogens 364–397 Weeds 398–399 Entomology 400–438 Epidemiology/Ecology/Environmental Biology of Pathogens 439–454 Biology 455–492 Climate Change 493–497 Ecology 498 Nematodes 499–503 Pathogen: Vector Interactions 504–510 Phyllosphere/Rhizosphere Microbiology and Ecology 511–528 Population Genetics 529–552	· · · · · · · · · · · · · · · · · · ·	302-326
Tropical Plant Pathology Emerging Pests/Invasive Species Emerging Pests/Invasive Species Insects 357–363 Plant Pathogens 364–397 Weeds 398–399 Entomology Entomology Entomology Entomology Entomology 400–438 Epidemiology/Ecology/Environmental Biology of Pathogens Bacteria 439–454 Biology 455–492 Climate Change 493–497 Ecology 498 Nematodes 499–503 Pathogen: Vector Interactions 504–510 Phyllosphere/Rhizosphere Microbiology and Ecology Population Genetics 529–552	Forest Pathology	327-339
Emerging Pests/Invasive Species Emerging Pests/Invasive Species Insects Insec	Seed Pathology	340-341
Emerging Pests/Invasive Species 352–356 Insects 357–363 Plant Pathogens 364–397 Weeds 398–399 Entomology 400–438 Epidemiology/Ecology/Environmental Biology of Pathogens Bacteria 439–454 Biology 455–492 Climate Change 493–497 Ecology 498 Nematodes 499–503 Pathogen: Vector Interactions 504–510 Phyllosphere/Rhizosphere Microbiology and Ecology 511–528 Population Genetics 529–552	Tropical Plant Pathology	342–351
Insects 357–363 Plant Pathogens 364–397 Weeds 398–399 Entomology Entomology 400–438 Epidemiology/Ecology/Environmental Biology of Pathogens Bacteria 439–454 Biology 455–492 Climate Change 493–497 Ecology 498 Nematodes 499–503 Pathogen: Vector Interactions 504–510 Phyllosphere/Rhizosphere Microbiology and Ecology Population Genetics 529–552	Emerging Pests/Invasive Species	
Insects 357–363 Plant Pathogens 364–397 Weeds 398–399 Entomology Entomology 400–438 Epidemiology/Ecology/Environmental Biology of Pathogens Bacteria 439–454 Biology 455–492 Climate Change 493–497 Ecology 498 Nematodes 499–503 Pathogen: Vector Interactions 504–510 Phyllosphere/Rhizosphere Microbiology and Ecology Population Genetics 529–552	Emerging Pests/Invasive Species	352-356
Weeds 398–399 Entomology Entomology 400–438 Epidemiology/Ecology/Environmental Biology of Pathogens Bacteria 439–454 Biology 455–492 Climate Change 493–497 Ecology 498 Nematodes 499–503 Pathogen: Vector Interactions 504–510 Phyllosphere/Rhizosphere Microbiology and Ecology Population Genetics 529–552		
Entomology Entomology 400–438 Epidemiology/Ecology/Environmental Biology of Pathogens Bacteria 439–454 Biology 455–492 Climate Change 493–497 Ecology 498 Nematodes 498 Nematodes 499–503 Pathogen: Vector Interactions 504–510 Phyllosphere/Rhizosphere Microbiology and Ecology Population Genetics 529–552	Plant Pathogens	364-397
Entomology Ecology/Environmental Biology of Pathogens Bacteria 439–454 Biology 455–492 Climate Change 493–497 Ecology 498 Nematodes 499–503 Pathogen: Vector Interactions 504–510 Phyllosphere/Rhizosphere Microbiology and Ecology Population Genetics 529–552	C	398–399
Entomology Ecology/Environmental Biology of Pathogens Bacteria 439–454 Biology 455–492 Climate Change 493–497 Ecology 498 Nematodes 499–503 Pathogen: Vector Interactions 504–510 Phyllosphere/Rhizosphere Microbiology and Ecology Population Genetics 529–552	Entomology	
Bacteria 439–454 Biology 455–492 Climate Change 493–497 Ecology 498 Nematodes 499–503 Pathogen: Vector Interactions 504–510 Phyllosphere/Rhizosphere Microbiology and Ecology 511–528 Population Genetics 529–552		400–438
Bacteria 439–454 Biology 455–492 Climate Change 493–497 Ecology 498 Nematodes 499–503 Pathogen: Vector Interactions 504–510 Phyllosphere/Rhizosphere Microbiology and Ecology 511–528 Population Genetics 529–552	Epidemiology/Ecology/Environmental Biology of Pathogens	
Biology455–492Climate Change493–497Ecology498Nematodes499–503Pathogen: Vector Interactions504–510Phyllosphere/Rhizosphere Microbiology and Ecology511–528Population Genetics529–552		439_454
Climate Change493–497Ecology498Nematodes499–503Pathogen: Vector Interactions504–510Phyllosphere/Rhizosphere Microbiology and Ecology511–528Population Genetics529–552		
Ecology498Nematodes499–503Pathogen: Vector Interactions504–510Phyllosphere/Rhizosphere Microbiology and Ecology511–528Population Genetics529–552	e.	
Nematodes 499–503 Pathogen: Vector Interactions 504–510 Phyllosphere/Rhizosphere Microbiology and Ecology 511–528 Population Genetics 529–552		
Pathogen: Vector Interactions 504–510 Phyllosphere/Rhizosphere Microbiology and Ecology 511–528 Population Genetics 529–552	•	
Phyllosphere/Rhizosphere Microbiology and Ecology Population Genetics 511–528 529–552		
Population Genetics 529–552		

IPM/Biocontrol/Plant Disease Management (PDM)

Insects/Nematodes	558-578
IPM	579-586
IPM: Biocides and Chemical Control	587–615
PDM: Field and Row Crops	616–630
PDM: Fruits and Nuts	631–682
PDM: GMO	683–688
PDM: Host Resistance	689–693
PDM: Ornamentals	694–696
PDM: Postharvest Diseases	697-703
PDM: Small Grains	704–739
PDM: Soilborne and Seed Diseases	740-762
PDM: Solanaceous Crops	763–792
PDM: Vegetables	793–816
Weeds	817-824

Molecular/Cellular/Plant-Microbe Interactions


Bacteria	825–879
Fungi	880–961
Nematodes	962–963
Viruses	964–1015

Professionalism/Outreach /Industry/Genetic Engineering

Professionalism/Outreach 1016–1021

Weed Science

Weed Science 1022–1026













MEETING HIGHLIGHT

IAPPS General Session and Awards Ceremony

Sunday, August 7, 9:00 – 10:00 a.m.; Convention Center – 316 A, 3rd floor

APS Opening General Session and Awards & Honors Ceremony

Sunday, August 7, 10:30 a.m. – 12:00 p.m.; Convention Center – Ballroom AB, 4th floor

This is your official welcome to Honolulu, Hawaii! Get together with friends and fellow scientists from around the world as your society recognizes colleagues with awards and honors for their work throughout the year. Hear about accomplishments and goals for the society from your leaders, honor those who have left our ranks in the past year, and learn what to expect at this year's meeting.

Plenary Session

Monday, August 8, 1:00 – 3:30 p.m.; Convention Center – Ballroom AB, 4th floor

Implementing Change: Meeting Global Plant Protection Challenges

This Plenary Session will reflect the breadth and depth of two leading scientific societies that focus on plant health, APS and IAPPS, and will examine issues in research, outreach, education, and funding that are impacting our science and efforts to address societal needs.



Roger Beachy

"Sustainable Production and Protection of Global Agriculture: Advancing Science and Technology Amidst Changes in Climate and Policy", Former Director, National Institute of Food and Agriculture, USDA and President Emeritus, Donald Danforth Plant Science Center



Richard Tapia

"Educating America's Future Educators, Director, Center for Excellence and Equity in Education, Rice University, U.S.A.



Elske van de Fliert

"Communicating IPM for Implementation in Farmers' Fields in Southeast AsiaPast Lessons, Future Strategies", Co-Director, Center for Communication and Social

Change, University of Queensland, Australia



Robert Zeigler

"Trends in Rice Supply and Demand and their Implications for Plant Protection", Director General, IRRI, U.S.A.

New Day and Time! Final Night Luau & Polynesian Spectacular

Wednesday, August 10, 6:00 – 9:00 p.m.; Convention Center – Rooftop, 4th floor

No visit to Hawaii is complete without an opportunity to participate in a Hawaiian luau under the stars! Featuring traditional island food and a Polynesian show of cultural dances, this is an evening you must attend! Ticket to event and drink ticket are included with full registration. Guests' tickets are available for purchase at the Registration Desk.

