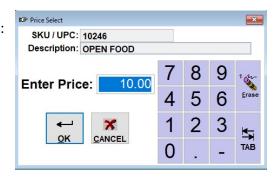


## **Credit Card Refund or Cash Refund**

Click the "OPEN FOOD" button:



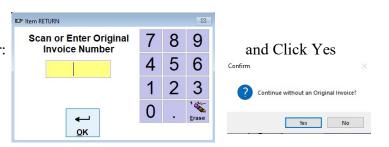
And enter the amount of the refund:



Enter "R" for return or Select "Return Items" from the Options Button:



Click OK to bypass the Original Invoice Number:



Click OK to continue:



The transaction will look like this:

Lin Descr	iption Qty	Price	%Disc	Total
1 OPEN FOOD	-1	10.00	0.00	-10.00
2 Returned without an Invo	pice (	0.00	0.00	0.00



## **Credit Card Refund or Cash Refund**

Click the Credit Card button for a Credit Card Refund: WISA

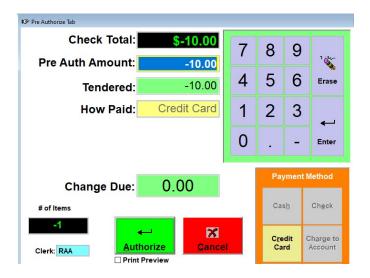


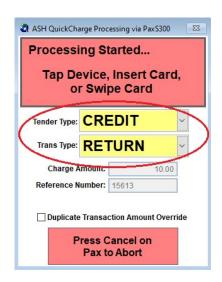
OR

The Total button for a Cash Refund:



## Credit Card Refund:





## Cash Refund:

