Township Trustees of Schools

TOWNSHIP 38 NORTH, RANGE 12 EAST www.lyonstto.net

BOARD OF SCHOOL TRUSTEES Michael S. Thiessen, President Shakana L. Kirksey-Miller, Trustee Jessica A. Doherty, Trustee

6438 Joliet Road, Unit 103 Countryside, IL 60525 Phone 708-352-4480 Fax 708-888-5651

NOTICE

NOTICE OF A REGULAR MEETING OF THE BOARD OF TRUSTEES OF THE LYONS TOWNSHIP SCHOOL TREASURER'S OFFICE

January 31, 2023 – 6:00 P.M.

The Board of Township Trustees of Schools, Range 38 North, Range 12 East, Illinois (Lyons Township) have called a meeting on January 31, 2023, at 6:00 P.M., at the Lyons Township School Treasurer's Office, 6438 Joliet Road, Unit 103, Countryside, IL 60525.

AGENDA

- 1. Call to Order & Roll Call
- 2. Pledge of Allegiance
- 3. Public Comments
- 4. Review/Approval of Minutes

Board of School Trustees review and approval of the Lyons Township School Treasurer's minutes of:

- December 20, 2022 LTTO Open Meeting
- 5. Review/Approval of Payables List

Board of School Trustees approval and ratification for the payment of expenses is requested for the Lyons Township School Treasurer's payables in the amount of

- January 31, 2023 \$ 22,134.88
- 6. <u>Motion to suspend the Meeting for the purpose of entering Closed Session</u>
 - Illinois Open Meetings Act, (5 ILCS 120/2 (c)(3), "The selection of a person to fill a public office, as defined in this Act, including a vacancy in a public office, when the public body is given power to appoint under law or ordinance, or the discipline, performance or removal of the occupant of a public office, when the public body is given power to remove the occupant under law or ordinance."
- 7. <u>Motion to reconvene the Meeting of the Board of Trustees</u>

- 8. <u>Motion to Appoint a Trustee Member of Schools to fill the Trustee vacancy until the April 4, 2023 Consolidated Election</u>
- 9. Motion to Appoint the North Lyons Township Trustee Member of Schools to fill the vacancy selected by the Board of Education Members of Western Springs School District 101, LaGrange School District 102, Lyons School District 103, LaGrange School District 105, LaGrange Highlands School District 106, and Pleasantdale School District 107 until December 31, 2023
- 10. Motion to Appoint the South Lyons Township Trustee Member of Schools to fill the vacancy selected by the Board of Education Members of Summit School District 104, Willow Spring School District 108, Indian Springs School District 109, and Argo Community High School District 217 until December 31, 2023
- 11. Motion to Appoint the School Board President Trustee Member of Schools to fill the vacancy selected by the Board of Education Members of Summit School District 104, Willow Spring School District 108, Indian Springs School District 109, and Argo Community High School District 217 until December 31, 2023
- 12. Oath of Office for Appointed Trustees of the Board of Trustees
- 13. FY2022 Audit Presentation Miller Cooper & Co.
- 14. Accept the FY2022 Lyons Township School Treasurer's Audit
- 15. Treasurer's Report
- 16. Review the Lyons Township Treasurer's Financial Reports

Board of School Trustees discussion and review of the Lyons Township School Treasurer's financial statements for the following months as presented.

- December 2022
- 17. Review/Approval of Review School Districts Official Records

Board of School Trustees discussion and review of the Lyons Township Schools and Coop's financial records for:

• November 2022

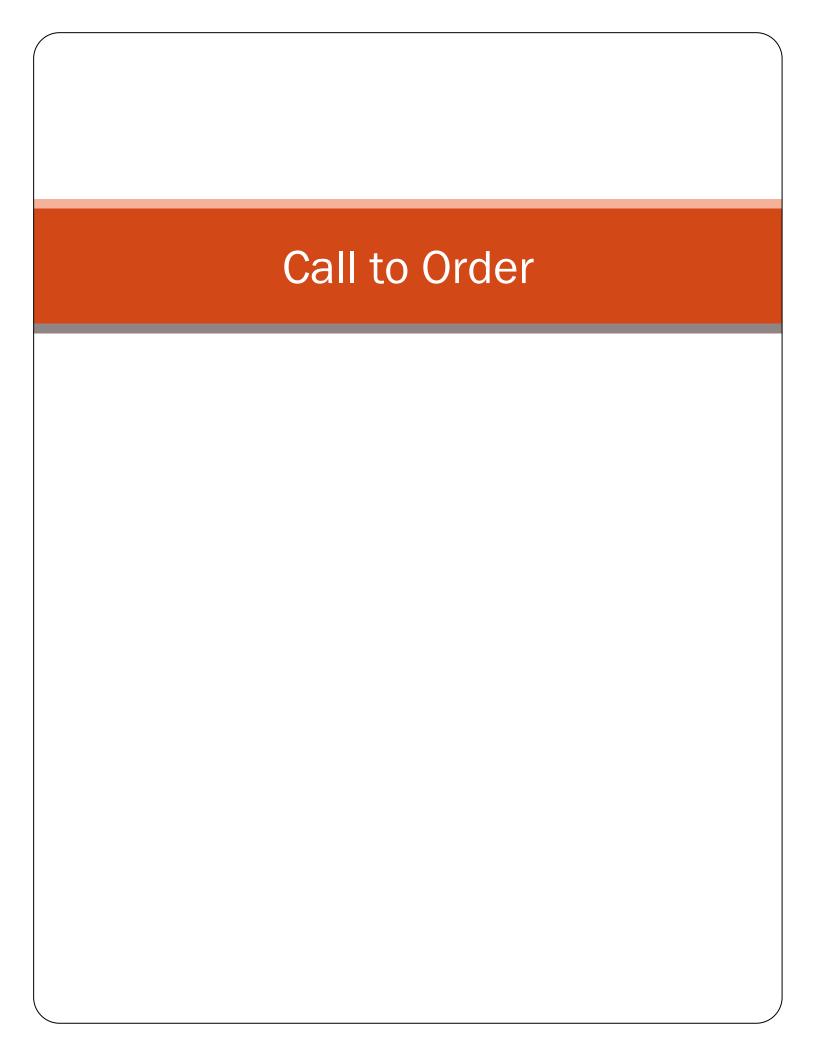
NEW BUSINESS:

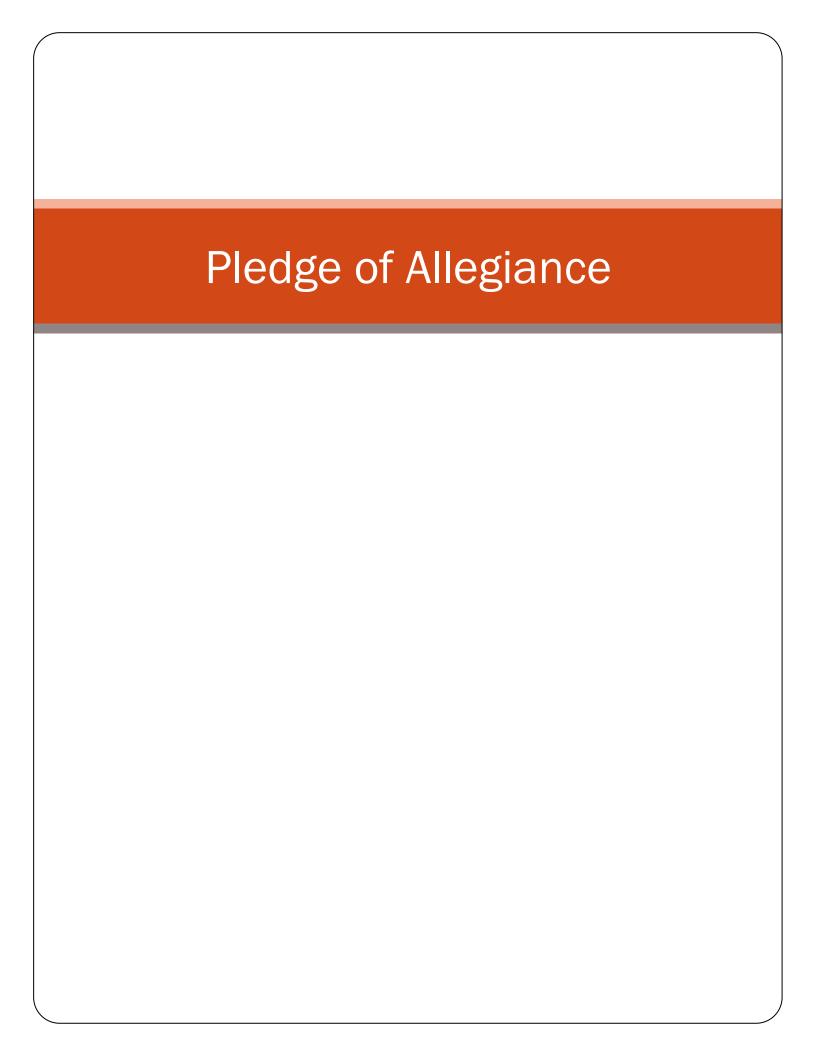
18. Quarterly Investment Report – December 31, 2022

- 19. Semi-Annual Review of Closed Session Minutes
- 20. FY2023 Board of School Trustees Future Meeting Dates

OLD BUSINESS:

- 21. Pro-Rata Receivables FY2021
- 22. Cook County Property Tax Collection Delay FY2023
 - Cook County Tax Distribution
- 23. Motion to suspend the Board Meeting for the purpose of entering Closed Session
 - *Illinois Open Meetings Act, (5 ILCS 120/2 (c)(1),* "Discussion on the appointment, employment, compensation, discipline, performance or dismissal of specific employees of the public body."
 - *Illinois Open Meetings Act, (5 ILCS 120/2 (c)(11)*, "Litigation, when an action against, affecting or on behalf of the particular public body has been filed and is pending before a court or administrative tribunal, or when the public body finds that an action is probable or imminent, in which case the basis for the finding shall be recorded and entered into the minutes of the closed meeting."
 - *Illinois Open Meetings Act, (5 ILCS 120/2(c)(21)*, "Discussion of minutes of meetings lawfully closed under this Act, whether for the purposes of approval by the body of the minutes or semi-annual review of the minutes as mandated by Section 2.06."
- 24. Motion to reconvene the Board Meeting of the Board of Trustees
- 25. Action as a result of Closed Session
- 26. Adjournment







Review/Approval of Minutes

December 20, 2022 – TTO Open Meeting

Review/Approval of Payables List

- January 31, 2023 \$22,134.88
- > Total Amount \$ 22,134.88

LYONS TOWNSHIP TRUSTEE OF SCHOOLS VOUCHER

Voucher No: 1056 Voucher Date: 01/31/2023 Prepared By: Brigid Murphy

Printed: 01/27/2023 09:35:17 AM

LYONS TOWNSHIP TRUSTEE OF SCHOOLS is hereby authorized to draw warrants against LYONS TOWNSHIP TRUSTEE OF SCHOOLS funds for the sum of \$22,134.88 on account of obligations incurred for value received in services and for materials as shown below for period July 1, 2022 to June 30, 2023 (period cannot overlap fiscal year end.)

I certify that this claim is just and correct, and the services and/or materials herein represented have been received during the period listed above. All items are properly coded and not in excess of the budget.

Michael S. Thiessen	Board President
Shakana L. Kirksey-Miller	Trustee
Jessica A. Doherty	Trustee

LYONS TOWNSHIP TRUSTEE OF SCHOOLS

Fund Amount 10 EDUCATION \$22,134.88

\$22,134.88

Created By: 1715.bmurphy Posted By: 1715.bmurphy Date: 01/24/2023 15:29:30 Page:

Voucher Detail Listing					Voucher Batch N	lumber: 1056	01/31/2023
Fiscal Year: 2022-2023							
Vendor Remit Name Description	Vendor #	QTY	PO No.	Invoice Invoice Date	Account		Amount
Association for Financial Professionals							
Check Group:							
2023 ANNUAL DUES			1 0	244843 1/31/2023	10.5.2520.6400.000.0000 DUES AND FEES		\$495.00
					Check #: 0	_	
						PO/InvoiceTotal:	\$495.00
						Vendor Total:	\$495.00
COMCAST	1000050						
Check Group:			4 0	0.4.0.5.0.0	40 5 0500 0400 000 0000		\$0.40.05
01/29/2023-02/28/2023			1 0	012523 1/31/2022	10.5.2520.3400.000.0008 INTERNET		\$249.85
				., 0 ., 2022	Check #: 0		
						PO/InvoiceTotal:	\$249.85
						Vendor Total:	\$249.85
Cook County Farm Bureau						vendor rotai.	Ψ2+0.00
Check Group:							
FEBRUARY 2023 RENT			1 0	Feb2022 1/31/2023	10.5.2520.3250.000.0000 RENTALS		\$4,000.00
					Check #: 0		
						PO/InvoiceTotal:	\$4,000.00
						Vendor Total:	\$4,000.00
DEL GALDO LAW GROUP, LLC							
Check Group:			4 0	00040	40 5 0500 0400 000 0000		* ***********************************
12/01/2022-12/31/2022			1 0	30242 1/31/2023	10.5.2520.3180.000.0000 LEGAL SERVICES		\$2,312.50
					Check #: 0	_	
						PO/InvoiceTotal:	\$2,312.50
						Vendor Total:	\$2,312.50
FIRST NATIONAL BANK OF LAGRANGE Check Group:	1000078						
Printed: 01/27/2023 9:35:23 AM	Report: rptAPVouche	erDetail			2022.3.14		Page: 1

Voucher Detail Listing					Voucher Batch Number: 1056	01/31/2023
Fiscal Year: 2022-2023						
Vendor Remit Name Description	Vendor#	QTY	PO No.	Invoice Invoice Date	Account	Amount
HUMBLEFAX 12/15/2022-01/15/2023			1 0	010223 1/31/2023	10.5.2520.3160.000.0027 SOFTWARE	\$10.00
OFFICE SUPPLIES			1 0	010223 1/31/2023	10.5.2520.4100.000.0000 OFFICE SUPPLIES	\$68.98
OFFICE SUPPLIES			1 0	010223 1/31/2023	10.5.2520.4100.000.0000 OFFICE SUPPLIES	\$11.99
OFFICE SUPPLIES			1 0	010223 1/31/2023	10.5.2520.4100.000.0000 OFFICE SUPPLIES	\$151.99
OFFICE SUPPLIES			1 0	010223 1/31/2023	10.5.2520.4100.000.0000 OFFICE SUPPLIES	\$101.97
OFFICE SUPPLIES			1 0	010223 1/31/2023	10.5.2520.4100.000.0000 OFFICE SUPPLIES	(\$29.53)
OFFICE SUPPLIES			1 0	010223 1/31/2023	10.5.2520.4100.000.0000 OFFICE SUPPLIES	\$126.48
OFFICE SUPPLIES			1 0	010223 1/31/2023	10.5.2520.4100.000.0000 OFFICE SUPPLIES	\$10.39
OFFICE SUPPLIES			1 0	010223 1/31/2023	10.5.2520.4100.000.0000 OFFICE SUPPLIES	\$13.75
POSTAGE			1 0	010223 1/31/2023	10.5.2520.3400.000.0005 POSTAGE	\$120.00
MEETING EXPENSE			1 0	010223 1/31/2023	10.5.2520.3330.000.0000 MEETING EXPENSE	\$380.00
FINANCE CHARGE			1 0	010223 1/31/2023	10.5.2520.6400.000.0000 DUES AND FEES	\$15.87
WALL STREET JOURNAL			1 0	010223 1/31/2023	10.5.2520.4400.000.0000 PERIODICALS	\$49.99
OFFICE SUPPLIES			1 0	010323a 1/31/2023	10.5.2520.4100.000.0000 OFFICE SUPPLIES	(\$21.12)
OFFICE SUPPLIES			1 0	010323a 1/31/2023	10.5.2520.4100.000.0000 OFFICE SUPPLIES	\$134.64

 Printed:
 01/27/2023
 9:35:23 AM
 Report:
 rptAPVoucherDetail
 2022.3.14
 Page:
 2

Voucher Detail Listing						Voucher Batch N	lumber: 1056	01/31/2023
Fiscal Year: 2022-2023								
Vendor Remit Name Description	Vendor #	QTY	P	O No.	Invoice Invoice Date	Account		Amount
OFFICE SUPPLIES			1 0		010323a 1/31/2023	10.5.2520.4100.000.0000 OFFICE SUPPLIES		\$29.80
OFFICE SUPPLIES			1 0		010323a 1/31/2023	10.5.2520.4100.000.0000 OFFICE SUPPLIES		\$52.9
HUMBLEFAX 01/15/2023-02/15/2023			1 0		010323a 1/31/2023	10.5.2520.3160.000.0027 SOFTWARE		\$10.00
OFFICE SUPPLIES			1 0		010323a 1/31/2023	10.5.2520.4100.000.0000 OFFICE SUPPLIES		(\$18.99
OFFICE SUPPLIES			1 0		010323a 1/31/2023	10.5.2520.4100.000.0000 OFFICE SUPPLIES		\$42.99
OFFICE SUPPLIES			1 0		010323a 1/31/2023	10.5.2520.4100.000.0000 OFFICE SUPPLIES		\$32.3
OFFICE SUPPLIES			1 0		010323a 1/31/2023	10.5.2520.4100.000.0000 OFFICE SUPPLIES		\$19.98
OFFICE SUPPLIES			1 0		010323a 1/31/2023	10.5.2520.4100.000.0000 OFFICE SUPPLIES		\$110.00
					C	Check #: 0		
							PO/InvoiceTotal:	\$1,424.4
							Vendor Total:	\$1,424.4
HINCKLEY SPRINGS Check Group:	1000092							
OFFICE SUPPLIES			1 0		22340370 010723 1/31/2023	10.5.2520.4100.000.0000 OFFICE SUPPLIES		\$46.9
					C	Check #: 0		
							PO/InvoiceTotal:	\$46.9
							Vendor Total:	\$46.9
IMAGETEC								
Check Group:								
11/22/2022-02/21/2023			1 0		681668a 1/31/2023	10.5.2520.3250.000.0003 COPIER & PRINTER LEASE		\$208.20
Drintod: 04/27/2022 0:25:22 AM Page	t: rot A D\/oushs	5 . "			0000	2.14		Page:

Voucher Detail Listing						Voucher Batch N	umber: 1056	01/31/2023
Fiscal Year: 2022-2023								
Vendor Remit Name Description	Vendor #	QTY	P	O No.	Invoice Invoice Date	Account		Amount
						Check #: 0		
							PO/InvoiceTotal:	\$208.20
							Vendor Total:	\$208.20
KELLY BRADSHAW	1000114							
Check Group:								
10/01/2022-12/31/2022			1 0		124 1/31/2023	10.5.2520.3100.000.0000 CPA SERVICES		\$9,831.25
						Check #: 0		
							PO/InvoiceTotal:	\$9,831.25
							Vendor Total:	\$9,831.25
ProxIT, Inc.								
Check Group:								
MICROSOFT			1 0		23461 1/31/2022	10.5.2520.3160.000.0027 SOFTWARE		\$289.20
JANUARY 2023			1 0		23461 1/31/2022	10.5.2520.3100.000.0023 PROF. & TECH. SERVICES - IT		\$800.00
CLOUD BACKUP-JANUARY 2023			1 0		23461 1/31/2022	10.5.2520.3160.000.0027 SOFTWARE		\$109.00
						Check #: 0		
							PO/InvoiceTotal:	\$1,198.20
							Vendor Total:	\$1,198.20
TYLER BUSINESS FORMS								
Check Group:								
CY2022 W2 ENVELOPES			1 0		79136 1/31/2023	10.5.2520.4100.000.0024 ENVELOPES		\$693.00
CY2022 1099 ENVELOPES			1 0		79136 1/31/2023	10.5.2520.4100.000.0024 ENVELOPES		\$148.00
CY2022 ACA FORMS			1 0		79136 1/31/2023	10.5.2520.4100.000.0000 OFFICE SUPPLIES		\$367.90

Voucher Detail Listing					Voucher Batch N	umber: 1056	01/31/2023
Fiscal Year: 2022-2023							
Vendor Remit Name Description	Vendor #	QTY	PO No.	Invoice Invoice Date	Account		Amount
DISCOUNT			1 0	79136 1/31/2023	10.5.2520.4100.000.0000 OFFICE SUPPLIES		(\$241.78)
CHECKS			1 0	80491 1/31/2023	10.5.2520.4900.000.0020 CHECKS		\$750.00
DISCOUNT			1 0	80491 1/31/2023	10.5.2520.4900.000.0020 CHECKS		(\$75.00)
SHIPPING & HANDLING			1 0	80491 1/31/2023	10.5.2520.3400.000.0005 POSTAGE		\$184.82
					Check #: 0		
						PO/InvoiceTotal:	\$1,826.94
Wells Fargo Vendor Financial Services						Vendor Total:	\$1,826.94
Check Group:							
12/13/2022-01/12/2023			1 0	5023125807 1/31/2023	10.5.2520.3250.000.0003 COPIER & PRINTER LEASE		\$541.50
					Check #: 0		
						PO/InvoiceTotal:	\$541.50
						Vendor Total:	\$541.50
						Grand Total:	\$22,134.88

End of Report

 Printed:
 01/27/2023
 9:35:23 AM
 Report:
 rptAPVoucherDetail
 2022.3.14
 Page:
 5

Closed Session Motion to suspend the Board Meeting for the purpose of entering Closed Session. Illinois Open Meetings Act, (5 ILCS 120/2 (c)(3), "The selection of a person to fill a public office, as defined in this Act, including a vacancy in a public office, when the public body is given power to appoint under law or ordinance, or the discipline, performance or removal of the occupant of a public office, when the public body is given power to remove the occupant under law or ordinance."

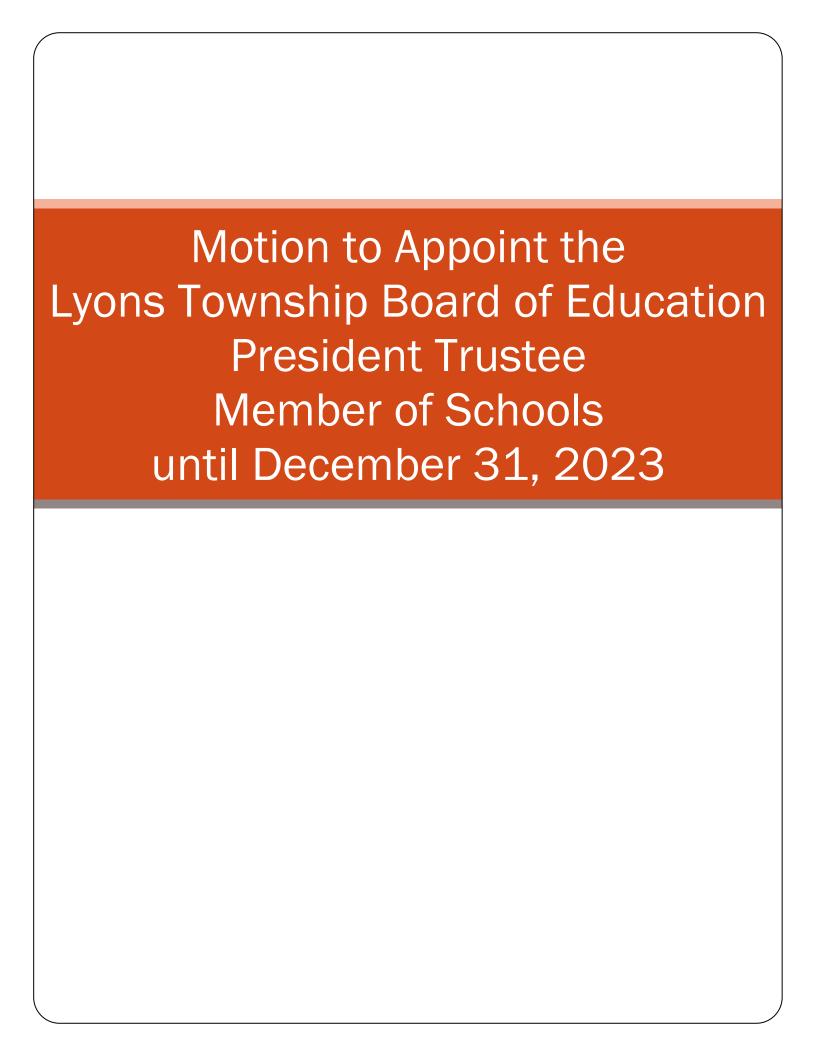
Motion to reconvene the Board Meeting of the Board of Trustees

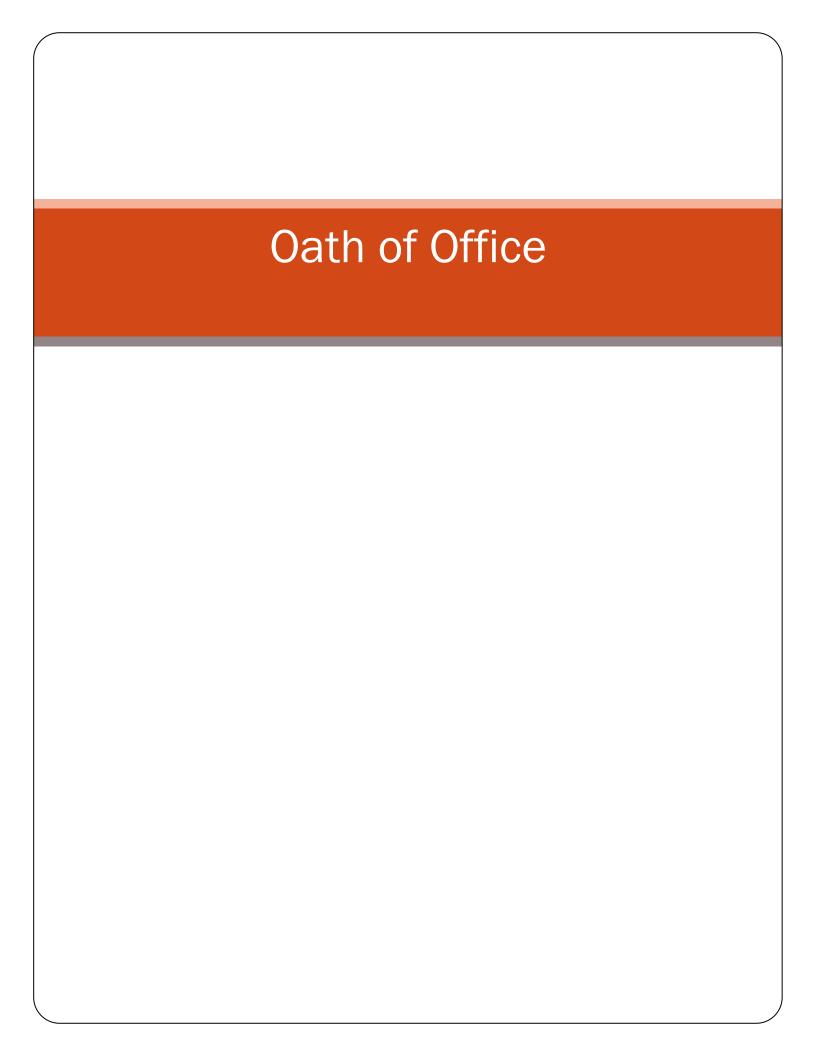
Time:

Motion to Appoint a Trustee Member of Schools to fill the Trustee Vacancy

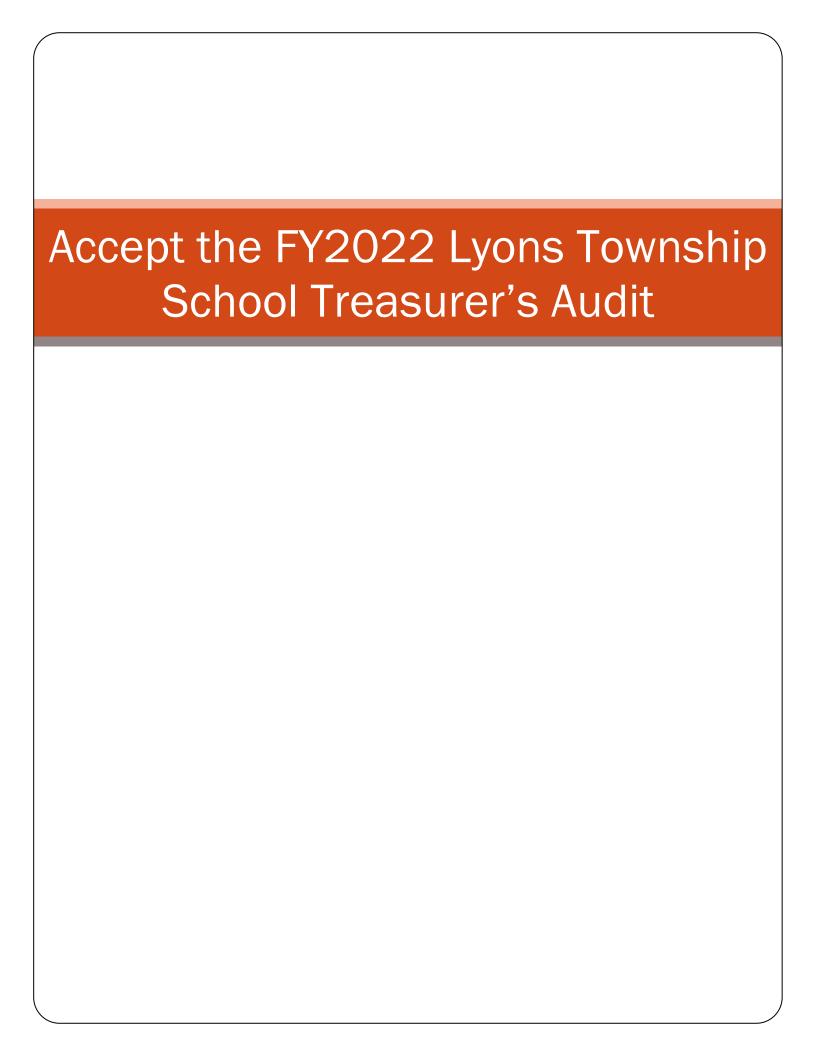
Motion to Appoint the North Lyons Township **Board of Education Trustee** Member of Schools until December 31, 2023

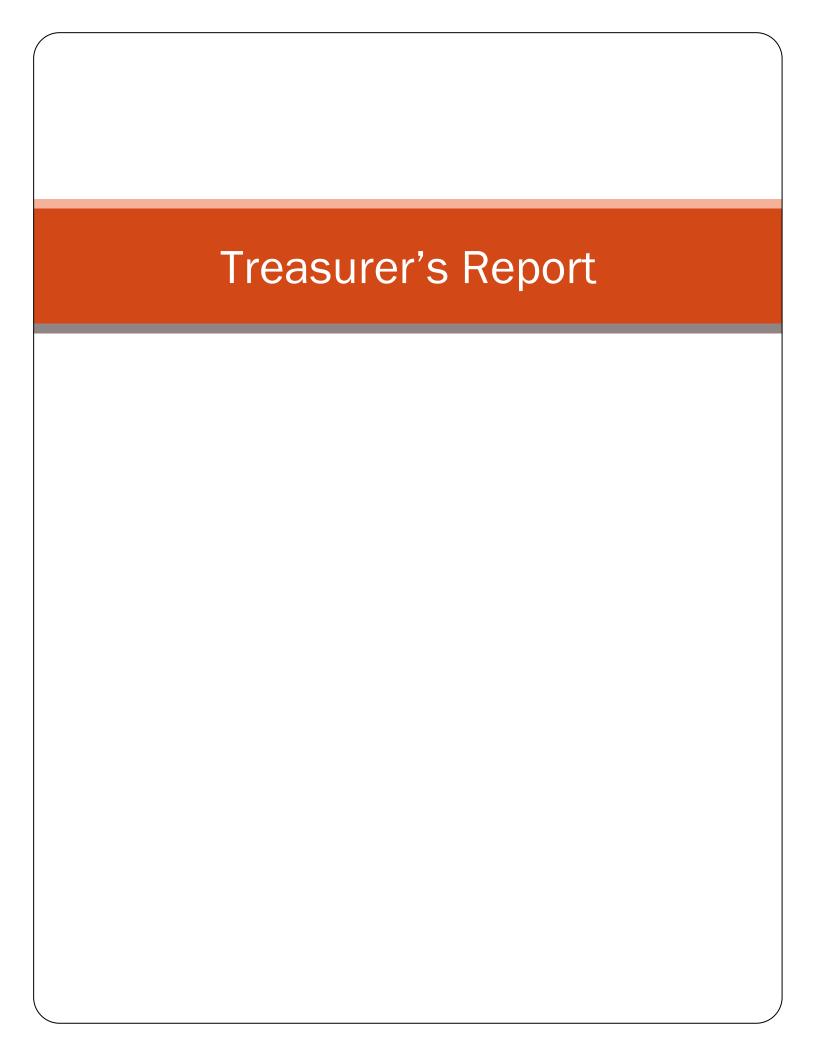
Motion to Appoint the South Lyons Township **Board of Education Trustee** Member of Schools until December 31, 2023





FY2022 Audit Presentation Betsy Allen – Miller Cooper & Co.





Review the Lyons Township Treasurer's Financial Reports December 2022

Account Level Operating Statement For the Period 12/01/2022 through 12/31/2022

Fiscal Year: 2022-2023

	<u>12/01/2022 - 12/31/202</u>	<u>22</u>	<u>Bu</u>	<u>dget</u> <u>Bu</u>	dget Balance	
All Funds						
REVENUE						
		MTD	YTD	Budget	BudgetBalance	Percer
10.4.1940.0000.000.4001	PRORATA - CURRENT YEAR	\$0.00	\$0.00	(\$1,108,314.00)	(\$1,108,314.00)	0.0
10.4.1940.0000.000.4002	PRORATA - IMMEDIATE PRIOR	(\$476,503.37)	(\$1,642,629.89)	(\$1,709,412.00)	(\$66,782.11)	96.1
10.4.1950.0000.000.0000	YEAR REFUND OF PRIOR YEARS'	\$0.00	\$0.00	(\$1,000.00)	(\$1,000.00)	0.0
	EXPENDITURES					
10.4.1980.0000.000.0000	PROCEEDS FROM VENDORS' CONTRACTS	\$0.00	(\$113.00)	\$0.00	\$113.00	0.0
10.4.1999.0000.000.0000	OTHER LOCAL REVENUES	\$0.00	(\$37.14)	\$0.00	\$37.14	0.0
	REVENUE	(\$476,503.37)	(\$1,642,780.03)	(\$2,818,726.00)	(\$1,175,945.97)	58.3
EXPENDITURE						
EXI ENDITORE		MITO	\(75	5	5 1 (5)	_
		MTD	YTD	Budget	BudgetBalance	Percer
10.5.2520.1000.000.5001	SALARIES - TREASURER	\$15,020.84	\$90,125.04	\$180,250.00	\$90,124.96	50.0
10.5.2520.1000.000.5004	SALARIES - FINANCIAL SERVICES COORDINATOR	\$5,960.42	\$35,762.53	\$71,526.00	\$35,763.47	50.0
10.5.2520.1000.000.5008	SALARIES - FINANCIAL SERVICES	\$6,250.00	\$37,291.67	\$75,000.00	\$37,708.33	49.7
10.5.2520.1000.000.5011	COORDINATOR SALARIES - DIR OF FINANCE AND	\$10,016.66	\$59,954.10	\$120,200.00	\$60,245.90	49.9
10.3.2320.1000.000.3011	OPERATIONS	φ10,010.00	ψ59,954.10	ψ120,200.00		40.0
10.5.2520.1000.000.5012	SALARIES - SENIOR ACCOUNTANT	\$6,916.68	\$41,003.42	\$83,000.00	\$41,996.58	49.4
10.5.2520.1000.000.5016	SALARIES - FINANCIAL SERVICES COORDINATOR	\$4,708.34	\$28,148.06	\$56,500.00	\$28,351.94	49.8
10.5.2520.2120.000.0000	BENEFITS - IMRF	\$2,865.44	\$17,149.98	\$36,000.00	\$18,850.02	47.6
10.5.2520.2130.000.0000	FICA	\$2,098.84	\$18,977.16	\$48,000.00	\$29,022.84	39.5
10.5.2520.2140.000.0000	MEDICARE	\$934.18	\$5,686.18	\$11,200.00	\$5,513.82	50.8
10.5.2520.2210.000.0000	LIFE INSURANCE	\$42.50	\$238.00	\$1,120.00	\$882.00	21.3
10.5.2520.2220.000.0000	MEDICAL INSURANCE	\$8,016.42	\$47,923.44	\$97,000.00	\$49,076.56	49.4
10.5.2520.2230.000.0000	DENTAL INSURANCE	\$347.66	\$1,971.20	\$4,200.00	\$2,228.80	46.9
10.5.2520.2341.000.0000 10.5.2520.3100.000.0000	VISION INSURANCE CPA SERVICES	\$45.46 \$0.00	\$258.20 \$9,831.25	\$550.00 \$44,000.00	\$291.80 \$34,168.75	46.9 22.3
10.5.2520.3100.000.0019	PROGRAMMING & TRAINING	\$0.00	\$0.00	\$4,000.00	\$4,000.00	0.0
10.5.2520.3100.000.0023	PROF. & TECH. SERVICES - IT	\$1,300.87	\$4,532.12	\$12,000.00	\$7,467.88	37.8
10.5.2520.3160.000.0000	ANNUAL I.V. LICENSE	\$0.00	\$148,841.04	\$148,000.00	(\$841.04)	100.6
10.5.2520.3160.000.0027	SOFTWARE	\$408.20	\$2,104.35	\$7,000.00	\$4,895.65	30.1
10.5.2520.3170.000.0000	AUDIT/FINANCIAL SERVICES	\$0.00	\$16,000.00	\$32,000.00	\$16,000.00	50.0
10.5.2520.3180.000.0000	LEGAL SERVICES	\$13,042.50	\$25,037.50	\$27,000.00	\$1,962.50	92.7
10.5.2520.3190.000.0000	OTHER PROFESSIONAL AND TECHNICAL SERVICES	\$0.00	\$640.00	\$1,500.00	\$860.00	42.7
10.5.2520.3200.000.0000	PROPERTY SERVICES	\$0.00	\$200.00	\$600.00	\$400.00	33.3
10.5.2520.3250.000.0000	RENTALS	\$3,032.00	\$24,000.00	\$48,000.00	\$24,000.00	50.0
10.5.2520.3250.000.0003	COPIER & PRINTER LEASE	\$1,119.17	\$4,788.55	\$10,000.00	\$5,211.45	47.9
10.5.2520.3330.000.0000	MEETING EXPENSE	\$379.75	\$676.58	\$1,260.00	\$583.42	53.7
10.5.2520.3400.000.0005	POSTAGE	\$176.40	\$352.80	\$600.00	\$247.20	58.8
10.5.2520.3400.000.0008	INTERNET	\$499.70	\$1,391.38	\$3,000.00	\$1,608.62	46.4
10.5.2520.3600.000.0000	PRINTING AND BINDING	\$18,201.18	\$18,471.00	\$19,000.00	\$529.00	97.2
10.5.2520.3800.000.0011	RETIREE/COBRA BENEFITS	\$137.33	\$19.95	\$9,100.00	\$9,080.05	0.2
10.5.2520.3800.000.0013 10.5.2520.3800.000.0014	COMMERCIAL PACKAGE WORKERS COMPENSATION	\$9,925.00 \$1,546.00	\$9,925.00 \$1,546.00	\$8,700.00 \$2,700.00	(\$1,225.00) \$1,154.00	114.1 57.3
10.5.2520.3800.000.0014	PUBLIC OFFICIALS LIABILITY	\$0.00	\$1,546.00	\$15,000.00	\$15,000.00	0.0
10.5.2520.3800.000.0017	CYBER LIABILITY	\$0.00	\$0.00	\$5,000.00	\$5,000.00	0.0
10.5.2520.4100.000.0000	OFFICE SUPPLIES	\$1,044.96	\$3,470.52	\$13,000.00	\$9,529.48	26.7
10.5.2520.4100.000.0024	ENVELOPES	\$504.77	\$504.77	\$800.00	\$295.23	63.1
10.5.2520.4400.000.0000	PERIODICALS	\$419.39	\$519.37	\$850.00	\$330.63	61.1
10.5.2520.4900.000.0020	CHECKS	\$0.00	\$630.00	\$1,500.00	\$870.00	42.0
10.5.2520.5500.000.0000	CAPITALIZED EQUIPMENT	\$0.00	\$0.00	\$4,000.00	\$4,000.00	0.0
10.5.2520.6400.000.0000	DUES AND FEES	\$300.00	\$2,480.86	\$3,500.00	\$1,019.14	70.9
	EXPENDITURE	\$115,260.66	\$660,452.02	\$1,206,656.00	\$546,203.98	54.7
		(0004 5 : 5 5 :)	(0005:	(04 042 2-2 2 ::	(0	
let (Revenue)/Expense		(\$361,242.71)	(\$982,328.01)	(\$1,612,070.00)	(\$629,741.99)	60.9

Printed: 01/23/2023 3:19:01 PM Report: rptGLAccountOperatingStatement 2022.3.13 Page: 1

Account Level Operating Statement For the Period 12/01/2022 through 12/31/2022

Fiscal Year: 2022-2023

12/01/2022 - 12/31/2022

<u>Budget</u>

Budget Balance

End of Report

Printed: 01/23/2023 3:19:01 PM Report: rptGLAccountOperatingStatement 2022.3.13 Page: 2

Review School Districts Official Records November 2022

Lyons Township School Treasurer's Office District Operations Report November 2022

District	Beginning FY23 Fund Balance	Beginning FY23 fund balance adjustments	Revenues	Beg. Balance + Revenues	Disbursements	Ending FY23 Fund Balance	% of Total Ending Fund Balance
101	8,274,240.51		3,344,049.03	11,618,289.54	8,564,302.56	3,053,986.98	1.53%
100			10 -00 000 -0	0- 100 010	10 10= 110 =0	0.000.004.00	4.0=0/
102	14,904,716.78		10,523,328.72	25,428,045.50	16,127,110.58	9,300,934.92	4.65%
100	05.004.400.00		0.004.500.50	05.045.750.70	10.011.007.57	10.004.400.04	0.000/
103	25,921,188.28		9,924,568.50	35,845,756.78	16,044,627.57	19,801,129.21	9.90%
404	40.700.500.54		0.700.007.00	20 542 402 72	44 200 027 40	44 400 550 55	7.070/
104	18,790,586.51		9,722,607.22	28,513,193.73	14,380,637.18	14,132,556.55	7.07%
105	10.640.020.67		3,303,661.04	22.052.004.74	7,995,604.64	14.057.007.07	7.48%
105	19,649,230.67		3,303,001.04	22,952,891.71	7,995,604.64	14,957,287.07	7.40%
106	17,062,700.35		16,386,428.84	33,449,129.19	9,526,858.57	23,922,270.62	11.96%
100	17,002,700.33		10,300,420.04	33,449,129.19	9,020,000.01	25,922,210.02	11.9070
106.5	5,755,656.96		21,240,902.72	26,996,559.68	20,003,945.14	6,992,614.54	3.50%
100.0	0,100,000.00		21,240,002.12	20,000,000.00	20,000,040.14	0,002,014.04	0.0070
106.7	233,531.01		1,083,529.52	1,317,060.53	1,211,988.19	105,072.34	0.05%
10011	200,001.01		1,000,020.02	1,011,000100	.,,	100,012.01	0.007
107	15,332,820.07		4,279,738.68	19,612,558.75	5,413,276.64	14,199,282.11	7.10%
	, ,		, ,	, ,	, ,	, ,	
108	6,184,444.05		1,360,347.86	7,544,791.91	2,441,302.01	5,103,489.90	2.55%
109	39,787,617.24		13,494,612.42	53,282,229.66	19,038,781.18	34,243,448.48	17.13%
2045	2,307,247.57		15,249,998.51	17,557,246.08	8,426,084.48	9,131,161.60	4.57%
217	35,749,995.56		26,090,853.34	61,840,848.90	16,825,747.85	45,015,101.05	22.51%
TOTAL	209,953,975.56	0.00	136,004,626.40	345,958,601.96	146,000,266.59	199,958,335.37	100.00%



Township Trustees of Schools

TOWNSHIP 38 NORTH, RANGE 12 EAST www.lyonstto.net

BOARD OF SCHOOL TRUSTEES Michael S. Thiessen, President Shakana L. Kirksey-Miller, Trustee Jessica A. Doherty, Trustee 6438 Joliet Rd. STE 103 Countryside, IL 60525 Phone 708-352-4480 Fax 708-888-5651

DATE: January 27, 2023

TO: Board of School Trustees

FROM: Kenneth T. Getty, MBA, CSBO

SUBJECT: Investment Analysis – December 2022 (Q2 FY2023)

The Lyons Township Treasurer Office's total investment portfolio continues to outperform its benchmark (Bank of America Merrill Lynch 1-10 Year Treasury & Agency Index) with 26.65% higher returns (LTTO: 1.038% vs. BOA ML 1-10 Index: 0.820%) in the second quarter of FY2023.

Snapshot of the quarter-over-quarter changes in the LTTO total investment portfolio:

	Quarter-over-Quarter										
		12/31/2022					9/30/2022				
		Cash Basis		\$ Difference	% Difference		Cash Basis				
AGENCY DUS/CMBS	\$	55,654,475	\$	(5,049,109)	-8.32%	\$	60,703,584				
BROKER CD	\$	1,999,750	\$	-	0.00%	\$	1,999,750				
CORPORATE BOND	\$	5,313,479	\$	-	0.00%	\$	5,313,479				
GOVERNMENT AGENCY	\$	-	\$	-	0.00%	\$	-				
LOCAL CD	\$	-	\$	-	0.00%	\$	-				
MBS:WHIT MBS	\$	25,008,730	\$	6,982,156	38.73%	\$	18,026,574				
MONEY MARKET	\$	65,748,091	\$	25,567,287	63.63%	\$	40,180,804				
TAX ANTICIPATION WARRANT	\$	-	\$	-	0.00%	\$	-				
TAXABLE MUNICIPAL BONDS	\$	44,997,524	\$	(5,362,028)	-10.65%	\$	50,359,552				
US TREASURIES	\$	14,836,852	\$	6,847,176	85.70%	\$	7,989,676				
Grand Total	\$	213,558,901	\$	28,985,482	15.70%	\$	184,573,419				
	9	% Gross of Fees	% Quarterly L		Difference		% Gross of Fees				
Benchmark		0.820%		13.89	%		0.720%				
LTTO		1.038%		12.10	%		0.926%				

Snapshot of the year-over-year changes in the LTTO total investment portfolio:

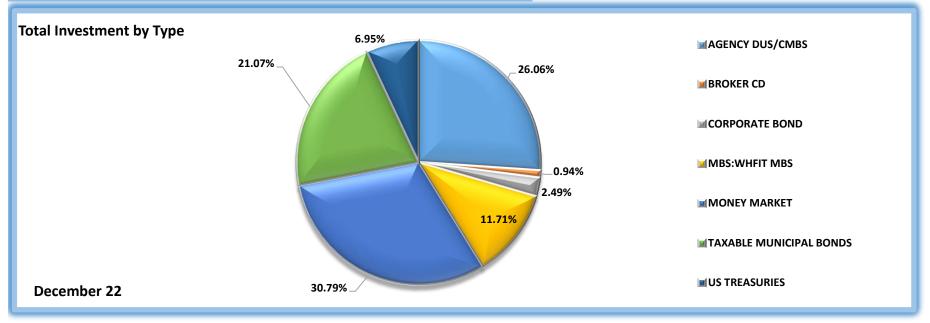
Year-over-Year										
		12/31/2022					12/31/2021			
		Cash Basis		\$ Difference	% Difference		Cash Basis			
AGENCY DUS/CMBS	\$	55,654,475	\$	(15,338,896)	-21.61%	\$	70,993,371			
BROKER CD	\$	1,999,750	\$	249,750	14.27%	\$	1,750,000			
CORPORATE BOND	\$	5,313,479	\$	1,978,680	59.33%	\$	3,334,799			
GOVERNMENT AGENCY	\$	-	\$	-	#DIV/0!	\$	-			
LOCAL CD	\$	-	\$	(9,495,000)	-100.00%	\$	9,495,000			
MBS:WHIT MBS	\$	25,008,730	\$	8,228,066	49.03%	\$	16,780,664			
MONEY MARKET	\$	65,748,091	\$	24,485,063	59.34%	\$	41,263,028			
TAX ANTICIPATION WARRANT	\$	-	\$	-	0.00%	\$	-			
TAXABLE MUNICIPAL BONDS	\$	44,997,524	\$	2,836,541	6.73%	\$	42,160,983			
US TREASURIES	\$	14,836,852	\$	3,798,111	34.41%	\$	11,038,741			
Grand Total	\$	213,558,901	\$	16,742,315	8.51%	\$	196,816,586			
	% Gross of Fees		% Yearly Difference			% Gross of Fees				
Benchmark		0.820%		-58.98	3%	1.999%				
LTTO		1.038%		-52.17	1 %		2.170%			

Q2 FY2023 - Total Investment Portfolio Buy/Sell Activity (10/01/2022 to 12/31/2022)

Total Cide	Settlement	Control			.	Control (Donnard all and	Cout Posts		Transaction	60.0		F's als
Trade Side	Month	Custody	Investment Description	Maturity Date	Investment Type	Cusip/Description	Cost Basis	Coupon	Yield	S&P	Moody's	Fitch
Sell	October	CIBC Trust	CIBC WEALTHMGMT MM 1 Var%	10/31/2022	MONEY MARKET	WMMA00993-1	(1,947,143)		3.08			
Buy	October	CIBC Trust	912796YV5 US Treasury Bill Zero 4/27/23	4/27/2023	US TREASURIES	912796YV5	6,847,177		4.48			
Buy	October	First Bank Chicago	First BK Highland Park ICS MM xx332 var %	10/31/2022	MONEY MARKET	FBHP ICS MM	12,165,039		3.15			
Buy	November	CIBC Trust	CIBC WEALTHMGMT MM 1 Var%	11/30/2022	MONEY MARKET	WMMA00993-1	1,382,736		3.83			
Buy	November	CIBC Trust	178180GS8 LA CA-CY NTL BK 4.9% 11/24/25	11/24/2028	BROKER CD	178180GS8	250,000	4.900	4.90			
Buy	November	First Bank Chicago	First BK Highland Park ICS MM xx332 var %	11/30/2022	MONEY MARKET	FBHP ICS MM	907,654		3.80			
Sell	December	CIBC Trust	CIBC WEALTHMGMT MM 1 Var%	12/31/2022	MONEY MARKET	WMMA00993-1	(3,675,252)		4.33			
Buy	December	CIBC Trust	263075SZ7 DuPage Cty D45 2020A 1.7% 1/01/	1/1/2030	MUNICIPAL BONDS	263075SZ7	374,606	1.700	5.00			
Buy	December	CIBC Trust	3140QQJK2 FNMA CB4765 5% 9/1/52	9/1/2052	MBS:Other MBS	3140QQJK2	2,706,716	5.000	5.01			
Buy	December	CIBC Trust	31418EMM9 FNMA MA4863 4.5% 12/01/37	12/1/2037	MBS:Other MBS	31418EMM9	4,998,438	4.500	4.49			
Buy	December	LTTO	Bridgeview Park Dist GO Bd 4.75% 12/1/23	12/1/2023	MUNICIPAL BONDS	Bridgeview Park Dist GO Bd 4.75% 12/1/23	650,000	4.75	4.75			
Buy	December	LTTO	Summit Park Dist GO Bd 2022 5.25% 12/1/23	12/1/2023	MUNICIPAL BONDS	Summit Park Dist GO Bd 2022	290,000	5.25	5.25			
Buv	December	First Bank Chicago	First BK Highland Park ICS MM xx332 var %	12/31/2022	MONEY MARKET	FBHP ICS MM	16.718.129		4.30			

Lyons Township Trustees of Schools Total Investment Portfolio December 31, 2022

		Market	% of
Investment Type	Cost Basis	Value	Portfolio
AGENCY DUS/CMBS	55,654,475	51,530,216	26.06%
BROKER CD	1,999,750	1,975,551	0.94%
CORPORATE BOND	5,313,479	5,066,572	2.49%
MBS:WHFIT MBS	25,008,730	23,131,276	11.71%
MONEY MARKET	65,748,091	65,767,866	30.79%
TAXABLE MUNICIPAL BONDS	44,997,524	41,299,188	21.07%
US TREASURIES	14,836,852	13,694,556	6.95%
Grand Total	213,558,901	202,465,226	100.00%



Estimate Annualized Rate of Return (Since Inception current advisors; 7/1/14)

Gross of Fees

1.038%

TTO % over Index: 26.65

vs. BOA ML 1-10 Treasury & Agency Index Gross of Fees 0.820%

Lyons Township Trustees of Schools Investment Portfolio Asset Listing December 31, 2022

Custody	Investment Description	Maturity Date	Investment Type	Cusip/ Description	Cost Basis *
Byline Bank	Public Funds Emerald MMA Var %	N/A	MONEY MARKET	Byline Bank MMA	571,736.21
CIBC Trust	02007GXG3 Ally Bank 3.45% 8/4/26	8/4/2026	BROKER CD	02007GXG3	250,000.00
CIBC Trust	052414RU5 AUSTIN TX ELEC 2.937% 11/15/28	11/15/2028	TAXABLE MUNICIPAL BONDS	052414RU5	518,435.00
CIBC Trust	052414RV3 AUSTIN TX ELEC 2.987% 11/15/29	11/15/2029	TAXABLE MUNICIPAL BONDS	052414RV3	500,000.00
CIBC Trust	06051GKG3 BOA Corp 1.843% 2/4/25	2/4/2025	CORPORATE BOND	06051GKG3	1,978,680.00
CIBC Trust	06406RAS6 BANK OF NY MELLON .5% 4/26/24	4/26/2024	CORPORATE BOND	06406RAS6	449,518.50
CIBC Trust	06740KQR1 Barclays Bank 2.85% 6/3/24	6/3/2024	TAXABLE MUNICIPAL BONDS	06740KQR1	250,000.00
CIBC Trust	083763XN7 Bergen Cnty NJ 1.636% 12/1/31	12/1/2031	TAXABLE MUNICIPAL BONDS	083763XN7	1,215,673.30
CIBC Trust	091096NE3 BIRMINGHAM AL WTR 2.363% 1/1/25	1/1/2025	TAXABLE MUNICIPAL BONDS	091096NE3	1,136,954.50
CIBC Trust	094808CC4 BLOOMINGTON MN PORT2.35% 2/1/23	2/1/2023	TAXABLE MUNICIPAL BONDS	094808CC4	416,338.60
CIBC Trust	14042TDF1 CAPITAL ONE BNK 1.45% 4/10/23	4/10/2023	BROKER CD	14042TDF1	250,000.00
CIBC Trust	160429YA8 CHARLESTON SC WTR WKS .722% 1/1	1/1/2024	TAXABLE MUNICIPAL BONDS	160429YA8	335,000.00
CIBC Trust	165573C79 CHESTER CNTY PA 2.818% 5/15/24	5/15/2024	TAXABLE MUNICIPAL BONDS	165573C79	1,007,200.00
CIBC Trust	178180GS8 LA CA-CY NTL BK 4.9% 11/24/25	11/24/2025	BROKER CD	178180GS8	250,000.00
CIBC Trust	199492CU1 COLUMBUS OH SER8 2.483% 12/1/23	12/1/2023	TAXABLE MUNICIPAL BONDS	199492CU1	387,488.00
CIBC Trust	228130HN3 CROWLEY TX 0% 8/1/24	8/1/2024	TAXABLE MUNICIPAL BONDS	228130HN3	194,492.00
CIBC Trust	2350364K3 DALLAS INT'L A 2.039% 11/1/24	11/1/2024	TAXABLE MUNICIPAL BONDS	2350364K3	225,000.00
CIBC Trust	254673P42 Discover Bank 3.55% 8/9/27	8/9/2027	BROKER CD	254673p42	249,750.00
CIBC Trust	260741SF1 DOWNERS GROVE IL 1.518% 1/1/25	1/1/2025	TAXABLE MUNICIPAL BONDS	260741SF1	500,000.00

Lyons Township Trustees of Schools Investment Portfolio Asset Listing December 31, 2022

Custody	Investment Description	Maturity Date	Investment Type	Cusip/ Description	Cost Basis *
CIBC Trust	260741SH7 DOWNERS GROVE IL 1.743% 1/1/27	1/1/2027	TAXABLE MUNICIPAL BONDS	260741SH7	497,235.30
CIBC Trust	262588LH7 DUPAGE&COOK IL B 1.067% 1/1/26	1/1/2026	TAXABLE MUNICIPAL BONDS	262588LH7	850,286.50
CIBC Trust	263075SZ7 DuPage Cty D45 2020A 1.7% 1/01/	1/1/2030	TAXABLE MUNICIPAL BONDS	263075SZ7	370,934.80
CIBC Trust	3128CUL53 FREDMACGLD PL#G30348 6% 7/1/27	7/1/2027	MBS:WHFIT MBS	3128CUL53	93,963.53
CIBC Trust	3128M8UG7 FREDMAC GLD PL#G06583 5% 6/1/41	6/1/2041	MBS:WHFIT MBS	3128M8UG7	158,949.49
CIBC Trust	3128M9B92 FRDMC GLDPL#G06964 5.5% 11/1/38	11/1/2038	MBS:WHFIT MBS	3128M9B92	361,849.37
CIBC Trust	3128MEA43 FREDMAC #G15227 3.5% 12/1/29	12/1/2029	AGENCY DUS/CMBS	3128MEA43	269,315.07
CIBC Trust	3128PSC88 FHLMC GOLD PL#J12795 4% 8/1/25	8/1/2025	MBS:WHFIT MBS	3128PSC88	15,678.43
CIBC Trust	3128PT7C3 FREDMAC GLD PL#J14491 4% 2/1/26	2/1/2026	MBS:WHFIT MBS	3128PT7C3	248,643.96
CIBC Trust	3129405F2 FREDMACGLDPL#J21621 5.5% 6/1/40	6/1/2040	MBS:WHFIT MBS	3129405F2	18,206.80
CIBC Trust	3132AAM76 FNMA S9382 3% 9/1/43	9/1/2043	AGENCY DUS/CMBS	3132AAM76	1,291,998.73
CIBC Trust	3132CWBB9 FHLMC #SB0034 3.5% 8/1/2034	8/1/2034	AGENCY DUS/CMBS	3132CWBB9	749,741.36
CIBC Trust	3132DVKU8 FHLMC SD7507 3% 11/1/49	11/1/2049	AGENCY DUS/CMBS	3132DVKU8	1,014,096.98
CIBC Trust	3132QRHU7 FREDDIE MAC 3.5% 7/1/24	7/1/2024	AGENCY DUS/CMBS	3132QRHU7	815,705.62
CIBC Trust	3136AEX69 FNMA 2013-M9 A2 2.389% 1/25/23	1/25/2023	AGENCY DUS/CMBS	3136AEX69	8,742.82
CIBC Trust	3136AMKZ1 FNMA 2015M1 CLA2 2.532% 9/25/24	6/25/2024	AGENCY DUS/CMBS	3136AMKZ1	1,195,101.57
CIBC Trust	3136AMST7 FNMA 2015M3A2 2.72296% 10/25/24	10/25/2024	AGENCY DUS/CMBS	3136AMST7	846,121.11
CIBC Trust	3136AQHL7 FNMA ACE 2015M13 2.802% 6/25/25	6/25/2025	AGENCY DUS/CMBS	3136AQHL7	69,523.38
CIBC Trust	3136AQV80 FNMA 2016 MI A2 2.939% 1/25/26	1/25/2026	AGENCY DUS/CMBS	3136AQV80	390,568.60

Custody	Investment Description	Maturity Date	Investment Type	Cusip/ Description	Cost Basis *		
CIBC Trust	3136AV7G8 FNMA 17 M7 CLA2 2.961% 2/25/27		2/25/27		AGENCY DUS/CMBS	3136AV7G8	1,622,104.60
CIBC Trust	3136AX7E9 FNMA 2017 M12 A2 3.081% 6/25/27	6/25/2027	AGENCY DUS/CMBS	3136AX7E9	784,729.81		
CIBC Trust	3136AXVB8 FNMA 2017M10 AV2 2.646% 7/25/24	7/25/2024	AGENCY DUS/CMBS	3136AXVB8	1,659,788.69		
CIBC Trust	3136AY2H5 FNMA 2017M14 A2 2.8765 11/25/27	11/25/2027	AGENCY DUS/CMBS	3136AY2H5	200,397.32		
CIBC Trust	3136AY7L1 FNMA 2018M1 A2 2.986% 12/27/27	12/27/2027	AGENCY DUS/CMBS	3136AY7L1	567,103.20		
CIBC Trust	3136B0YM2 FNMA 2018-M2A2 2.99924% 1/25/28	1/25/2028	AGENCY DUS/CMBS	3136B0YM2	982,276.16		
CIBC Trust	3136B1XJ8 FNMA 2018M4A2 3.043% 3/25/28	3/25/2028	AGENCY DUS/CMBS	3136B1XJ8	1,228,038.57		
CIBC Trust	3136BBG30 FNMA 2020M23CL A1 1.03% 4/25/30	4/25/2030	AGENCY DUS/CMBS	3136BBG30	404,421.88		
CIBC Trust	3136BFRV7 FNMA 21-M1GA2 1.56059% 11/25/30	11/25/2030	AGENCY DUS/CMBS	3136BFRV7	925,353.68		
CIBC Trust	31374CLS3 FNMA POOL#310037 6.5% 10/1/36	10/1/2036	MBS:WHFIT MBS	31374CLS3	30,178.69		
CIBC Trust	3137B3NA2 FHLMC MULTIFAMPSS 3.25% 4/25/23	4/25/2023	AGENCY DUS/CMBS	3137B3NA2	785,171.12		
CIBC Trust	3137B4WB8 FHLMC MULTI K03 3.06% 7/25/23	7/25/2023	AGENCY DUS/CMBS	3137B4WB8	514,609.38		
CIBC Trust	3137BGJZ3 FHLMC MULT K043 2.532% 10/25/23	10/25/2023	AGENCY DUS/CMBS	3137BGJZ3	66,355.77		
CIBC Trust	3137BLW95 FHLMC MT K050 A2 3.334% 8/25/25	8/25/2025	AGENCY DUS/CMBS	3137BLW95	599,635.20		
CIBC Trust	3137BMTX4 FHLMC K052 A2 3.151% 11/25/25	11/25/2025	AGENCY DUS/CMBS	3137BMTX4	1,584,470.51		
CIBC Trust	3137BQYS0 FHLMC MULTI K056 2.525% 5/25/26	5/25/2026	AGENCY DUS/CMBS	3137BQYS0	473,456.25		
CIBC Trust	3137BRQH1 FHLMC K057 2.206% 6/25/25	6/25/2025	AGENCY DUS/CMBS	3137BRQH1	248,193.06		
CIBC Trust	3137BWWD2 FHLMC MULTK725A2 3.0002 1/25/24	1/25/2024	AGENCY DUS/CMBS	3137BWWD2	748,465.62		
CIBC Trust	3137EAEZ8 FHLMC .25% 11/6/23	11/6/2023	AGENCY DUS/CMBS	3137EAEZ8	167,848.80		

Custody	Investment Description	Maturity Date	Investment Type	Cusip/ Description	Cost Basis *
CIBC Trust	3137F4D41 FHLMC MULTI K074 A2 3.6%	1/25/2028	AGENCY DUS/CMBS	3137F4D41	222,406.25
CIBC Trust	3137F9ZE4 FREDDIE MAC 1.57% 7/25/32	7/25/2032	AGENCY DUS/CMBS	3137F9ZE4	763,362.78
CIBC Trust	3137FAWS3 FHLMC 2067 CL A2 3.194% 7/25/27	7/25/2027	AGENCY DUS/CMBS	3137FAWS3	694,468.67
CIBC Trust	3137FEBQ2 FHLMC MULTI K072A2 3.444% 12/25	12/25/2027	AGENCY DUS/CMBS	3137FEBQ2	934,539.06
CIBC Trust	3137FF3W5 FHMS K741 A1 .602% 9/25/27	9/25/2027	AGENCY DUS/CMBS	3137FF3W5	700,859.35
CIBC Trust	3137FF3X3 FHMS K741 A2 1.603% 12/25/27	12/25/2027	AGENCY DUS/CMBS	3137FF3X3	566,473.05
CIBC Trust	3137FK4M5 FHLMC MULTI K085A2 4.06% 10/25/	10/25/2028	AGENCY DUS/CMBS	3137FK4M5	563,638.35
CIBC Trust	3137FREE7 FHLMC MULTI A2 2.308% 10/25/27	10/25/2027	AGENCY DUS/CMBS	3137FREE7	341,684.59
CIBC Trust	3137FTFK8 FHMA K738 A2 1.545% 1/25/27	1/25/2027	AGENCY DUS/CMBS	3137FTFK8	514,971.50
CIBC Trust	3137FTRB5 FHMS KJ29 CL A2 1.409% 11/25/27	11/25/2027	AGENCY DUS/CMBS	3137FTRB5	203,992.40
CIBC Trust	3138AKW96 FNMA POOL#Al6071 5% 6/1/41	6/1/2041	MBS:WHFIT MBS	3138AKW96	695,361.06
CIBC Trust	3138AP3V8 FNMA POOL#Al9811 4.5% 8/1/26	8/1/2026	MBS:WHFIT MBS	3138AP3V8	148,693.90
CIBC Trust	3138EGDB7 FNMA POOL#AL0097 6% 7/1/40	7/1/2040	MBS:WHFIT MBS	3138EGDB7	231,852.29
CIBC Trust	3138EGKL7 FNMA PL#AL0298 4% 5/1/26	5/1/2026	AGENCY DUS/CMBS	3138EGKL7	252,606.36
CIBC Trust	3138EKEY7 FNMA POOL#AL2850 4% 9/1/26	9/1/2026	MBS:WHFIT MBS	3138EKEY7	545,463.06
CIBC Trust	3138EKEZ4 FNMA POOL#AL2851 4% 8/1/26	8/1/2026	MBS:WHFIT MBS 3138EKEZ4		174,756.74
CIBC Trust	3138EKYU3 FNMA POOL#AL3422 5% 1/1/25	1/1/2025	MBS:WHFIT MBS	3138EKYU3	38,293.73
CIBC Trust	3138ELFR9 FNMA POOL#AL3775 5% 1/1/39	1/1/2039	MBS:WHFIT MBS	3138ELFR9	181,130.52
CIBC Trust	3138L8XW9 FNMA PL #AM7892 2.73% 1/1/23	1/1/2023	AGENCY DUS/CMBS	3138L8XW9	648,006.74

Custody	Investment Description	Maturity Date	Investment Type	Cusip/ Description	Cost Basis *
CIBC Trust	3138LCMS1 FNMA AN0368 3.05% 12/1/25	12/1/2025	AGENCY DUS/CMBS	3138LCMS1	716,740.90
CIBC Trust	3138LD5G4 FNMA #AN1746 2.15% 9/1/23	9/1/2023	AGENCY DUS/CMBS	3138LD5G4	1,925,083.97
CIBC Trust	3138LFLY2 FNMA #AN3042 2.37% 10/1/26	10/1/2026	AGENCY DUS/CMBS	3138LFLY2	1,131,771.37
CIBC Trust	3138LGBV7 FNMA #AN3651 2.51% 11/1/26	11/1/2026	AGENCY DUS/CMBS	3138LGBV7	221,027.71
CIBC Trust	3138LGKF2 FNMA #AN3893 2.65% 12/1/23	12/1/2023	AGENCY DUS/CMBS	3138LGKF2	992,309.96
CIBC Trust	3138LH6P4 FNMA #AN53773.02% 5/1/27	5/1/2027	AGENCY DUS/CMBS	3138LH6P4	1,007,213.56
CIBC Trust	3138LL5H4 FNMA #AN8047 2.73% 2/1/25	2/1/2025	AGENCY DUS/CMBS	3138LL5H4	513,300.78
CIBC Trust	31400HKP7 FNMA POOL#688002 5.5% 3/1/33	3/1/2033	MBS:WHFIT MBS	31400HKP7	117,660.88
CIBC Trust	31400HLP6 FNMA POOL#688034 5.5% 3/1/33	3/1/2033	MBS:WHFIT MBS	31400HLP6	34,875.07
CIBC Trust	31401LVL4 FNMA POOL#711719 5.5% 6/1/33	6/1/2033	MBS:WHFIT MBS	31401LVL4	103,912.61
CIBC Trust	31402YEX8 FNMA POOL#741850 5.5% 9/1/33	9/1/2033	MBS:WHFIT MBS	31402YEX8	142,072.14
CIBC Trust	31406CU30 FNMA POOL#806202 5.5% 1/1/35	1/1/2035	MBS:WHFIT MBS	31406CU30	103,328.91
CIBC Trust	3140F5C35 FNMA BC9089 3% 12/1/46	12/1/2046	AGENCY DUS/CMBS	3140F5C35	408,287.77
CIBC Trust	3140GVZ32 FNMA 3.5% 12/1/47	12/1/2047	AGENCY DUS/CMBS	3140GVZ32	1,111,417.47
CIBC Trust	3140H1W22 FNMA BJ0664 3% 3/1/33	3/1/2033	AGENCY DUS/CMBS	3140H1W22	881,698.43
CIBC Trust	3140HVCU6 FNMA #BL3682 2.67% 9/1/26	9/1/2026	AGENCY DUS/CMBS	3140HVCU6	492,910.83
CIBC Trust	3140HVUX0 FNMA#BL4197 2.64% 9/1/29	9/1/2029	AGENCY DUS/CMBS	3140HVUX0	255,937.50
CIBC Trust	3140HW5J7 FNMA BL5348 2.32% 1/1/26	1/1/2026	AGENCY DUS/CMBS	3140HW5J7	723,269.69
CIBC Trust	3140HX5A4 FNMA BL6240 1.94% 3/1/2030	3/1/2030	AGENCY DUS/CMBS	3140HX5A4	558,421.88

Custody	Investment Description	Maturity Date	Investment Type	Cusip/ Description	Cost Basis *
CIBC Trust	3140HXGH6 FNMA BL5855 2.18% 12/1/24	12/1/2024	AGENCY DUS/CMBS	3140HXQH6	588,657.72
CIBC Trust	3140J0PW4 FNMA BL7636 1.41% 7/1/32	7/1/2032	AGENCY DUS/CMBS	3140J0PW4	385,250.00
CIBC Trust	3140J5NB1 FNMA PL#BM1285 4.5% 5/1/47	5/1/2047	MBS:Other MBS	3140J5NB1	281,270.03
CIBC Trust	3140J8EZ2 FNMA #BM3751 3.5% 2/1/33	2/1/2033	AGENCY DUS/CMBS	3140J8EZ2	276,994.20
CIBC Trust	3140J8TA1 FNMA #BM4144 5% 7/1/47	7/1/2047	AGENCY DUS/CMBS	3140J8TA1	367,770.90
CIBC Trust	3140J9LW9 FNMA BM4840 4% 10/1/48	10/1/2048	AGENCY DUS/CMBS	3140J9LW9	525,191.05
CIBC Trust	3140J9W31 FNMA #BM5165 4% 7/1/47	7/1/2047	AGENCY DUS/CMBS	3140J9W31	84,299.57
CIBC Trust	3140LADX0 FMNA BS0117 1.16% 1/1/26	1/1/2026	AGENCY DUS/CMBS	3140LADX0	1,330,860.57
CIBC Trust	3140LBSY0 FNMA BS1434 1.66% 3/1/28	3/1/2028	AGENCY DUS/CMBS	3140LBSY0	426,793.92
CIBC Trust	3140LCH53 FNMA BS2051 .99% 1/1/26	1/1/2026	AGENCY DUS/CMBS	3140LCH53	980,293.39
CIBC Trust	3140M2SE3 FNMNA BU1416 3% 1/1/52	1/1/2052	MBS:Other MBS 3140M2SE3		4,429,171.25
CIBC Trust	3140Q9JA2 FNMA PL#CA2056 4.5% 7/1/48	7/1/2048	MBS:Other MBS	3140Q9JA2	21,430.14
CIBC Trust	3140QE4T6 FNMA CA7133 2% 9/1/35	9/1/2035	AGENCY DUS/CMBS	3140QE4T6	1,725,341.03
CIBC Trust	3140QPQW0 FNMA FNCB4068 4.5% 7/1/52	7/1/2052	AGENCY DUS/CMBS	3140QPQW0	2,999,471.35
CIBC Trust	3140QQJK2 FNMA CB4765 5% 9/1/52	9/1/2052	MBS:Other MBS	3140QQJK2	2,706,715.69
CIBC Trust	3140X4LH7 FNMA #FM1227 3% 4/1/32	4/1/2032	AGENCY DUS/CMBS	3140X4LH7	335,133.53
CIBC Trust	3140X5H71 FNMA #FM2053 3.5% 8/1/44	8/1/2044	AGENCY DUS/CMBS 3140X5H71		886,177.79
CIBC Trust	3140X6PC9 FNMA FM3118 3% 5/1/50	5/1/2050	MBS:Other MBS	3140X6PC9	2,525,042.87
CIBC Trust	3140X6XS5 FNMA #FM3388 4% 3/1/34	3/1/2034	AGENCY DUS/CMBS	3140X6XS5	462,812.97

Custody	Investment Description	Maturity Date	Investment Type	Cusip/ Description	Cost Basis *
CIBC Trust	3140XHYC5 FNMA FN FS2506 4% 7/1/37	7/1/2037	AGENCY DUS/CMBS	3140XHYC5	4,838,292.69
CIBC Trust	31412QVT3 FNMA POOL#93226 4% 12/1/24	12/1/2024	MBS:WHFIT MBS	31412QVT3	274,724.65
CIBC Trust	31416LLU8 FNMA POOL#AA3038 5.5% 5/1/39	5/1/2039	MBS:WHFIT MBS	31416LLU8	158,767.72
CIBC Trust	31416WSV5 FNMA POOL#AB1431 5.5% 8/1/40	8/1/2040	MBS:WHFIT MBS	31416WSV5	486,043.39
CIBC Trust	31417ECE9 FNMA AB7268 3% 12/1/42	12/1/2042	AGENCY DUS/CMBS	31417ECE9	785,001.47
CIBC Trust	31417J2M1 FNMA POOL#AC0779 5.5% 9/1/39	9/1/2039	MBS:WHFIT MBS	31417J2M1	204,528.22
CIBC Trust	31417TLC0 FNMA POOL#AC6622 5.5% 11/1/39	11/1/2039	MBS:WHFIT MBS	31417TLC0	1,242,928.47
CIBC Trust	31417VZ22 FNMA POOL #AC8860 4.5% 12/1/24	12/1/2024	MBS:WHFIT MBS	31417VZ22	211,245.59
CIBC Trust	31418DGF3 FNMA #MA3797 2.5% 10/1/34	10/1/2034	MBS:WHFIT MBS	31418DGF3	315,845.80
CIBC Trust	31418DN65 FNMA #MA4012 2% 5/1/35	5/1/2035	AGENCY DUS/CMBS	31418DN65	453,055.75
CIBC Trust	31418EMM9 FNMA MA4863 4.5% 12/01/37	12/1/2037	MBS:Other MBS	31418EMM9	4,998,437.50
CIBC Trust	31418MR79 FNMA POOL#AD0509 6% 1/1/39	1/1/2039	MBS:WHFIT MBS	31418MR79	1,355,225.34
CIBC Trust	31418RQF1 FNMA POOL#AD4053 5.5% 4/1/40	4/1/2040	MBS:WHFIT MBS	31418RQF1	649,591.18
CIBC Trust	31418U4X9 FNMA POOL#AD7137 5.5% 7/1/40	7/1/2040	MBS:WHFIT MBS	31418U4X9	1,666,215.36
CIBC Trust	31418WCA6 FNMA POOL#AD8164 4% 8/1/25	8/1/2025	MBS:WHFIT MBS	31418WCA6	36,675.62
CIBC Trust	38141GXE9 GOLDMAN SACHS GR 3.625% 2/20/24	2/20/2024	CORPORATE BOND	38141GXE9	2,135,820.00
CIBC Trust	38147JS94 GOLDMAN SACHS USA 3.3% 7/16/24	7/16/2024	BROKER CD	38147JS94	250,000.00
CIBC Trust	38378B6L8 GNMA 2013-12B 2.15487% 11/16/52	11/16/2052	AGENCY DUS/CMBS	38378B6L8	301,224.81
CIBC Trust	38379KBZ0 GNMASER2015-23 1.9999% 11/16/40	11/16/2040	AGENCY DUS/CMBS	38379KBZ0	13,034.83

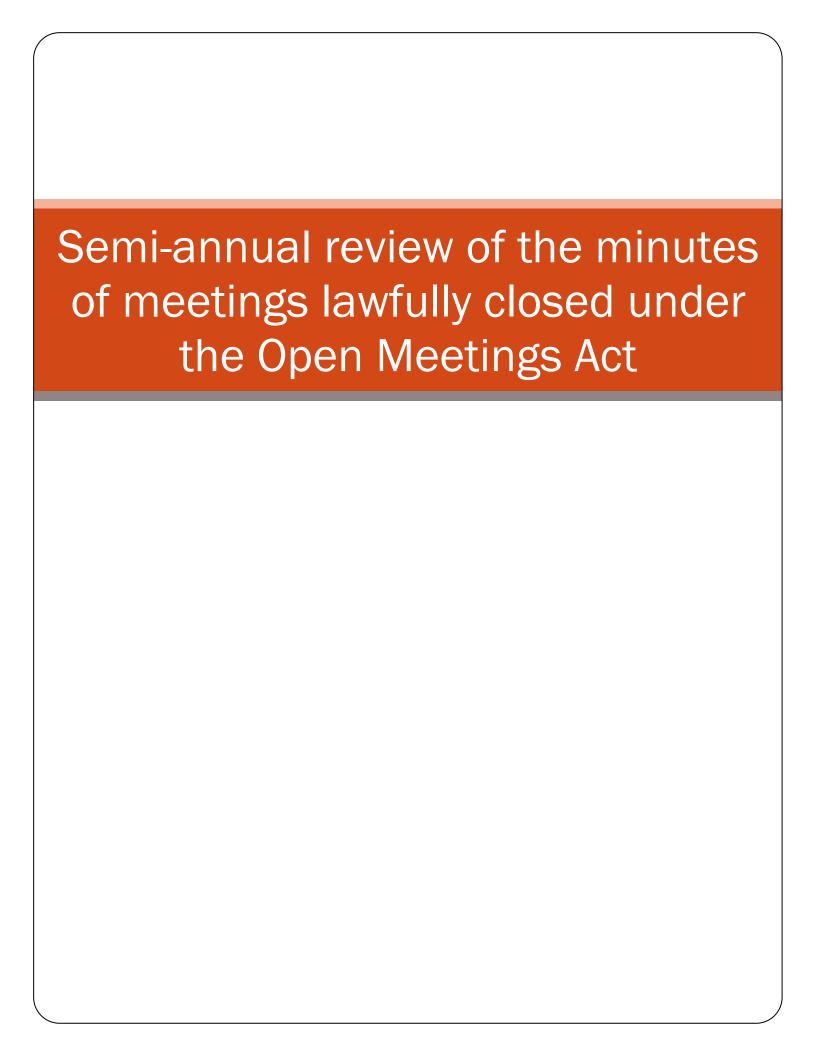
Custody	Investment Description	Maturity Date	Investment Type	Cusip/ Description	Cost Basis *	
CIBC Trust	38379RX24 GNMA SER2017-126AC 2.5% 5/16/59		AGENCY DUS/CMBS	38379RX24	329,081.71	
CIBC Trust	41422EKD4 HARRIS CTY TX TRNS 2.261% 11/1/	11/1/2030	TAXABLE MUNICIPAL BONDS	41422EKD4	500,000.00	
CIBC Trust	41422EKL6 HARRIS TX TRNS 1.919% 11/1/26	11/1/2026	TAXABLE MUNICIPAL BONDS	41422EKL6	750,000.00	
CIBC Trust	446222UU3 HUTINGTONBEACH CA 1.684% 8/1/28	8/1/2028	TAXABLE MUNICIPAL BONDS	446222UU3	500,000.00	
CIBC Trust	507408LW0 MCHENRY CTY D118 3.45% 1/1/27	1/1/2027	TAXABLE MUNICIPAL BONDS	507408LW0	250,000.00	
CIBC Trust	511074VM5 LAKE TRAVIS TX IDS 0% 2/25/24	2/25/2024	TAXABLE MUNICIPAL BONDS	511074VM5	339,986.50	
CIBC Trust	511444QR5 LAKE ZURICH IL A 3.25% 12/15/27	12/15/2027	TAXABLE MUNICIPAL BONDS	511444QR5	629,436.00	
CIBC Trust	576051WB8 MASS ST WTR F 2.273% 8/1/28	8/1/2028	TAXABLE MUNICIPAL BONDS	576051WB8	1,130,069.80	
CIBC Trust	576051ZP4 MASS ST WTR MA DIS 2.09% 8/1/31	8/1/2031	TAXABLE MUNICIPAL BONDS	576051ZP4	2,511,800.00	
CIBC Trust	59164GEN8 METRO WSTWTR CO 2.124% 4/1/25	4/1/2025	TAXABLE MUNICIPAL BONDS	59164GEN8	450,000.00	
CIBC Trust	592098Y35 NASHVILLE&DAVISON TN 1.881% 7/1	7/1/2030	TAXABLE MUNICIPAL BONDS	592098Y35	250,000.00	
CIBC Trust	592481LK9 ST LOUIS MO WTR 2.291% 5/1/26	5/1/2026	TAXABLE MUNICIPAL BONDS	592481LK9	1,000,000.00	
CIBC Trust	592657CR9 SALT LAKE/SANDY UT WTR .86% 7/1	7/1/2025	TAXABLE MUNICIPAL BONDS	592657CR9	603,672.00	
CIBC Trust	607802BZ7 MODESTO CA WSTWTR .835% 11/1/24	11/1/2024	TAXABLE MUNICIPAL BONDS	607802BZ7	750,000.00	
CIBC Trust	61760AE88 MORRGAN STAN PVT CD 2.7% 6/6/24	6/6/2024	BROKER CD	61760AE88	250,000.00	
CIBC Trust	64966MC49 NY NY 2019-C 3.57% 12/1/26	12/1/2026	TAXABLE MUNICIPAL BONDS	64966MC49	500,000.00	
CIBC Trust	64971WZV5 NY NY TRAN FIN E3 2.92% 2/1/27	2/1/2027	TAXABLE MUNICIPAL BONDS	64971WZV5	2,037,334.90	
CIBC Trust	64971XJD1 NY CITY TAX19 C-2 2.98% 11/1/27	11/1/2027	TAXABLE MUNICIPAL BONDS	64971XJD1	1,001,930.00	
CIBC Trust	64990FS88 NY ST DORM TAX 2.558% 2/15/27	2/15/2027	TAXABLE MUNICIPAL BONDS	64990FS88	1,093,877.50	

Custody	Investment Description	Maturity Date		Cusip/ Description	Cost Basis *
CIBC Trust	67865EAC6 Oklahoma Cty Util 3.287% 7/1/25	7/1/2025	TAXABLE MUNICIPAL BONDS	67865eac6	800,000.00
CIBC Trust	68607DUZ6 OREGON ST HGHWAY .414% 11/15/23	11/15/2023	TAXABLE MUNICIPAL BONDS	68607DUZ6	350,000.00
CIBC Trust	68609T7J1 OR ST TX BD 3.662% 5/1/29	5/1/2029	TAXABLE MUNICIPAL BONDS	68609T7J1	2,000,000.00
CIBC Trust	68609TJF6 OR ST ART XI Q B 3.352% 5/1/29	5/1/2029	TAXABLE MUNICIPAL BONDS	68609TJF6	225,000.00
CIBC Trust	69371RR24 PACCAR FINL .35% 2/2/24	2/2/2024	CORPORATE BOND	69371RR24	449,478.00
CIBC Trust	70922PAL6 PENN ST TURNPIKE 3.029% 12/1/24	12/1/2024	TAXABLE MUNICIPAL BONDS	70922PAL6	777,775.00
CIBC Trust	718814J64 PHOENIX AZ VAR 2.867% 7/1/23	7/1/2023	TAXABLE MUNICIPAL BONDS	718814J64	994,060.00
CIBC Trust	733911CB5 CORPUS CHRISTI NUECES B 3.318%	12/1/2023	TAXABLE MUNICIPAL BONDS	733911CB5	750,000.00
CIBC Trust	736740MT5 PORTLAND OR JENLWEN 3.5% 6/1/26	6/1/2026	TAXABLE MUNICIPAL BONDS	736740MT5	1,024,220.00
CIBC Trust	738850SY3 POWAY CA SD2002-1 2.209% 8/1/25	8/1/2025	TAXABLE MUNICIPAL BONDS	738850SY3	500,000.00
CIBC Trust	746673ZP0 PUTNAM CNTY TN 1.5% 4/1/25	4/1/2025	TAXABLE MUNICIPAL BONDS	746673ZP0	813,267.00
CIBC Trust	783186UC1 RUTGERS NJ R 2.349% 5/1/25	5/1/2025	TAXABLE MUNICIPAL BONDS	783186UC1	250,000.00
CIBC Trust	787758D24 St.Charles IL B30 2.25% 12/1/33	12/1/2033	TAXABLE MUNICIPAL BONDS	787758d24	1,306,185.00
CIBC Trust	79467BAT2 SALES TX SECURIT C 2.754% 1/1/2	1/1/2023	TAXABLE MUNICIPAL BONDS	79467BAT2	402,144.40
CIBC Trust	7976465H5 SAN FRAN CA HSG 3.352% 6/15/29	6/15/2029	TAXABLE MUNICIPAL BONDS	7976465H5	425,000.00
CIBC Trust	79765R4W6 SAN FRAN CA UTIL 2.803% 11/1/31	11/1/2031	TAXABLE MUNICIPAL BONDS	79765R4W6	335,217.75
CIBC Trust	812627FP7 SEATTLE WA IMPTB 3.375% C Trust 12/1/28		TAXABLE MUNICIPAL BONDS	812627FP7	781,368.20
CIBC Trust	830728UP4 Skokie IL A09 2.396% 12/1/29	12/1/2029	TAXABLE MUNICIPAL BONDS	830728UP4	1,790,789.80
CIBC Trust	83072UN9 Skokie IL 2.246% 12/1/28	12/1/2028	TAXABLE MUNICIPAL BONDS	830728UN9	500,000.00

Custody	Investment Description	Maturity Date	Investment Type	Cusip/ Description	Cost Basis *
CIBC Trust	867612CX9 SUNNYVALE CA WTR 3.17% 4/1/26		TAXABLE MUNICIPAL BONDS	867612CX9	537,691.05
CIBC Trust	87164WZP6 SYNCHRONY BK 1.45% 4/3/23	4/3/2023	BROKER CD	87164WZP6	250,000.00
CIBC Trust	875124ER6 TAMPABAY WTR RG 2.612% 10/1/25	10/1/2025	TAXABLE MUNICIPAL BONDS	875124ER6	1,000,000.00
CIBC Trust	882724XS1 TEXAS ST 1.944% 10/1/31	10/1/2031	TAXABLE MUNICIPAL BONDS	882724XS1	2,000,000.00
CIBC Trust	88278PZA5 TX ST UNIV B 2.103% 3/15/24	3/15/2024	TAXABLE MUNICIPAL BONDS	88278PZA5	475,000.00
CIBC Trust	89236THU2 TOYOTA MOTORCREDIT .45% 1/11/24	1/11/2024	CORPORATE BOND	89236THU2	299,982.00
CIBC Trust	912796YV5 US Treasury Bill Zero 4/27/23	4/27/2023	US TREASURIES	912796YV5	6,847,176.64
CIBC Trust	9128282A7 US TREASURY 1.5% 8/15/26	8/15/2026	US TREASURIES	9128282A7	1,995,989.09
CIBC Trust	9128285M8 US TREASURY 3.125% 11/15/28	11/15/2028	US TREASURIES	9128285M8	5,993,686.53
CIBC Trust	91412HGF4 UNIV CA REV SV Bg 1.316%5/15/27	5/15/2027	TAXABLE MUNICIPAL BONDS	91412HGF4	1,787,840.00
CIBC Trust	949763A48 WELLS FARGO CD 2.75% 5/3/24	5/3/2024	BROKER CD	949763A48	250,000.00
CIBC Trust	WMMA00100 CIBC CASH RESERVE VAR %	N/A	MONEY MARKET	WMMA00100-GEN	3,511,153.32
CIBC Trust	120829JL1 BURBANK IL 0.632% 12/1/23	12/1/2023	TAXABLE MUNICIPAL BONDS	120829JL1	685,000.00
CIBC Trust	214471PT5 CK CTY IL D104 GO BD 3.8%12/1/2	12/1/2024	TAXABLE MUNICIPAL BONDS	214471PT5	53,821.00
CIBC Trust	346208AV3 FORESTVIEW IL GO BD .85%12/1/23	12/1/2023	TAXABLE MUNICIPAL BONDS	346208AV3	500,000.00
CIBC Trust	WMMA00100 CIBC CASH RESERVE VAR %	N/A	MONEY MARKET	WMMA00100-TTO	741,052.64
Hinsdale Bank	Maxsafe Business MM var%	N/A	MONEY MARKET	Maxsafe Business MM	1,284,257.97
First Bank Chicago	First Bank Chicago xx5332 var%	N/A	MONEY MARKET FBHP MM		9,000,000.00
First Bank Chicago	First Bank Chicago ICS MM xx332 var %	N/A	MONEY MARKET	FBHP ICS MM	50,621,975.11

Custody	Investment Description	Maturity Date	Investment Type	Cusip/ Description	Cost Basis *
Gold Coast	Gold Coast MM xx29047	N/A	MONEY MARKET	Gold Coast MM xx29047	10,855.20
Lakeside Bank	Lakeside Bank xx6340 var%	N/A	MONEY MARKET	Lakeide Bank MM xx6340var%	7,060.90
LTTO	Bridgeview Park Dist GO Bd 4.75% 12/1/23	12/1/2023	TAXABLE MUNICIPAL BONDS	Bridgeview Park Dist GO Bd 4.75% 12/1/23	650,000.00
LTTO	Summit Park Dist GO Bd 2021 5.75% 3/1/23	3/1/2023	TAXABLE MUNICIPAL BONDS	Summit Park Dist GO Bd 2021	290,000.00
LTTO	Summit Park Dist GO Bd 2022 5.25% 12/1/23	12/1/2023	TAXABLE MUNICIPAL BONDS	Summit Park Dist GO Bd 2022	290,000.00
	•				213,558,901.04

^{*1} Cost basis is the amount at which the asset is purchased less any funds received or adjusted

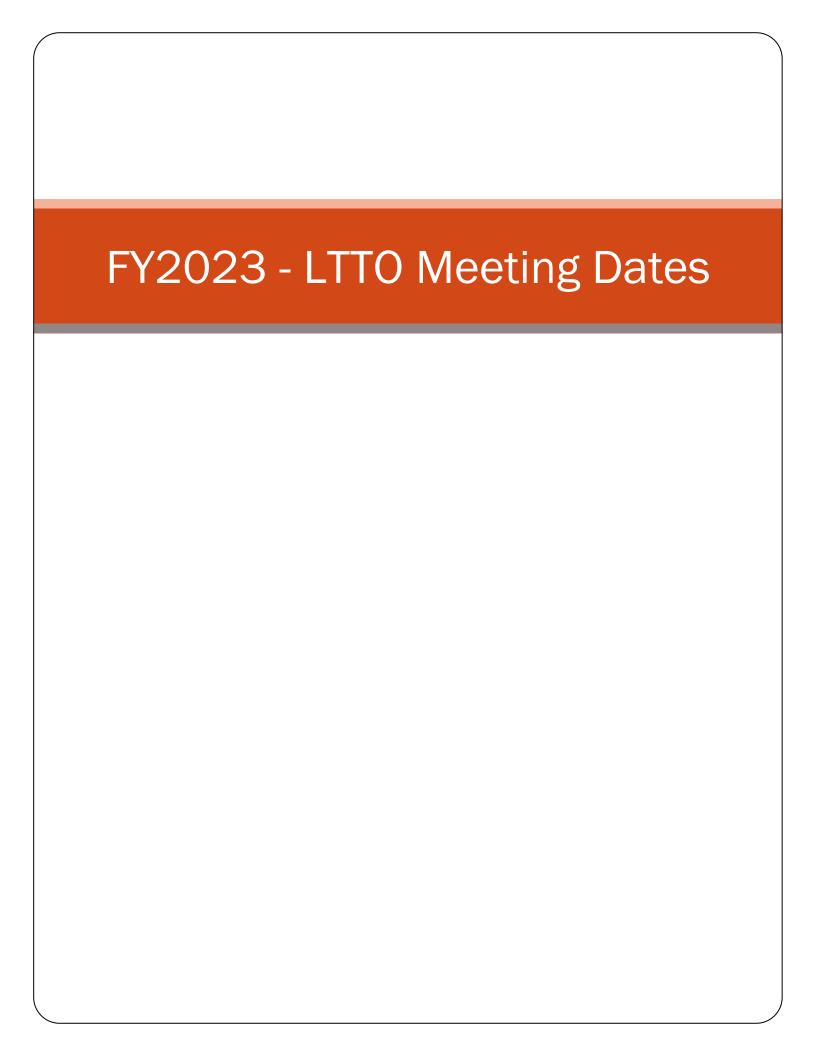


Semi-Annual Review of Closed Session Minutes Date of Review: January 31, 2022

• Illinois Open Meetings Act, (5 ILCS 120/2(c)(21), "Discussion of minutes of meetings lawfully closed under this Act, whether for the purposes of approval by the body of the minutes or semi-annual review of the minutes as mandated by Section 2.06."

Current Closed Session Minutes:

May 16, 2022	Open
June 30, 2022	Open
July 18, 2022	Open
August 23, 2022	Open
September 15, 2022	Open
October 18, 2022	Open
November 15, 2022	Open
November 30, 2022	Open



LTTO Meeting Planning, Holidays in United States

Jan 2023 (Central Time - Chicago)

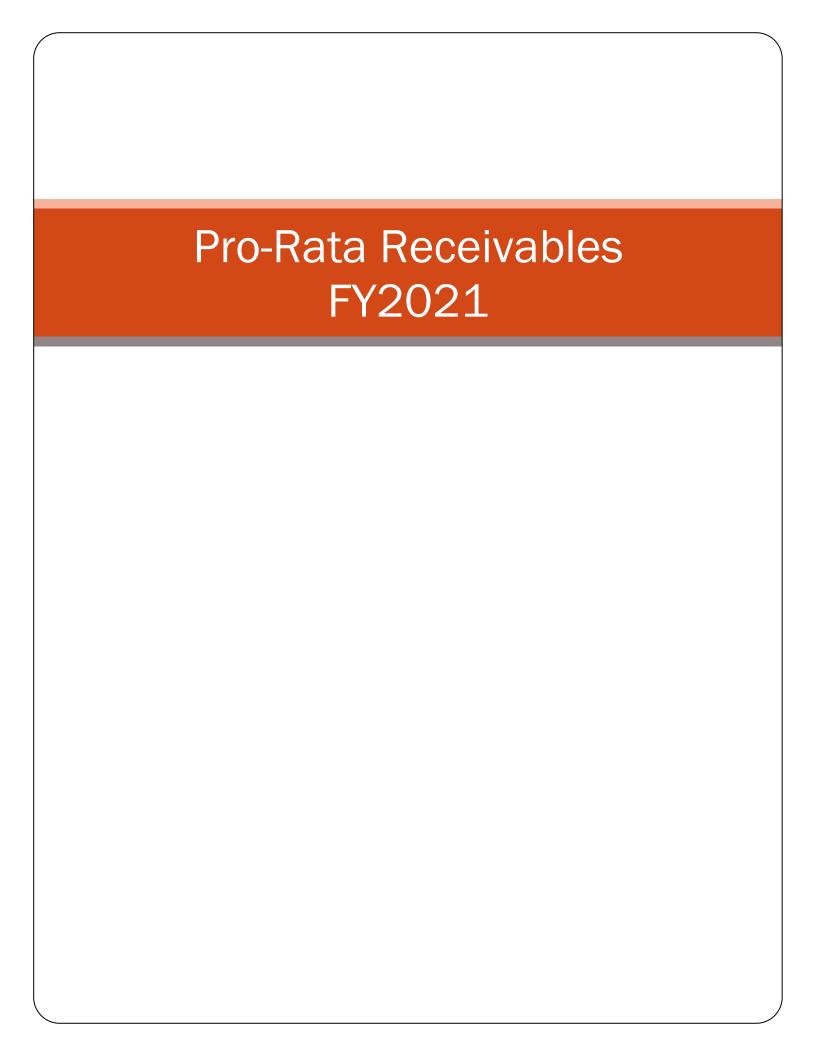
LTTO Meeting Planning, Holidays in United S Sun	Mon	Tue	Wed	Thu	Fri	Jan 2023 (Central Time - Chicago) Sat
1		2 3			6	7
New Year's Day	LTTO Closed					
	New Year's Day (substitute)					
8		9	11	12	13	14
15		16 17	18	19	20	21
13	LTTO Closed	10	10	13		
	Martin Luther King Jr. Day					
22		23 24	25	26	27	28
29		30 31	1	2	3	4
	LTTO Board Meeting - 6:00PM		First Day of Black History Month			
ļ						

LTTO Meeting Planning, Holidays in United States Feb 2023 (Central Time - Chicago) Sun Sat Valentine's Day LTTO Board Meeting - 6:00PM LTTO Closed First Day of Women's History Month

LTTO Meeting Planning, Holidays in United States Mar 2023 (Central Time - Chicago) Sun Thu Fri Sat Daylight Saving Time starts St. Patrick's Day

LTTO Meeting Planning, Holidays in United States Apr 2023 (Central Time - Chicago) Sun Thu Sat Regular Quarterly Meeting Date per ISC LTTO Closed Tax Day Adoption of Certified Election Results for April 8, 2028 Consolidated Election Adoption of Certified Election Results for April 8, 2028 Consolidated Election Cinco de Mayo First Day of Asian Pacific American

LTTO Meeting Planning, Holidays in United States May 2023 (Central Time - Chicago) Sun Thu Sat Cinco de Mayo First Day of Asian Pacific American Need to Schedule a Reorganization Meeting per Illinois School Code Newly Elected Trustees Begins Term per Need to Schedule a Reorganization Meeting per Illinois School Code LITO Closed Memorial Day



Pro Rata Receivables - FY2021										
DIST	In	terest Earned		BILLED	PAID	DATE	RECEIVED		Balance Due	
101	\$	144,676.65	\$	114,792.94	X	8/16/2022	114,792.94	\$	-	
102	\$	239,246.78	\$	257,642.41	X	1/25/2023	257,642.41	\$	-	
103	\$	276,328.92	\$	219,808.68	X	11/22/2022	219,808.68	\$	-	
104	\$	234,723.61	\$	197,746.94	X	6/6/2022	197,746.94	\$	-	
105	\$	259,534.70	\$	153,641.85	X	6/30/2022	153,641.85	\$	-	
106	\$	244,475.11	\$	87,183.09	X	6/15/2022	87,183.09	\$	-	
1065	\$	50,133.26	\$	85,872.87	X	5/27/2022	85,872.87	\$	-	
1065	\$	-	\$	23,144.00	X	5/27/2022	23,144.00	\$	-	
107	\$	211,329.79	\$	79,510.93	X	6/15/2022	79,510.93	\$	-	
108	\$	98,463.75	\$	37,218.23	X	6/23/2022	37,218.23	\$	-	
109	\$	538,184.13	\$	237,246.32	X	10/18/2022	237,246.32	\$	-	
204	\$	798,827.24	\$	476,503.37	X	12/7/2022	476,503.37	\$	-	
2045	\$	129,948.61	\$	144,580.25	X	9/27/2022	144,580.25	\$	-	
217	\$	554,332.96	\$	258,838.25	X	11/14/2022	258,838.25	\$	-	
Total	\$	3,780,205.51	\$	2,373,730.13			2,373,730.13		-	

Cook County Property Tax Collection Delay - FY2023 Cook County Tax Distribution

Closed Session

Motion to suspend the Board Meeting for the purpose of entering Closed Session.

- *Illinois Open Meetings Act, (5 ILCS 120/2 (c)(1),* "Discussion on the appointment, employment, compensation, discipline, performance or dismissal specific employees of public body."
- Illinois Open Meetings Act, (5 ILCS 120/2 (c)(11), "Litigation, when an action against, affecting or on behalf of the particular public body has been filed and is pending before a court or administrative tribunal, or when the public body finds that an action is probable or imminent, in which case the basis for the finding shall be recorded and entered into the minutes of the closed meeting."
- *Illinois Open Meetings Act, (5 ILCS 120/2(c)(21),* "Discussion of minutes of meetings lawfully closed under this Act, whether for the purposes of approval by the body of the minutes or semi-annual review of the minutes as mandated by Section 2.06."

Motion to reconvene the Board Meeting of the Board of Trustees

Time:

Action as a result of Closed Session • Appointment of a Trustee Member of Schools to fill the Trustee vacancy

