Statewide Trends and Community Statistics

2021

Wyoming Youth and Alcohol



Wyoming Association of Sheriffs and Chiefs of Police

Wyoming Association of Sheriffs and Chiefs of Police

Wyoming Youth and Alcohol - 2021: Enforcing Underage Drinking Laws Grant Programs

Big Horn County, Carbon County, Casper, Cheyenne, Douglas, Evanston, Gillette, Greybull, Hanna, Hot Springs County, Jackson, Lander, Laramie, Lincoln County, Moorcroft, Powell, Rawlins, Rock Springs, Sheridan, Teton County, Torrington, Uinta County and the University of Wyoming

March 2021

This project was accomplished with grant funding provided by the Wyoming Department of Health – Mental Health and Substance Abuse Services Division (Strategic Prevention Framework Partnerships for Success program grant).

The Wyoming Association of Sheriffs and Chiefs of Police managed the program grant and collected the data contained in this report. Johnson and Associates developed the master database, assembled and analyzed the data. The report was authored by Ernest L. Johnson, Director of Services.

TABLE OF CONTENTS

INTRO	ODUCTION				2-3
COLL	ECTIVE COMMUNITY DATA – SUMMARY				4
COLL	ECTIVE COMMUNITY DATA - GRAPHS/CH	[AR	TS	5 -	14
INDIV	/IDUAL COMMUNITY DATA			15	-38
STAT	EWIDE TRENDS ANALYSIS - GRAPHS			39 -	47
PART	ICIPATING COMMUNITIES/COUNTIES				
0	Big Horn County	0	Laramie		
0	Carbon County	0	Lincoln County		
0	Casper	0	Moorcroft		
0	Cheyenne	0	Powell		
0	Douglas	0	Rawlins		
0	Evanston	0	Rock Springs		
0	Gillette	0	Sheridan		
0	Greybull	0	Teton County		
0	Hanna	0	Torrington		
0	Hot Springs County	0	Uinta County		
0	Jackson	0	University of Wyoming		
0	Lander				
ACKN	NOWLEDGEMENTS				48
					.0
DDOI	ECT MANAGED VITA			40	50

PREFACE

This is the second year in a row that a Preface has been included in this report. It was necessary to do so because of the extraordinary changes to everyday life brought about by the COVID-19 pandemic in 2020 and the subsequent Delta and Omicron variants in 2021. These changes must be considered when comparing youth and alcohol arrest statistics with previous years.

This virus has altered how we live our lives, and it will continue to do so in the future. The "new normal" requires the creation of a new baseline for comparing and analyzing arrest data in Wyoming. Except for 2020, Wyoming has experienced a steady decline of underage and juvenile offenses involving alcohol since 2015. Please refer to the Seven-Year Trends Analysis on page 39 for more detailed information.

INTRODUCTION

Underage and binge drinking have become serious public health and safety concerns in every community in Wyoming - as they have throughout the rest of the country. Youth are beginning to drink at an earlier age, and they are drinking greater quantities than ever before. The increasing risk to Wyoming youth and communities prompted the Wyoming Association of Sheriffs and Chiefs of Police to begin collecting youth and alcohol-related data to develop more effective long-term strategies for law enforcement agencies and underage drinking prevention coalitions in Wyoming.

This data collection effort has been funded primarily with the use of federal grant funds provided by the Wyoming Department of Health. The grant funds received from the Wyoming Department of Health originally came from the United States Department of Justice - Office of Juvenile Justice and Delinquency Prevention as part of an existing national grant program entitled Enforcing Underage Drinking Laws. These federal grant funds were provided to the state of Wyoming since 1998 and were administered by the Wyoming Department of

Health – Mental Health and Substance Abuse Services Division. The OJJDP EUDL funding came to an end during 2013. The Wyoming Department of Health now provides grant funding to continue EUDL activities through a Substance Abuse and Mental Health Services Administration (SAMHSA) program entitled Strategic Prevention Framework Partnerships for Success.

Unlike other national prevention grant programs, these funds are specifically intended to be used for law enforcement initiatives which focus on effective enforcement of underage drinking laws. Due to the law enforcement focus of these federal grant funds, the Division began contracting with the Wyoming Association of Sheriffs and Chiefs of Police in 2006 to administer the grant process and to direct the efforts of the law enforcement agencies that apply for grant funding.

In 2007, the Association began to take a more strategic approach in the administration of these federal grant funds by implementing a statewide initiative that would involve multiple law enforcement agencies in a more directed manner. The Wyoming Communities in Action initiative was designed to recruit and involve

more law enforcement agencies in efforts to reduce underage drinking in their communities. The initiative was also intended to be the means by which more effective strategies could be devised, implemented, and evaluated – strategies which could then be shared, replicated and used by other agencies in the state.

An integral phase of this initiative involved devising a data collection process that would provide more complete, detailed information relative to incidents in which law enforcement encounters youth who are in possession of, or who have been drinking alcohol.

The process of identifying and selecting the data fields which would be useful for strategy development and evaluation purposes was a critical first step. Demographic information, location of law enforcement contact, time of day, arrests versus citations, blood alcohol concentration levels and determining the source of the alcohol were all selected and included in the data collection process employed by all participating agencies.

The data is collected daily, then tabulated and uploaded monthly to an online project management site. This information is then added to a master database and monthly reports are created for every grant agency — as well as included in an aggregated year-end report for all communities.

This report is comprised of data collected by twenty-three law enforcement agencies in Wyoming that participated in the grant-funded program during calendar year 2021. Six counties, sixteen municipalities and the University of Wyoming now have a baseline of data relative to youth involvement with alcohol which can be used to assess and compare enforcement efforts and underage drinking prevention initiatives.

The data in this report represents ALL contacts by law enforcement with youth involving alcohol – not just contacts with youth during grant funded enforcement activities.

- This report is divided into three sections. The first section entitled <u>COLLECTIVE</u> <u>COMMUNITY DATA</u> provides aggregated alcohol-related statistics involving youth which was submitted by the twenty-three agencies that participated in 2021.
- The second section entitled INDIVIDUAL COMMUNITY DATA provides statistics for the following twenty-three agencies that participated in 2021: Big Horn County, Carbon County, Casper, Cheyenne, Douglas, Evanston, Gillette, Greybull, Hanna, Hot Springs County, Jackson, Lander, Laramie, Lincoln County, Moorcroft, Powell, Rawlins, Rock Springs, Sheridan, Teton County, Torrington, Uinta County, and the University of Wyoming.
- ➤ The third section entitled <u>TRENDS</u>
 <u>ANALYSIS: 2015 2021</u> provides a seven-year analysis of the fourteen agencies that submitted data for each of those seven years.

COLLECTIVE COMMUNITY DATA

Although this report presents data from only twenty-three law enforcement agencies in the state, these communities comprise more than half of the state's population. The community statistics, when aggregated, provides detailed information relative to Wyoming incidents in which law enforcement officers encountered youth who were in possession of, or who had been drinking alcohol.

The data in this report was collected during a twelve-month period (January 1, 2021 through December 31, 2021).

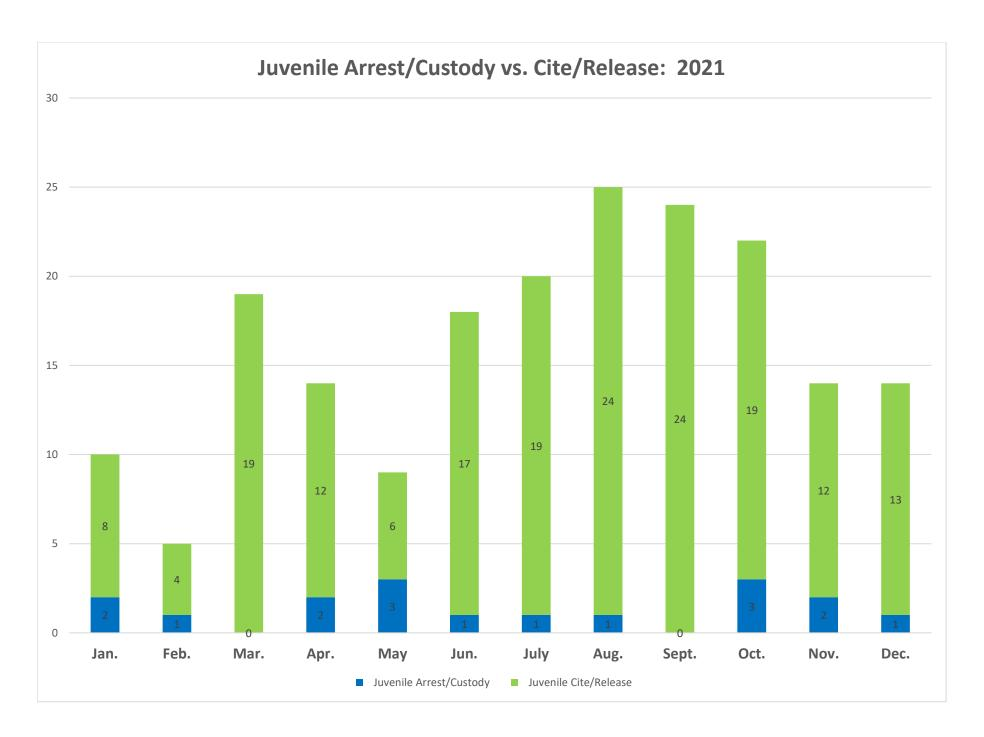
The statistics contained in this report provide a better understanding of alcohol use by youth in Wyoming than has been available before. Specific data regarding age, gender, time of day, charges, whether arrested or cited and released, location of offense and where the minor obtained alcohol is in this section of the report - information useful for prevention efforts, manpower deployment and strategy development.

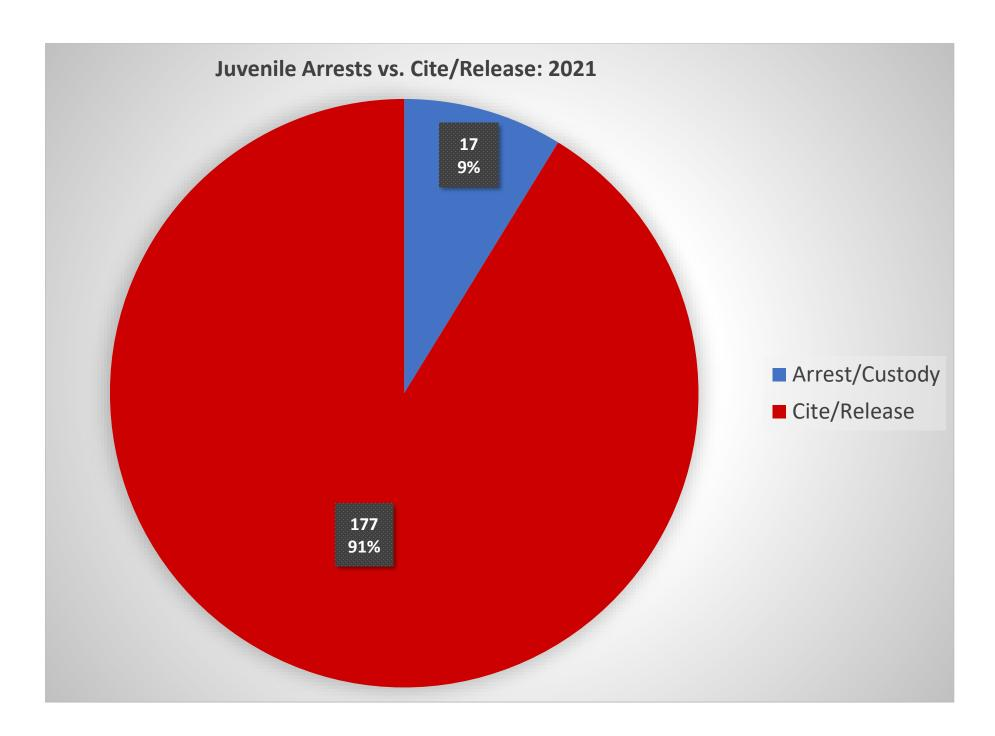
An assortment of charts and graphs of aggregated data collected in the twenty-one communities are included in this report. Highlighted below are some significant, useful statistics:

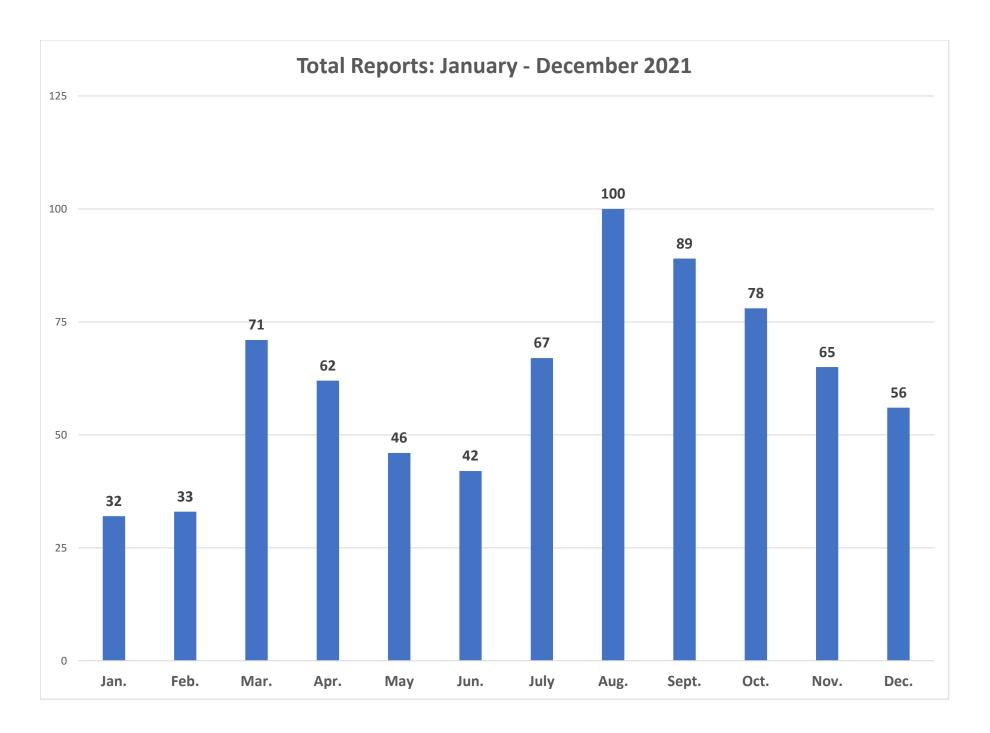
- ➤ 687 underage youth were arrested or cited for involvement with alcohol.
- > 54 adults over the age of 21 (male and female) were arrested during alcohol-involved incidents where underage drinkers were arrested.
- > 17 juveniles were arrested and taken into custody 177 were cited and released.
- ➤ Males ages 18-20 accounted for the most arrests/citations 336 (45%).
- Females ages 18-20 were second in arrests and citations 157 (21%).
- ➤ Males ages 15-17 were third in arrests/citations 100 (13%).
- Females ages 15-17 were fourth in arrests/citations 64 (9%).
- > 11 males ages 14 and under were cited or arrested.
- > 19 females ages 14 and under were cited or arrested.
- ➤ Average BAC: PBT 0.097
- ➤ Law enforcement arrests involving youth and alcohol occurred more often between 10PM and 2AM 375 (51%).
- ➤ 178 of the 741 total arrests occurred between 10PM and midnight, 197 occurred between midnight and 2AM, and 96 occurred between 2AM and 4AM.
- ➤ Minor in Possession was the most frequent charge 564 of the total 687 underage arrests.
- ➤ There were numerous incidences of accompanying charges for interference, possession of controlled substance, assault, resisting arrest, disturbance.
- > 53 underage youth were arrested for DUI (7 were juveniles 17 and under).
- ➤ Private Residences were most often involved 234 (32% of the time).
- ➤ Minors reported they obtained alcohol from Party (62%) or Home/Bar (22%-16%)

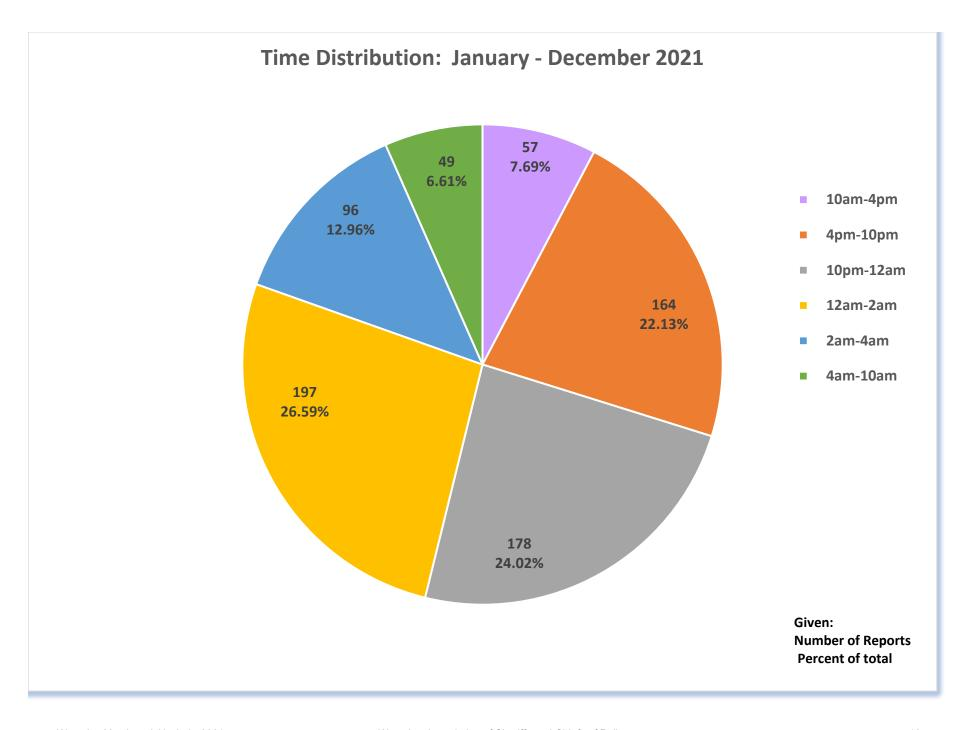
Total Arrests Over 21 18-20 15-17 14 and Under Age Unknown Total Cite/Release Juvenile Cite/Release Total Arrest/Custody Juvenile Arrest/Custody Day of Week Monday Tuesday Wednesday Thursday Friday	Jan. 32 0 22 8 2 0 25 8 7 2 1 1 3 1 1 13 10 3	Feb. 33 0 28 5 0 0 25 4 8 1 2 3 4 6	Mar. 71 2 50 13 6 0 63 19 8 0	Apr. 62 6 42 13 1 0 53 12 9 2	May 46 6 31 8 1 0 34 6 12	Jun. 42 0 24 16 2 0 33	July 67 2 45 16 4 0	Aug. 100 5 70 24 1	Sept. 89 2 63 14 10	Oct. 78 2 54 20 2	Nov. 65 21 30 14	Dec. 56 8 34 13	Totals & Ave. 741 54 493 164
Total Arrests Over 21 18-20 15-17 14 and Under Age Unknown Total Cite/Release Juvenile Cite/Release Total Arrest/Custody Juvenile Arrest/Custody Day of Week Monday Tuesday Wednesday Thursday Friday Saturday Sunday Time 10am-4pm 4pm-10pm 10pm-12am 12am-2am	32 0 22 8 2 0 25 8 7 2 1 3 1 1 1 13 10 3	33 0 28 5 0 0 25 4 8 1	71 2 50 13 6 0 63 19 8 0	62 6 42 13 1 0 53 12	46 6 31 8 1 0 34 6	42 0 24 16 2 0 33	67 2 45 16 4 0	100 5 70 24 1	89 2 63 14 10	78 2 54 20	65 21 30 14	56 8 34 13	741 54 493
Over 21 18-20 15-17 14 and Under Age Unknown Total Cite/Release Juvenile Cite/Release Total Arrest/Custody Juvenile Arrest/Custody Day of Week Monday Tuesday Wednesday Thursday Friday Saturday Sunday Time 10am-4pm 4pm-10pm 10pm-12am 12am-2am	0 22 8 2 0 25 8 7 2 1 3 1 1 13 10 3	0 28 5 0 0 25 4 8 1 2 3 4 6	2 50 13 6 0 63 19 8 0	6 42 13 1 0 53 12	6 31 8 1 0 34 6	0 24 16 2 0 33	2 45 16 4 0	5 70 24 1	2 63 14 10	2 54 20	21 30 14	8 34 13	54 493
18-20 15-17 14 and Under Age Unknown Total Cite/Release Juvenile Cite/Release Total Arrest/Custody Juvenile Arrest/Custody Day of Week Monday Tuesday Wednesday Thursday Friday Saturday Sunday Time 10am-4pm 4pm-10pm 10pm-12am 12am-2am	22 8 2 0 25 8 7 2 1 3 1 1 13 10 3	28 5 0 0 25 4 8 1 2 3 4 6	50 13 6 0 63 19 8 0	42 13 1 0 53 12	31 8 1 0 34 6	24 16 2 0 33	45 16 4 0	70 24 1	63 14 10	54 20	30 14	34 13	493
15-17 14 and Under Age Unknown Total Cite/Release Juvenile Cite/Release Total Arrest/Custody Juvenile Arrest/Custody Day of Week Monday Tuesday Wednesday Thursday Friday Saturday Sunday Time 10am-4pm 4pm-10pm 10pm-12am 12am-2am	8 2 0 25 8 7 2 1 3 1 1 13 10 3	5 0 0 25 4 8 1 2 3 4 6	13 6 0 63 19 8 0	13 1 0 53 12 9	8 1 0 34 6 12	16 2 0 33	16 4 0	24 1	14 10	20	14	13	
14 and Under Age Unknown Total Cite/Release Juvenile Cite/Release Total Arrest/Custody Juvenile Arrest/Custody Day of Week Monday Tuesday Wednesday Thursday Friday Saturday Sunday Time 10am-4pm 4pm-10pm 10pm-12am 12am-2am	2 0 25 8 7 2 1 3 1 1 13 10 3	0 0 25 4 8 1 2 3 4 6	6 0 63 19 8 0	1 0 53 12 9	1 0 34 6 12	2 0 33	4 0	1	10			1	16/
Age Unknown Total Cite/Release Juvenile Cite/Release Total Arrest/Custody Juvenile Arrest/Custody Day of Week Monday Tuesday Wednesday Thursday Friday Saturday Sunday Time 10am-4pm 4pm-10pm 10pm-12am 12am-2am	0 25 8 7 2 1 3 1 1 13 10 3	0 25 4 8 1 2 3 4 6	0 63 19 8 0	0 53 12 9	0 34 6 12	0 33	0			2	C		104
Total Cite/Release Juvenile Cite/Release Total Arrest/Custody Juvenile Arrest/Custody Day of Week Monday Tuesday Wednesday Thursday Friday Saturday Sunday Time 10am-4pm 4pm-10pm 10pm-12am 12am-2am	25 8 7 2 1 3 1 1 13 10 3	25 4 8 1 2 3 4 6	63 19 8 0	53 12 9	34 6 12	33		0	0		U	1	30
Juvenile Cite/Release Total Arrest/Custody Juvenile Arrest/Custody Day of Week Monday Tuesday Wednesday Thursday Friday Saturday Sunday Time 10am-4pm 4pm-10pm 10pm-12am 12am-2am	1 3 1 1 13 10 3	4 8 1 2 3 4 6	19 8 0	12 9	6 12				0	0	0	0	0
Total Arrest/Custody Juvenile Arrest/Custody Day of Week Monday Tuesday Wednesday Thursday Friday Saturday Sunday Time 10am-4pm 4pm-10pm 10pm-12am 12am-2am	7 2 1 3 1 1 13 10 3	8 1 2 3 4 6	8 0 11	9	12		56	86	74	65	56	44	614
Juvenile Arrest/Custody Day of Week Monday Tuesday Wednesday Thursday Friday Saturday Sunday Time 10am-4pm 4pm-10pm 10pm-12am 12am-2am	1 3 1 1 13 10 3	1 2 3 4 6	11			17	19	24	24	19	12	13	177
Day of Week Monday Tuesday Wednesday Thursday Friday Saturday Sunday Time 10am-4pm 4pm-10pm 10pm-12am 12am-2am	1 3 1 1 13 10 3	2 3 4 6	11	2		9	11	14	15	13	9	12	127
Monday Tuesday Wednesday Thursday Friday Saturday Sunday Time 10am-4pm 4pm-10pm 10pm-12am 12am-2am	3 1 1 13 10 3	3 4 6			3	1	1	1	0	3	2	1	17
Tuesday Wednesday Thursday Friday Saturday Sunday Time 10am-4pm 4pm-10pm 10pm-12am 12am-2am	3 1 1 13 10 3	3 4 6											
Wednesday Thursday Friday Saturday Sunday Time 10am-4pm 4pm-10pm 10pm-12am 12am-2am	1 1 13 10 3	4 6	E	7	1	2	2	12	4	7	12	6	67
Thursday Friday Saturday Sunday Time 10am-4pm 4pm-10pm 10pm-12am 12am-2am	1 13 10 3	6	3	1	4	6	3	7	0	1	6	13	52
Friday Saturday Sunday Time 10am-4pm 4pm-10pm 10pm-12am 12am-2am	13 10 3		16	0	4	9	11	10	11	4	15	3	88
Saturday Sunday Time 10am-4pm 4pm-10pm 10pm-12am 12am-2am	10		11	5	2	5	7	2	7	1	11	5	63
Sunday Time 10am-4pm 4pm-10pm 10pm-12am 12am-2am	3	2	1	36	12	0	8	6	25	9	4	7	123
Time 10am-4pm 4pm-10pm 10pm-12am 12am-2am		8	15	2	15	16	26	24	31	44	10	10	211
10am-4pm 4pm-10pm 10pm-12am 12am-2am		8	12	11	8	4	10	39	11	12	7	12	137
4pm-10pm 10pm-12am 12am-2am													
4pm-10pm 10pm-12am 12am-2am	0	8	8	5	1	4	3	0	15	3	5	5	57
10pm-12am 12am-2am	7	5	7	9	14	18	22	17	13	8	26	18	164
	6	2	14	30	6	6	13	39	22	14	14	12	178
2am-4am	7	14	21	9	17	9	14	19	23	36	14	14	197
	9	3	17	6	3	2	7	15	11	14	3	6	96
4am-10am	3	1	4	3	5	3	8	10	5	3	3	1	49
Age and Gender													
Female 14 and under	0	0	4	0	1	2	2	0	8	1	0	1	19
Female 15-17	6	0	3	5	4	5	9	8	3	9	5	7	64
Female 18-20	7	13	18	13	10	3	13	29	17	19	11	4	157
Female over 21	0	0	0	4	6	0	1	0	1	1	15	6	34
Female no age	0	0	0	0	0	0	0	0	0	0	0	0	0
Male 14 and under	2	0	2	1	0	0	2	1	2	1	0	0	11
Male 15-17	2	5	10	8	4	11	7	16	11	11	9	6	100
Male 18-20	15	15	32	29	21	21	32	41	46	35	19	30	336
Male over 21	0	0	2	2	0	0	1	5	1	1	6	2	20
Male no age	0	0	0	0	0	0	0	0	0	0	0	0	0
MIP	22	26	63	46	25	30	58	79	81	67	29	38	564
17 and Under	7	4	18	13	4	15	19	25	23	20	14	13	175
18-20	15	22	45	33	21	15	39	54	58	47	19	25	393
14 and Under	2	0	6	1	1	0	4	1	10	1	0	1	27
15-17	5	4	12	12	3	15	15	24	13	19	14	12	148
DUI	3	4	1	4	6	4	1	7	3	5	6	9	53
17 and Under	1	0	0	1	1	1	0	0	1	1	0	1	7
18-20	2	4	1	3	5	3	1	7	2	4	6	8	46
21 and Over	0	0	0	0	0	0	0	0	0	0	0	0	0
Open Container	1	1	1	1	2	2	2	6	4	0	3	0	23
Youthful Offender	5	0	3	6	2	1	3	4	13	9	7	3	56
Public Intoxication	0	1	0	2	6	4	3	1	1	2	0	1	21
17 and Under	0	0	0	0	3	1	0	0	1	1	0	0	6
18-20	0	1	0	2	3	3	3	1	0	1	0	1	15
21 and Over	0	0	0	0	0	0	0	0	0	0	0	0	0
14 and Under	0	0	0	0	0	1	0	0	0	1	0	0	2
15-17	0	0	0	0	3	0	0	0	1	0	0	0	4
Minor in Establishment	1	0	0	0	1	2	2	3	0	5	0	2	16
Furnish to Minor		0	3	1	0	0	1	3	2	1	12	9	32
Sell to Minor	0							, ,		, +	1 12	1 2	
False ID	0	0	0	5	6	0	0	1	1	1	17	0	31

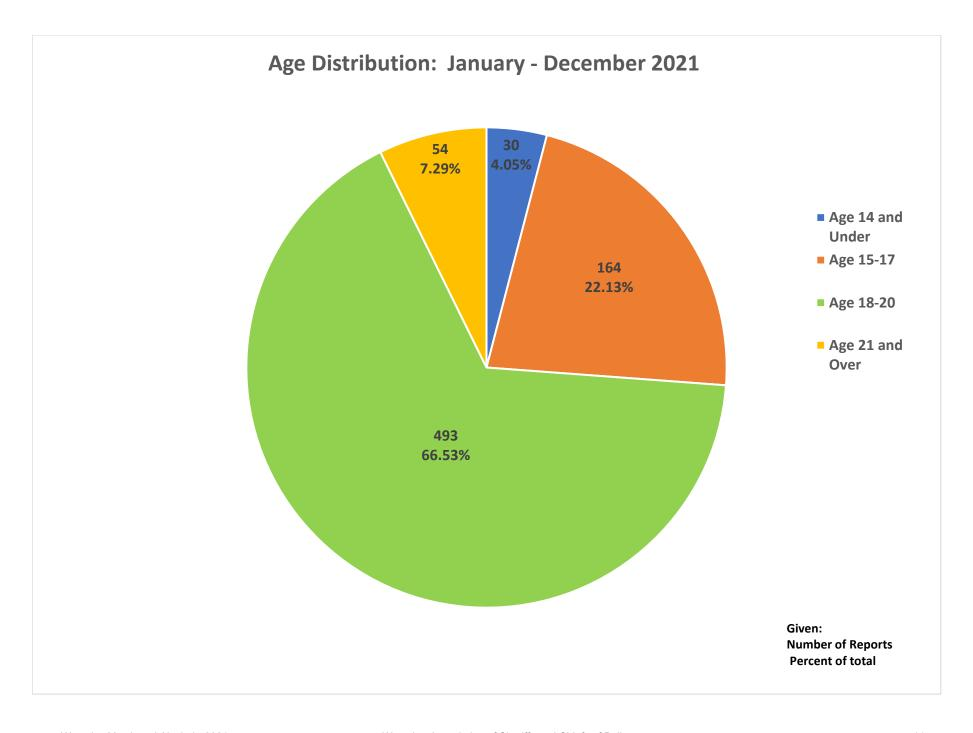
January - December 2021													
													Totals
	Jan.	Feb.	Mar.	Apr.	May	Jun.	July	Aug.	Sept.	Oct.	Nov.	Dec.	& Ave.
BAC													
PBT	0.060	0.135	0.071	0.087	0.107	0.110	0.121	0.089	0.081	0.112	0.101	0.091	0.097
Intoximeter	0.118	0	0.201	0	0.043	0.009	0	0.124	0.053	0.112	0.141	0.187	0.082
Refused	6	2	5	2	4	2	4	15	11	13	4	9	77
Accident Related	0	0	0	0	0	0	0	0	0	0	0	0	0
Location of Offense													
Bar	0	4	0	1	2	3	4	7	11	3	13	4	52
Other	3	2	4	18	7	2	4	28	7	3	8	1	87
Park	0	0	0	0	0	3	5	0	0	1	3	0	12
Parking Lot	2	1	2	2	1	6	3	3	7	5	5	2	39
Residence	7	12	39	13	9	10	27	24	24	34	11	24	234
Restaurant	0	0	1	4	4	2	0	2	1	1	8	4	27
School	3	4	12	4	1	0	0	1	14	7	4	4	54
Street	13	10	10	7	14	15	22	28	14	24	8	14	179
Vehicle	1	0	1	10	8	0	1	3	6	0	5	1	36
Where Minor Obt. Alc.													
Bar	0	1	3	0	2	1	4	14	4	2	3	0	34
Home	2	1	7	0	6	1	4	7	5	2	7	4	46
Liquor Store	0	0	0	0	0	0	0	1	0	0	0	0	1
Party	9	6	11	0	8	9	11	23	19	18	8	10	132
Other Crimes Charged													
Felony	0	1	0	2	0	0	0	0	0	0	1	0	4
Misdemeanor	3	8	7	3	11	9	7	7	2	5	3	4	69
Assault	2	1	0	0	0	0	3	1	2	0	0	0	9
Resisting Arrest	0	0	0	0	1	0	1	0	0	0	0	0	2
Interference	0	0	2	0	1	2	7	3	2	1	1	1	20
Disturbance	0	0	0	0	0	1	1	0	0	0	0	0	2
Curfew	0	0	0	0	0	0	0	0	0	0	0	1	1
Possession of Controlled Substance	1	2	0	4	0	1	1	3	3	2	1	0	18

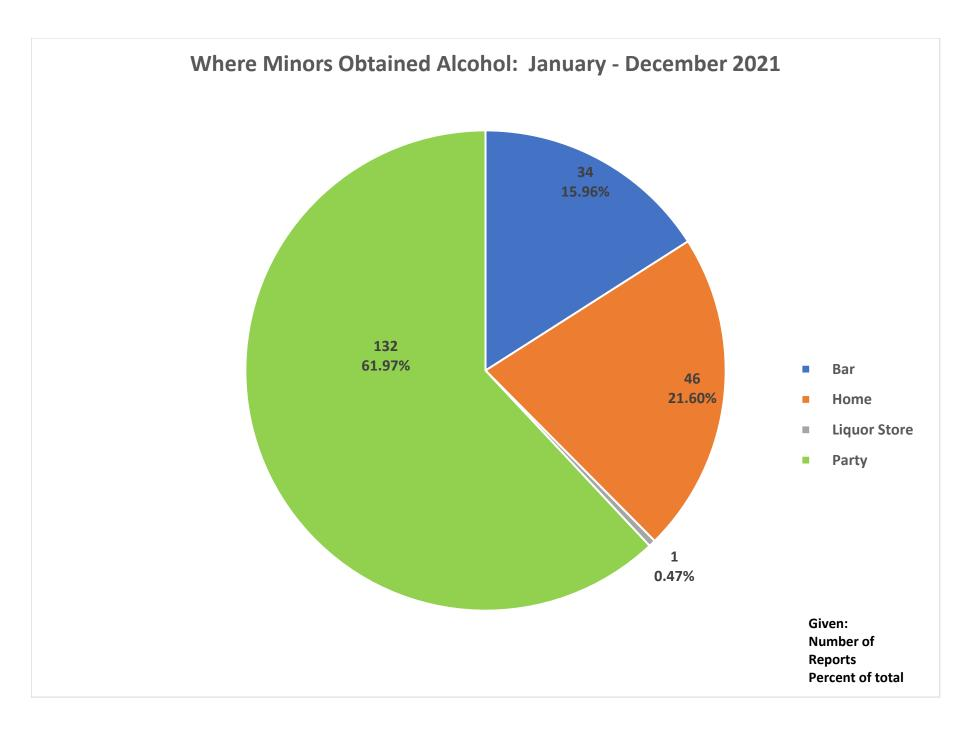


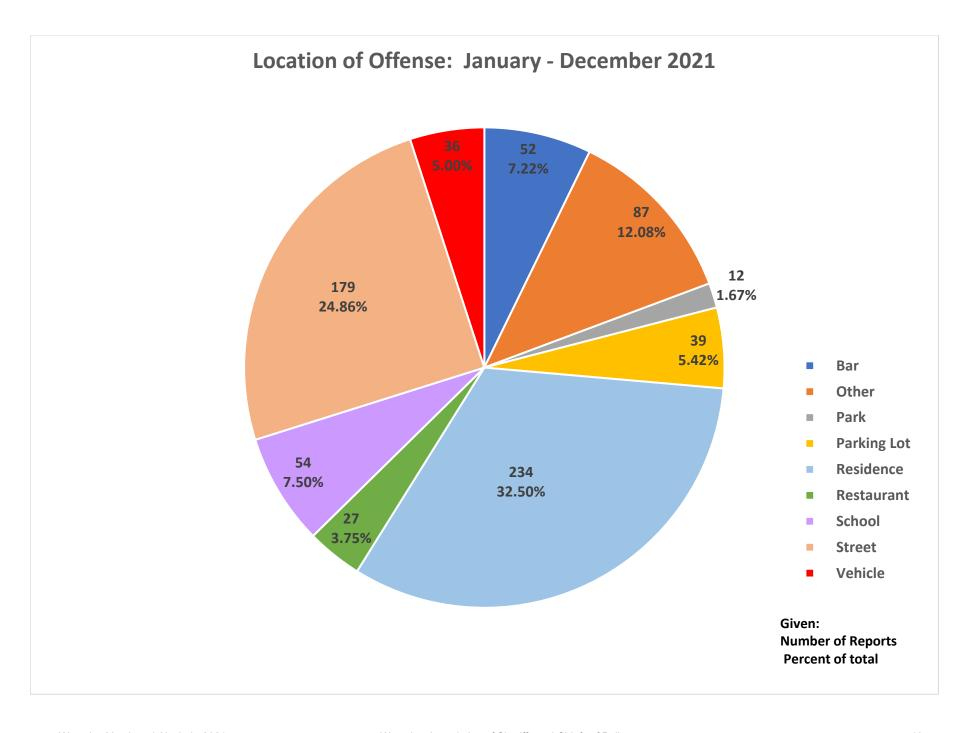


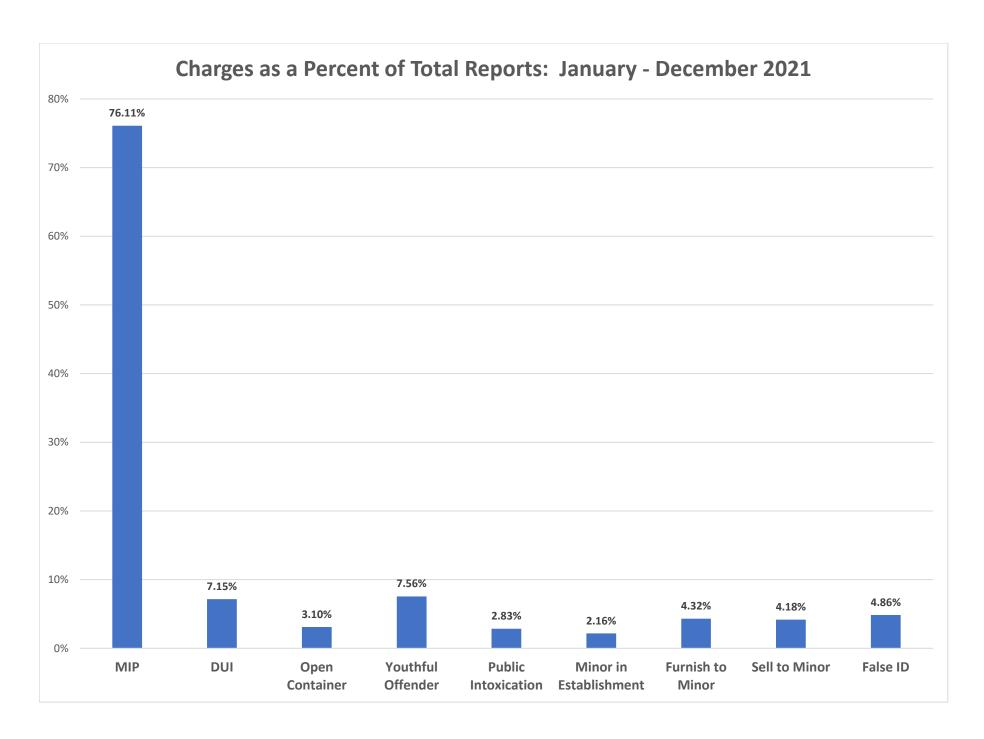












INDIVIDUAL COMMUNITY DATA

Law Enforcement agencies representing the following communities and counties submitted data relative to incidents in which law enforcement officers encountered youth who were in possession of, or who had been drinking alcohol during calendar year 2021. The data for each individual community is included in this section of the report. Hanna did not report any contacts with youth involved with alcohol, so chart is not included.

- Big Horn County
- Carbon County
- Casper
- Cheyenne
- Douglas
- Evanston
- ➢ Gillette
- Greybull
- Hanna
- Hot Springs County
- Jackson
- Lander
- Laramie
- Lincoln County
- Moorcroft
- Powell
- Rawlins
- Rock Springs
- > Sheridan
- > Teton County
- > Torrington
- Uinta County
- University of Wyoming

Big Horn County: January - December 2021

Big Horn County: January - De	cember 20	21											Totals
	Jan.	Feb.	Mar.	Apr.	May	Jun.	July	Aug.	Sept.	Oct.	Nov.	Dec.	& Ave.
Total Arrests	0	0	1	5	0	0	4	6	0	0	0	6	22
Over 21	0	0	0	0	0	0	0	0	0	0	0	2	2
18-20	0	0	0	4	0	0	4	2	0	0	0	3	13
15-17	0	0	1	1	0	0	0	4	0	0	0	1	7
14 and Under	0	0	0	0	0	0	0	0	0	0	0	0	0
Age Unknown	0	0	0	0	0	0	0	0	0	0	0	0	0
Total Cite/Release	0	0	1	5	0	0	4	6	0	0	0	5	21
Juvenile Cite/Release	0	0	1	1	0	0	0	4	0	0	0	1	7
Total Arrest/Custody	0	0	0	0	0	0	0	0	0	0	0	1	1
Juvenile Arrest/Custody	0	0	0	0	0	0	0	0	0	0	0	0	0
Day of Week													
Monday	0	0	0	0	0	0	0	6	0	0	0	0	6
Tuesday	0	0	0	0	0	0	0	0	0	0	0	0	0
Wednesday	0	0	0	0	0	0	0	0	0	0	0	0	0
Thursday	0	0	0	0	0	0	0	0	0	0	0	0	0
Friday	0	0	0	5	0	0	4	0	0	0	0	6	15
Saturday	0	0	1	0	0	0	0	0	0	0	0	0	1
Sunday	0	0	0	0	0	0	0	0	0	0	0	0	0
Time													
10am-4pm	0	0	0	0	0	0	0	0	0	0	0	0	0
4pm-10pm	0	0	0	0	0	0	0	0	0	0	0	5	5
10pm-12am	0	0	0	5	0	0	4	6	0	0	0	1	16
12am-2am	0	0	1	0	0	0	0	0	0	0	0	0	1
2am-4am	0	0	0	0	0	0	0	0	0	0	0	0	0
4am-10am	0	0	0	0	0	0	0	0	0	0	0	0	0
Age and Gender													
Female 14 and under	0	0	0	0	0	0	0	0	0	0	0	0	0
Female 15-17	0	0	0	1	0	0	0	1	0	0	0	1	3
Female 18-20	0	0	0	0	0	0	1	2	0	0	0	1	4
Female over 21	0	0	0	0	0	0	0	0	0	0	0	1	1
Female no age	0	0	0	0	0	0	0	0	0	0	0	0	0
Male 14 and under	0	0	0	0	0	0	0	0	0	0	0	0	0
Male 15-17	0	0	1	0	0	0	0	3	0	0	0	0	4
Male 18-20	0	0	0	4	0	0	3	0	0	0	0	2	9
Male over 21	0	0	0	0	0	0	0	0	0	0	0	1	1
Male no age	0	0	0	0	0	0	0	0	0	0	0	0	0
MIP	0	0	1	5	0	0	4	6	0	0	0	4	20
17 and Under	0	0	1	1	0	0	0	4	0	0	0	1	7
18-20	0	0	0	4	0	0	4	2	0	0	0	3	13
14 and Under	0	0	0	0	0	0	0	0	0	0	0	0	0
15-17	0	0	1	1	0	0	0	4	0	0	0	1	7
DUI	0	0	0	0	0	0	0	0	0	0	0	1	1
17 and Under	0	0	0	0	0	0	0	0	0	0	0	0	0
18-20	0	0	0	0	0	0	0	0	0	0	0	1	1
21 and Over	0	0	0	0	0	0	0	0	0	0	0	0	0
Open Container	0	0	0	0	0	0	0	0	0	0	0	0	0
Youthful Offender	0	0	0	0	0	0	0	0	0	0	0	0	0
Public Intoxication	0	0	0	0	0	0	0	0	0	0	0	0	0
17 and Under	0	0	0	0	0	0	0	0	0	0	0	0	0
18-20	0	0	0	0	0	0	0	0	0	0	0	0	0
21 and Over	0	0	0	0	0	0	0	0	0	0	0	0	0
14 and Under	0	0	0	0		0	0	0	0	0	0	0	0
15-17	0	0	0	0	0	0	0	0		0	0	0	0
									0				
Minor in Establishment	0	0	0	0	0	0	0	0	0	0	0	2	0
Furnish to Minor	0	0	0	0	0	0	0	0	0	0	U		2
BAC			0.000									0.007	0.077
PBT	0	0	0.068	0	0	0	0	0	0	0	0	0.087	0.077
	0	0	0	0	0	0	0	0	0	0	0	2	2
Refused		İ						_				<u> </u>	-
Location of Offense	_	_	_			. ^	4	. ^	. ^	. ^			4
Location of Offense Other	0	0	0	0	0	0		0	0	0	0	0	
Other Residence	0	0	0	5	0	0	0	6	0	0	0	4	15
Other Residence Street													
Other Residence Street Where Minor Obt. Alc.	0	0	0 1	5 0	0	0	0	6 0	0	0	0	4 0	15
Other Residence Street	0	0	0	5	0	0	0	6	0	0	0	4	15

Carbon County: January - December 2021

	la	e.b		A		l	t.d.		C	0-4	None	D	Totals
Total Arrests	Jan. 0	Feb.	Mar. 0	Apr.	May 0	Jun. 0	July 0	Aug.	Sept.	Oct.	Nov.	Dec.	& Ave.
Over 21	0	0	0	0	0	0	0	0	0	0	0	0	0
18-20	0	0	0	0	0	0	0	3	0	1	0	0	4
15-17	0	0	0	0	0	0	0	0	0	0	0	1	1
14 and Under	0	0	0	0	0	0	0	0	0	0	0	0	0
Age Unknown	0	0	0	0	0	0	0	0	0	0	0	0	0
Total Cite/Release	0	0	0	0	0	0	0	2	0	0	0	1	3
Juvenile Cite/Release	0	0	0	0	0	0	0	0	0	0	0	1	1
Total Arrest/Custody	0	0	0	0	0	0	0	1	0	1	0	0	2
Juvenile Arrest/Custody	0	0	0	0	0	0	0	0	0	0	0	0	0
Day of Week	+ -			0	0	U	U	U	- 0	0	U	0	U
Monday	0	0	0	0	0	0	0	0	0	0	0	0	0
Tuesday	0	0	0	0	0	0	0	0	0	0	0	0	0
Wednesday	0	0	0	0	0	0	0	0	0	1	0	0	1
Thursday	0	0	0	0	0	0	0	0	0	0	0	0	0
Friday	0	0	0	0	0	0	0	0	0	0	0	1	1
Saturday	0	0	0	0	0	0	0	2	0	0	0	0	2
Sunday	0	0	0	0	0	0	0	1	0	0	0	0	1
Time	+ -			•				-					-
10am-4pm	0	0	0	0	0	0	0	0	0	0	0	0	0
4pm-10pm	0	0	0	0	0	0	0	2	0	0	0	0	2
10pm-12am	0	0	0	0	0	0	0	0	0	1	0	1	2
12am-2am	0	0	0	0	0	0	0	0	0	0	0	0	0
2am-4am	0	0	0	0	0	0	0	1	0	0	0	0	1
4am-10am	0	0	0	0	0	0	0	0	0	0	0	0	0
Age and Gender	+ -			-							·		
Female 14 and under	0	0	0	0	0	0	0	0	0	0	0	0	0
Female 15-17	0	0	0	0	0	0	0	0	0	0	0	0	0
Female 18-20	0	0	0	0	0	0	0	2	0	0	0	0	2
Female over 21	0	0	0	0	0	0	0	0	0	0	0	0	0
Female no age	0	0	0	0	0	0	0	0	0	0	0	0	0
Male 14 and under	0	0	0	0	0	0	0	0	0	0	0	0	0
Male 15-17	0	0	0	0	0	0	0	0	0	0	0	1	1
Male 18-20	0	0	0	0	0	0	0	1	0	1	0	0	2
Male over 21	0	0	0	0	0	0	0	0	0	0	0	0	0
Male no age	0	0	0	0	0	0	0	0	0	0	0	0	0
MIP	0	0	0	0	0	0	0	2	0	1	0	1	4
17 and Under	0	0	0	0	0	0	0	0	0	0	0	1	1
18-20	0	0	0	0	0	0	0	2	0	1	0	0	3
14 and Under	0	0	0	0	0	0	0	0	0	0	0	0	0
15-17	0	0	0	0	0	0	0	0	0	0	0	1	1
DUI	0	0	0	0	0	0	0	1	0	1	0	0	2
17 and Under	0	0	0	0	0	0	0	0	0	0	0	0	0
18-20	0	0	0	0	0	0	0	1	0	1	0	0	2
21 and Over	0	0	0	0	0	0	0	0	0	0	0	0	0
Open Container	0	0	0	0	0	0	0	0	0	0	0	0	0
Youthful Offender	0	0	0	0	0	0	0	0	0	0	0	0	0
Public Intoxication	0	0	0	0	0	0	0	0	0	0	0	0	0
17 and Under	0	0	0	0	0	0	0	0	0	0	0	0	0
18-20	0	0	0	0	0	0	0	0	0	0	0	0	0
21 and Over	0	0	0	0	0	0	0	0	0	0	0	0	0
14 and Under	0	0	0	0	0	0	0	0	0	0	0	0	0
15-17	0	0	0	0	0	0	0	0	0	0	0	0	0
Minor in Establishment	0	0	0	0	0	0	0	0	0	0	0	0	0
Furnish to Minor	0	0	0	0	0	0	0	0	0	0	0	0	0
Sell to Minor	0	0	0	0	0	0	0	0	0	0	0	0	0
BAC	1												
PBT	0	0	0	0	0	0	0	0.040	0	0.200	0	0	0.120
Intoximeter	0	0	0	0	0	0	0	0.100	0	0.180	0	0	0.140
Location of Offense	+			-	-				-		_	<u> </u>	
Other	0	0	0	0	0	0	0	2	0	0	0	0	2
Street	0	0	0	0	0	0	0	1	0	1	0	1	3
Where Minor Obt. Alc.	+ -	<u> </u>	-	-				† <u>-</u>	-	_		† <u>-</u>	<u> </u>
						l	l	 			 		
Home	0	0	0	0	0	0	0	0	0	1	0	0	1

Casper PD: January - December	2021												
													Totals
	Jan.	Feb.	Mar.	Apr.	May	Jun.	July	Aug.	Sept.	Oct.	Nov.	Dec.	& Ave.
Total Arrests	2	2	1	5	5	12	4	8	16	9	12	8	84
Over 21	0	0	0	0	0	0	0	0	0	0	6	4	10
18-20	0	2	1	2	5	5	3	4	7	3	3	3	38
15-17	2	0	0	2	0	7	1	4	0	6	3	1	26
14 and Under	0	0	0	1	0	0	0	0	9	0	0	0	10
Age Unknown	0	0	0	0	0	0	0	0	0	0	0	0	0
Total Cite/Release	2	2	1	1	4	9	2	6	12	6	12	5	62
Juvenile Cite/Release	2	0	0	1	0	7	1	4	9	4	3	1	32
Total Arrest/Custody	0	0	0	4	1	3	2	2	4	3	0	3	22
Juvenile Arrest/Custody	0	0	0	2	0	0	0	0	0	2	0	0	4
Day of Week							_						
Monday	0	0	0	1	0	0	0	0	0	0	1	1	3
Tuesday	0	0	0	0	0	2	0	1	0	1	0	0	4
Wednesday	1	1	0	0	0	2	2	0	1	0	9	0	16
Thursday	0	0	0	1	0	5	2	0	1	1	0	5	15
Friday	1	0	1	0	1	0	0	1	9	1	0	0	14
Saturday	0	1	0	0	4	2	0	6	3	3	2	1	22
Sunday	0	0	0	3	0	1	0	0	2	3	0	1	10
Time	<u> </u>	_	_			_							<u> </u>
10am-4pm	0	1	0	1	0	0	0	0	9	1	3	4	19
4pm-10pm	0	0	0	0	0	6	1	2	2	1	5	0	17
10pm-12am	0	0	0	0	1	0	0	5	0	0	2	2	10
12am-2am	0	1	1	4	4	4	3	0	1	4	2	1	25
2am-4am	1	0	0	0	0	0	0	0	3	3	0	0	7
4am-10am	1	0	0	0	0	2	0	1	1	0	0	1	6
Age and Gender													ļ
Female 14 and under	0	0	0	0	0	0	0	0	8	0	0	0	8
Female 15-17	1	0	0	1	0	5	0	1	0	2	1	1	12
Female 18-20	0	0	0	0	0	1	2	2	0	1	1	0	7
Female over 21	0	0	0	0	0	0	0	0	0	0	4	4	8
Female no age	0	0	0	0	0	0	0	0	0	0	0	0	0
Male 14 and under	0	0	0	1	0	0	0	0	1	0	0	0	2
Male 15-17	1	0	0	1	0	2	1	3	0	4	2	0	14
Male 18-20	0	2	1	2	5	4	1	2	7	2	2	3	31
Male over 21	0	0	0	0	0	0	0	0	0	0	2	0	2
Male no age	0	0	0	0	0	0	0	0	0	0	0	0	0
MIP	2	2	1	5	5	11	4	6	15	9	5	3	68
17 and Under	2	0	0	3	0	6	1	4	9	6	3	1	35
18-20	0	2	1	2	5	5	3	2	6	3	2	2	33
14 and Under	0	0	0	1	0	0	0	0	9	0	0	0	10
15-17	2	0	0	2	0	6	1	4	0	6	3	1	25
DUI	0	0	0	1	1	1	0	1	2	1	0	1	8
17 and Under	0	0	0	0	0	1	0	0	0	1	0	0	2
18-20	0	0	0	1	1	0	0	1	2	0	0	1	6
21 and Over	0	0	0	0	0	0	0	0	0	0	0	0	0
Open Container	0	0	1	0	0	0	0	2	2	0	2	0	7
Youthful Offender	0	0	0	0	0	0	0	0	12	6	3	1	22
Public Intoxication	0	0	0	1	0	2	1	0	0	1	0	1	6
17 and Under	0	0	0	0	0	0	0	0	0	0	0	0	0
18-20	0	0	0	1	0	2	1	0	0	1	0	1	6
21 and Over	0	0	0	0	0	0	0	0	0	0	0	0	0
14 and Under	0	0	0	0	0	0	0	0	0	0	0	0	0
15-17	0	0	0	0	0	0	0	0	0	0	0	0	0
Minor in Establishment	0	0	0	0	0	0	0	0	0	0	0	0	0
Furnish to Minor	0	0	0	0	0	0	0	0	0	0	5	4	9
Sell to Minor	0	0	0	0	0	0	0	0	0	0	2	0	2
False ID	0	0	0	0	0	0	0	0	0	0	0	0	0
BAC													1
PBT	0.029	0	0	0.142	0.104	0.105	0.290	0	0	0.135	0	0	0.134
Intoximeter	0	0	0	0.100	0.012	0	0	0	0.089	0.110	0	0.183	0.099
Refused	0	0	0	0	0	1	1	1	0	1	0	0	4
Accident Related	0	0	0	0	0	0	0	0	0	0	0	0	0
Location of Offense													
Bar	0	0	0	0	0	0	0	0	0	0	2	0	2
Other	0	0	0	1	0	0	0	0	0	0	2	1	4

Casper PD: January - December	2021												
													Totals
	Jan.	Feb.	Mar.	Apr.	May	Jun.	July	Aug.	Sept.	Oct.	Nov.	Dec.	& Ave.
Park	0	0	0	0	0	0	0	0	0	0	1	0	1
Parking Lot	0	0	0	0	0	0	0	1	0	1	0	0	2
Residence	1	0	0	2	1	6	2	5	3	5	1	1	27
Restaurant	0	0	0	0	0	2	0	0	1	0	3	4	10
School	1	0	0	1	0	0	0	0	10	1	0	1	14
Street	0	2	1	0	0	4	1	2	2	2	3	1	18
Vehicle	0	0	0	1	4	0	0	0	0	0	0	0	5
Where Minor Obt. Alc.													
Bar	0	0	0	0	0	0	1	0	0	0	0	0	1
Home	1	0	0	0	1	1	0	2	0	0	0	0	5
Liquor Store	0	0	0	0	0	0	0	0	0	0	0	0	0
Party	1	0	0	0	0	0	0	4	1	0	0	0	6
Other Crimes Charged													
Felony	0	0	0	2	0	0	0	0	0	0	0	0	2
Misdemeanor	0	0	0	0	0	0	1	0	0	1	0	0	2
Assault	0	0	0	0	0	0	1	0	0	0	0	0	1
Resisting Arrest	0	0	0	0	0	0	1	0	0	0	0	0	1
Interference	0	0	0	0	0	1	0	1	0	0	0	0	2
Disturbance	0	0	0	0	0	1	1	0	0	0	0	0	2
Curfew	0	0	0	0	0	0	0	0	0	0	0	0	0
Possession of Controlled Substance	0	0	0	0	0	0	0	1	1	2	0	0	4

Cheyenne PD: January - December 2021

Total Arrests	Nov. Dec. 3 0 0 0 3 0 0 0	& Ave. 31 4
Over 21	0 0 3	1
18-20	3 0	4
15-17		
14 and Under	0 0	19
Age Unknown 0 1 1 2 1 2 1 2 1 2 1 2 1 2 1 2 1 2 1 2 1 2 1 2 1 2 1 2 1 1 1 0 0 0 1 1 0 <th< td=""><td></td><td>5</td></th<>		5
Total Cite/Release 3 1 1 0 7 7 7 1 1 1 2 1 2 1 2 1 2 1 3 2 1 3 3 1 0 0 7 7 7 1 1 1 1 2 1 1 2 1 2 1 2 1 3 3 2 1 3 2 1 3 3 3 3	0 0	3
Juvenile Cite/Release	0 0	0
Juvenile Cite/Release	2 0	27
Total Arrest/Custody 0 2 0 0 0 0 0 0 1 0 0 0 0 0 0 0 0 0 0 0	0 0	8
Juvenile Arrest/Custody	1 0	4
Day of Week Monday	0 0	0
Monday		
Tuesday 0 1 0 0 0 0 0 0 0 0 0 0 0 0 0 0 0 0 0	0 0	3
Wednesday 0 1 0 0 0 1 1 1 0 0 Thursday 0 0 0 1 1 0	0 0	1
Thursday 0 0 0 1 1 1 0 0 0 0 0 0 0 0 0 0 0 0 0	0 0	4
Friday 2 0 0 1 0 0 0 1 0 Saturday 1 1 0 0 6 0 <	0 0	2
Saturday	2 0	6
Sunday	1 0	9
Time 10am-4pm 0 1 0 4 0 0 0 0 0 0 1 4pm-10pm 1 1 1 0 0 4 1 1 0 0 0 1 10pm-12am 0 0 0 0 0 0 0 0 0 0 0 12am-2am 0 0 0 0 0 0 0 0 0 1 2am-4am 2 0 0 0 1 1 0 0 0 2 4am-10am 0 1 0 0 1 0 0 0 0 0 0 4am-10am 0 1 0 0 0 1 0 0 0 0 0 0 Age and Gender Female 14 and under 0 0 0 0 0 1 1 0 0 0 0 1 Female 15-17 0 0 0 0 0 1 0 0 0 0 1 Female 18-20 2 1 0 0 3 0 0 0 0 0 0 Female over 21 0 0 0 3 0 0 0 0 0 0 0 Female no age 0 0 0 0 0 0 0 0 0 0 0 0 0 0 0 Male 15-17 0 0 0 0 0 0 0 0 0 0 0 0 0 0 0 0 0 0 0	0 0	6
10am-4pm	0 0	0
4pm-10pm 1 1 0 0 4 1 1 0 1 0 0 1 0<	0 0	-
10pm-12am	0 0	6
12am-2am 0 0 0 0 0 0 1 0 0 2am-4am 2 0 0 1 1 0 0 2 0 0 4am-10am 0 1 0 0 0 0 0 0 0 0 0 0 1 0 0 0 1 0 0 0 1 0 0 0 1 0 0 0 1 1 0 0 0 1 1 0 0 0 1 1 0 0 0 1 1 0 0 0 1 1 0	2 0	11
2am-4am 2 0 0 1 1 0 0 2 0 0 4am-10am 0 1 0 0 0 0 0 1 0 0 0 1 1 0 0 0 1 1 0 0 0 1 1 0 0 0 1 1 0 0 0 1 1 0 0 0 1 1 0 0 0 1 1 0 0 0 1 1 0 0 0 1 1 0 0 0 0 1 0	0 0	3
4am-10am 0 1 0 0 1 0 0 0 1 0 0 0 1 1 0 0 0 1 1 0 0 0 1 1 0 0 0 1 1 0 0 0 1 0 0 0 1 0 0 0 0 1 0<	0 0	1
Age and Gender 0 0 0 1 1 0 0 0 1 Female 14 and under 0 0 0 0 1 1 0 0 0 1 Female 15-17 0 <td>1 0</td> <td>7</td>	1 0	7
Female 14 and under 0 0 0 0 1 1 0 0 0 1 Female 15-17 0 0 0 0 1 0 0 0 0 1 Female 18-20 2 1 0 0 3 0	0 0	3
Female 15-17 0 0 0 0 1 0 0 0 1 Female 18-20 2 1 0 0 3 0		
Female 18-20 2 1 0 0 3 0 0 0 0 0 Female over 21 0 <td>0 0</td> <td>3</td>	0 0	3
Female over 21 0 0 0 3 0	0 0	2
Female no age 0 <	2 0	8
Male 15-17 0 0 0 0 2 0 0 0 1 0 Male 18-20 1 2 0 3 0 0 1 3 0 0 Male over 21 0 0 0 1 0 0 0 0 0 MIP 2 1 0 1 1 0 0 0 1 17 and Under 0 0 0 0 1 0 0 0 0 18-20 2 1 0 1 0 0 0 0 14 and Under 0 0 0 0 0 0 0 0 0	0 0	3
Male 18-20 1 2 0 3 0 0 1 3 0 0 Male over 21 0 0 0 1 0 0 0 0 0 0 MIP 2 1 0 1 1 0 1 0 0 1 17 and Under 0 0 0 0 1 0 0 0 1 18-20 2 1 0 1 0 0 0 0 14 and Under 0 0 0 0 0 0 0 0	0 0	0
Male over 21 0 0 0 1 0 0 0 0 0 MIP 2 1 0 1 1 0 1 0 0 1 17 and Under 0 0 0 0 1 0 0 0 1 18-20 2 1 0 1 0 0 0 0 14 and Under 0 0 0 0 1 0 0 0 0	0 0	3
MIP 2 1 0 1 1 0 1 0 0 1 17 and Under 0 0 0 0 1 0 0 0 1 18-20 2 1 0 1 0 0 1 0 0 0 14 and Under 0 0 0 0 0 0 0 0 0	1 0	11
17 and Under 0 0 0 1 0 0 0 1 18-20 2 1 0 1 0 0 1 0 0 0 14 and Under 0 0 0 0 1 0 0 0 0 0	0 0	1
18-20 2 1 0 1 0 0 1 0 0 0 14 and Under 0 0 0 0 1 0 0 0 0 0	0 0	7
14 and Under 0 0 0 0 1 0 0 0 0	0 0	2
	0 0	5
	0 0	1
15-17 0 0 0 0 0 0 0 0 0 0 1	0 0	1
DUI 0 2 0 2 0 0 0 0 0 0	1 0	7
18-20 0 2 0 2 0 0 0 0 0	1 0	7
Open Container 1 0 0 0 0 0 0 0 0 0 0	0 0	1
Public Intoxication 0 0 0 0 6 1 0 1 1 1	0 0	10
	0 0	6
	0 0	4
	0 0	2
	0 0	4
	2 0	6
BAC		-
	0 0	0.127
	0.124 0	0.111
	1 0	1
	0 0	5
	0 0	1
<u> </u>		1
	0 0	2
	1 0	5
	0 0	4
	1 0	11
Where Minor Obt. Alc.		
	1 0	1
	0 0	4
Other Crimes Charged		
Misdemeanor 0 2 0 1 0 0 0 2 0 1	1 0	7
Interference 0 0 0 0 0 0 0 1 0	0 0	1

Douglas PD: January - December 2021

Douglas PD: January - Decemb	er 2021												Totals
	Jan.	Feb.	Mar.	Apr.	May	Jun.	July	Aug.	Sept.	Oct.	Nov.	Dec.	& Ave.
Total Arrests	0	0	0	0	5	1	2	5	1	0	3	0	17
Over 21	0	0	0	0	1	0	0	0	0	0	0	0	1
18-20	0	0	0	0	3	1	1	0	0	0	2	0	7
15-17	0	0	0	0	1	0	1	5	1	0	1	0	9
14 and Under	0	0	0	0	0	0	0	0	0	0	0	0	0
Total Cite/Release	0	0	0	0	2	0	1	4	1	0	0	0	8
Juvenile Cite/Release	0	0	0	0	0	0	0	4	1	0	0	0	5
Total Arrest/Custody	0	0	0	0	3	1	1	1	0	0	3	0	9
Juvenile Arrest/Custody	0	0	0	0	1	0	1	1	0	0	1	0	4
Day of Week Monday	0	0	0	0	0	0	0	3	0	0	0	0	3
Tuesday	0	0	0	0	1	1	0	1	0	0	0	0	3
Wednesday	0	0	0	0	1	0	0	0	0	0	1	0	2
Thursday	0	0	0	0	0	0	0	1	0	0	0	0	1
Friday	0	0	0	0	1	0	0	0	0	0	1	0	2
Saturday	0	0	0	0	1	0	1	0	0	0	1	0	3
Sunday	0	0	0	0	1	0	1	0	1	0	0	0	3
Time													
10am-4pm	0	0	0	0	1	0	0	0	0	0	0	0	1
4pm-10pm	0	0	0	0	2	0	1	0	0	0	2	0	5
10pm-12am	0	0	0	0	0	1	0	3	1	0	1	0	6
12am-2am	0	0	0	0	0	0	0	1	0	0	0	0	1
2am-4am	0	0	0	0	1	0	1	0	0	0	0	0	2
4am-10am	0	0	0	0	1	0	0	1	0	0	0	0	2
Age and Gender													
Female 14 and under	0	0	0	0	0	0	0	0	0	0	0	0	0
Female 15-17	0	0	0	0	1	0	0	2	0	0	1	0	4
Female 18-20	0	0	0	0	0	0	1	0	0	0	0	0	1
Female over 21	0	0	0	0	0	0	0	0	0	0	0	0	0
Female no age Male 14 and under	0	0	0	0	0	0	0	0	0	0	0	0	0
Male 15-17	0	0	0	0	0	0	1	3	1	0	0	0	5
Male 18-20	0	0	0	0	3	1	0	0	0	0	2	0	6
Male over 21	0	0	0	0	0	0	0	0	0	0	0	0	0
MIP	0	0	0	0	3	1	2	5	1	0	1	0	13
17 and Under	0	0	0	0	1	0	1	5	1	0	1	0	9
18-20	0	0	0	0	2	1	1	0	0	0	0	0	4
14 and Under	0	0	0	0	0	0	0	0	0	0	0	0	0
15-17	0	0	0	0	1	0	1	5	1	0	1	0	9
DUI	0	0	0	0	1	0	0	0	1	0	2	0	4
17 and Under	0	0	0	0	0	0	0	0	1	0	0	0	1
18-20	0	0	0	0	1	0	0	0	0	0	2	0	3
21 and Over	0	0	0	0	0	0	0	0	0	0	0	0	0
Open Container	0	0	0	0	1	1	1	0	1	0	0	0	4
Youthful Offender Public Intoxication	0	0	0	0	0	0	0	0	0	0	0	0	0
17 and Under	0	0	0	0	0	0	0	0	0	0	0	0	0
18-20	0	0	0	0	0	0	0	0	0	0	0	0	0
21 and Over	0	0	0	0	0	0	0	0	0	0	0	0	0
14 and Under	0	0	0	0	0	0	0	0	0	0	0	0	0
15-17	0	0	0	0	0	0	0	0	0	0	0	0	0
Sell to Minor	0	0	0	0	1	0	0	0	0	0	0	0	1
BAC													
PBT	0	0	0	0	0.134	0.110	0.060	0.089	0.121	0	0.140	0	0.109
Intoximeter	0	0	0	0	0.116	0	0	0	0	0	0	0	0.116
Location of Offense													
Bar	0	0	0	0	1	0	0	0	0	0	0	0	1
Parking Lot	0	0	0	0	0	0	0	0	0	0	2	0	2
Residence	0	0	0	0	1	0	1	4	0	0	0	0	6
School	0	0	0	0	0	0	0	1	0	0	0	0	1
Street	0	0	0	0	0	0	0	0	1	0	0	0	3
Vehicle Where Miner Oht Als	U	U	0	0	3	U	U	0	0	0	1	0	4
Where Minor Obt. Alc. Home	0	0	0	0	0	0	0	1	0	0	2	0	3
Other Crimes Charged	1	0	U	0	-	-	- 0	1	0	- ·		0	3
Misdemeanor	0	0	0	0	5	0	2	1	0	0	1	0	9

Evanston: January - December 2021

Over 21	Evanston: January - December A	2021												Totals
Over 211 100 100 101 102 103 104 105 105 105 105 105 105 105		Jan.	Feb.	Mar.	Apr.	May	Jun.	July	Aug.	Sept.	Oct.	Nov.	Dec.	& Ave.
18-20	Total Arrests	3	1	2	2	8	1	2	1	3	1	5	1	30
15-17 1	Over 21	0	0	1	0	5	0	0	0	1	0	0	0	7
Tribul Clarge Release 2	18-20	2	1	1	0	3	1	1	1	2	1	1	1	15
June Hole Circle Processes 1	15-17	1	0	0	2	0	0	1	0	0	0	4	0	8
Total Area (Custody) 1	Total Cite/Release	2	0	1	2	7	0	2	0	1	0	3	0	18
Automatic Annex Cyclosoly	Juvenile Cite/Release	1	0	0	2	0	0	1	0	0	0	3	0	7
Day of Week	Total Arrest/Custody	1	1	1	0	1	1	0	1	2	1	2	1	12
Monchary	Juvenile Arrest/Custody	0	0	0	0	0	0	0	0	0	0	1	0	1
Tuestsky	Day of Week													
Wednesday	Monday	0	0	0	0	0	0	0	0	0	0	0	0	0
Thursday	Tuesday	0	1	0	0	0	0	0	0	0	0	2	0	3
Fiday Probably Wednesday	0	0	2	0	2	1	0	0	0	0	0	1	6	
Saturdary 2 0 0 0 0 0 1 0 0 1 1 1 0 0 0 0 0 0 4 1 1 1 0 0 0 0	Thursday	1	0	0	0	0	0	0	0	3	0	3	0	7
Sunday	Friday	0	0	0	2	5	0	0	0	0	0	0	0	7
Time	Saturday	2	0	0	0	0	0	1	1	0	0	0	0	4
	Sunday	0	0	0	0	1	0	1	0	0	1	0	0	3
Agm-ripm	Time													
Agm-ripm	10am-4pm	0	0	0	0	0	0	0	0	0	0	2	0	2
Open-12am			0						0		0			
1/2mm/2mm										0	0			
28m-4mm	·								1					
Agm-10pm														
Age and Gender														
Femals 15-17														
Fernels 18-20		1	0	0	0	0	0	0	0	0	0	1	0	2
Femalower 21														
Mais 16-17														
Male 18-20 2 1 0 0 2 1 0 0 1 0 0 1 1 9 MilP 2 1 1 1 2 0 2 1 2 0 2 1 2 0 4 0 16 17 and Under 1 0 0 1 0 0 1 0 0 0 4 0 16 18-20 1 1 1 0 0 1 0 <td< td=""><td></td><td></td><td></td><td></td><td></td><td></td><td></td><td></td><td></td><td></td><td></td><td></td><td></td><td></td></td<>														
Male over 21														
MIP														
17 and Under														
18-20														
15-17														
DUI														
17 and Under														
18-20														
Open Container 0														
Touthful Offender												1		
Public Intoxication 0 1 0 0 0 0 0 1 0 0 0 0 0 0 0 0 0 0 0	•													
18-20														
Minor in Establishment 0														
Furnish to Milnor 0 0 0 1 0 0 5 0 0 0 0 0 0 0 0 0 0 0 0 0														
Sell to Minor 0 0 0 0 0 0 0 0 0 0 0 0 0 0 0 0 0 0 0														1
False ID 0 0 0 0 0 0 0 0 0 0 0 0 0 0 0 0 0 0														
PBT 0 0.212 0.019 0.129 0.130 0.155 0 0.040 0 0 0.074 0.226 0.123 Intoximeter 0.081 0 0 0.089 0 0 0.069 0 0 0.047 0 0.148 0.087 Location of Offense		-			•								-	
PBT		U	U	U	U	U	U	1	U	U	U	U	U	1
Intoximeter 0.081 0 0 0.089 0 0 0.069 0 0 0.047 0 0.148 0.087		0	0.212	0.010	0.120	0.130	0.155	0	0.040	0	_	0.074	0.226	0.122
Bar														
Bar 0 0 0 0 0 0 2 1 0 0 0 3 Other 1 0 0 0 1 0 0 0 1 0 </td <td></td> <td>0.081</td> <td>U</td> <td>U</td> <td>0.089</td> <td>U</td> <td>U</td> <td>0.069</td> <td>U</td> <td>U</td> <td>0.047</td> <td>U</td> <td>0.148</td> <td>0.087</td>		0.081	U	U	0.089	U	U	0.069	U	U	0.047	U	0.148	0.087
Other 1 0 0 1 0 0 1 0 0 1 0 0 0 3 Park 0 0 0 0 0 0 0 0 0 0 0 0 1 0 0 1 Parking Lot 0 1 0 2 0		0	_	0	0	0	0	-	1	0	0	0	0	2
Park 0 1 0 0 1 0														
Parking Lot 0 1 0 2 0 <th< td=""><td></td><td></td><td></td><td></td><td></td><td></td><td></td><td></td><td></td><td></td><td></td><td></td><td></td><td></td></th<>														
Residence 0 0 2 0 1 0 0 2 0 0 5 Restaurant 0														
Restaurant 0 0 0 4 0 0 0 0 0 0 4 School 1 0														
School 1 0 0 0 0 0 0 0 0 0 0 0 2 0 3 Street 1 0 0 0 2 1 0 <td< td=""><td></td><td></td><td></td><td></td><td></td><td></td><td></td><td></td><td></td><td></td><td></td><td></td><td></td><td></td></td<>														
Street 1 0 0 0 2 1 0 0 0 3 1 8 Where Minor Obt. Alc. Bar 0 0 0 0 0 0 2 1 0 0 0 0 3 1 8 Home 0 1 0 <t< td=""><td></td><td></td><td></td><td></td><td></td><td></td><td></td><td></td><td></td><td></td><td></td><td></td><td></td><td></td></t<>														
Where Minor Obt. Alc. Bar 0 0 0 0 0 0 2 1 0 0 0 3 Home 0 1 0 0 0 0 0 0 1 0 3 0 5 Liquor Store 0														
Bar 0 0 0 0 0 0 2 1 0 0 0 3 Home 0 1 0 0 0 0 0 0 1 0 3 0 5 Liquor Store 0		1	0	0	0	2	1	0	0	0	0	3	1	8
Home 0 1 0 0 0 0 0 0 1 0 3 0 5 Liquor Store 0			ļ						ļ			1		
Liquor Store 0 1 0 <t< td=""><td></td><td></td><td></td><td></td><td></td><td></td><td></td><td></td><td></td><td></td><td></td><td></td><td></td><td></td></t<>														
Party 1 0 1 0 3 1 0 0 2 0 2 0 2 0 10 Other Crimes Charged														
Other Crimes Charged Unique Charged U														
Felony 0 0 0 0 0 0 0 0 0 0 0 1 0 1 Misdemeanor 1 0 0 1 1 0 0 1 0 0 4		1	0	1	0	3	1	0	0	2	0	2	0	10
Misdemeanor 1 0 0 0 1 1 0 0 1 0 0 4	Other Crimes Charged													
	Felony													
Possession of Controlled Substance 0 0 0 0 0 0 0 0 1 0 1	Misdemeanor					1			0		0	0	0	
	Possession of Controlled Substance	0	0	0	0	0	0	0	0	0	0	1	0	1

Gillette PD: January - December 2021

										_			Totals
Tabel Assessed	Jan.	Feb.	Mar.	Apr.	May	Jun.	July	Aug.	Sept.	Oct.	Nov.	Dec.	& Ave.
Total Arrests	4	2	17	5	3	8	13	3	4	12	2	13	86
Over 21	0	0	0	0	0	0	0	0	0	0	0	0	0
18-20 15-17	3	1	11 5	3	2	6 2	7 6	2	2	8	1	10 3	54 30
14 and Under	0	0	1	0	0	0	0	0			0	0	2
Age Unknown	0	0	0	0	0	0	0	0	0	0	0	0	0
Total Cite/Release	2	1	17	5	2	7	13	2	4	11	2	9	75
Juvenile Cite/Release	0	0	6	3	1	2	6	1	2	4	1	2	28
Total Arrest/Custody	2	1	0	0	1	1	0	1	0	1	0	4	11
Juvenile Arrest/Custody	1	1	0	0	1	0	0	0	0	0	0	1	4
Day of Week										·		_	-
Monday	0	1	7	5	0	1	0	0	0	1	0	2	17
Tuesday	1	0	0	0	0	0	0	0	0	0	0	0	1
Wednesday	0	0	1	0	0	0	3	0	0	2	0	2	8
Thursday	0	1	3	0	0	0	0	0	0	0	1	0	5
Friday	1	0	0	0	1	0	1	0	0	0	0	0	3
Saturday	2	0	0	0	2	6	9	1	4	8	0	4	36
Sunday	0	0	6	0	0	1	0	2	0	1	1	5	16
Time													
10am-4pm	0	1	0	0	0	0	0	0	0	0	0	0	1
4pm-10pm	2	1	0	2	0	6	12	0	0	2	0	3	28
10pm-12am	0	0	0	0	1	0	0	0	0	7	0	2	10
12am-2am	0	0	6	0	1	2	0	3	4	1	1	5	23
2am-4am	1	0	10	0	0	0	0	0	0	1	1	3	16
4am-10am	1	0	1	3	1	0	1	0	0	1	0	0	8
Age and Gender													
Female 14 and under	0	0	1	0	0	0	0	0	0	0	0	0	1
Female 15-17	0	0	1	0	1	0	2	0	1	0	0	0	5
Female 18-20	1	0	4	0	0	0	0	0	1	0	0	2	8
Female over 21	0	0	0	0	0	0	0	0	0	0	0	0	0
Female no age	0	0	0	0	0	0	0	0	0	0	0	0	0
Male 14 and under	0	0	0	0	0	0	0	0	0	1	0	0	1
Male 15-17	1	1	4	3	1	2	4	1	1	3	1	3	25
Male 18-20	2	1	7	2	1	6	7	2	1	8	1	8	46
Male over 21	0	0	0	0	0	0	0	0	0	0	0	0	0
Male no age	0	0	0	0	0	0	0	0	0	0	0	0	0
MIP	2	1	17	5	1	5	13	3	4	10	2	9	72
17 and Under	0	0	6	3	1	2	6	1	2	4	1	2	28
18-20	2	1	11	2	0	3	7	2	2	6	1	7	44
14 and Under	0	0	1	0	0	0	0	0	0	1	0	0	2
15-17	0	0	5	3	1	2	6	1	2	3	1	2	26
DUI	1	0	0	0	1	1	0	0	0	1	0	4	8
17 and Under	1	0	0	0	1	0	0	0	0	0	0	1	3
18-20	0	0	0	0	0	1	0	0	0	1	0	3	5
21 and Over Minor in Establishment	0	0	0	0	0 1	0 2	0	0	0	0	0	0	0 4
BAC	U	U	U	U	1		U	U	U	1	U	U	4
PBT	0.108	0	0.076	0.070	0.036	0	0.078	0.068	0.121	0.079	0	0.104	0.082
Intoximeter	0.108	0	0.070	0.070	0.030	0.009	0.078	0.008	0.121	0.073	0.150	0.104	0.082
Refused	2	0	0	2	1	1	0	0	0	0	0.130	3	9
Location of Offense					-	-		_ <u> </u>			<u> </u>		
Bar	0	0	0	0	1	2	0	0	0	1	0	0	4
Other	0	1	0	0	0	0	0	0	0	0	0	0	1
Park	0	0	0	0	0	0	3	0	0	0	0	0	3
Parking Lot	2	0	0	0	0	5	0	0	0	2	0	2	11
Residence	1	0	16	2	0	0	10	2	4	3	2	4	44
School	0	0	0	0	0	0	0	0	0	1	0	0	1
Street	1	1	0	3	2	1	0	1	0	5	0	7	21
Vehicle	0	0	1	0	0	0	0	0	0	0	0	0	1
Where Minor Obt. Alc.													
Other Crimes Charged	1												
Misdemeanor	2	2	4	1	1	5	1	1	0	1	0	2	20
													-
Assault	1	0	0	0	0	0	0	0	0	0	0	0	1
	0	0	0	0	0	0	5	0	0	0	0	1	6

Greybull PD: January - December 2021

	la.	F-1-	D.4			Long	t. d.		Count	0-4	Mari	D	Totals
	Jan.	Feb.	Mar.	Apr.	May	Jun.	July	Aug.	Sept.	Oct.	Nov.	Dec.	& Ave.
Total Arrests	0	0	2	3	0	0	2	0	0	0	0	0	7
Over 21	0	0	1	1	0	0	0	0	0	0	0	0	2
18-20	0	0	1	2	0	0	1	0	0	0	0	0	4
15-17	0	0	0	0	0	0	1	0	0	0	0	0	1
14 and Under	0	0	0	0	0	0	0	0	0	0	0	0	0
Age Unknown	0	0	0	0	0	0	0	0	0	0	0	0	0
Total Cite/Release	0	0	1	3	0	0	2	0	0	0	0	0	6
Juvenile Cite/Release	0	0	0	0	0	0	1	0	0	0	0	0	1
Total Arrest/Custody	0	0	1	0	0	0	0	0	0	0	0	0	1
Juvenile Arrest/Custody	0	0	0	0	0	0	0	0	0	0	0	0	0
Day of Week					0								
Monday	0	0	0	0	0	0	0	0	0	0	0	0	0
Tuesday	0	0	0	0	0	0	0	0	0	0	0	0	0
Wednesday	0	0	0	0	0	0	0	0	0	0	0	0	0
Thursday	0	0	2	0	0	0	2	0	0	0	0	0	4
•	0	0	0	2	0	0	0	0	0	0	0	0	2
Friday													
Saturday	0	0	0	0	0	0	0	0	0	0	0	0	0
Sunday	0	0	0	1	0	0	0	0	0	0	0	0	1
Time	<u> </u>		_	_	0	_		_	_	_		<u> </u>	1
10am-4pm	0	0	0	0	0	0	1	0	0	0	0	0	1
4pm-10pm	0	0	0	2	0	0	0	0	0	0	0	0	2
10pm-12am	0	0	2	1	0	0	0	0	0	0	0	0	3
12am-2am	0	0	0	0	0	0	0	0	0	0	0	0	0
2am-4am	0	0	0	0	0	0	0	0	0	0	0	0	0
4am-10am	0	0	0	0	0	0	1	0	0	0	0	0	1
Age and Gender					0								
Female 14 and under	0	0	0	0	0	0	0	0	0	0	0	0	0
Female 15-17	0	0	0	0	0	0	1	0	0	0	0	0	1
Female 18-20	0	0	1	0	0	0	0	0	0	0	0	0	1
Female over 21	0	0	0	0	0	0	0	0	0	0	0	0	0
Female no age	0	0	0	0	0	0	0	0	0	0	0	0	0
Male 14 and under	0	0	0	0	0	0	0	0	0	0	0	0	0
													-
Male 15-17	0	0	0	0	0	0	0	0	0	0	0	0	0
Male 18-20	0	0	0	2	0	0	1	0	0	0			3
Male over 21	0	0	1	1	0	0	0	0	0	0	0	0	2
Male no age	0	0	0	0	0	0	0	0	0	0	0	0	0
MIP	0	0	1	1	0	0	2	0	0	0	0	0	4
17 and Under	0	0	0	0	0	0	1	0	0	0	0	0	1
18-20	0	0	1	1	0	0	1	0	0	0	0	0	3
14 and Under	0	0	0	0	0	0	0	0	0	0	0	0	0
15-17	0	0	0	0	0	0	1	0	0	0	0	0	1
DUI	0	0	0	0	0	0	0	0	0	0	0	0	0
17 and Under	0	0	0	0	0	0	0	0	0	0	0	0	0
18-20	0	0	0	0	0	0	0	0	0	0	0	0	0
21 and Over	0	0	0	0	0	0	0	0	0	0	0	0	0
Open Container	0	0	0	0	0	0	0	0	0	0	0	0	0
Youthful Offender	0	0	0	0	0	0	0	0	0	0	0	0	0
Public Intoxication	0	0	0	1	0	0	0	0	0	0	0	0	1
	0	0	0	0	0	0	0	0	0	0	0	0	0
17 and Under													
18-20	0	0	0	1	0	0	0	0	0	0	0	0	1
21 and Over	0	0	0	0	0	0	0	0	0	0	0	0	0
14 and Under	0	0	0	0	0	0	0	0	0	0	0	0	0
15-17	0	0	0	0	0	0	0	0	0	0	0	0	0
Furnish to Minor	0	0	1	1	0	0	0	0	0	0	0	0	2
BAC					0								
PBT	0	0	0	0	0	0	0	0	0	0	0	0	0
Intoximeter	0	0	0	0	0	0	0	0	0	0	0	0	0
Refused	0	0	0	0	0	0	1	0	0	0	0	0	1
Accident Related	0	0	0	0	0	0	0	0	0	0	0	0	0
Location of Offense			-	-	0	-		-	-	-			
Residence	0	0	2	0	0	0	1	0	0	0	0	0	3
Vehicle	0	0	0	0	0	0	1	0	0	0	0	0	1
Where Minor Obt. Alc.	"		-	U	0	, , ,		, J	U	, , ,			-
	0	0	0	0	0	0	2	0	0	0	0	_	2
Home	U	U	U	0		U		U	U	U	U	0	
Other Crimes Charged					0								

		2021											Totals
	Jan.	Feb.	Mar.	Apr.	May	Jun.	July	Aug.	Sept.	Oct.	Nov.	Dec.	& Ave.
Total Arrests	0	0	0	0	0	3	0	0	0	0	0	0	3
Over 21	0	0	0	0	0	0	0	0	0	0	0	0	0
18-20	0	0	0	0	0	0	0	0	0	0	0	0	0
15-17	0	0	0	0	0	3	0	0	0	0	0	0	3
14 and Under	0	0	0	0	0	0	0	0	0	0	0	0	0
Age Unknown	0	0	0	0	0	0	0	0	0	0	0	0	0
Total Cite/Release	0	0	0	0	0	3	0	0	0	0	0	0	3
Juvenile Cite/Release	0	0	0	0	0	3	0	0	0	0	0	0	3
Total Arrest/Custody	0	0	0	0	0	0	0	0	0	0	0	0	0
Juvenile Arrest/Custody	0	0	0	0	0	0	0	0	0	0	0	0	0
Day of Week													
Monday	0	0	0	0	0	0	0	0	0	0	0	0	0
Tuesday	0	0	0	0	0	0	0	0	0	0	0	0	0
Wednesday	0	0	0	0	0	3	0	0	0	0	0	0	3
Thursday	0	0	0	0	0	0	0	0	0	0	0	0	0
Friday	0	0	0	0	0	0	0	0	0	0	0	0	0
Saturday	0	0	0	0	0	0	0	0	0	0	0	0	0
Sunday	0	0	0	0	0	0	0	0	0	0	0	0	0
Time		† Ť				<u> </u>		t Ť			t Ť	<u> </u>	
10am-4pm	0	0	0	0	0	0	0	0	0	0	0	0	0
4pm-10pm	0	0	0	0	0	0	0	0	0	0	0	0	0
10pm-12am	0	0	0	0	0	3	0	0	0	0	0	0	3
12am-2am	0	0	0	0	0	0	0	0	0	0	0	0	0
											0		
2am-4am	0	0	0	0	0	0	0	0	0	0	0	0	0
4am-10am	0	0	U	U	0	U	U	U	0	U	U	U	0
Age and Gender	-							_			_		
Female 14 and under	0	0	0	0	0	0	0	0	0	0	0	0	0
Female 15-17	0	0	0	0	0	0	0	0	0	0	0	0	0
Female 18-20	0	0	0	0	0	0	0	0	0	0	0	0	0
Female over 21	0	0	0	0	0	0	0	0	0	0	0	0	0
Female no age	0	0	0	0	0	0	0	0	0	0	0	0	0
Male 14 and under	0	0	0	0	0	0	0	0	0	0	0	0	0
Male 15-17	0	0	0	0	0	3	0	0	0	0	0	0	3
Male 18-20	0	0	0	0	0	0	0	0	0	0	0	0	0
Male over 21	0	0	0	0	0	0	0	0	0	0	0	0	0
Male no age	0	0	0	0	0	0	0	0	0	0	0	0	0
MIP	0	0	0	0	0	3	0	0	0	0	0	0	3
17 and Under	0	0	0	0	0	3	0	0	0	0	0	0	3
18-20	0	0	0	0	0	0	0	0	0	0	0	0	0
14 and Under	0	0	0	0	0	0	0	0	0	0	0	0	0
15-17	0	0	0	0	0	3	0	0	0	0	0	0	3
DUI	0	0	0	0	0	0	0	0	0	0	0	0	0
17 and Under	0	0	0	0	0	0	0	0	0	0	0	0	0
18-20	0	0	0	0	0	0	0	0	0	0	0	0	0
21 and Over	0	0	0	0	0	0	0	0	0	0	0	0	0
Open Container	0	0	0	0	0	0	0	0	0	0	0	0	0
Youthful Offender	0	0	0	0	0	0	0	0	0	0	0	0	0
Public Intoxication	0	0	0	0	0	0	0	0	0	0	0	0	0
17 and Under	0	0	0	0	0	0	0	0	0	0	0	0	0
18-20	0	0	0	0	0	0	0	0	0	0	0	0	0
21 and Over	0	0	0	0	0	0	0	0	0	0	0	0	0
14 and Under	0	0	0	0	0	0	0	0	0	0	0	0	0
15-17	0	0	0	0	0	0	0	0	0	0	0	0	0
Minor in Establishment	0	0	0	0	0	0	0	0	0	0	0	0	0
Furnish to Minor	0	0	0	0	0	0	0	0	0	0	0	0	0
Sell to Minor	0	0	0	0	0	0	0	0	0	0	0	0	0
BAC		_	_	_	_	0.050	_	_	_	_	_	_	0.0
PBT	0	0	0	0	0	0.052	0	0	0	0	0	0	0.052
Intoximeter	0	0	0	0	0	0	0	0	0	0	0	0	0
Refused	0	0	0	0	0	0	0	0	0	0	0	0	0
Location of Offense													1
Residence	0	0	0	0	0	3	0	0	0	0	0	0	3
Where Minor Obt. Alc.													
Party	0	0	0	0	0	3	0	0	0	0	0	0	3
Other Crimes Charged				1	1	1			1	1		1	1

Jackson PD: January - December 2021

Total Arrests Over 21 18-20 15-17 14 and Under Age Unknown Total Cite/Release Juvenile Cite/Release Total Arrest/Custody Juvenile Arrest/Custody Day of Week Monday Tuesday	Jan. 1 0 1 0 0 0 0 0 0 0 1 0 0 0 0 0 0 0 0	Feb. 0 0 0 0 0 0 0 0 0 0 0	Mar. 2 0 2 0 0 0 0 0 0	Apr. 15 0 15 0	May 3 0 2	Jun. 3 0 3	July 7 1	Aug. 6 4	Sept. 1 0	Oct. 3 2	Nov. 2 0	Dec. 2 0	& Ave. 45 7
Over 21 18-20 15-17 14 and Under Age Unknown Total Cite/Release Juvenile Cite/Release Total Arrest/Custody Juvenile Arrest/Custody Day of Week Monday	0 1 0 0 0 0 0	0 0 0 0	0 2 0 0	0 15 0	0 2	0							
18-20 15-17 14 and Under Age Unknown Total Cite/Release Juvenile Cite/Release Total Arrest/Custody Juvenile Arrest/Custody Day of Week Monday	1 0 0 0 0 0	0 0 0 0	2 0 0	15 0	2		1	4	0	2	0	0	7
15-17 14 and Under Age Unknown Total Cite/Release Juvenile Cite/Release Total Arrest/Custody Juvenile Arrest/Custody Day of Week Monday	0 0 0 0 0	0 0 0	0	0		2							
15-17 14 and Under Age Unknown Total Cite/Release Juvenile Cite/Release Total Arrest/Custody Juvenile Arrest/Custody Day of Week Monday	0 0 0 0 0	0 0 0	0	0			6	2	1	1	0	2	35
14 and Under Age Unknown Total Cite/Release Juvenile Cite/Release Total Arrest/Custody Juvenile Arrest/Custody Day of Week Monday	0 0 0 0	0	0		1	0	0	0	0	0	2	0	3
Age Unknown Total Cite/Release Juvenile Cite/Release Total Arrest/Custody Juvenile Arrest/Custody Day of Week Monday	0 0 0 1	0		0	0	0	0	0	0	0	0	0	0
Total Cite/Release Juvenile Cite/Release Total Arrest/Custody Juvenile Arrest/Custody Day of Week Monday	0 0 1			0	0	0	0	0	0	0	0	0	0
Juvenile Cite/Release Total Arrest/Custody Juvenile Arrest/Custody Day of Week Monday	0 1	U	2	13		1	4	6			2	1	
Total Arrest/Custody Juvenile Arrest/Custody Day of Week Monday	1	_			0				0	3			32
Juvenile Arrest/Custody Day of Week Monday	_	0	0	0	0	0	0	0	0	0	2	0	2
Day of Week Monday	0	0	0	2	3	2	3	0	1	0	0	1	13
Monday		0	0	0	1	0	0	0	0	0	0	0	1
Tuesday	0	0	2	0	0	0	0	1	0	1	0	1	5
	0	0	0	0	0	0	1	4	0	0	0	0	5
Wednesday	0	0	0	0	1	1	1	0	0	0	0	0	3
Thursday	0	0	0	0	0	0	0	0	0	0	0	0	0
Friday	0	0	0	15	0	0	2	0	1	0	0	0	18
Saturday	1	0	0	0	1	2	2	1	0	2	2	1	12
	0	0	0	0	1	0	1	0	0	0	0	0	2
Sunday	J U	U	U	U	1	U	1	U	U	U	U	U	
Time													<u> </u>
10am-4pm	0	0	0	0	0	0	0	0	0	1	0	0	1
4pm-10pm	0	0	0	0	0	0	3	4	0	1	0	0	8
10pm-12am	0	0	1	15	0	2	2	2	0	1	0	1	24
12am-2am	0	0	0	0	3	1	1	0	1	0	0	1	7
2am-4am	1	0	1	0	0	0	0	0	0	0	0	0	2
4am-10am	0	0	0	0	0	0	1	0	0	0	2	0	3
Age and Gender													
Female 14 and under	0	0	0	0	0	0	0	0	0	0	0	0	0
Female 15-17	0	0	0	0	1	0	0	0	0	0	1	0	2
Female 18-20	0	0	2	7	0	0	0	2	1	0	0	0	12
Female over 21	0	0	0	0	0	0	1	0	0	1	0	0	2
Female no age	0	0	0	0	0	0	0	0	0	0	0	0	0
Male 14 and under	0	0	0	0	0	0	0	0	0	0	0	0	0
Male 15-17	0	0	0	0	0	0	0	0	0	0	1	0	1
Male 18-20	1	0	0	8	2	3	6	0	0	1	0	2	23
Male over 21	0	0	0	0	0	0	0	4	0	1	0	0	5
Male no age	0	0	0	0	0	0	0	0	0	0	0	0	0
MIP	0	0	0	15	0	1	2	0	1	0	2	1	22
17 and Under	0	0	0	0	0	0	0	0	0	0	2	0	2
18-20	0	0	0	15	0	1	2	0	1	0	0	1	20
				0								0	
15-17	0	0	0		0	0	0	0	0	0	2		2
DUI	0	0	0	0	1	2	1	0	0	0	0	0	4
18-20	0	0	0	0	1	2	1	0	0	0	0	0	4
Open Container	0	0	0	0	0	0	0	0	1	0	0	0	1
Youthful Offender	1	0	2	0	2	0	1	2	0	1	2	2	13
Public Intoxication	0	0	0	0	0	0	2	0	0	0	0	0	2
18-20	0	0	0	0	0	0	2	0	0	0	0	0	2
Minor in Establishment	0	0	0	0	0	0	0	2	0	2	0	2	6
Furnish to Minor	0	0	0	0	0	0	1	2	0	1	0	0	4
Sell to Minor	0	0	0	0	0	0	0	1	0	1	0	0	2
False ID	0	0	1	1	0	0	2	2	0	2	0	2	10
BAC		U			- 0	U			0		U		10
	0.000	0	0.170	0.002	0.453	0.140	0.455	0	0	0	0.005	0	0.436
PBT	0.080	0	0.170	0.093	0.153	0.148	0.155	0	0	0	0.085	0	0.126
Intoximeter	0	0	0	0	0	0	0	0	0	0	0	0.229	0.229
Location of Offense													ļ
Bar	0	0	0	0	0	0	1	3	0	2	0	2	8
Other	0	0	0	15	1	0	0	1	0	0	0	0	17
Park	0	0	0	0	0	0	1	0	0	0	0	0	1
Parking Lot	0	0	1	0	0	1	1	0	0	0	2	0	5
Residence	0	0	0	0	1	0	1	0	0	0	0	0	2
Restaurant	0	0	1	0	0	0	0	2	0	1	0	0	4
Street	1	0	0	0	1	2	3	0	1	0	0	0	8
Where Minor Obt. Alc.													ļ
Other Crimes Charged													
Misdemeanor	0	0	0	1	1	2	2	0	0	0	0	0	6
Resisting Arrest	0	0	0	0	1	0	0	0	0	0	0	0	1

Lander PD: January - December 2021

Total Arrests Over 21	Jan. 0	Feb.	Mar. 1	Apr.	May 2	Jun.	July	Aug.	Sept.	Oct.	Nov.	Dec.	& Ave.
	_	3								2	1	1	20
Over 21	0	0	0	0	0	0	0	0	0	0	0	0	0
18-20	0	3	0	2	2	1	1	1	4	2	0	1	17
15-17	0	0	1	1	0	0	0	0	0	0	1	0	3
14 and Under	0	0	0	0	0	0	0	0	0	0	0	0	0
Age Unknown	0	0	0	0	0	0	0	0	0	0	0	0	0
Total Cite/Release	0	2	1	3	2	1	1	0	4	0	1	1	16
Juvenile Cite/Release	0	0	1	1	0	0	0	0	0	0	1	0	3
Total Arrest/Custody	0	1	0	0	0	0	0	1	0	2	0	0	4
Juvenile Arrest/Custody	0	0	0	0	0	0	0	0	0	0	0	0	0
Day of Week		0	- 0						0	- 0	·		-
Monday	0	1	0	0	0	0	0	0	0	1	1	1	4
Tuesday	0	0	1	0	0	0	0	0	0	0	0	0	1
Wednesday	0	0	0	0	0	0	0	0	0	1	0	0	1
Thursday	0	0	0	0	0	0	0	0	0	0	0	0	0
Friday	0	0	0	0	2	0	0	1	3	0	0	0	6
Saturday	0	1	0	0	0	1	1	0	1	0	0	0	4
Sunday	0	1	0	3	0	0	0	0	0	0	0	0	4
Time		-							,	-			-
10am-4pm	0	0	0	0	0	0	0	0	0	0	0	0	0
4pm-10pm	0	0	0	0	0	0	0	1	0	0	0	0	1
10pm-12am	0	0	1	0	2	0	0	0	4	0	0	0	7
12am-2am	0	2	0	3	0	0	1	0	0	2	1	1	10
2am-4am	0	1	0	0	0	1	0	0	0	0	0	0	2
4am-10am	0	0	0	0	0	0	0	0	0	0	0	0	0
Age and Gender									-				
Female 14 and under	0	0	0	0	0	0	0	0	0	0	0	0	0
Female 15-17	0	0	0	1	0	0	0	0	0	0	0	0	1
Female 18-20	0	1	0	1	0	1	0	0	2	1	0	1	7
Female over 21	0	0	0	0	0	0	0	0	0	0	0	0	0
Female no age	0	0	0	0	0	0	0	0	0	0	0	0	0
Male 14 and under	0	0	0	0	0	0	0	0	0	0	0	0	0
Male 15-17	0	0	1	0	0	0	0	0	0	0	1	0	2
Male 18-20	0	2	0	1	2	0	1	1	2	1	0	0	10
Male over 21	0	0	0	0	0	0	0	0	0	0	0	0	0
Male no age	0	0	0	0	0	0	0	0	0	0	0	0	0
MIP	0	3	1	3	2	1	1	1	4	2	1	1	20
17 and Under	0	0	1	1	0	0	0	0	0	0	1	0	3
18-20	0	3	0	2	2	1	1	1	4	2	0	1	17
14 and Under	0	0	0	0	0	0	0	0	0	0	0	0	0
15-17	0	0	1	1	0	0	0	0	0	0	1	0	3
DUI	0	0	0	0	0	0	0	1	0	0	0	0	1
17 and Under	0	0	0	0	0	0	0	0	0	0	0	0	0
18-20	0	0	0	0	0	0	0	1	0	0	0	0	1
21 and Over	0	0	0	0	0	0	0	0	0	0	0	0	0
Open Container	0	0	0	0	0	0	0	0	0	0	0	0	0
Youthful Offender	0	0	0	0	0	0	0	0	0	0	0	0	0
Public Intoxication	0	0	0	0	0	0	0	0	0	0	0	0	0
17 and Under	0	0	0	0	0	0	0	0	0	0	0	0	0
18-20	0	0	0	0	0	0	0	0	0	0	0	0	0
BAC		-		-		-		-			-		_
PBT	0	0.167	0	0.077	0.135	0.190	0.150	0	0.092	0.108	0	0.079	0.125
Intoximeter	0	0	0	0	0	0	0	0.078	0	0	0	0	0.078
Refused	0	0	1	0	0	0	0	0.070	0	0	1	0	2
Location of Offense											-		_
Bar	0	0	0	0	0	1	1	0	1	0	0	0	3
Other	0	1	0	0	0	0	0	0	0	2	1	0	4
Residence	0	1	1	0	2	0	0	0	0	0	0	1	5
Street	0	1	0	0	0	0	0	0	1	0	0	0	2
Vehicle	0	0	0	3	0	0	0	1	2	0	0	0	6
Where Minor Obt. Alc.		,						-		-			-
		<u> </u>			0	1	1	0	1	0	0	0	3
	Λ	n n	()										
Bar	0	0	0	0									
	0	0	0	0	0	0	0	1	0	1	0	0	2

Laramie PD: January - December 2021

Laramie PD: January - Decembe													Totals
	Jan.	Feb.	Mar.	Apr.	May	Jun.	July	Aug.	Sept.	Oct.	Nov.	Dec.	& Ave.
Total Arrests	1	7	8	0	0	3	4	15	8	13	7	9	75
Over 21	0	0	0	0	0	0	1	1	0	0	2	2	6
18-20	1	5	7	0	0	3	2	13	5	9	4	5	54
15-17	0	2	1	0	0	0	0	1	3	4	1	1	13
14 and Under	0	0	0	0	0	0	1	0	0	0	0	1	2
Age Unknown	0	0	0	0	0	0	0	0	0	0	0	0	0
Total Cite/Release	1	7	5	0	0	3	1	12	8	13	7	9	66
Juvenile Cite/Release	0	2	1	0	0	0	1	1	3	4	1	2	15
Total Arrest/Custody	0	0	3	0	0	0	3	3	0	0	0	0	9
Juvenile Arrest/Custody	0	0	0	0	0	0	0	0	0	0	0	0	0
Day of Week													
Monday	0	0	0	0	0	1	0	1	0	1	0	0	3
Tuesday	0	0	0	0	0	2	1	0	0	0	1	2	6
Wednesday	0	1	2	0	0	0	1	0	1	0	0	0	5
Thursday	0	0	0	0	0	0	0	0	0	0	4	0	4
Friday	0	2	0	0	0	0	0	0	3	2	0	0	7
Saturday	0	2	4	0	0	0	1	7	2	8	0	2	26
	1	2	2	0	0	0	1	7	2	2	2	5	24
Sunday	1			U	U	U	1	,				3	24
Time	_	_	2	0	0	4	4		0	0	_	_	A
10am-4pm	0	0	2	0	0	1	1	0	0	0	0	0	4
4pm-10pm	1	1	0	0	0	2	1	0	3	3	3	5	19
10pm-12am	0	0	2	0	0	0	0	2	1	1	2	0	8
12am-2am	0	4	1	0	0	0	1	2	4	7	1	4	24
2am-4am	0	2	2	0	0	0	0	9	0	2	1	0	16
4am-10am	0	0	1	0	0	0	1	2	0	0	0	0	4
Age and Gender													
Female 14 and under	0	0	0	0	0	0	1	0	0	0	0	1	2
Female 15-17	0	0	0	0	0	0	0	0	1	3	0	0	4
Female 18-20	0	3	1	0	0	1	1	6	1	2	1	0	16
Female over 21	0	0	0	0	0	0	0	0	0	0	2	1	3
Female no age	0	0	0	0	0	0	0	0	0	0	0	0	0
Male 14 and under	0	0	0	0	0	0	0	0	0	0	0	0	0
Male 15-17	0	2	1	0	0	0	0	1	2	1	1	1	9
Male 18-20	1	2	6	0	0	2	1	7	4	7	3	5	38
Male over 21	0	0	0	0	0	0	1	1	0	0	0	1	3
Male no age	0	0	0	0	0	0	0	0	0	0	0	0	0
MIP	1	5	6	0	0	1	3	10	6	11	4	6	53
17 and Under	0	2	0	0	0	0	1	1	3	4	1	2	14
18-20	1	3	6	0	0	1	2	9	3	7	3	4	39
14 and Under	0	0	0	0	0	0	1	0	0	0	0	1	2
15-17	0	2	0	0	0	0	0	1	3	4	1	1	12
DUI	0	0	0	0	0	0	0	2	0	0	0	0	2
17 and Under	0	0	0	0	0	0	0	0	0	0	0	0	0
18-20	0	0	0	0	0	0	0	2	0	0	0	0	2
Open Container	0	0	0	0	0	0	0	2	0	0	0	0	2
Minor in Establishment	0	0	0	0	0	0	0	0	0	2	0	0	2
Furnish to Minor	0	0	0	0	0	0	0	0	0	0	2	2	4
False ID	0	2	3	0	0	2	0	4	3	3	1	3	21
BAC	0		J	0	- 0		- 0	7	J	3		3	21
Intoximeter	0	0	0	0	0	0	0	0.120	0	0	0	0	0.120
	U	U	U	U	U	U	U	0.120	U	U	U	U	0.120
Location of Offense	0		0	0	0	0	0	2	2	0	2	2	4.4
Bar	0	4	0	0	0	0	0	3	2	0	3	2	14
Other	0	0	2	0	0	2	0	0	1	1	1	0	7
Parking Lot	0	0	0	0	0	0	1	1	3	1	1	0	7
Residence	0	3	2	0	0	1	2	2	0	3	2	5	20
School	0	0	0	0	0	0	0	0	0	3	0	0	3
Street	0	0	4	0	0	0	1	6	0	5	0	2	18
Vehicle	1	0	0	0	0	0	0	0	0	0	0	0	1
Where Minor Obt. Alc.													
Bar	0	1	2	0	0	0	0	8	1	0	0	0	12
Party	0	0	0	0	0	0	0	4	0	0	0	0	4
Other Crimes Charged													
Misdemeanor	0	0	0	0	0	0	0	2	0	0	0	0	2
	0	0	1	0	0	0	1	1	0	0	0	0	3
Interference		U							0				

Lincoln County: January - December 2021

Emcom county. January - Dece													Totals
E	Jan.	Feb.	Mar.	Apr.	May	Jun.	July	Aug.	Sept.	Oct.	Nov.	Dec.	& Ave.
Total Arrests	1	1	2	1	1	3	1	8	0	1	0	3	22
Over 21	0	0	0	0	0	0	0	0	0	0	0	0	0
18-20	0	1	0	1	1	0	1	6	0	0	0	0	10
15-17	1	0	2	0	0	3	0	2	0	1	0	3	12
14 and Under	0	0	0	0	0	0	0	0	0	0	0	0	0
Age Unknown	0	0	0	0	0	0	0	0	0	0	0	0	0
Total Cite/Release	0	1	2	1	1	3	1	8	0	1	0	3	21
Juvenile Cite/Release	0	0	2	0	0	3	0	2	0	1	0	3	11
Total Arrest/Custody	1	0	0	0	0	0	0	0	0	0	0	0	1
Juvenile Arrest/Custody	1	0	0	0	0	0	0	0	0	0	0	0	1
Day of Week		_	_										
Monday	0	0	0	0	0	0	0	0	0	0	0	1	1
Tuesday	0	0	0	0	0	0	0	0	0	0	0	2	2
Wednesday	0	0	2	0	0	0	1	0	0	0	0	0	3
Thursday	0	1	0	0	0	0	0	0	0	0	0	0	1
Friday	0	0	0	0	0	0	0	1	0	1	0	0	2
Saturday	0	0	0	1	0	3	0	0	0	0	0	0	4
Sunday	1	0	0	0	1	0	0	7	0	0	0	0	9
Time	ļ						ļ			1	ļ	1	1
10am-4pm	0	0	0	0	0	3	1	0	0	0	0	1	5
4pm-10pm	0	0	0	0	1	0	0	0	0	0	0	0	1
10pm-12am	0	0	0	0	0	0	0	8	0	0	0	0	8
12am-2am	1	1	0	1	0	0	0	0	0	1	0	0	4
2am-4am	0	0	0	0	0	0	0	0	0	0	0	2	2
4am-10am	0	0	2	0	0	0	0	0	0	0	0	0	2
Age and Gender													
Female 14 and under	0	0	0	0	0	0	0	0	0	0	0	0	0
Female 15-17	1	0	2	0	0	0	0	2	0	1	0	3	9
Female 18-20	0	1	0	0	1	0	0	0	0	0	0	0	2
Female over 21	0	0	0	0	0	0	0	0	0	0	0	0	0
Female no age	0	0	0	0	0	0	0	0	0	0	0	0	0
Male 14 and under	0	0	0	0	0	0	0	0	0	0	0	0	0
Male 15-17	0	0	0	0	0	3	0	0	0	0	0	0	3
Male 18-20	0	0	0	1	0	0	1	6	0	0	0	0	8
Male over 21	0	0	0	0	0	0	0	0	0	0	0	0	0
Male no age	0	0	0	0	0	0	0	0	0	0	0	0	0
MIP	1	1	2	1	1	3	1	8	0	1	0	3	22
17 and Under	1	0	2	0	0	3	0	2	0	1	0	3	12
18-20	0	1	0	1	1	0	1	6	0	0	0	0	10
14 and Under	0	0	0	0	0	0	0	0	0	0	0	0	0
15-17	1	0	2	0	0	3	0	2	0	1	0	3	12
DUI	0	0	0	0	0	0	0	0	0	0	0	0	0
17 and Under	0	0	0	0	0	0	0	0	0	0	0	0	0
18-20	0	0	0	0	0	0	0	0	0	0	0	0	0
21 and Over	0	0	0	0	0	0	0	0	0	0	0	0	0
Open Container	0	0	0	1	0	0	1	0	0	0	0	0	2
Youthful Offender	0	0	0	0	0	0	0	0	0	0	0	0	0
Public Intoxication	0	0	0	0	0	0	0	0	0	0	0	0	0
17 and Under	0	0	0	0	0	0	0	0	0	0	0	0	0
BAC													
PBT	0	0	0	0.025	0.208	0.029	0	0.078	0	0.048	0	0.119	0.085
Location of Offense													
Other	0	0	0	0	0	0	0	8	0	0	0	0	8
Park	0	0	0	0	0	3	0	0	0	0	0	0	3
Residence	1	0	0	0	1	0	0	0	0	0	0	0	2
School	0	0	2	0	0	0	0	0	0	0	0	3	5
Street	0	1	0	1	0	0	1	0	0	1	0	0	4
Where Minor Obt. Alc.													
Home	1	0	2	0	0	0	0	0	0	0	0	0	3
Party	0	0	0	0	0	3	0	8	0	0	0	0	11
Faily					-	-	+		— <u> </u>	†		-	†
Other Crimes Charged	0	1	1	0	0	0	0	0	0	0	0	0	2
	0	1 0	1 0	0	0	0	0	0	0	0	0	0	2

Moorcroft PD: January - December 2021

	la s	F-1-		A		I	t.d.		C	0-4	New	D	Totals
Total Awarts	Jan.	Feb.	Mar.	Apr.	May	Jun.	July	Aug.	Sept.	Oct.	Nov.	Dec.	& Ave.
Total Arrests	0	0	0	0	0	0	8	0	0	0	0	0	8
Over 21	0	0	0	0	0	0	0	0	0	0	0	0	0
18-20 15-17	0	0	0	0	0	0	4	0	0	0	0	0	4
	0	0	0	0	0	0	4	0	0	0	0	0	4
14 and Under	0	0	0	0	0	0	0	0	0	0	0	0	0
Age Unknown	0	0	0	0	0	0	0	0	0	0	0	0	0
Total Cite/Release	0	0	0	0	0	0	8	0	0	0	0	0	8
Juvenile Cite/Release	0	0	0	0	0	0	4	0	0	0	0	0	4
Total Arrest/Custody	0	0	0	0	0	0	0	0	0	0	0	0	0
Juvenile Arrest/Custody	0	0	0	0	0	0	0	0	0	0	0	0	0
Day of Week													
Monday	0	0	0	0	0	0	0	0	0	0	0	0	0
Tuesday	0	0	0	0	0	0	0	0	0	0	0	0	0
Wednesday	0	0	0	0	0	0	0	0	0	0	0	0	0
Thursday	0	0	0	0	0	0	0	0	0	0	0	0	0
Friday	0	0	0	0	0	0	0	0	0	0	0	0	0
Saturday	0	0	0	0	0	0	4	0	0	0	0	0	4
Sunday	0	0	0	0	0	0	4	0	0	0	0	0	4
Time													
10am-4pm	0	0	0	0	0	0	0	0	0	0	0	0	0
4pm-10pm	0	0	0	0	0	0	1	0	0	0	0	0	1
10pm-12am	0	0	0	0	0	0	3	0	0	0	0	0	3
12am-2am	0	0	0	0	0	0	4	0	0	0	0	0	4
2am-4am	0	0	0	0	0	0	0	0	0	0	0	0	0
4am-10am	0	0	0	0	0	0	0	0	0	0	0	0	0
Age and Gender													
Female 14 and under	0	0	0	0	0	0	0	0	0	0	0	0	0
Female 15-17	0	0	0	0	0	0	4	0	0	0	0	0	4
Female 18-20	0	0	0	0	0	0	1	0	0	0	0	0	1
Female over 21	0	0	0	0	0	0	0	0	0	0	0	0	0
Female no age	0	0	0	0	0	0	0	0	0	0	0	0	0
Male 14 and under	0	0	0	0	0	0	0	0	0	0	0	0	0
Male 15-17	0	0	0	0	0	0	0	0	0	0	0	0	0
Male 18-20	0	0	0	0	0	0	3	0	0	0	0	0	3
Male over 21	0	0	0	0	0	0	0	0	0	0	0	0	0
Male no age	0	0	0	0	0	0	0	0	0	0	0	0	0
MIP	0	0	0	0	0	0	8	0	0	0	0	0	8
17 and Under	0	0	0	0	0	0	4	0	0	0	0	0	4
18-20	0	0	0	0	0	0	4	0	0	0	0	0	4
14 and Under	0	0	0	0	0	0	0	0	0	0	0	0	0
15-17	0	0	0	0	0	0	4	0	0	0	0	0	4
DUI	0	0	0	0	0	0	0	0	0	0	0	0	
17 and Under	0	0	0	0	0	0	0	0	0	0	0	0	0
				-									
18-20	0	0	0	0	0	0	0	0	0	0	0	0	0
21 and Over	0	0	0	0	0	0	0	0	0	0	0	0	0
Open Container	0	0	0	0	0	0	0	0	0	0	0	0	0
Youthful Offender	0	0	0	0	0	0	0	0	0	0	0	0	0
Public Intoxication	0	0	0	0	0	0	0	0	0	0	0	0	0
17 and Under	0	0	0	0	0	0	0	0	0	0	0	0	0
18-20	0	0	0	0	0	0	0	0	0	0	0	0	0
21 and Over	0	0	0	0	0	0	0	0	0	0	0	0	0
14 and Under	0	0	0	0	0	0	0	0	0	0	0	0	0
15-17	0	0	0	0	0	0	0	0	0	0	0	0	0
Minor in Establishment	0	0	0	0	0	0	0	0	0	0	0	0	0
Furnish to Minor	0	0	0	0	0	0	0	0	0	0	0	0	0
BAC													
PBT	0	0	0	0	0	0	0.071	0	0	0	0	0	0.071
Intoximeter	0	0	0	0	0	0	0	0	0	0	0	0	0
Refused	0	0	0	0	0	0	0	0	0	0	0	0	0
Accident Related	0	0	0	0	0	0	0	0	0	0	0	0	0
Location of Offense													
Street	0	0	0	0	0	0	8	0	0	0	0	0	8
Where Minor Obt. Alc.													
	_	•		_	_	_	_	_	_	_	_	_	0
Party	0	0	0	0	0	0	8	0	0	0	0	0	8

Powell PD: January - December 2021

Second Agrees Color Colo	rowell PD. January - December	2021												Totals
Down 21		Jan.	Feb.	Mar.	Apr.	May	Jun.	July	Aug.	Sept.	Oct.	Nov.	Dec.	
18-20	Total Arrests	0	0	1	9	3	0	2	3	7	1	5	1	32
15-17	Over 21	0	0	0	1	0	0	0	0	0	0	0	0	1
Ha and Under	18-20	0	0	0	6	3	0	2	2	5	0	5	1	24
Age Unknown 0 0 0 0 0 0 0 0 0 0 0 0 0 0 0 0 0 0 0	15-17	0	0	1	2	0	0	0	1	2	1	0	0	7
Treat Clarge Release	14 and Under	0	0	0	0	0	0	0	0	0	0	0	0	0
Juvenillo Chief	Age Unknown	0	0	0	0	0	0	0	0	0	0	0	0	0
Total Arrest/Custody 0 0 0 0 2 1 1 0 0 0 2 1 1 1 0 0 8 1 2	Total Cite/Release	0	0	1	7	2	0	2	1	6	0	4	1	24
Total Arrest/Custody 0 0 0 0 2 1 1 0 0 0 2 1 1 1 0 0 8 1 2	-	0	0	1	2	0	0	0	1	2	0	0	0	6
Juvenille ArrestContecty														
Day of Week				0										
Monday											_			
Tuesday	-	0	0	0	0	1	0	0	0	0	0	1	0	2
Wedneddy	-													
Thursday														
Friendly														
Salurday														
Sunday														
Time														
10um-4nm		U	U	U	U	U	U	U	U	U	U	3	1	4
49n-10pm		0	0	0	0	0	0	0	0	г	0		0	-
10pm-12am			_											
12am-2am														
2am-dam	1													
Agan-l Gamel O O O O O O O O D I O Q D I O Q D I O D <t< td=""><td></td><td></td><td></td><td></td><td></td><td></td><td></td><td></td><td></td><td></td><td></td><td></td><td></td><td></td></t<>														
Age and Gender Female 14 and under 0 0 0 0 0 0 0 0 0 0 0 0 0 0 0 0 0 0 0														
Female 14 and under 0 0 0 0 0 0 0 0 0 0 0 0 0 0 0 0 0 0 0		0	0	0	0	1	0	0	0	0	0	1	0	2
Female 15-17														
Female 18:20														
Female over 21			_											
Female no age	Female 18-20			0		0		0		2				5
Male 14 and under 0	Female over 21	0	0	0	1	0	0	0	0	0	0	0	0	1
Male 15-17	Female no age	0	0	0	0	0	0	0	0	0	0	0	0	0
Male 18-20 0 0 0 5 3 0 2 2 3 0 3 1 19 Male over 21 0	Male 14 and under	0	0	0	0	0	0	0	0	0	0	0	0	0
Male over 21 0 <t< td=""><td>Male 15-17</td><td>0</td><td>0</td><td>1</td><td>2</td><td>0</td><td>0</td><td>0</td><td>1</td><td>2</td><td>1</td><td>0</td><td>0</td><td>7</td></t<>	Male 15-17	0	0	1	2	0	0	0	1	2	1	0	0	7
Male no age 0 <th< td=""><td>Male 18-20</td><td>0</td><td>0</td><td>0</td><td>5</td><td>3</td><td>0</td><td>2</td><td>2</td><td>3</td><td>0</td><td>3</td><td>1</td><td>19</td></th<>	Male 18-20	0	0	0	5	3	0	2	2	3	0	3	1	19
MIP 0 0 0 1 6 3 0 0 2 2 7 7 0 4 1 26 17 and Under 0 0 0 1 1 2 0 0 0 0 1 2 0 0 0 0 6 18-20 0 0 0 0 0 4 3 3 0 2 1 1 5 0 0 0 0 0 6 18-20 14 and Under 0 0 0 0 0 0 0 0 0 0 0 0 0 0 0 0 0 0 0	Male over 21	0	0	0	0	0	0	0	0	0	0	0	0	0
17 and Under 0 0 0 1 2 0 0 0 0 1 2 0 0 0 0 0 0 0 6 6 6 6 8 2 0 0 0 0 0 0 0 0 0 0 0 0 0 0 0 0 0 0	Male no age	0	0	0	0	0	0	0	0	0	0	0	0	0
18-20	MIP	0	0	1	6	3	0	2	2	7	0	4	1	26
14 and Under 0 <t< td=""><td>17 and Under</td><td>0</td><td>0</td><td>1</td><td>2</td><td>0</td><td>0</td><td>0</td><td>1</td><td>2</td><td>0</td><td>0</td><td>0</td><td>6</td></t<>	17 and Under	0	0	1	2	0	0	0	1	2	0	0	0	6
15-17	18-20	0	0	0	4	3	0	2	1	5	0	4	1	20
15-17	14 and Under	0	0	0	0	0	0	0	0	0	0	0	0	0
DUI	15-17	0	0	1	2	0	0	0	1	2	0	0	0	6
17 and Under 0 0 0 0 0 0 0 0 0 0 0 0 0 0 0 0 0 0 0		0	0	0	0	0	0	0	0		0	1	0	
18-20	17 and Under	0	0	0				0				0	0	
21 and Over 0 0 0 0 0 0 0 0 0 0 0 0 0 0 0 0 0 0 0		0	0	0	0	0	0	0	0	0	0	1	0	1
Open Container 0														
Youthful Offender 0 0 0 2 0 0 1 0 1 0 0 4 Public Intoxication 0														
Public Intoxication 0	-													
17 and Under 0 0 0 0 0 0 0 0 0 0 0 0 0 0 0 0 0 0 0														
Furnish to Minor														
Sell to Minor 0 0 0 1 0 0 0 0 0 0 0 0 0 1 BAC PBT 0 0 0.038 0.076 0.135 0 0.085 0.060 0.045 0.105 0.076 0.092 0.079 Intoximeter 0														1
BAC Description D														
PBT 0 0 0.038 0.076 0.135 0 0.085 0.060 0.045 0.105 0.076 0.092 0.079 Intoximeter 0		0	U	U	1	U	U	U	U	U	U	U	U	
Intoximeter 0 0 0 0 0 0 0 0 0		0	0	0.020	0.076	0.125	0	0.005	0.060	0.045	0.105	0.076	0.002	0.070
Description of Offense Description Description of Offense Description of Offense Description Description of Offense Description of O														
Bar 0 0 0 1 0 0 0 0 0 0 0 0 0 0 0 0 1 Residence 0 0 0 2 2 0 2 0 1 0 9 Street 0 1 16 0		U	U	U	U	U	U	U	0.186	U	U	U	U	0.186
Residence 0 0 0 2 2 0 2 0 1 0 9 Street 0 0 0 0 0 0 0 0 1 0 0 1 0 0 1 0 0 1 0 0 1 16 0 0 4 1 16 0		_	_											_
Street 0 0 0 0 0 0 0 0 1 0 0 1 Vehicle 0 0 0 6 1 0 0 2 2 0 4 1 16 Where Minor Obt. Alc. Party 0 0 0 1 0 2 1 0 0 3 1 8 Other Crimes Charged Misdemeanor 0 0 0 0 0 0 0 0 0 1 0 1 0 1 1 0 1 1 0 1 1 0 1 0 1 0 1 0 1 0 1 0 1 0 1 0 1 0 1 0 1 0 1 0 1 0 1 0 1 0 1 0 1 0 1 0														
Vehicle 0 0 0 6 1 0 0 2 2 0 4 1 16 Where Minor Obt. Alc. Party 0 0 0 0 1 0 2 1 0 0 3 1 8 Other Crimes Charged Misdemeanor 0 0 0 0 0 0 0 0 0 1 0 1 0 1 1 0 1 1 0 1 0 1 0 1 0 2 1 0 0 1 0 1 0 1 0 1 0 1 0 1 0 1 0 1 0 1 0 2 1 0 0 1 0 1 0 1 0 1 0 1 0 1 0 1 0 2 0 0 0														
Where Minor Obt. Alc. Party 0 0 0 0 1 0 2 1 0 0 3 1 8 Other Crimes Charged State of the control o														
Party 0 0 0 0 1 0 2 1 0 0 3 1 8 Other Crimes Charged Misdemeanor 0 0 0 0 0 0 0 0 0 0 0 1 0 1 0 1 0 1 0 1 0 2		0	0	0	6	1	0	0	2	2	0	4	1	16
Other Crimes Charged Unisidemeanor Unisidemeanor Uniterference U														
Misdemeanor 0 0 0 0 0 0 0 0 0 0 1 0 1 Interference 0 0 0 0 0 0 1 0 0 1 0 2		0	0	0	0	1	0	2	1	0	0	3	1	8
Interference 0 0 0 0 0 0 0 1 0 0 1 0 2	Other Crimes Charged													
	Misdemeanor	0	0	0	0	0	0	0	0	0	0	1	0	1
Possession of Controlled Substance 0 0 0 0 0 0 0 2 0 0 0 2	Interference	0	0	0	0	0	0	0	1	0	0	1	0	2
	Possession of Controlled Substance	0	0	0	0	0	0	0	0	2	0	0	0	2

Rawlins PD: January - December 2021

Nawiiis F.D. January - Decembe													Totals
	Jan.	Feb.	Mar.	Apr.	May	Jun.	July	Aug.	Sept.	Oct.	Nov.	Dec.	& Ave.
Total Arrests	1	4	6	0	1	4	0	0	5	0	0	0	21
Over 21	0	0	0	0	0	0	0	0	1	0	0	0	1
18-20	0	2	0	0	0	2	0	0	3	0	0	0	7
15-17	1	2	1	0	1	1	0	0	0	0	0	0	6
14 and Under	0	0	5	0	0	1	0	0	1	0	0	0	7
Age Unknown	0	0	0	0	0	0	0	0	0	0	0	0	0
Total Cite/Release	1	3	6	0	1	3	0	0	4	0	0	0	18
Juvenile Cite/Release	1	2	6	0	1	1	0	0	1	0	0	0	12
Total Arrest/Custody	0	1	0	0	0	1	0	0	1	0	0	0	3
Juvenile Arrest/Custody	0	0	0	0	0	1	0	0	0	0	0	0	1
Day of Week													
Monday	0	0	1	0	0	0	0	0	0	0	0	0	1
Tuesday	0	0	0	0	1	1	0	0	0	0	0	0	2
Wednesday	0	1	0	0	0	0	0	0	2	0	0	0	3
Thursday	0	2	5	0	0	0	0	0	1	0	0	0	8
Friday	0	0	0	0	0	0	0	0	0	0	0	0	0
Saturday	1	1	0	0	0	1	0	0	0	0	0	0	3
Sunday	0	0	0	0	0	2	0	0	2	0	0	0	4
Time													
10am-4pm	0	2	5	0	0	0	0	0	0	0	0	0	7
4pm-10pm	0	2	1	0	0	1	0	0	0	0	0	0	4
10pm-12am	1	0	0	0	0	0	0	0	0	0	0	0	1
12am-2am	0	0	0	0	0	2	0	0	5	0	0	0	7
2am-4am	0	0	0	0	0	1	0	0	0	0	0	0	1
4am-10am	0	0	0	0	1	0	0	0	0	0	0	0	1
Age and Gender													
Female 14 and under	0	0	3	0	0	1	0	0	0	0	0	0	4
Female 15-17	1	0	0	0	0	0	0	0	0	0	0	0	1
Female 18-20	0	0	0	0	0	0	0	0	0	0	0	0	0
Female over 21	0	0	0	0	0	0	0	0	1	0	0	0	1
Female no age	0	0	0	0	0	0	0	0	0	0	0	0	0
Male 14 and under	0	0	2	0	0	0	0	0	1	0	0	0	3
Male 15-17	0	2	1	0	1	1	0	0	0	0	0	0	5
Male 18-20	0	2	0	0	0	2	0	0	3	0	0	0	7
MIP	1	4	6	0	1	2	0	0	2	0	0	0	16
17 and Under	1	2	6	0	1	1	0	0	1	0	0	0	12
18-20	0	2	0	0	0	1	0	0	1	0	0	0	4
14 and Under	0	0	5	0	0	0	0	0	1	0	0	0	6
15-17	1	2	1	0	1	1	0	0	0	0	0	0	6
DUI	0	0	0	0	0	0	0	0	0	0	0	0	0
Open Container	0	0	0	0	1	1	0	0	0	0	0	0	2
Youthful Offender	0	0	0	0	0	1	0	0	1	0	0	0	2
Public Intoxication	0	0	0	0	0	0	0	0	0	0	0	0	0
Furnish to Minor	0	0	1	0	0	0	0	0	1	0	0	0	2
Sell to Minor	0	0	0	0	0	0	0	0	1	0	0	0	1
BAC													
PBT	0.040	0.116	0.019	0	0	0.115	0	0	0.045	0	0	0	0.067
Intoximeter	0	0	0	0	0	0	0	0	0.016	0	0	0	0.016
Refused	0	1	0	0	0	0	0	0	0	0	0	0	1
Location of Offense													
Bar	0	0	0	0	0	0	0	0	2	0	0	0	2
Parking Lot	0	0	0	0	1	0	0	0	0	0	0	0	1
Residence	1	1	0	0	0	0	0	0	1	0	0	0	3
School	0	3	6	0	0	0	0	0	0	0	0	0	9
Street	0	0	0	0	0	4	0	0	0	0	0	0	4
Vehicle	0	0	0	0	0	0	0	0	2	0	0	0	2
Where Minor Obt. Alc.													
Bar	0	0	0	0	0	0	0	0	2	0	0	0	2
Home	0	0	1	0	0	0	0	0	1	0	0	0	2
Party	1	0	0	0	0	1	0	0	0	0	0	0	2
Other Crimes Charged													
Felony	0	1	0	0	0	0	0	0	0	0	0	0	1
Misdemeanor	0	0	0	0	1	1	0	0	1	0	0	0	3
Assault	0	1	0	0	0	0	0	0	1	0	0	0	2
Possession of Controlled Substance	0	0	0	0	0	1	0	0	0	0	0	0	1

Rock Springs PD: January - December 2021

Nock Springs FD. January - De													Totals
	Jan.	Feb.	Mar.	Apr.	May	Jun.	July	Aug.	Sept.	Oct.	Nov.	Dec.	& Ave.
Total Arrests	2	3	1	1	0	0	7	21	11	13	13	4	76
Over 21	0	0	0	0	0	0	0	0	0	0	12	0	12
18-20	1	3	1	1	0	0	3	16	6	9	1	1	42
15-17	0	0	0	0	0	0	1	4	5	4	0	3	17
14 and Under	1	0	0	0	0	0	3	1	0	0	0	0	5
Age Unknown	0	0	0	0	0	0	0	0	0	0	0	0	0
Total Cite/Release	2	3	1	0	0	0	6	21	11	12	13	3	72
Juvenile Cite/Release	1	0	0	0	0	0	4	5	5	4	0	3	22
Total Arrest/Custody	0	0	0	1	0	0	1	0	0	1	0	1	4
Juvenile Arrest/Custody	0	0	0	0	0	0	0	0	0	0	0	0	0
Day of Week													
Monday	0	0	1	0	0	0	0	1	0	0	6	0	8
Tuesday	0	0	0	0	0	0	0	1	0	0	3	2	6
Wednesday	0	0	0	0	0	0	2	7	2	0	4	0	15
Thursday	0	0	0	0	0	0	1	0	0	0	0	0	1
Friday	1	0	0	0	0	0	0	0	3	0	0	0	4
Saturday	0	0	0	1	0	0	4	2	3	11	0	2	23
Sunday	1	3	0	0	0	0	0	10	3	2	0	0	19
Time												İ	
10am-4pm	0	3	1	0	0	0	0	0	0	0	0	0	4
4pm-10pm	0	0	0	0	0	0	0	6	1	0	13	2	22
10pm-12am	0	0	0	0	0	0	1	9	2	0	0	0	12
12am-2am	0	0	0	0	0	0	0	1	2	10	0	1	14
2am-4am	1	0	0	1	0	0	4	0	3	2	0	1	12
4am-10am	1	0	0	0	0	0	2	5	3	1	0	0	12
Age and Gender		-	0	0	0	0			,	1	-	-	12
	0	0	0	0	0	0	1	0	0	0	0	0	1
Female 14 and under													7
Female 15-17	0	0	0	0	0	0	1	1	1	2	0	2	
Female 18-20	0	3	1	0	0	0	1	7	2	6	1	0	21
Female over 21	0	0	0	0	0	0	0	0	0	0	9	0	9
Female no age	0	0	0	0	0	0	0	0	0	0	0	0	0
Male 14 and under	1	0	0	0	0	0	2	1	0	0	0	0	4
Male 15-17	0	0	0	0	0	0	0	3	4	2	0	1	10
Male 18-20	1	0	0	1	0	0	2	9	4	3	0	1	21
Male over 21	0	0	0	0	0	0	0	0	0	0	3	0	3
Male no age	0	0	0	0	0	0	0	0	0	0	0	0	0
MIP	1	3	0	0	0	0	7	19	11	12	0	3	56
17 and Under	1	0	0	0	0	0	4	5	5	4	0	3	22
18-20	0	3	0	0	0	0	3	14	6	8	0	0	34
14 and Under	1	0	0	0	0	0	3	1	0	0	0	0	5
15-17	0	0	0	0	0	0	1	4	5	4	0	3	17
DUI	0	0	0	0	0	0	0	0	0	1	0	1	2
17 and Under	0	0	0	0	0	0	0	0	0	0	0	0	0
18-20	0	0	0	0	0	0	0	0	0	1	0	1	2
21 and Over	0	0	0	0	0	0	0	0	0	0	0	0	0
Open Container	0	0	0	0	0	0	0	2	0	0	0	0	2
Youthful Offender	0	0	1	1	0	0	0	0	0	0	0	0	2
Minor in Establishment	1	0	0	0	0	0	0	0	0	0	0	0	1
Furnish to Minor	0	0	0	0	0	0	0	0	0	0	0	0	0
Sell to Minor	0	0	0	0	0	0	0	0	0	0	13	0	13
False ID	0	0	0	0	0	0	0	0	0	0	0	0	0
BAC			"					- 				_ <u> </u>	
PBT	0	0	0	0	0	0	0.135	0.053	0.066	0	0	0.001	0.064
Bar	0	0	0	0	0	0	0.133	0.033	0.066	0	6	0.001	6
	-	0		0		0	0			0	3	0	
Other	1		0		0			15	0			-	19
Parking Lot	0	0	0	0	0	0	0	0	2	0	0	0	2
Residence	0	3	0	1	0	0	6	0	6	12	0	4	32
Restaurant	0	0	0	0	0	0	0	0	0	0	4	0	4
School	1	0	0	0	0	0	0	0	0	0	0	0	1
Street	0	0	0	0	0	0	1	6	3	1	0	0	11
Where Minor Obt. Alc.													
Party	0	0	0	0	0	0	0	0	0	0	0	1	1
Other Crimes Charged													
Misdemeanor	0	0	0	0	0	0	0	0	0	1	0	0	1
Curfew	0	0	0	0	0	0	0	0	0	0	0	1	1
		. —	. —				. —	. —			. —		. — — —

Sheridan PD: January - December 2021

Sheridan PD: January - Decemb													Totals
	Jan.	Feb.	Mar.	Apr.	May	Jun.	July	Aug.	Sept.	Oct.	Nov.	Dec.	& Ave.
Total Arrests	5	1	12	1	2	2	6	0	12	0	5	2	48
Over 21	0	0	0	0	0	0	0	0	0	0	1	0	1
18-20	4	1	12	1	2	2	5	0	12	0	3	2	44
15-17	0	0	0	0	0	0	1	0	0	0	1	0	2
14 and Under	1	0	0	0	0	0	0	0	0	0	0	0	1
Age Unknown	0	0	0	0	0	0	0	0	0	0	0	0	0
Total Cite/Release	5	0	11	1	0	2	6	0	11	0	5	1	42
Juvenile Cite/Release	1	0	0	0	0	0	1	0	0	0	1	0	3
Total Arrest/Custody	0	1	1	0	2	0	0	0	1	0	0	1	6
Juvenile Arrest/Custody	0	0	0	0	0	0	0	0	0	0	0	0	0
Day of Week													
Monday	1	0	0	0	0	0	0	0	1	0	2	0	4
Tuesday	0	0	4	0	0	0	1	0	0	0	0	2	7
Wednesday	0	0	2	0	0	1	0	0	0	0	0	0	3
Thursday	0	1	1	1	0	0	2	0	0	0	2	0	7
Friday	3	0	0	0	2	0	1	0	4	0	0	0	10
Saturday	1	0	5	0	0	1	0	0	6	0	1	0	14
Sunday	0	0	0	0	0	0	2	0	1	0	0	0	3
Time	İ						İ				İ		
10am-4pm	0	0	0	0	0	0	0	0	0	0	0	0	0
4pm-10pm	0	0	5	0	0	2	2	0	0	0	0	2	11
10pm-12am	1	0	0	0	0	0	0	0	11	0	5	0	17
12am-2am	3	1	5	1	1	0	2	0	1	0	0	0	14
2am-4am	1	0	2	0	1	0	0	0	0	0	0	0	4
4am-10am	0	0	0	0	0	0	2	0	0	0	0	0	2
Age and Gender	-	0	-			0		-	-			0	
Female 14 and under	0	0	0	0	0	0	0	0	0	0	0	0	0
Female 15-17	0	0	0	0	0	0	1	0	0	0	1	0	2
Female 18-17	3	0	1	1		0	3	0	4	0	1	0	14
					1								-
Female over 21	0	0	0	0	0	0	0	0	0	0	0	0	0
Female no age	0	0	0	0	0	0	0	0	0	0	0	0	0
Male 14 and under	1	0	0	0	0	0	0	0	0	0	0	0	1
Male 15-17	0	0	0	0	0	0	0	0	0	0	0	0	0
Male 18-20	1	1	11	0	1	2	2	0	8	0	2	2	30
Male over 21	0	0	0	0	0	0	0	0	0	0	1	0	1
Male no age	0	0	0	0	0	0	0	0	0	0	0	0	0
MIP	5	1	12	1	0	2	5	0	12	0	0	2	40
17 and Under	1	0	0	0	0	0	0	0	0	0	1	0	2
18-20	4	1	12	1	0	2	5	0	12	0	3	2	42
14 and Under	1	0	0	0	0	0	0	0	0	0	0	0	1
15-17	0	0	0	0	0	0	0	0	0	0	1	0	1
DUI	0	1	0	0	2	0	0	0	0	0	0	1	4
17 and Under	0	0	0	0	0	0	0	0	0	0	0	0	0
18-20	0	1	0	0	2	0	0	0	0	0	0	1	4
Public Intoxication	0	0	0	0	0	0	0	0	0	0	0	0	0
Furnish to Minor	0	0	0	0	0	0	0	0	0	0	5	0	5
False ID	0	0	0	0	0	0	0	0	0	0	1	0	1
BAC													
PBT	0.041	0	0.080	0.030	0.140	0.085	0.129	0	0.084	0	0	0.019	0.076
Refused	0	0	0	0	0	0	1	0	0	0	0	0	1
Location of Offense													
Bar	0	0	0	0	0	0	0	0	6	0	1	0	7
Other	1	0	2	0	0	0	0	0	0	0	0	0	3
Park	0	0	0	0	0	0	0	0	0	0	2	0	2
Parking Lot	0	0	0	0	0	0	1	0	0	0	0	0	1
Residence	2	0	5	0	0	0	0	0	1	0	0	0	8
School	0	0	4	0	0	0	0	0	4	0	2	0	10
Street	2	1	1	1	2	2	5	0	1	0	0	2	17
Where Minor Obt. Alc.										, , ,			- 1/
	0	0	0	0	0	0	0	0	0	0	1	0	1
Bar													1
Party	0	0	0	0	0	1	0	0	0	0	0	2	3
Other Crimes Charged			_	_	_	_		_	_	_		_	
Misdemeanor	0	0	2	0	2	0	1	0	0	0	0	2	7
Assault	0	0	0	0	0	0	0	0	1	0	0	0	1
Possession of Controlled Substance	0	1	0	0	0	0	0	0	0	0	0	0	1

Teton County: January - December 2021

	lan	r.h	Man	A	D.Co.	lum	t.d.	A	Comb	0.*	New	Dee	Totals
Total Awasta	Jan.	Feb.	Mar.	Apr.	May	Jun. 0	July 0	Aug.	Sept.	Oct.	Nov.	Dec.	& Ave.
Total Arrests	0		0	2	0			0	0				2
Over 21	0	0	0	0	0	0	0	0	0	0	0	0	0
18-20	0	0	0	2	0	0	0	0	0	0	0	0	0 2
15-17	0	0			0	0		0	0	0			
14 and Under	0	0	0	0	0	0	0	0	0	0	0	0	0
Age Unknown	0	0	0	0	0	0	0	0	0	0	0	0	0
Total Cite/Release	0	0	0	2	0	0	0	0	0	0	0	0	2
Juvenile Cite/Release	0	0	0	2	0	0	0	0	0	0	0	0	2
Total Arrest/Custody	0	0	0	0	0	0	0	0	0	0	0	0	0
Juvenile Arrest/Custody	0	0	0	0	0	0	0	0	0	0	0	0	0
Day of Week													
Monday	0	0	0	0	0	0	0	0	0	0	0	0	0
Tuesday	0	0	0	0	0	0	0	0	0	0	0	0	0
Wednesday	0	0	0	0	0	0	0	0	0	0	0	0	0
Thursday	0	0	0	0	0	0	0	0	0	0	0	0	0
Friday	0	0	0	2	0	0	0	0	0	0	0	0	2
Saturday	0	0	0	0	0	0	0	0	0	0	0	0	0
Sunday	0	0	0	0	0	0	0	0	0	0	0	0	0
Time													
10am-4pm	0	0	0	0	0	0	0	0	0	0	0	0	0
4pm-10pm	0	0	0	2	0	0	0	0	0	0	0	0	2
10pm-12am	0	0	0	0	0	0	0	0	0	0	0	0	0
12am-2am	0	0	0	0	0	0	0	0	0	0	0	0	0
2am-4am	0	0	0	0	0	0	0	0	0	0	0	0	0
4am-10am	0	0	0	0	0	0	0	0	0	0	0	0	0
Age and Gender													
Female 14 and under	0	0	0	0	0	0	0	0	0	0	0	0	0
Female 15-17	0	0	0	2	0	0	0	0	0	0	0	0	2
Female 18-20	0	0	0	0	0	0	0	0	0	0	0	0	0
Female over 21	0	0	0	0	0	0	0	0	0	0	0	0	0
Female no age	0	0	0	0	0	0	0	0	0	0	0	0	0
Male 14 and under	0	0	0	0	0	0	0	0	0	0	0	0	0
Male 15-17	0	0	0	0	0	0	0	0	0	0	0	0	0
Male 18-20	0	0	0	0	0	0	0	0	0	0	0	0	0
Male over 21	0	0	0	0	0	0	0	0	0	0	0	0	0
Male no age	0	0	0	0	0	0	0	0	0	0	0	0	0
MIP	0	0	0	2	0	0	0	0	0	0	0	0	2
17 and Under	0	0	0	2	0	0	0	0	0	0	0	0	2
18-20	0	0	0	0	0	0	0	0	0	0	0	0	0
	0	0	0		0	0	0	0		0	0	0	0
14 and Under 15-17	0	0	0	2	0	0	0	0	0	0	0	0	2
DUI	0	0	0				0	0	0		0	0	
17 and Under	0	0	0	0	0	0	0	0	0	0	0	0	0
				-									
18-20	0	0	0	0	0	0	0	0	0	0	0	0	0
21 and Over	0	0	0	0	0	0	0	0	0	0	0	0	0
Open Container	0	0	0	0	0	0	0	0	0	0	0	0	0
Youthful Offender	0	0	0	0	0	0	0	0	0	0	0	0	0
Public Intoxication	0	0	0	0	0	0	0	0	0	0	0	0	0
17 and Under	0	0	0	0	0	0	0	0	0	0	0	0	0
18-20	0	0	0	0	0	0	0	0	0	0	0	0	0
21 and Over	0	0	0	0	0	0	0	0	0	0	0	0	0
14 and Under	0	0	0	0	0	0	0	0	0	0	0	0	0
15-17	0	0	0	0	0	0	0	0	0	0	0	0	0
Minor in Establishment	0	0	0	0	0	0	0	0	0	0	0	0	0
Furnish to Minor	0	0	0	0	0	0	0	0	0	0	0	0	0
Sell to Minor	0	0	0	0	0	0	0	0	0	0	0	0	0
PBT	0	0	0	0	0	0	0	0	0	0	0	0	0
Intoximeter	0	0	0	0	0	0	0	0	0	0	0	0	0
Location of Offense													
Other	0	0	0	2	0	0	0	0	0	0	0	0	2
Where Minor Obt. Alc.													İ
Other Crimes Charged													

Torrington PD: January - December 2021

Torrington FD. January - Decer													Totals
	Jan.	Feb.	Mar.	Apr.	May	Jun.	July	Aug.	Sept.	Oct.	Nov.	Dec.	& Ave.
Total Arrests	3	0	0	3	0	0	2	1	0	0	0	0	9
Over 21	0	0	0	0	0	0	0	0	0	0	0	0	0
18-20	1	0	0	3	0	0	2	1	0	0	0	0	7
15-17	2	0	0	0	0	0	0	0	0	0	0	0	2
14 and Under	0	0	0	0	0	0	0	0	0	0	0	0	0
Age Unknown	0	0	0	0	0	0	0	0	0	0	0	0	0
Total Cite/Release	3	0	0	3	0	0	2	0	0	0	0	0	8
Juvenile Cite/Release	2	0	0	0	0	0	0	0	0	0	0	0	2
Total Arrest/Custody	0	0	0	0	0	0	0	1	0	0	0	0	1
Juvenile Arrest/Custody	0	0	0	0	0	0	0	0	0	0	0	0	0
Day of Week													
Monday	0	0	0	0	0	0	2	0	0	0	0	0	2
Tuesday	0	0	0	0	0	0	0	0	0	0	0	0	0
Wednesday	0	0	0	0	0	0	0	0	0	0	0	0	0
Thursday	0	0	0	0	0	0	0	0	0	0	0	0	0
Friday	3	0	0	3	0	0	0	0	0	0	0	0	6
Saturday	0	0	0	0	0	0	0	1	0	0	0	0	1
Sunday	0	0	0	0	0	0	0	0	0	0	0	0	0
Time													
10am-4pm	0	0	0	0	0	0	0	0	0	0	0	0	0
4pm-10pm	3	0	0	0	0	0	0	0	0	0	0	0	3
10pm-12am	0	0	0	3	0	0	2	0	0	0	0	0	5
12am-2am	0	0	0	0	0	0	0	0	0	0	0	0	0
2am-4am	0	0	0	0	0	0	0	0	0	0	0	0	0
4am-10am	0	0	0	0	0	0	0	1	0	0	0	0	1
Age and Gender													
Female 14 and under	0	0	0	0	0	0	0	0	0	0	0	0	0
Female 15-17	2	0	0	0	0	0	0	0	0	0	0	0	2
Female 18-20	0	0	0	3	0	0	2	1	0	0	0	0	6
Female over 21	0	0	0	0	0	0	0	0	0	0	0	0	0
Female no age	0	0	0	0	0	0	0	0	0	0	0	0	0
Male 14 and under	0	0	0	0	0	0	0	0	0	0	0	0	0
Male 15-17	0	0	0	0	0	0	0	0	0	0	0	0	0
Male 18-20	1	0	0	0	0	0	0	0	0	0	0	0	1
Male over 21	0	0	0	0	0	0	0	0	0	0	0	0	0
	0	0		0		0					0	0	
Male no age			0		0		0	0	0	0			0
MIP	0	0	0	0	0	0	0	0	0	0	0	0	0
17 and Under	0	0	0	0	0	0	0	0	0	0	0	0	0
18-20	0	0	0	0	0	0	0	0	0	0	0	0	0
14 and Under	0	0	0	0	0	0	0	0	0	0	0	0	0
15-17	0	0	0	0	0	0	0	0	0	0	0	0	0
DUI	0	0	0	0	0	0	0	0	0	0	0	0	0
17 and Under	0	0	0	0	0	0	0	0	0	0	0	0	0
18-20	0	0	0	0	0	0	0	0	0	0	0	0	0
21 and Over	0	0	0	0	0	0	0	0	0	0	0	0	0
Open Container	0	0	0	0	0	0	0	0	0	0	0	0	0
Youthful Offender	3	0	0	3	0	0	2	1	0	0	0	0	9
Public Intoxication	0	0	0	0	0	0	0	0	0	0	0	0	0
17 and Under	0	0	0	0	0	0	0	0	0	0	0	0	0
18-20	0	0	0	0	0	0	0	0	0	0	0	0	0
21 and Over	0	0	0	0	0	0	0	0	0	0	0	0	0
14 and Under	0	0	0	0	0	0	0	0	0	0	0	0	0
15-17	0	0	0	0	0	0	0	0	0	0	0	0	0
Minor in Establishment	0	0	0	0	0	0	0	0	0	0	0	0	0
Furnish to Minor	0	0	0	0	0	0	0	0	0	0	0	0	0
BAC												1	
PBT	0.062	0	0	0.095	0	0	0.053	0.147	0	0	0	0	0.089
Refused	0	0	0	0	0	0	1	0	0	0	0	0	1
Location of Offense	† Ť										<u> </u>	Ť	-
Residence	0	0	0	0	0	0	2	1	0	0	0	0	3
School	0	0	0	3	0	0	0	0	0	0	0	0	3
Where Minor Obt. Alc.	 			,	U	<u> </u>		<u> </u>	U				
Home	0	0	0	0	0	0	2	1	0	0	0	0	3
Other Crimes Charged	U	U	U	U	U	U		1	U	U	U	U	3
			_	_		_	1	1		_	_		-
Assault	0	0	0	0	0	0	2	1	0	0	0	0	3

Unita County: January - December 2021

Total Arrests	ept.	sept.	sept.	Oct. N	Nov.		0 4
Over 2f	0	0				Dec.	& Ave.
18-20				0	0	0	5
15-17				0	0	0	0
14 and Under				0	0	0	4
Age Unknown				0	0	0	1
Total Cite/Release				0	0	0	0
Juvenile Chiefkelease				0	0	0	0
Total Arrest/Custody O O O O O O O O O O O O O	0	0	0	0	0	0	5
Juvenile Arrest/Custody	0	0	0	0	0	0	1
Day of Week Monday	0	0	0	0	0	0	0
Monday	0	0	0	0	0	0	0
Tuesday							
Wednesday	0	0	0	0	0	0	0
Thursday	0	0	0	0	0	0	1
Friday	0	0	0	0	0	0	0
Saturday	0	0	0	0	0	0	0
Saturday	0	0	0	0	0	0	0
Sunday				0	0	0	0
Time 1 01am-4pm 0 0 0 0 0 0 0 0 0 0 0 0 0 0 0 0 0 0 0				0	0	0	4
10am-4pm	-		- +		-		
4pm-10pm	0	Ω	0	0	0	0	0
10pm-12am				0	0	0	0
12am-2am				0	0	0	1
2am-4am 0 </td <td></td> <td></td> <td></td> <td></td> <td></td> <td></td> <td></td>							
4am-10am 0<				0	0	0	4
Age and Gender Female 14 and under 0 <				0	0	0	0
Female 14 and under 0 0 0 0 0 0 0 0 0 0 0 0 0 0 0 0 0 0 0	0	0	0	0	0	0	0
Female 15-17 0 <t< td=""><td></td><td></td><td></td><td></td><td></td><td></td><td></td></t<>							
Female 18-20 0 1 0 <t< td=""><td></td><td></td><td></td><td>0</td><td>0</td><td>0</td><td>0</td></t<>				0	0	0	0
Female over 21 0				0	0	0	0
Female no age	0	0	0	0	0	0	1
Male 14 and under 0	0	0	0	0	0	0	0
Male 15-17 0 0 1 0 0 0 0 0 Male 18-20 0	0	0	0	0	0	0	0
Male 18-20 0 0 3 0	0	0	0	0	0	0	0
Male over 21 0 <t< td=""><td>0</td><td>0</td><td>0</td><td>0</td><td>0</td><td>0</td><td>1</td></t<>	0	0	0	0	0	0	1
Male no age 0 <th< td=""><td>0</td><td>0</td><td>0</td><td>0</td><td>0</td><td>0</td><td>3</td></th<>	0	0	0	0	0	0	3
MIP 0 1 4 0 0 0 0 0 17 and Under 0 0 1 0 0 0 0 0 18-20 0 1 3 0 0 0 0 0 14 and Under 0 0 0 0 0 0 0 0 15-17 0 0 1 0	0	0	0	0	0	0	0
MIP 0 1 4 0 0 0 0 0 17 and Under 0 0 1 0 0 0 0 0 18-20 0 1 3 0 0 0 0 0 14 and Under 0 0 0 0 0 0 0 0 15-17 0 0 1 0	0	0	0	0	0	0	0
17 and Under 0 0 1 0 <t< td=""><td>0</td><td>0</td><td>0</td><td>0</td><td>0</td><td>0</td><td>5</td></t<>	0	0	0	0	0	0	5
18-20 0 1 3 0 <td>0</td> <td>0</td> <td>0</td> <td>0</td> <td>0</td> <td>0</td> <td>1</td>	0	0	0	0	0	0	1
14 and Under 0 <t< td=""><td></td><td></td><td></td><td>0</td><td>0</td><td>0</td><td>4</td></t<>				0	0	0	4
15-17				0	0	0	0
DUI 0				0	0	0	1
17 and Under 0 <t< td=""><td></td><td></td><td></td><td>0</td><td>0</td><td>0</td><td>0</td></t<>				0	0	0	0
18-20 0 <td></td> <td></td> <td></td> <td>0</td> <td>0</td> <td>0</td> <td>0</td>				0	0	0	0
21 and Over 0 <td< td=""><td></td><td></td><td></td><td>0</td><td>0</td><td>0</td><td>0</td></td<>				0	0	0	0
Open Container 0				0	0	0	0
Youthful Offender 0					0		
Public Intoxication 0				0		0	0
17 and Under 0 0 0 0 0 0 0 0 18-20 0 0 0 0 0 0 0 0 0 21 and Over 0 0 0 0 0 0 0 0 0 14 and Under 0 0 0 0 0 0 0 0 0 15-17 0 0 0 0 0 0 0 0 0 Minor in Establishment 0 0 0 0 0 0 0 0 BAC				0	0	0	0
18-20 0 0 0 0 0 0 0 0 21 and Over 0 0 0 0 0 0 0 0 0 14 and Under 0 0 0 0 0 0 0 0 0 15-17 0 0 0 0 0 0 0 0 0 Minor in Establishment 0 0 0 0 0 0 0 0 BAC				0	0	0	0
21 and Over 0 0 0 0 0 0 0 14 and Under 0 0 0 0 0 0 0 0 15-17 0 0 0 0 0 0 0 0 Minor in Establishment 0 0 0 0 0 0 0 BAC				0	0	0	0
14 and Under 0 0 0 0 0 0 0 15-17 0 0 0 0 0 0 0 0 Minor in Establishment 0 0 0 0 0 0 0 0 BAC				0	0	0	0
15-17 0 0 0 0 0 0 0 0 0 0 0 0 0 0 0 0 0 0 0				0	0	0	0
Minor in Establishment 0				0	0	0	0
BAC	0	0	0	0	0	0	0
	0	0	0	0	0	0	0
DRT 0 0 01 0 0 0 0 0							
PBT 0 0 0.1 0 0 0 0 0 0	0	0	0	0	0	0	0.100
Intoximeter 0 0 0 0 0 0 0 0 0	0	0	0	0	0	0	0
Refused 0 0 0 0 0 0 0 0 0 0	0	0	0	0	0	0	0
Accident Related 0 0 0 0 0 0 0 0				0	0	0	0
Location of Offense					<u> </u>	-	
Residence 0 1 4 0 0 0 0 0 0	0	n	0	0	0	0	5
Where Minor Obt. Alc.	-		- 	- 	-		
Home 0 0 4 0 0 0 0 0	0	n	0	0	0	0	4
Party 0 1 0 0 0 0 0 0 0				0	0	0	1
Other Crimes Charged			-		0		-

Feb. 5 0 5 0 0 1 0 0 1 0 0 0 0 1 0 0 0 0 0 0	Mar. 11 0 11 0 0 0 0 9 0 2 0 0 7 0 0 4 0 0 1 6 2 2	Apr. 0 0 0 0 0 0 0 0 0 0 0 0 0 0 0 0 0 0 0	May 6 0 6 0 0 0 0 0 0 0 0 1 0 0 1 4	Jun. 0 0 0 0 0 0 0 0 0 0 0 0 0 0 0 0 0 0 0	July 1 0 1 0 0 0 0 0 0 0 0 0 0 0 1 0 0 0 0	Aug. 16 0 14 2 0 0 16 2 0 0 0 1 3 10	Sept. 16 0 16 0 0 11 0 5 0 11 0 11 0 11 0 11 0 11 0 0	Oct. 20 0 20 0 0 0 17 0 3 0 1 0 0 5 11	Nov. 7 0 7 0 0 7 0 0 5 0 1 0 1 1 0	Dec. 5 0 5 0 0 5 0 0 0 0 5 0 0 0 0 0 0 0 0	8 Ave. 93 0 91 2 0 77 2 16 0 5 8 10 4
0 5 0 0 0 4 0 1 0 0 0 0 0 1 0 2 2 2	0 11 0 0 0 9 0 2 0 0 7 0 0 4 0	0 0 0 0 0 0 0 0 0 0 0 0 0 0 0 0 0 0 0	0 6 0 0 0 0 0 0 0 1 0 0 0 0	0 0 0 0 0 0 0 0 0 0 0 0 0 0	0 1 0 0 0 0 0 1 0 0 0 0 0 0 0 0 0 0 0 0	0 14 2 0 0 16 2 0 0 0 0 2 0 0	0 16 0 0 0 11 0 5 0 3 0 0 2 1	0 20 0 0 0 17 0 3 0 1 0 0 0	0 7 0 0 0 5 0 2 0	0 5 0 0 0 5 0 0 0 0	0 91 2 0 0 77 2 16 0 5 8 10
5 0 0 0 4 0 1 0 0 0 0 0 1 0 2 2 2	11 0 0 0 9 0 2 0 0 7 0 0 4 0	0 0 0 0 0 0 0 0 0 0 0 0 0 0 0	6 0 0 0 0 0 0 0 1 0 0 0 0 1 4	0 0 0 0 0 0 0 0 0 0 0 0 0	1 0 0 0 0 0 1 0 0 0 0 0 0 0 0 0 0 0 0 0	14 2 0 0 16 2 0 0 0 0 2 0 0	16 0 0 0 11 0 5 0 3 0 0 2 1	20 0 0 0 17 0 3 0 1 0 0 0 0 5	7 0 0 0 5 0 2 0 1 0	5 0 0 0 5 0 0 0 0	91 2 0 0 77 2 16 0 5 8 10
0 0 0 4 0 1 0 0 0 0 0 1 0 2 2 2	0 0 0 9 0 2 0 0 7 0 0 4 0	0 0 0 0 0 0 0 0 0 0 0 0 0	0 0 0 0 0 0 0 1 0 0 0	0 0 0 0 0 0 0 0 0 0 0 0	0 0 0 0 0 1 0 0 0 0 0 0 0	2 0 0 16 2 0 0 0 0 2 0 2 0	0 0 0 11 0 5 0 3 0 0 2 1	0 0 0 17 0 3 0 1 0 0 0 0 5	0 0 0 5 0 2 0 1 0	0 0 0 5 0 0 0 0	2 0 0 77 2 16 0 5 8 10 4
0 0 0 4 0 1 0 0 0 0 1 0 2 2 2 0 0 0 0 0	0 0 9 0 2 0 0 7 0 0 4 0	0 0 0 0 0 0 0 0 0 0 0 0 0	0 0 6 0 0 0 0 1 0 0 0 0 1 4	0 0 0 0 0 0 0 0 0 0 0 0	0 0 0 0 1 0 0 0 0 0 0 0	0 0 16 2 0 0 0 0 2 0 1 3	0 0 11 0 5 0 3 0 0 2 1	0 0 17 0 3 0 1 0 0 0 0 5	0 0 5 0 2 0 1 0	0 0 5 0 0 0 0 0 5	0 0 77 2 16 0 5 8 10
0 4 0 1 0 0 0 0 0 1 0 2 2 2 0 0 0 0 0	0 9 0 2 0 0 7 0 0 4 0	0 0 0 0 0 0 0 0 0 0 0 0	0 6 0 0 0 1 0 0 0 0 1 4	0 0 0 0 0 0 0 0 0 0 0	0 0 0 1 0 0 0 0 0 0 0	0 16 2 0 0 0 0 2 0 1 3	0 11 0 5 0 3 0 0 2 1	0 17 0 3 0 1 0 0 0 0 5	0 5 0 2 0 1 0	0 5 0 0 0 0 5 0	0 77 2 16 0 5 8 10 4
4 0 1 0 0 0 0 0 1 0 2 2 2 0 0 0 0 0 0 0 0	9 0 2 0 0 7 0 0 4 0	0 0 0 0 0 0 0 0 0 0 0	6 0 0 0 1 0 0 0 0 1 4	0 0 0 0 0 0 0 0 0 0	0 0 1 0 0 0 0 0 0 0	16 2 0 0 0 0 2 0 1 3	11 0 5 0 3 0 0 2 1	17 0 3 0 1 0 0 0 5	5 0 2 0 1 0 1	5 0 0 0 0 5 0	77 2 16 0 5 8 10 4
0 1 0 0 0 0 1 0 2 2 2 0 0 0 0 5 0	0 2 0 0 7 0 0 4 0	0 0 0 0 0 0 0 0 0 0 0	0 0 0 1 0 0 0 0 1 4	0 0 0 0 0 0 0 0 0	0 1 0 0 0 0 0 0 0	2 0 0 0 0 2 0 1 3	0 5 0 3 0 0 2 1	0 3 0 1 0 0 0 0 5	0 2 0 1 0 1 1	0 0 0 0 5 0	2 16 0 5 8 10 4
1 0 0 0 0 1 0 2 2 2 0 0 0 5 0	2 0 0 0 7 0 0 4 0	0 0 0 0 0 0 0 0 0 0	0 0 1 0 0 0 0 1 4	0 0 0 0 0 0 0 0	1 0 0 0 0 0 0	0 0 0 0 2 0 1 3	5 0 3 0 0 2 1	3 0 1 0 0 0 5	2 0 1 0 1 1	0 0 0 5 0	16 0 5 8 10 4
0 0 0 0 1 0 2 2 2 0 0 0 5 0	0 0 0 7 0 0 4 0 0	0 0 0 0 0 0 0 0 0	0 1 0 0 0 0 1 4	0 0 0 0 0 0	0 0 0 0 0 0	0 0 0 2 0 1 3	0 3 0 0 2 1 10	0 1 0 0 0 0 5	0 1 0 1	0 0 5 0	5 8 10 4
0 0 0 1 0 2 2 2 0 0 0 0 5 0	0 0 7 0 0 4 0 0 1 6	0 0 0 0 0 0 0 0	0 1 0 0 0 0 1 4	0 0 0 0 0	0 0 0 0 0	0 0 2 0 1 3	3 0 0 2 1 10	1 0 0 0 5	1 0 1	0 5 0	5 8 10 4
0 0 1 0 2 2 2 0 0 0 0 5 0	0 7 0 0 4 0 0 1 6	0 0 0 0 0 0 0	1 0 0 0 1 4	0 0 0 0 0	0 0 0 0	0 2 0 1 3	0 0 2 1 10	0 0 0 5	0 1 1	5 0 0	8 10 4
0 0 1 0 2 2 2 0 0 0 0 5 0	0 7 0 0 4 0 0 1 6	0 0 0 0 0 0 0	1 0 0 0 1 4	0 0 0 0 0	0 0 0 0	0 2 0 1 3	0 0 2 1 10	0 0 0 5	0 1 1	5 0 0	8 10 4
1 0 2 2 2 0 0 0 5 0	7 0 0 4 0 0 1 6 2	0 0 0 0 0 0	0 0 0 1 4	0 0 0 0	0 0 0 1	2 0 1 3	0 2 1 10	0 5	1 1	0	10 4
0 2 2 0 0 0 5 0	0 4 0 0 1 6 2	0 0 0 0 0 0	0 1 4	0 0 0	0	1 3	1 10	5			
2 2 0 0 0 5 0	4 0 0 1 6 2	0 0 0 0 0	1 4	0	1	3	10		0	n	0
2 0 0 0 5 0	0 0 1 6 2	0 0 0	0	0			10	11		U	9
2 0 0 0 5 0	0 1 6 2	0 0 0	0	0					3	0	37
0 0 5 0	1 6 2	0		0			U	3	1	0	20
0 0 5 0	1 6 2	0		_							
0 5 0 0	1 6 2	0		0	0	0	1	0	0	0	1
5 0 0	6 2	0	U	0	0	0	5	1	0	0	7
0	2	.	0	0	0	3	3	4	2	5	27
0		0	6	0	0	10	2	10	5	0	40
0		0	0	0	1	3	4	5	0	0	17
	0	0	0	0	0	0	1	0	0	0	1
0	0	0	0	0	0	0	0	0	0	0	0
0	0	0	0	0	0	1	0	0	0	0	1
3	7	0	4	0	0	6	3	8	3	0	35
0	0	0	0	0	0	0	0	0	0	0	0
0	0	0	0	0	0	0	0	0	0	0	0
0	0	0	0	0	0	0	0	0	0	0	0
0	0	0	0	0	0	1	0	0	0	0	1
2	4	0	2	0	1	8	13	12	4	5	56
0	0	0	0	0	0	0	0	0	0	0	0
0	0	0	0	0	0	0	0	0	0	0	0
3	10	0	6	0	1	16	16	20	6	4	87
0	0	0	0	0	0	2	0	0	0	0	2
3	10	0	6	0	1	14	16	20	6	4	85
0	0	0	0	0	0	0	0	0	0	0	0
0	0	0	0	0	0	2	0	0	0	0	2
								0			4
1	1		0	0	0	0	0	0	1		4
	0										1
					0		0	0		1	1
											0
0	0	0	0	0	1	0	1	0	0	0	3
<u> </u>											ļ
					0					0	0.084
											0.171
											56
0	0	0	0	0	0	0	0	0	0	0	0
 											1
									1		8
											4
											40
2	3	0	6	0	1	10	5	8	1	0	41
<u> </u>			_				_				
											11
-											6
											1
0	10	0	4	0	1	5	13	18	3	5	70
		_	_								_
0 5	_	0		0	1	0	1	0	U		2
	0 0 1 1 1 0 0 0 0 0 0 0 0 0 0 0 0 0 0 0	0 0 0 0 1 1 0 0 0 0 0 0 0 0 0 0 0 0 0 0	0 0 0 0 0 0 1 1 0 1 1 0 0 0 0 0 0 0 0 0 0 0 0 0 0.047 0.070 0 0.177 0.201 0 1 4 0 0 0 0 0 1 0 3 7 0 2 3 0 0 1 0 0 0 0 0 0 0 0 0 0 5 10 0	0 0	0 0	0 0	0 0	0 0	0 0	0 0	0 0

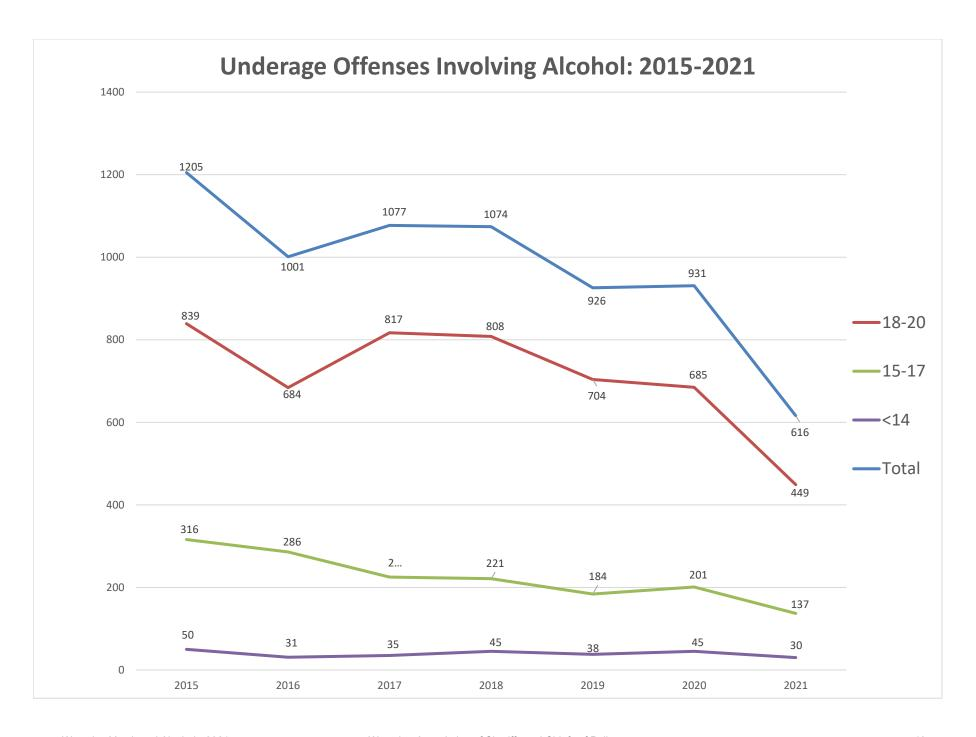
SEVEN-YEAR TRENDS ANALYSIS

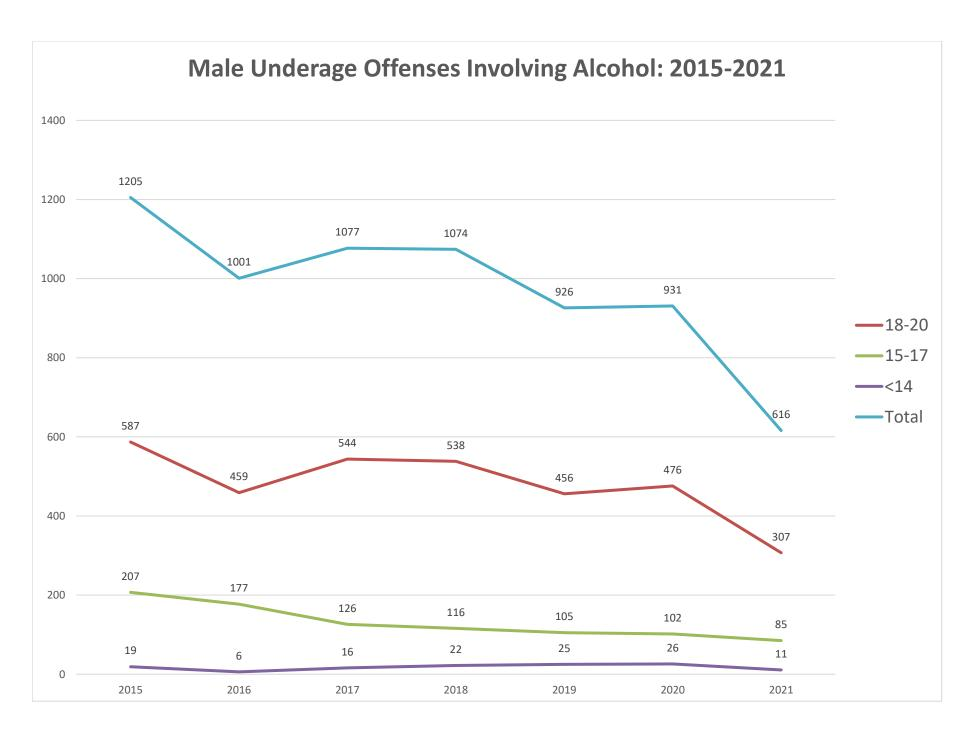
The statistics contained in this section represents data collected from fourteen law enforcement agencies that participated in this data-collection effort in each of the last seven years, 2015 – 2021. The fourteen agencies included in this analysis are: Casper, Cheyenne, Douglas, Gillette, Jackson, Lander, Laramie, Lincoln County, Powell, Rawlins, Rock Springs, Sheridan, Torrington, and the University of Wyoming.

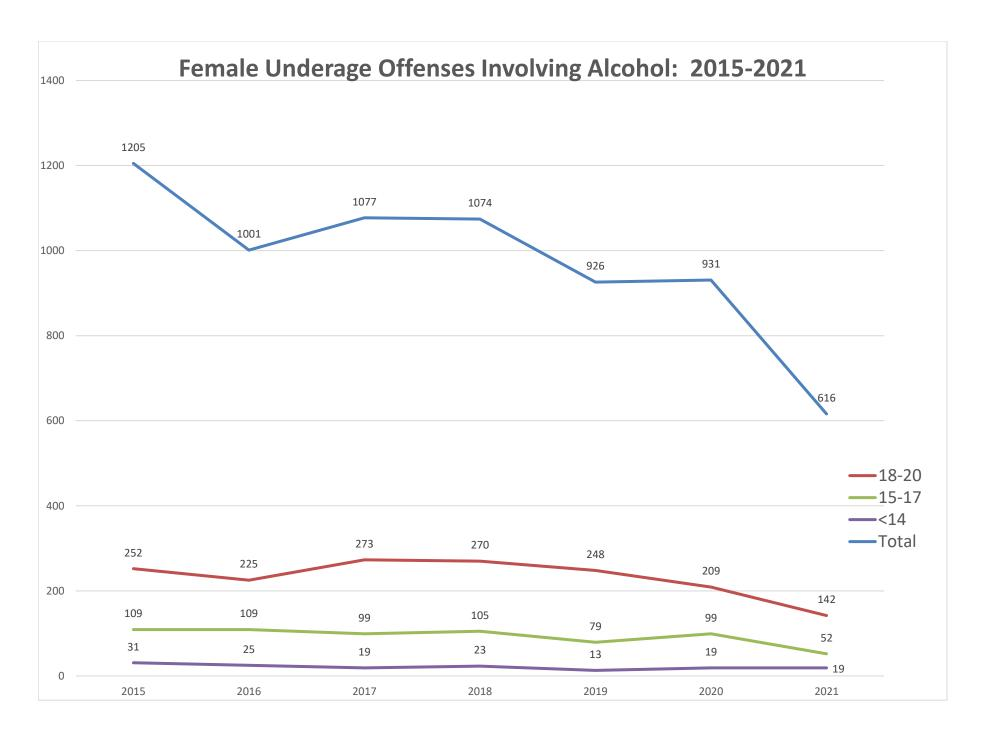
Enough data has been collected by these thirteen community police departments and one county sheriff's office during the last seven years which can now be analyzed for identifying trends relative to youth's involvement with alcohol in Wyoming. The analysis of the data selected should prove useful for prevention efforts, manpower deployment and strategy development. Charts and Graphs that provide a visual perspective of current trends are included in this section of the report.

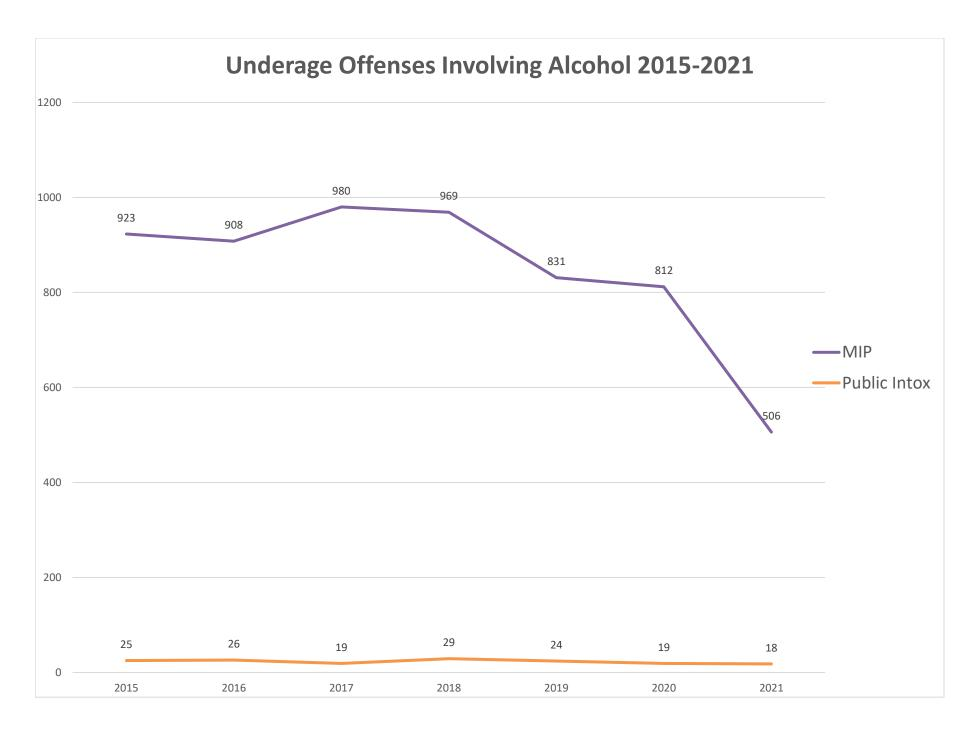
A REVIEW OF THE STATISTICS FOR THE LAST SEVEN YEARS REVEAL THE FOLLOWING TRENDS:

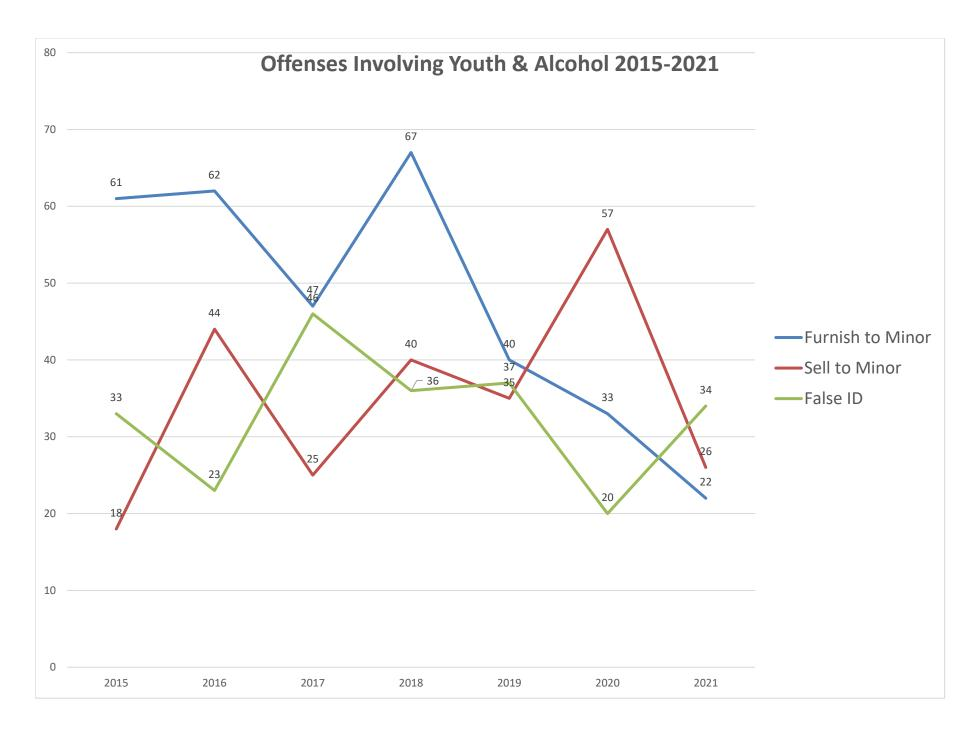
- ➤ Overall, underage offenses involving alcohol in Wyoming have decreased during the last seven years from 1,208 in 2015 to 616 in 2021.
- ➤ Overall, juvenile offenses involving alcohol in Wyoming have decreased during the last seven years from 366 in 2015 to 167 in 2021.
- Males and females between the ages of 18 to 20 continue to be the age group that accounts for the greatest number of underage arrests (an average of 481 male arrests and 231 female arrests each year).
- ➤ Males and females between the ages of 18 to 20 each showed a decrease in the number of arrests during the last seven years (Males 587 in 2015 to 307 in 2021) (Females 252 in 2015 to 142 in 2021).
- Arrests for Minor in Possession account for the largest number of reported arrests an average of 847 for 2015 through 2021. There were 506 arrests for MIP in 2021.
- The number of arrests for Public Intoxication for underage youth average 23 per year.
- > Juveniles who are taken into custody account for a relatively small number of arrests compared to the number of juveniles who are cited and released by law enforcement 6%.
- ➤ 12am to 2am continues to be the time of day when the largest number of underage youths are arrested for alcohol involvement with a significant number being arrested from 10pm to 12am.
- Youth obtain alcohol from a party or home more often than any other source (average: 74.1% party, 15.3% home).

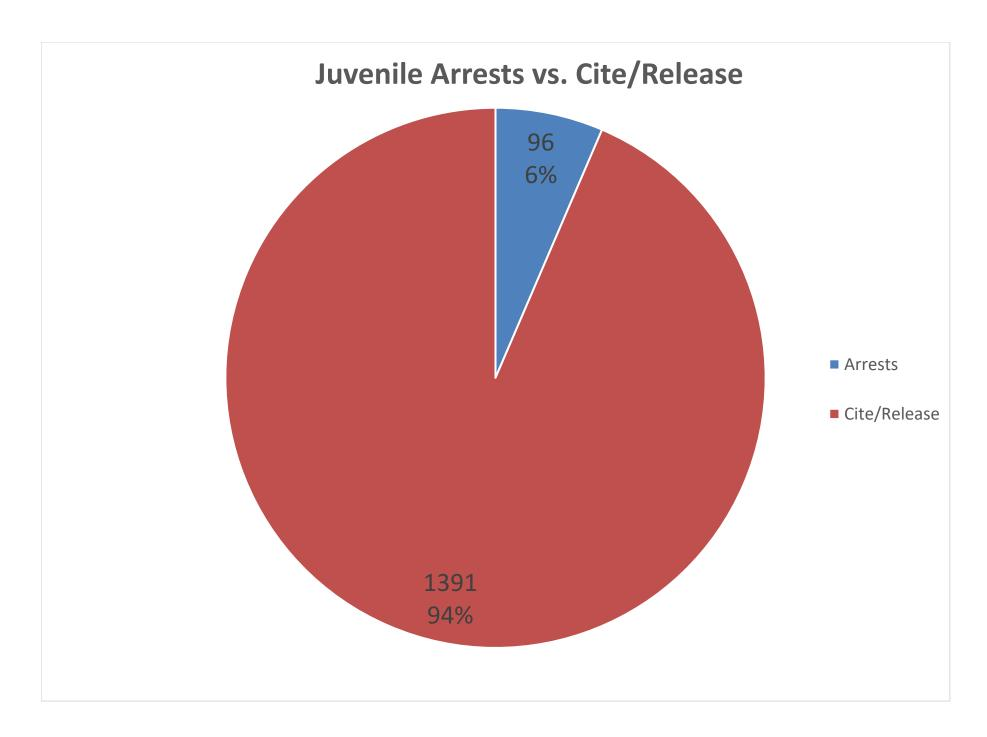


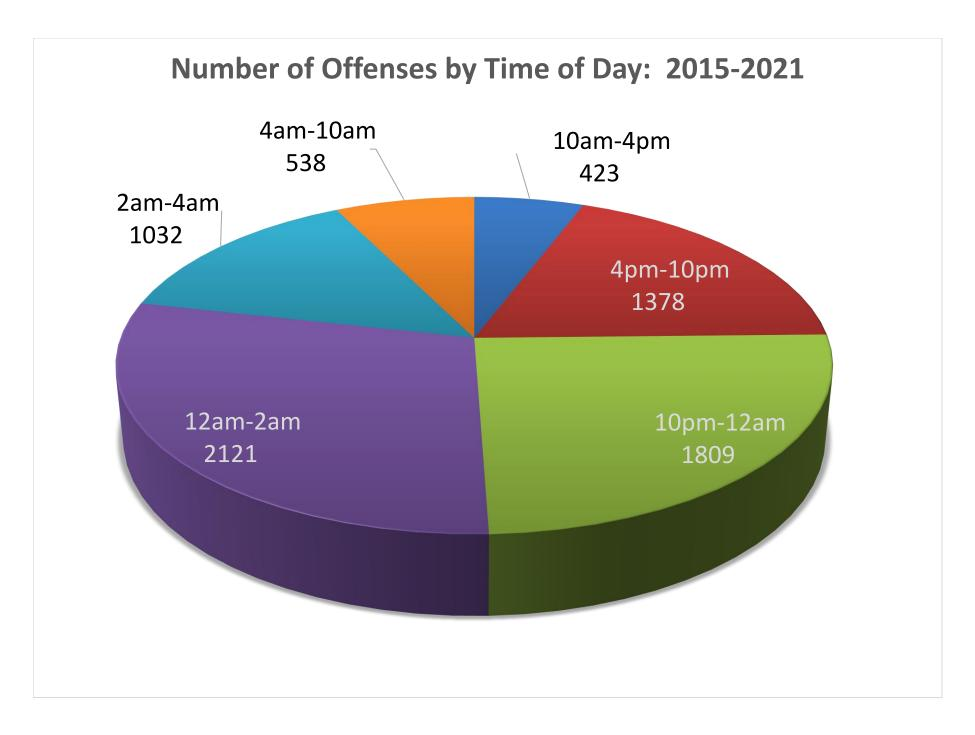


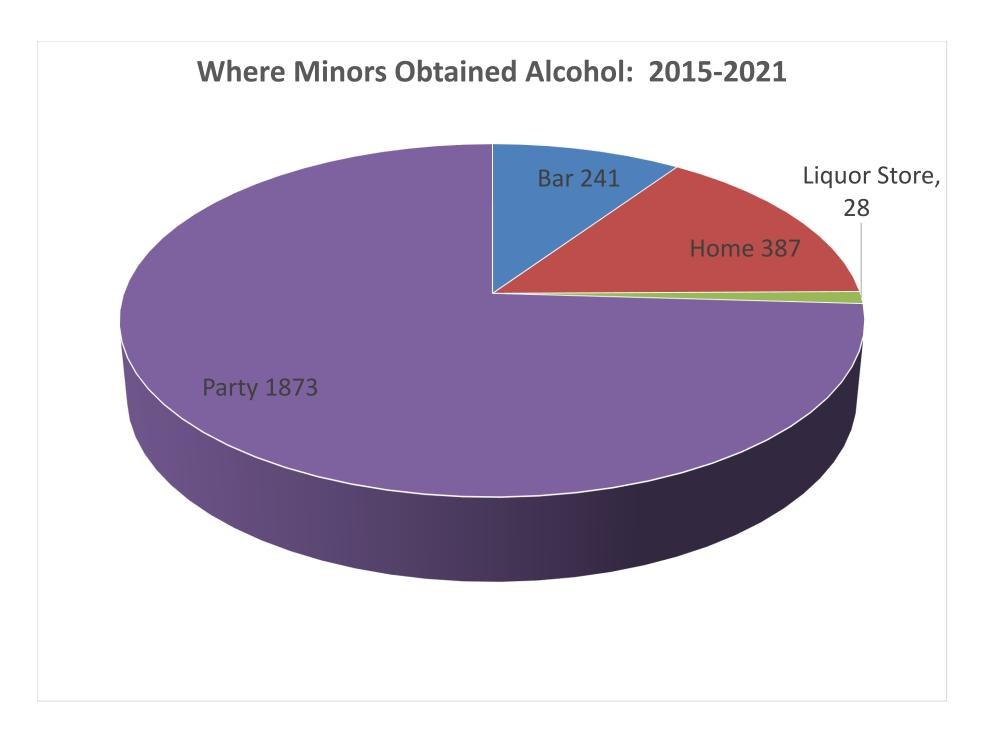












ACKNOWLEDGEMENTS

This initiative was a collaborative effort on the part of the administrators, enforcement team leaders and records personnel from all twenty-four law enforcement agencies that participated. The Initiative was successful due to the unwavering support of the administrators. The day-to-day supervision of enforcement activities by the team leaders, the daily collection and monthly tabulation/submittal of arrest data was an ambitious undertaking, and their efforts should be acknowledged as well. The collective efforts of all assigned department staff were essential to the overall success of this Initiative.

RIG	HORN	COUNTY	,
טוט	LICINI	COUNT	

Ken Blackburn – Sheriff Keri Wilske – Administration Lori Smallwood – County Clerk

CASPER

Jeff Bullard – Sergeant
Sara Nelson – Sergeant
Adam Uhrich – Officer
Andrea Husted - Officer
Diane Berg – Specialist
Amy Johnson - Specialist

Carbon County

Archie Roybal – Sheriff Shawn Kelly – Undersheriff Brian Lally - Lieutenant

CHEYENNE

David Allen - Officer Joann Young - Officer

DOUGLAS

Todd Mathews – Lieutenant Letabeth Wagers – records/Muni.

Court Clerk EVANSTON

Jon Kirby – Chief of Police Michael Vranish – Lieutenant Justin George - Sergeant

GILLETTE

Chuck Deaton – Chief of Police Brent Wasson – Deputy Chief

Kelly Alger - Lieutenant

Leah Foster - Sr. Admin. Assistant

HANNA

Ted Kranenburg - Marshal Dan Starr – Deputy Marshal

Sharon Kahl – Clerk Melisa Sikes - Clerk Hot Springs County

Jerimie Kraushaar – Sheriff Molly Coyne – Admin. Assistant

JACKSON

Russ Ruschill- Sergeant Rob Andazola, Sergeant

Cynthia Riedel KEMMERER

Michael Kahre – Chief of Police

LANDER

Garrett Millington – Sergeant Kenneth Stigers – Officer

LARAMIE

Gwen Smith - Lieutenant Ralph Lehtinen - Sergeant

LARAMIE COUNTY
Danny Glick - Sheriff
LINCOLN COUNTY

Brian Andrews – Captain James Hunting – SRO

MOORCROFT

Bill Bryant – Chief of Police

POWELL

Roy Eckerdt – Chief of Police

Matt McCaslin – Lieutenant Lisa Baker – Admin. Assistant

RAWLINS

Mike Ward - Chief of Police

Valeta Rodabaugh -

Communications Supervisor Katrina James – Admin. Assistant

ROCK SPRINGS

Dwane Pacheco – Chief of Police Matt Keslar - Commander

Elizabeth Coontz – Records

Supervisor SHERIDAN

Travis Koltiska, Chief of Police Jenifer Shassetz – Administrative

Services Manager

TETON CO.

Clayton Platt - Sergeant Todd Stanyon - Sergeant

TORRINGTON

Joel Sandlian – Sergeant Heidi Borton – Records

UINTA COUNTY

Doug Mathews – Sheriff

Frostie Egley – Admin. Assistant <u>UNIVERSITY OF WYOMING</u>

Mike Samp – Chief of Police

Chad Bade - Sergeant

EUDL Grant Manager: Lori Emmert – Wyoming Association of Sheriffs and Chiefs of Police

COVER PHOTO: University of Wyoming Police Department

PROJECT MANAGER VITA

CONTACT INFORMATION:

Ernest L. Johnson, Director of Services Johnson & Associates 1036 Durango Douglas, WY 82633

Phone: (307) 351-8614 E-mail: eljohns1@gmail.com

Website: http://www.jandaconsulting.com

RELATED EDUCATION & EXPERIENCE:

- > Twenty-four years experience as an administrator of a state agency with direct responsibility for budget development and administration, planning, organizing, directing, staffing, and program services delivery.
- Master's degree in Public Administration; over thirty-five years experience training and working with executives to achieve excellence in government, manage and implement change, increase organizational effectiveness and maximize program efficiency.
- Conducted in-depth management studies for criminal justice agencies for the states of Massachusetts and New Hampshire. These studies assessed the delivery of program services by agencies with statewide responsibilities and provided recommendations for increasing organizational efficiency and agency credibility.
- ➤ Over thirty-five years of experience in researching, writing, and administering a variety of federal and state grants. Grants involved in excess of several million dollars for a wide variety of purposes: personnel, equipment, training, research and providing services with targeted priorities.
- Extensive experience in researching, evaluating and implementing a wide variety of projects. These projects varied in scope and duration, and many required the involvement and partnership of multiple agencies and personnel throughout the state, as well as the enactment of state legislation.
 - Evaluation performed for the Substance Abuse Division WDH "Responsible Server Training Program" – October 2002
 - Managed the Wyoming First Lady's Initiative to Reduce Underage Drinking November 2004 to September 2006
 - Managed project and authored report: A Comprehensive Review of Alcohol State Statutes: Findings and Recommendations for Reducing Underage and Binge Drinking in Wyoming – 2008
 - Management Review of the Wyoming Seat Belt Coalition: Mission, Goals and Work Scope – September 2011
- Thirty years of experience in conducting a variety of feasibility studies
 - o Conducted numerous feasibility studies for the Wyoming Legislature
 - Most recent feasibility study conducted for the Town of Wright: "Should the Town of Wright create its own Police Department?" May 2004

- ➤ Inducted into the Wyoming Association of Sheriffs and Chiefs of Police Law Enforcement Officers Hall of Fame in 2011
- Conducted executive level training for the US Department of Justice/ State Department:
 - o Instructed a 40-hour training course entitled "The Office of Professional Responsibility" for the Lithuania National Police command staff 2001
 - o Instructed an 80-hour training course entitled "Sex Crimes Investigations" for Investigators and Prosecutors in Lithuania 2001
- ➤ Faculty Criminal Justice Department University of Wyoming (September 2000 to September 2012)
 - Criminal Justice Management, Concepts of Modern Policing, Ethics in the Administration of Justice, Criminal Justice Civil Liability, Politics and the Judicial Process, Criminal Courts and Processes, and Police Deviance.
- ➤ Management consultant for the Wyoming Association of Sheriffs and Chiefs of Police Projects completed or currently in progress:
 - o Evaluation of Alcohol Factors in Custodial Arrest in Wyoming May 2005
 - Statewide Public Opinion Survey: Alcohol Issues and Policies (phone survey of 4,600 residents of Wyoming – Report released November 2006
 - Evaluation of Alcohol Factors in Custodial Arrests in Wyoming 2006: Phase I (data collection), Phase II (Analysis, Findings and Strategies)
 - Evaluation of Alcohol Factors in Custodial Arrests in Wyoming 2007, 2008, 2009
 - o Alcohol and Crime in Wyoming: 2006 2008
 - o Alcohol and Crime in Wyoming: 2010 2020
 - O Wyoming Youth and Alcohol Reports: 2010-2020
 - Project Manager for the Enforcing Underage Drinking Laws Program –
 September 2007 to May 2009
 - Project Manager for WY-CIA Wyoming Communities in Action Phase I, Phase II September 2007 to May 2009
 - Project Manager for Reducing Underage Drinking and Driving October 2007 to September 2009
 - Project Coordinator for Project Safe Neighborhoods in Wyoming: A national initiative directed by the US Department of Justice aimed at reducing gun crimes and violence in this country. Initiative is currently in its sixth year of operation in Wyoming.
- Facilitator/Coordinator for the Wyoming Seat Belt Coalition December 2006 to 2014
- Administration and coordination of WYDOT-Highway Safety's Selective Traffic Enforcement Program Grants for Wyoming law enforcement agencies—December 2008 to October 2020
- ➤ Facilitator for the Wyoming Safe Communities Project FY 2012
- ➤ Facilitator/Coordinator for the Governor's Council on Impaired Driving December 2011 to October 2020