VESTIBULAR FUNCTION TESTING

Michelle Koley, MA, CCC-A September 21, 2023

SPEAKER DISCLOSURE

No Financial Relationships to Disclose

VESTIBULAR FUNCTION TESTING

AFTER considering/excludin

- A orthostatic hypotension
- ▶anemia, hypoglycemia or thyroid dysfunction
- ▶ checking for and treating BPPV
- The MOST helpful diagnostic tests in identifying (or excluding) the cause of 'dizziness'
 Videonystagmogram (VNG) the only test offered at most facilities
- VEMP (Vestibular Evoked Myogenic Potentia

Audiogram

THE VNG

ROLE OF THE VNG

- Investigate vestibular pathology
- Quantify nystagmus response
- Allow measurement of nystagmus when eyes closed (no fixation)
- Allow permanent record of eye movements
- Caloric tests allow for ear specific information
- Diagnosis of BPPV

WHAT ABNORMALITIES ARE IDENTIFIED?

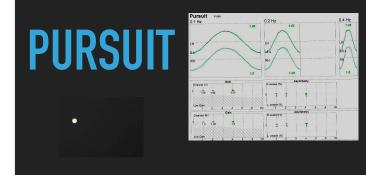
- Spontaneous nystagmus
- Positional/Positioning nystagmus
- Gaze-evoked nystagmus
- Abnormal responses to caloric stimulation
- Failure of fixation suppression
- Oculomotor disorders

VIDEONYSTAGMOGRAM	RECORDING EYE MOVEMENTS
	Right-beat nystagmus Left-beat nystagmus Up-beat nystagmus Down-beat nystagmus

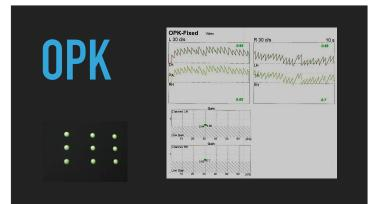
VNG SUBTESTS

- Positional Testing -7 positions
- Oculomotor Testing
 - Pursuit
 - Saccades
 - Optokinetic Nystagmus
- Caloric Testing

Placing Patient into Placing Patient into Die Hallipike Rosition Bitring Die Hallipike Rosition Die Hallipike Rosition







(AIR) CALORIC TESTING



AIR CALORIC – COWS



ROTARY CHAIR TESTING

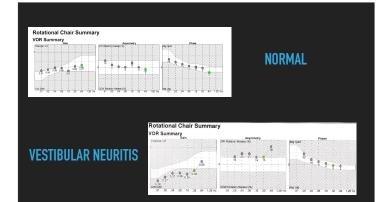
ROLE OF ROTARY CHAIR EVALUATION

- Evaluate VOR at frequencies more similar to daily activities- assessing high freq VOR
- Verify bilateral weakness found in caloric testing, including ice calorics
- Determine level of central compensation for a vestibular hypofunction
- Testing VOR in patients that caloric testing is not possible/accurate (atypical anatomy, recent middle ear surgery, pediatric population, etc)



ROTARY CHAIR TESTING





VEMP **VESTIBULAR EVOKED MYOGENIC POTENTIAL**


CLINICAL UTILITY OF CERVICAL TEMP TESTING

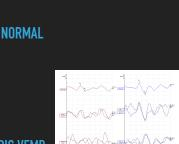


C VEMP PATHWAY OF EXCITATION

- > Impulse travels down inferior vestibular nerve and reaches the vestibular nucleus
- Impulses then sent to SCM via the medial vestibulospinal tract

CERVICAL VEMP






anh.

CERVICAL VEMP

A3 L97 5

SCD- REDUCED THRESHOLD





ASYMMETRIC VEMP