Access to Caregiving is a Growing Concern

By 2030, California will be facing a **shortage** of as many as **3.2 million** care providers.

Source: CA Master Plan for Aging, 2021

In SBC, an estimated **99,000 people**, or **29%** of the adult population are **unpaid family caregivers**; nearly 1 in 4 family caregivers are seniors taking care of other seniors.



re providers.

The number of

Alzheimer's patients

over the age of 55

who will need care is

expected to grow by

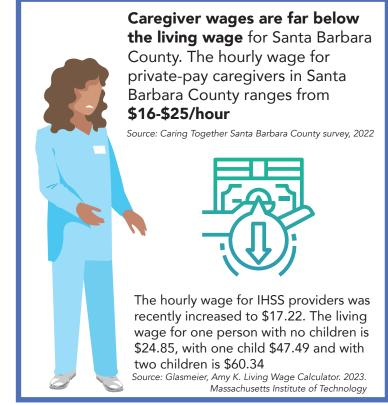
97% in Santa Barbara

County by 2040



Source: Alzheimer's Disease and Related Dementias Facts and Figures in California: Current Status and Future Projections, (2021)

Caregivers in Santa Barbara County In 2018, 73% of care providers identified as people of color Numbers in Percent 2 Other/Mixed Race Black 4 Latino, US born 22 Latino, immigrant 34 Note: Universe includes employed individuals ages 25 to 64. Data represent a 2014 through 2018 average. Source: Central Coast Regional Equity Study, December 2021.






Every day until 2030, **10,000** Baby Boomers will turn **65.**



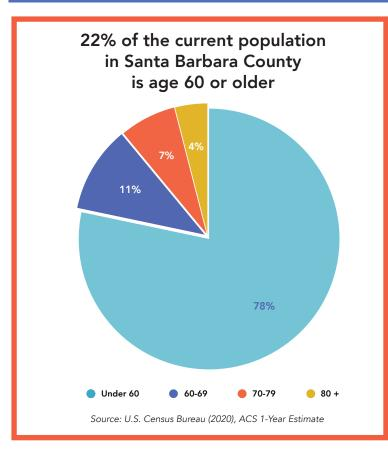
Source: U.S. Department of Health & Human Services

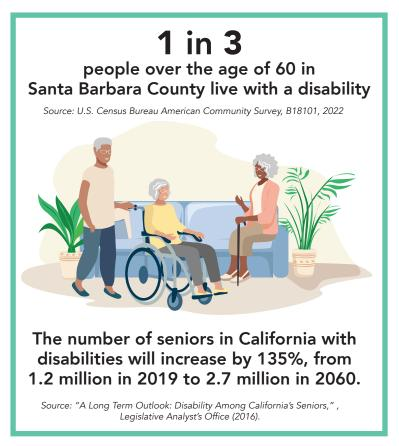


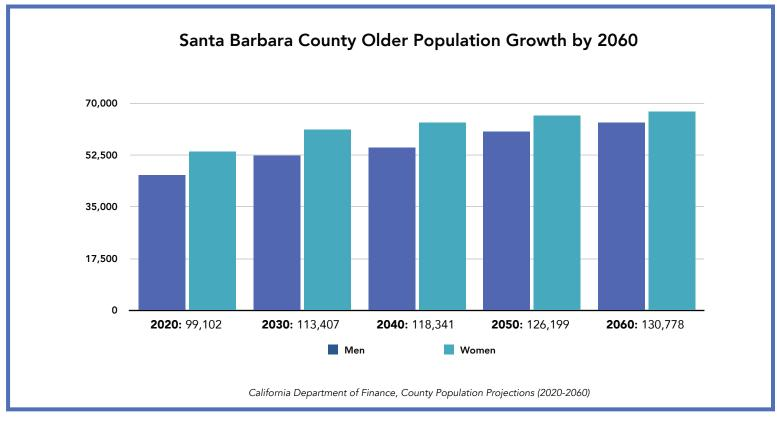
Californians age 65 or over have a 1 in 5 chance of developing some type of dementia.



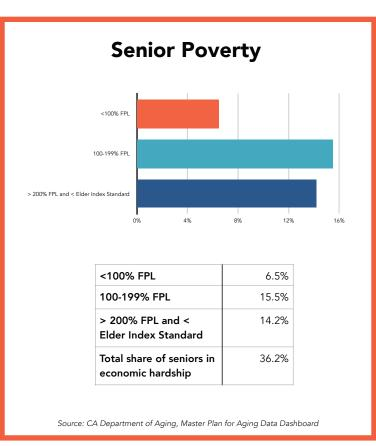
Santa Barbara County's Population is Aging and Changing

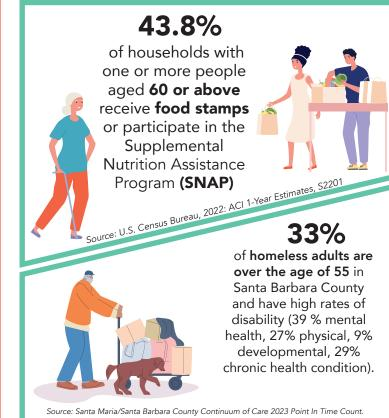






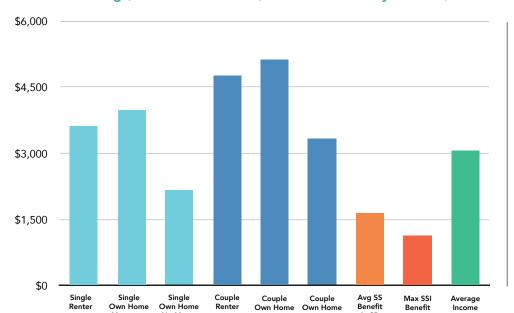
Challenges to Affording Aging in Santa Barbara County





Social Security Covers Less Than Half of the Cost of Living in Santa Barbara County

Cost of Living (UMass Elder Index) vs. Social Security and SSI, 2021



Cost of Living Monthly for a 65+ senior in good health

Single Renter	\$3,626
Single Homeowner, with mortgage	\$3,992
Single Homeowner, no mortgage	\$2,174
Couple, Renter	\$4,771
Couple, Homeowner, with mortgage	\$5,137
Couple, Homeowner, no mortgage	\$3,319
Average Social Security Benefit	\$1,659
Maximum SSI Benefit	\$1,134
Average Income	\$3,067

Source: Umass Boston 2022 Elder Index and Social Security Office of Retirement & Disability Policy OASDI Beneficiaries by State & County (2021)