
Statewide Trends and Community Statistics

2023

Wyoming Youth and Alcohol



Wyoming Association of Sheriffs and Chiefs of Police

Wyoming Association of Sheriffs and Chiefs of Police

Wyoming Youth and Alcohol - 2023: Enforcing Underage Drinking Laws Grant Program

Big Horn County, Carbon County, Casper, Cheyenne, Douglas, Gillette, Hot Springs County, Jackson, Lander, Laramie, Lincoln County, Moorcroft, Powell, Rawlins, Rock Springs, Sheridan, Torrington, Uinta County, and the University of Wyoming

April 2024

This project was accomplished with grant funding provided by the Wyoming Department of Health – Mental Health and Substance Abuse Services Division (Strategic Prevention Framework Partnerships for Success program grant).

The Wyoming Association of Sheriffs and Chiefs of Police managed the program grant and collected the data contained in this report. Johnson and Associates developed the master database, assembled, and analyzed the data. The report was authored by Ernest L. Johnson, Director of Services.

TABLE OF CONTENTS

PREF.	ACE/INTRODUCTION	• • • • • • • • • • • • • • • • • • • •		2 - 3
COLL	ECTIVE COMMUNITY DATA – SUMM	ARY		4
COLL	ECTIVE COMMUNITY DATA - GRAPH	IS/CHAR	TS	5 - 14
STAT	EWIDE TRENDS ANALYSIS – GRAPHS	S		15 - 23
INDIV	/IDUAL COMMUNITY DATA			24 - 62
PART	CICIPATING COMMUNITIES/COUNTIES	S		
0	Big Horn County	0	Lincoln County	
0	Carbon County	0	Moorcroft	
0	Casper	0	Powell	
0	Cheyenne	0	Rawlins	
0	Douglas	0	Rock Springs	
0	Gillette	0	Sheridan	
0	Hot Springs County	0	Torrington	
0	Jackson	0	Uinta County	
0	Lander	0	University of Wyoming	
0	Laramie			
ACKN	NOWLEDGEMENTS			63
PROJ	ECT MANAGER VITA			64 - 65

PREFACE

The COVID-19 pandemic that struck this country in 2020 and the subsequent Delta and Omicron variants in 2021 and 2022 brought about extraordinary changes to everyday life. Four years afterwards, it appears that we have now entered the endemic phase of this virus outbreak – meaning that COCID 19 may never disappear and that it may be with us forever. This virus has altered how we live our lives, and it may continue to do so in the future. Adjusting to the "new normal" requires the creation of a new baseline for comparing and analyzing youth and alcohol arrest data in Wyoming. Except for 2022, Wyoming has experienced a steady decline of underage and juvenile offenses involving alcohol since 2015. Please refer to the Nine-Year Trends Analysis on page 15 for more detailed information.

INTRODUCTION

Underage and binge drinking have become serious public health and safety concerns in every community in Wyoming - as they have throughout the rest of the country. Youth are beginning to drink at an earlier age, and they are drinking greater quantities than ever before. The increasing risk to Wyoming youth and communities prompted the Wyoming Association of Sheriffs and Chiefs of Police to begin collecting youth and alcohol-related data to develop more effective long-term strategies for law enforcement agencies and underage drinking prevention coalitions in Wyoming.

This data collection effort has been funded primarily with the use of federal grant funds provided by the Wyoming Department of Health. The grant funds received from the Wyoming Department of Health originally came from the United States Department of Justice - Office of Juvenile Justice and Delinquency Prevention as part of an existing national grant program entitled Enforcing Underage Drinking Laws. These federal grant funds were provided to the state of Wyoming since 1998 and were administered by the Wyoming Department of Health – Mental Health and Substance Abuse

Services Division. The OJJDP EUDL funding came to an end during 2013. The Wyoming Department of Health now provides grant funding to continue EUDL activities through a Substance Abuse and Mental Health Services Administration (SAMHSA) program entitled Strategic Prevention Framework Partnerships for Success.

Unlike other national prevention grant programs, these funds are specifically intended to be used for law enforcement initiatives which focus on effective enforcement of underage drinking laws. Due to the law enforcement focus of these federal grant funds, the Division began contracting with the Wyoming Association of Sheriffs and Chiefs of Police in 2006 to administer the grant process and to direct the efforts of the law enforcement agencies that apply for grant funding.

In 2007, the Association began to take a more strategic approach in the administration of these federal grant funds by implementing a statewide initiative that would involve multiple law enforcement agencies in a more directed manner. The Wyoming Communities in Action initiative was designed to recruit and involve more law enforcement agencies in efforts to

reduce underage drinking in their communities. The initiative was also intended to be how more effective strategies could be devised, implemented, and evaluated – strategies which could then be shared, replicated, and used by other agencies in the state.

An integral phase of this initiative involved devising a data collection process that would provide more complete, detailed information relative to incidents in which law enforcement encounters youth who are in possession of, or who have been drinking alcohol.

The process of identifying and selecting the data fields which would be useful for strategy development and evaluation purposes was a critical first step. Demographic information, location of law enforcement contact, time of day, arrests versus citations, blood alcohol concentration levels and determining the source of the alcohol were all selected and included in the data collection process employed by all participating agencies.

The data is collected daily, then tabulated and uploaded monthly to an online project management site. This information is then added to a master database and monthly reports are created for every grant agency — as well as included in an aggregated year-end report for all communities.

This report is comprised of data collected by nineteen law enforcement agencies in Wyoming that participated in the grant-funded program during the calendar year 2023. Five counties, thirteen municipalities and the University of Wyoming now have a baseline of data relative to youth involvement with alcohol which can be used to assess and compare enforcement efforts and underage drinking prevention initiatives.

The data in this report represents ALL contacts by law enforcement with youth involving alcohol – not just contacts with youth during grant funded enforcement activities.

- This report is divided into three sections. The first section entitled <u>COLLECTIVE</u> <u>COMMUNITY DATA</u> provides aggregated alcohol-related statistics involving youth which was submitted by the nineteen agencies that participated in 2023.
- ➤ The second section entitled <u>TRENDS</u> ANALYSIS: 2015 2023 provides a nine-year analysis of the fourteen agencies that submitted data for each of those nine years.
- The third section entitled INDIVIDUAL COMMUNITY DATA provides statistics for the following nineteen agencies that participated in 2023: Big Horn County, Carbon County, Casper, Cheyenne, Douglas, Gillette, Hot Springs County, Jackson, Lander, Laramie, Lincoln County, Moorcroft, Powell, Rawlins, Rock Springs, Sheridan, Torrington, Uinta County, and the University of Wyoming.

COLLECTIVE COMMUNITY DATA

Although this report presents data from only nineteen law enforcement agencies in the state, these communities comprise more than half of the state's population. The community statistics, when aggregated, provides detailed information relative to Wyoming incidents in which law enforcement officers encountered youth who were in possession of, or who had been drinking alcohol.

The data in this report was collected during a twelve-month period (January 1, 2023, through December 31, 2023).

The statistics contained in this report provide a better understanding of alcohol use by youth in Wyoming than has been available before. Specific data regarding age, gender, time of day, charges, whether arrested or cited and released, location of offense and where the minor obtained alcohol is in this section of the report - information useful for prevention efforts, manpower deployment and strategy development.

An assortment of charts and graphs of aggregated data collected in the nineteen communities are included in this report. Highlighted below are some significant, useful statistics:

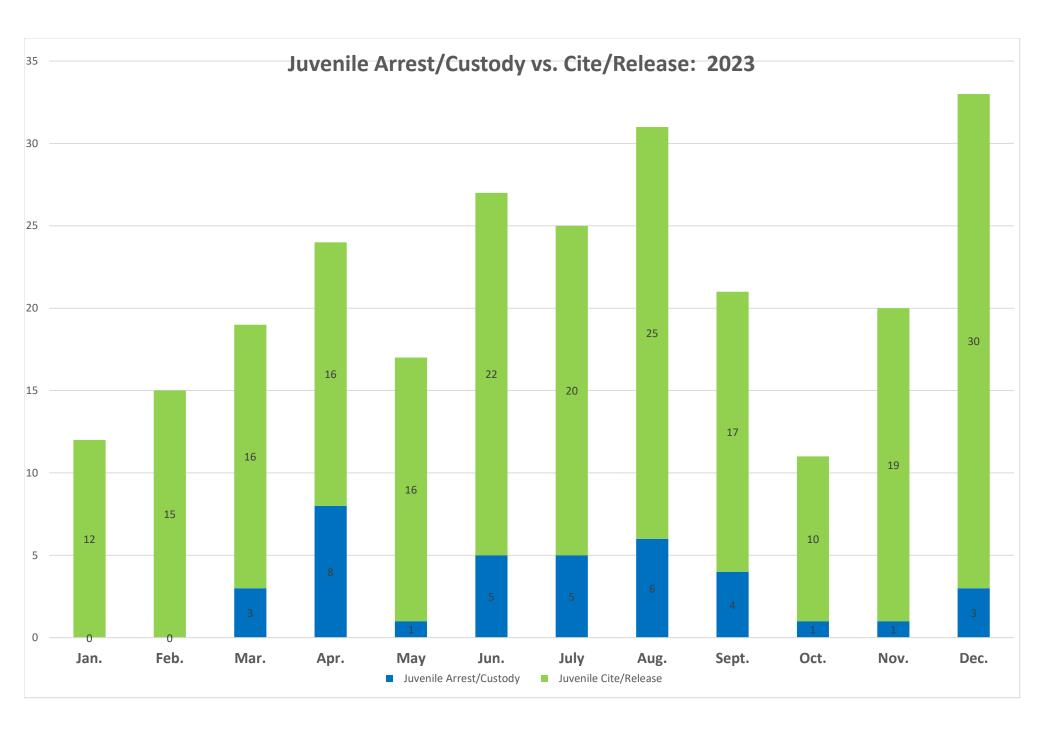
- > 831 underage youth were arrested or cited for involvement with alcohol.
- ➤ 14 adults over the age of 21 (male and female) were arrested during alcohol-involved incidents where underage drinkers were arrested.
- > 37 juveniles were arrested and taken into custody 218 were cited and released.
- ➤ Males ages 18-20 accounted for the most arrests/citations 398 (48%).
- Females ages 18-20 were second in arrests and citations 178 (21%).
- ➤ Males ages 15-17 were third in arrests/citations 130 (16%).
- Females ages 15-17 were fourth in arrests/citations 87 (10%).
- 21 males ages 14 and under were cited or arrested.
- > 17 females ages 14 and under were cited or arrested.
- Average BAC: PBT 0.053
- ➤ Law enforcement arrests involving youth and alcohol occurred more often between 10PM and 2AM 378 (45%).
- ➤ 152 of the 845 total arrests occurred between 10PM and midnight, 226 occurred between midnight and 2AM, and 126 occurred between 2AM and 4AM.
- ➤ Minor in Possession was the most frequent charge 616 of the total 845 underage arrests.
- There were numerous incidences of accompanying charges for interference, possession of controlled substance, assault, resisting arrest, disturbance.
- > 58 underage youth were arrested for DUI (15 were juveniles 17 and under).
- ➤ Private Residences were most often involved 244 (29% of the time).
- ➤ Minors reported they obtained alcohol from Party (74%) or Home/Bar (15%-10%)

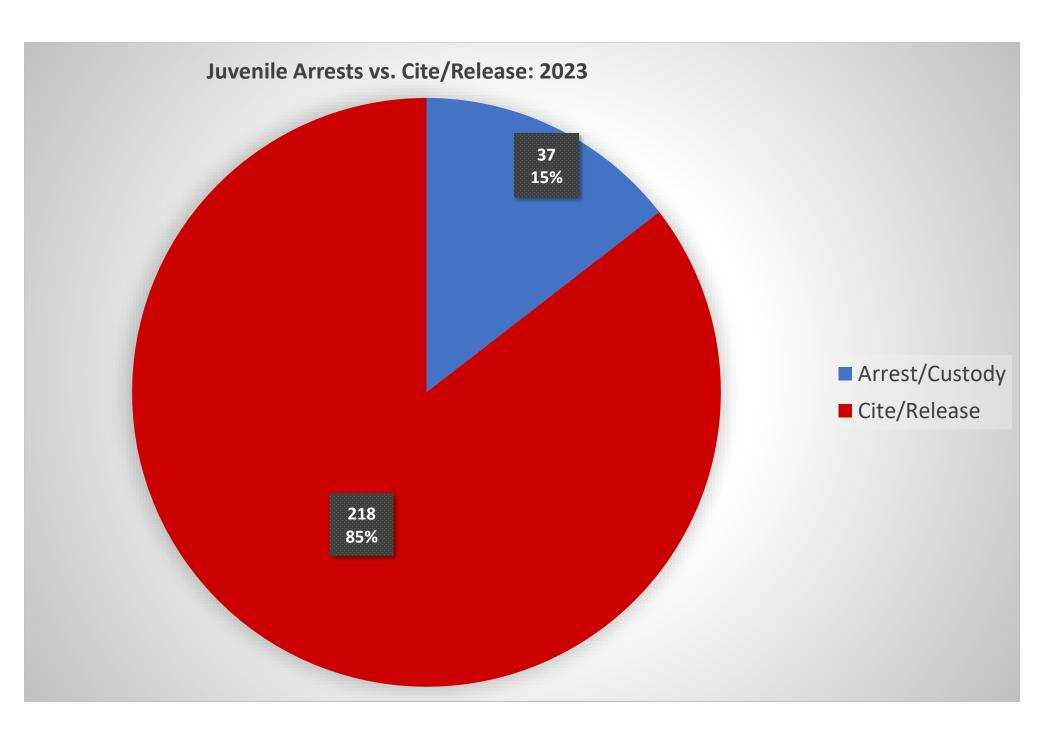
January-December 2023

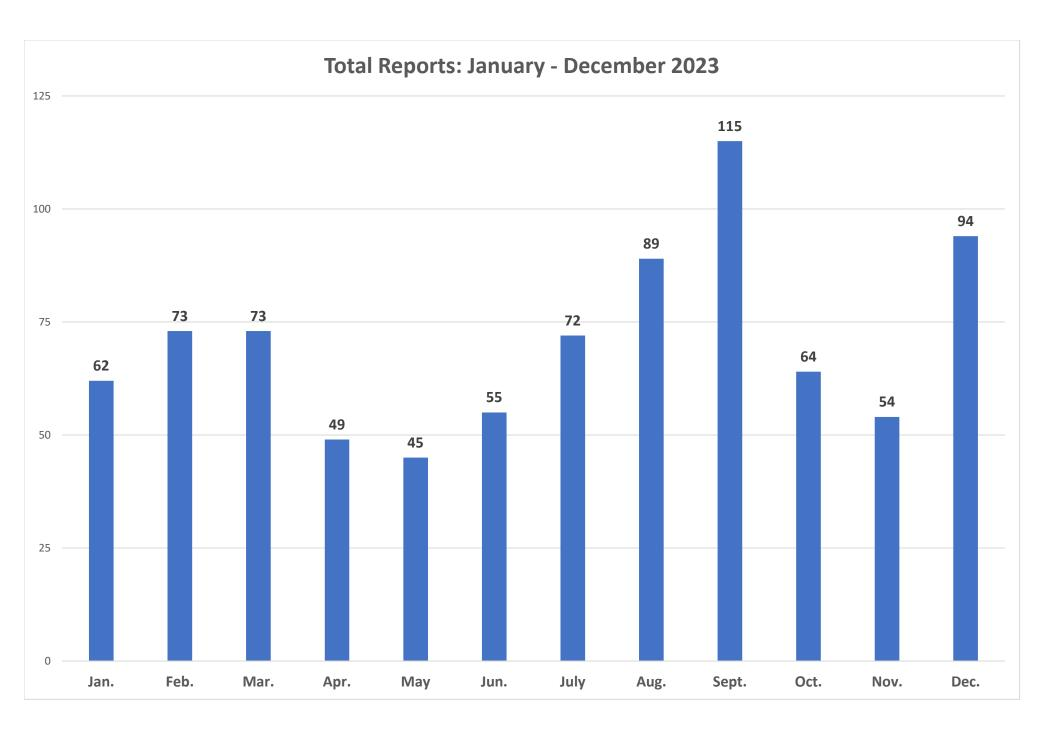
-													Totals
	Jan.	Feb.	Mar.	Apr.	May	Jun.	July	Aug.	Sept.	Oct.	Nov.	Dec.	& Ave.
Total Arrests	62	73	73	49	45	55	72	89	115	64	54	94	845
Over 21	0	0	3	0	1	1	0	0	0	3	5	1	14
18-20	50	58	51	25	27	27	47	58	94	50	29	60	576
15-17	9	11	12	23	17	18	23	27	20	9	17	31	217
14 and Under	3	4	7	1	0	9	2	4	1	2	3	2	38
Age Unknown	0	0	0	0	0	0	0	0	0	0	0	0	0
Total Cite/Release	53	63	56	33	31	41	53	71	93	50	48	79	671
Juvenile Cite/Release	12	15	16	16	16	22	20	25	17	10	19	30	218
Total Arrest/Custody	9	10	17	16	14	14	19	18	22	14	6	15	174
Juvenile Arrest/Custody	0	0	3	8	1	5	5	6	4	1	1	3	37
Day of Week													
Monday	0	3	1	6	4	3	11	7	6	6	1	8	56
Tuesday	10	6	9	2	3	7	4	3	9	6	3	9	71
Wednesday	5	3	6	4	9	5	9	9	3	2	12	19	86
Thursday	2	7	7	4	4	10	3	9	9	4	5	4	68
Friday	5	7	8	6	10	9	10	17	31	8	9	9	129
Saturday	19	34	28	11	8	8	12	25	46	28	14	18	251
Sunday	21	13	14	16	7	13	23	19	11	10	10	27	184
Time													
10am-4pm	5	10	15	3	1	5	1	2	15	6	16	4	83
4pm-10pm	8	11	18	9	18	9	9	20	26	22	11	23	184
10pm-12am	16	18	11	6	4	14	17	21	13	8	3	21	152
12am-2am	12	13	12	10	8	16	23	21	41	16	21	33	226
2am-4am	11	17	13	16	11	6	12	18	7	7	0	8	126
4am-10am	10	4	4	5	3	5	10	7	13	5	3	5	74
Age and Gender													
Female 14 and under	1	3	2	0	0	4	1	3	0	0	2	1	17
Female 15-17	4	6	5	9	7	5	8	5	8	4	6	20	87
Female 18-20	24	25	14	7	5	7	16	16	27	9	13	15	178
Female over 21	0	0	1	0	1	0	0	0	0	3	2	0	7
Female no age	0	0	0	0	0	0	0	0	0	0	0	0	0
Male 14 and under	2	1	5	1	0	5	1	1	1	2	1	1	21
Male 15-17	5	5	7	14	10	13	15	22	12	5	11	11	130
Male 18-20	26	33	37	18	22	20	31	42	67	41	16	45	398
Male over 21	0	0	2	0	0	1	0	0	0	0	3	1	7
Male no age	0	0	0	0	0	0	0	0	0	0	0	0	0
MIP	39	39	59	35	30	48	54	50	99	52	44	67	616
17 and Under	8	12	15	21	8	26	18	13	18	10	19	28	196
18-20	31	27	44	14	22	22	36	37	81	42	25	39	420
14 and Under	2	1	5	1	0	9	2	1	1	1	3	2	28
15-17	6	11	10	20	8	17	16	12	17	9	16	26	168
DUI	4	4	6	3	4	4	8	11	1	1	4	8	58
17 and Under	0	0	1	1	1	1	1	7	0	0	2	1	15
18-20	4	4	5	2	3	3	7	4	1	1	2	7	43
21 and Over	0	0	0	0	0	0	0	0	0	0	0	0	0
Open Container	2	0	0	3	1	3	1	3	3	0	4	0	20
Youthful Offender	19	18	4	3	12	2	14	28	12	3	1	25	141
Public Intoxication	0	0	0	3	1	2	1	1	5	1	1	0	15
17 and Under	0	0	0	0	0	0	0	0	1	0	0	0	1
18-20	0	0	0	3	1	2	1	1	4	1	1	0	14
21 and Over	0	0	0	0	0	0	0	0	0	0	0	0	0
14 and Under	0	0	0	0	0	0	0	0	0	0	0	0	0
15-17	0	0	0	0	0	0	0	0	1	0	0	0	1
Minor in Establishment	3	7	0	3	1	4	4	1	0	3	3	1	30
Furnish to Minor	1	0	4	0	1	3	0	0	0	2	5	2	18
Sell to Minor	0	0	0	0	1	0	0	0	0	3	0	0	4
False ID	8	8	5	2	4	2	2	6	10	2	1	3	53
raise ID	٥	ð			4			0	10		1	3	55

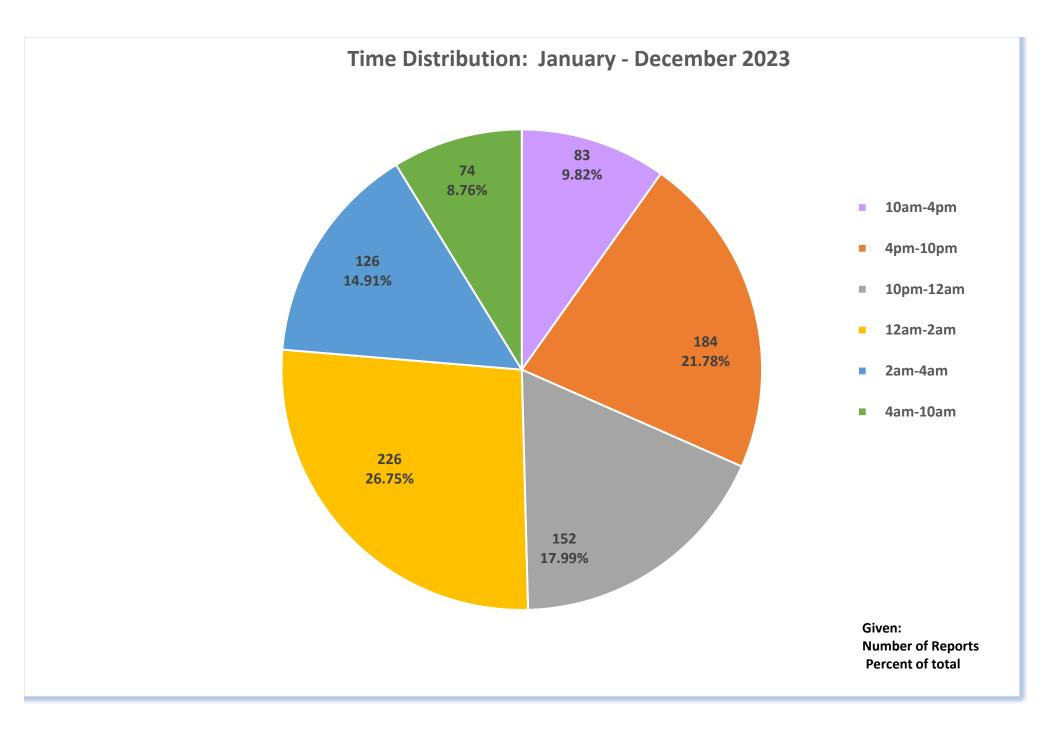
January-December 2023

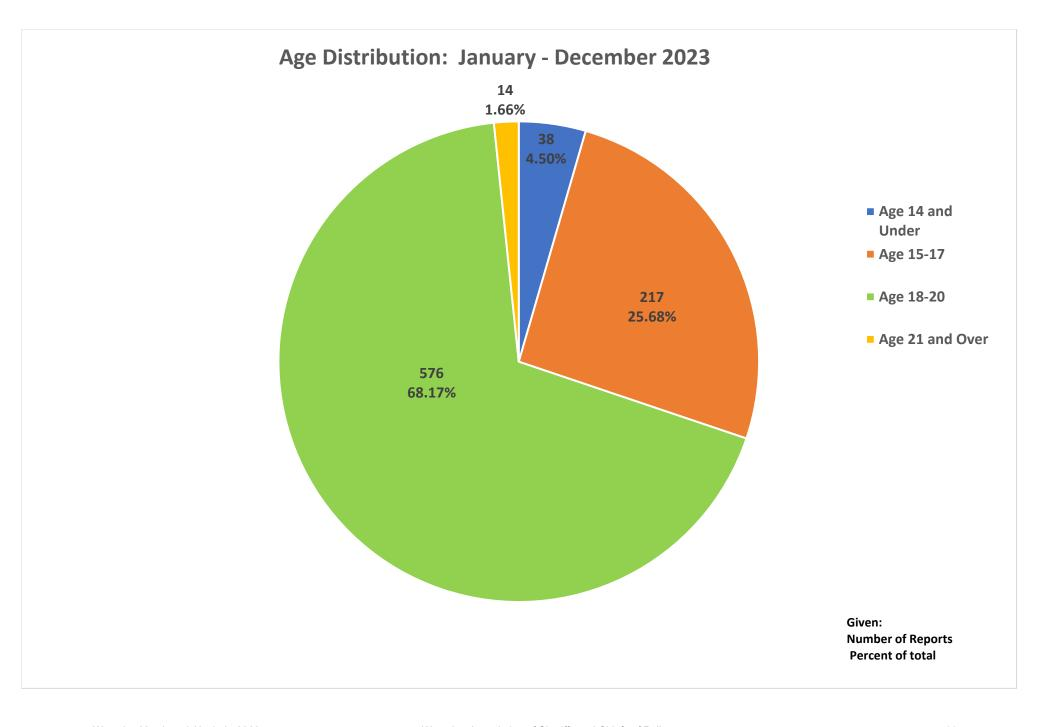
	Jan.	Feb.	Mar.	Apr.	May	Jun.	July	Aug.	Sept.	Oct.	Nov.	Dec.	Totals & Ave.
BAC				, i			,						
PBT	0.039	0.072	0.040	0.044	0.037	0.063	0.060	0.072	0.064	0.042	0.050	0.059	0.053
Intoximeter	0.001	0	0	0	0.023	0.019	0	0.000	0.009	0.000	0	0.007	0.012
Refused	4	4	12	4	1	0	2	7	32	19	9	5	99
Accident Related	0	0	0	0	0	0	0	0	0	0	0	0	0
Location of Offense													
Bar	4	12	2	3	3	3	5	0	1	2	5	3	43
Other	1	8	7	3	2	5	6	12	32	13	5	12	106
Park	0	0	1	0	0	3	0	0	1	0	0	6	11
Parking Lot	0	3	3	0	4	0	2	2	2	1	1	3	21
Residence	23	27	19	17	13	12	15	25	26	19	13	35	244
Restaurant	1	0	0	0	1	0	0	0	8	2	4	3	19
School	11	4	9	4	1	2	0	1	7	6	9	3	57
Street	6	6	16	9	19	13	14	22	16	14	11	20	166
Vehicle	8	3	5	2	2	9	16	15	7	3	2	5	77
Where Minor Obt. Alc.													
Bar	5	0	1	3	5	0	3	2	2	0	0	1	22
Home	3	0	2	0	1	1	0	6	1	2	12	6	34
Liquor Store	1	0	0	0	0	0	0	0	0	0	1	0	2
Party	1	7	12	15	3	3	1	14	54	23	8	25	166
Other Crimes Charged													
Felony	1	0	0	0	1	1	2	0	0	0	0	1	6
Misdemeanor	0	8	6	6	4	6	6	11	7	2	2	11	69
Assault	0	0	1	1	0	0	0	0	2	0	0	1	5
Resisting Arrest	0	0	1	2	1	1	0	0	0	1	0	0	6
Interference	1	1	3	0	1	3	5	0	6	0	0	1	21
Disturbance	0	0	0	0	0	0	0	1	0	1	0	1	3
Curfew	0	0	0	2	0	3	0	4	1	0	3	0	13
Possession of Controlled Substance	2	1	0	2	3	2	0	3	3	1	0	4	21

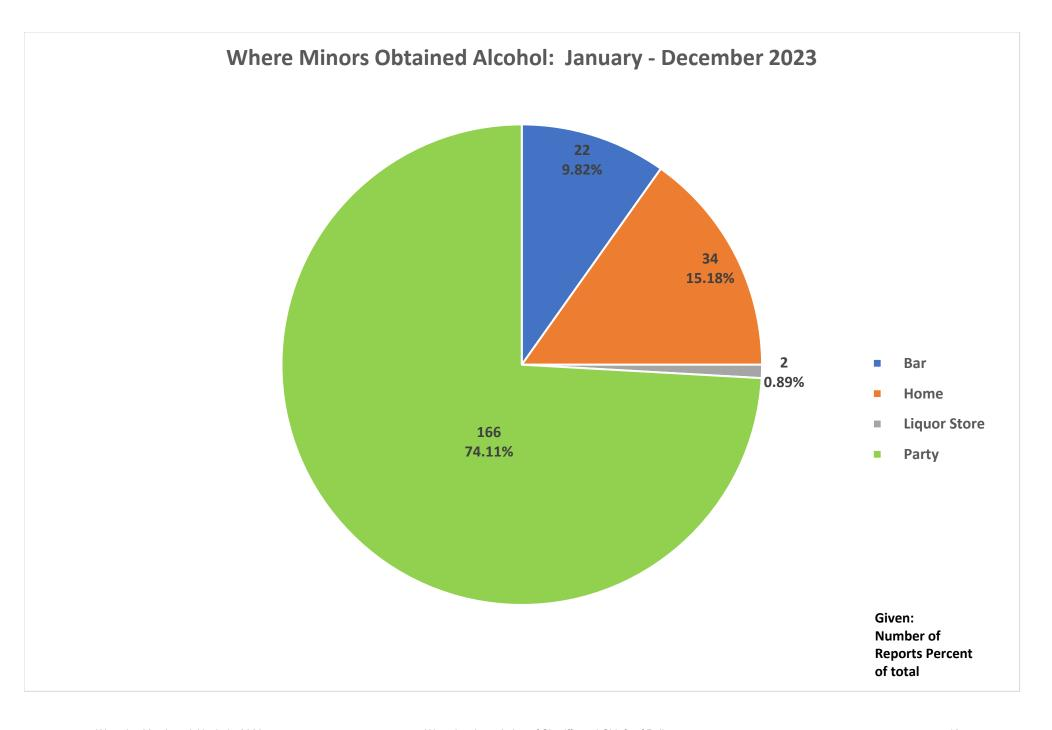


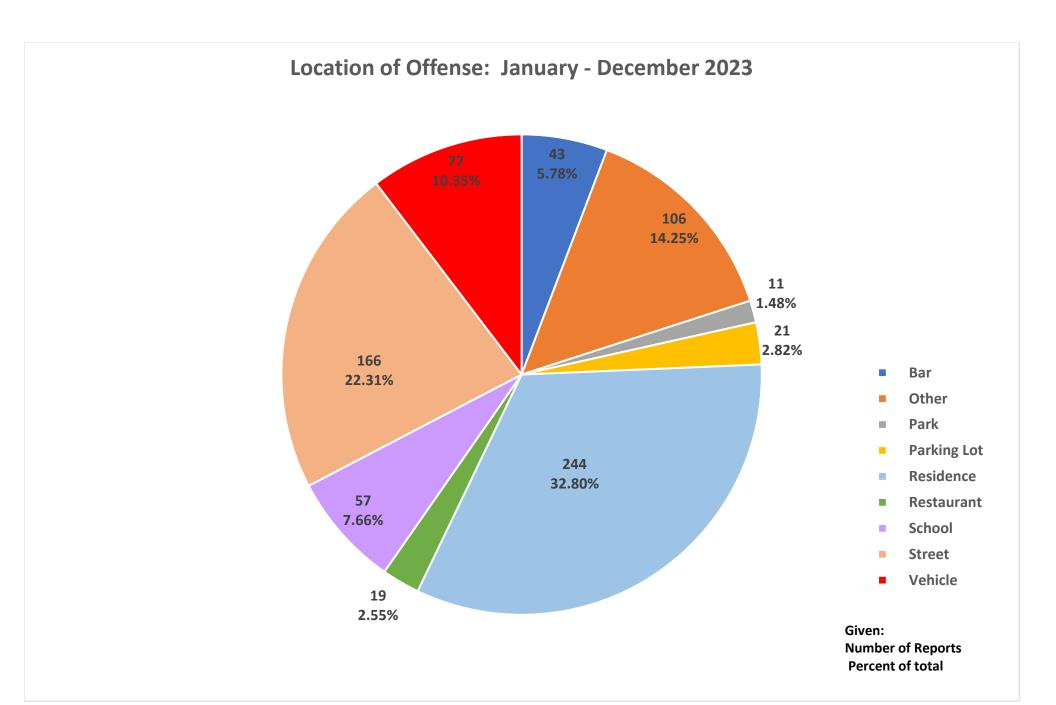


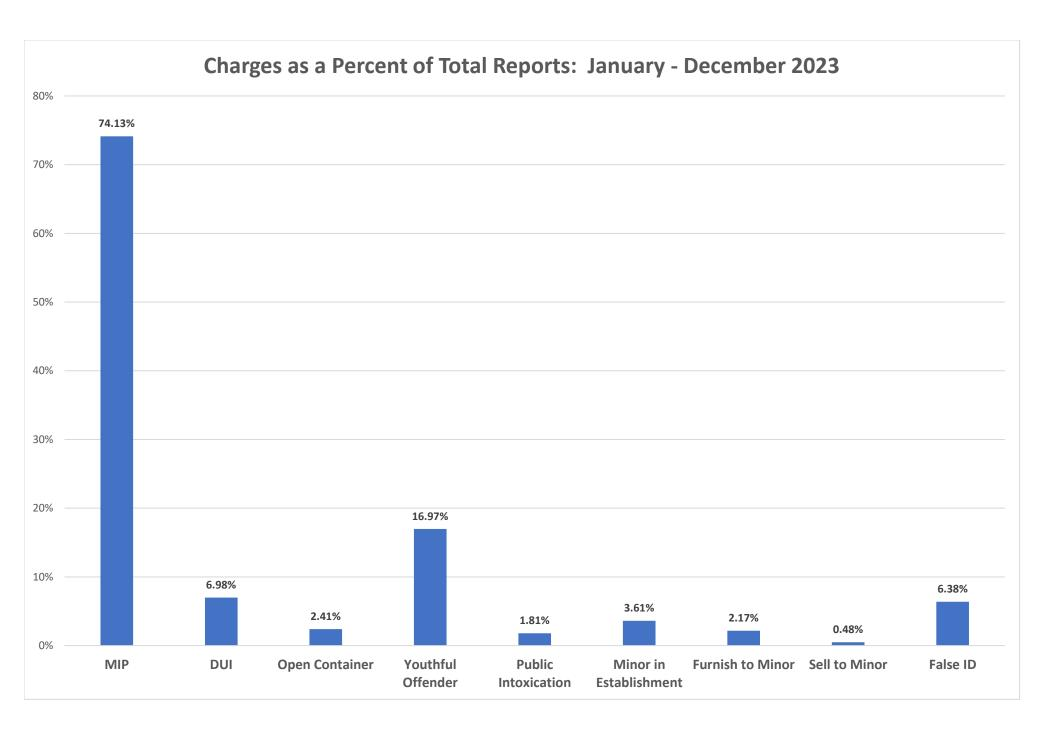












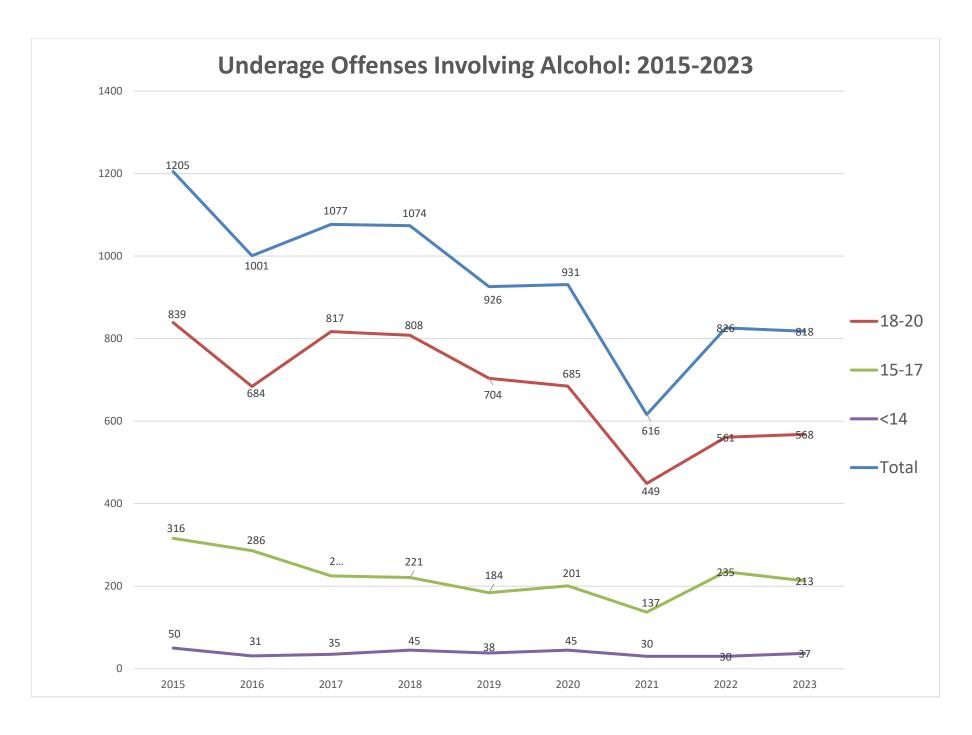
NINE-YEAR TRENDS ANALYSIS

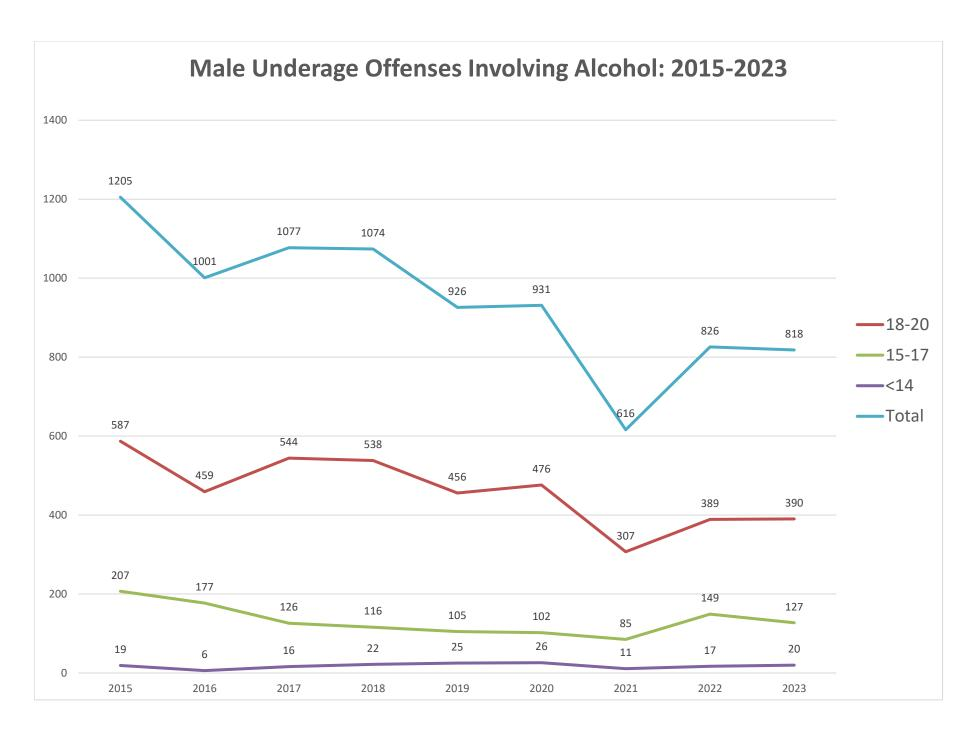
The statistics contained in this section represent data collected from fourteen law enforcement agencies that participated in this data-collection effort in each of the last eight years, 2015 – 2023. The fourteen agencies included in this analysis are: Casper, Cheyenne, Douglas, Gillette, Jackson, Lander, Laramie, Lincoln County, Powell, Rawlins, Rock Springs, Sheridan, Torrington, and the University of Wyoming.

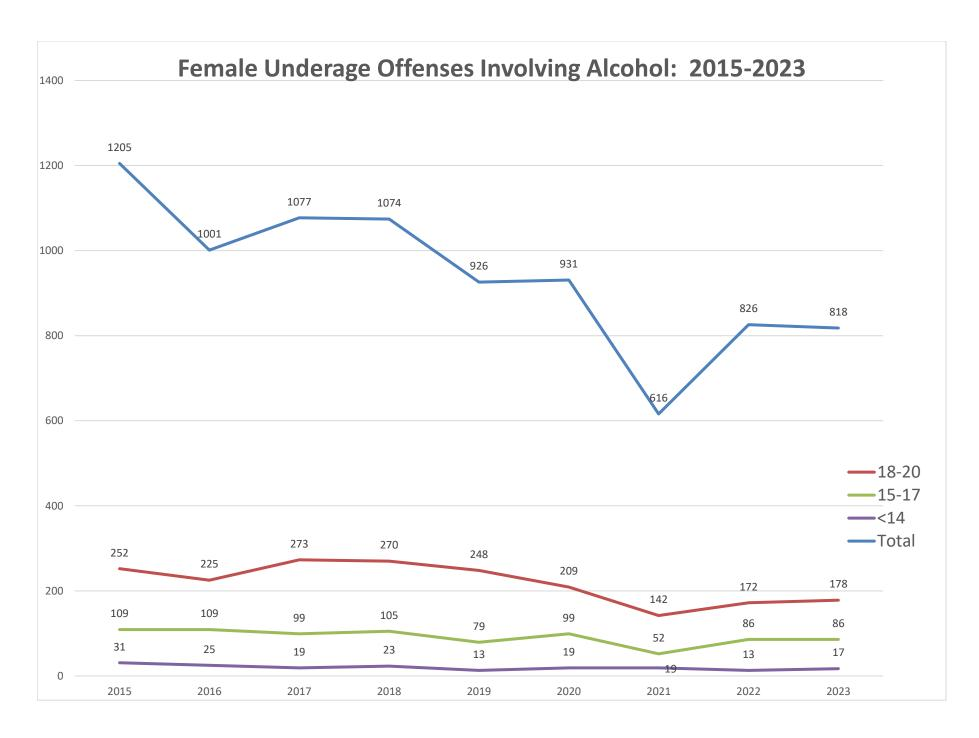
Enough data has been collected by these thirteen community police departments and one county sheriff's office during the last nine years which can now be analyzed for identifying trends relative to youth's involvement with alcohol in Wyoming. The analysis of the data selected should prove useful for prevention efforts, manpower deployment and strategy development. Charts and Graphs that provide a visual perspective of current trends are included in this section of the report.

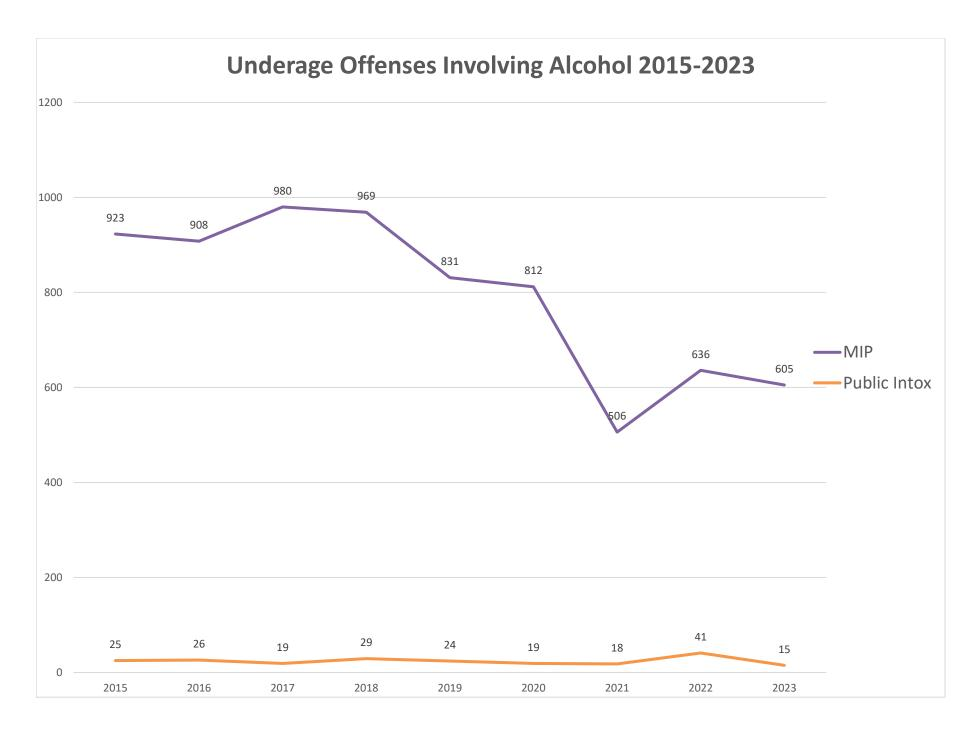
A REVIEW OF THE STATISTICS FOR THE LAST EIGHT YEARS REVEAL THE FOLLOWING TRENDS:

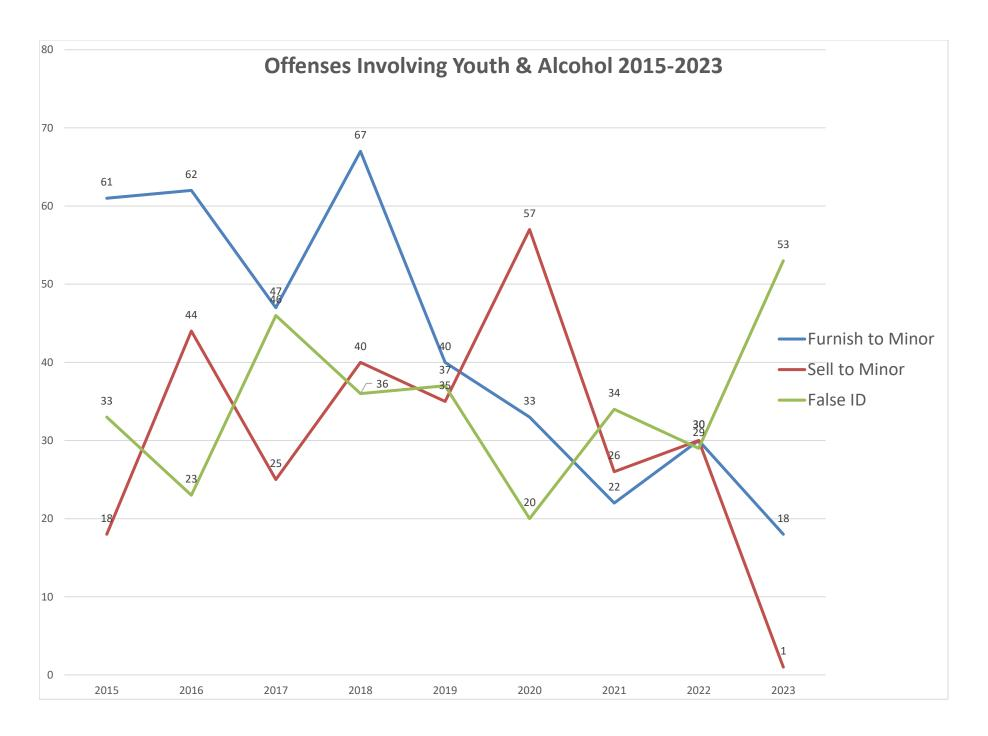
- ➤ Overall, underage offenses involving alcohol in Wyoming have decreased during the last nine years from 1,205 in 2015 to 831 in 2023.
- ➤ Overall, juvenile offenses involving alcohol in Wyoming have decreased during the last nine years from 366 in 2015 to 257 in 2023.
- Males and females between the ages of 18 to 20 continue to be the age group that accounts for the greatest number of underage arrests (an average of 461 male arrests and 219 female arrests each year).
- ➤ Males and females between the ages of 18 to 20 each showed a decrease in the number of arrests during the last nine years (Males 587 in 2015 to 390 in 2023) (Females 252 in 2015 to 178 in 2023).
- Arrests for Minor in Possession account for the largest number of reported arrests an average of 796 for 2015 through 2023. There were 605 arrests for MIP in 2023.
- ➤ The number of arrests for Public Intoxication for underage youth average 24 per year.
- ➤ Juveniles who are taken into custody account for a relatively small number of arrests compared to the number of juveniles who are cited and released by law enforcement 8%.
- ➤ 12am to 2am continues to be the time of day when the largest number of underage youths are arrested for alcohol involvement with a significant number being arrested from 10pm to 12am.
- Youth obtain alcohol from a party or home more often than any other source (average: 74.6% party, 14.8% home).

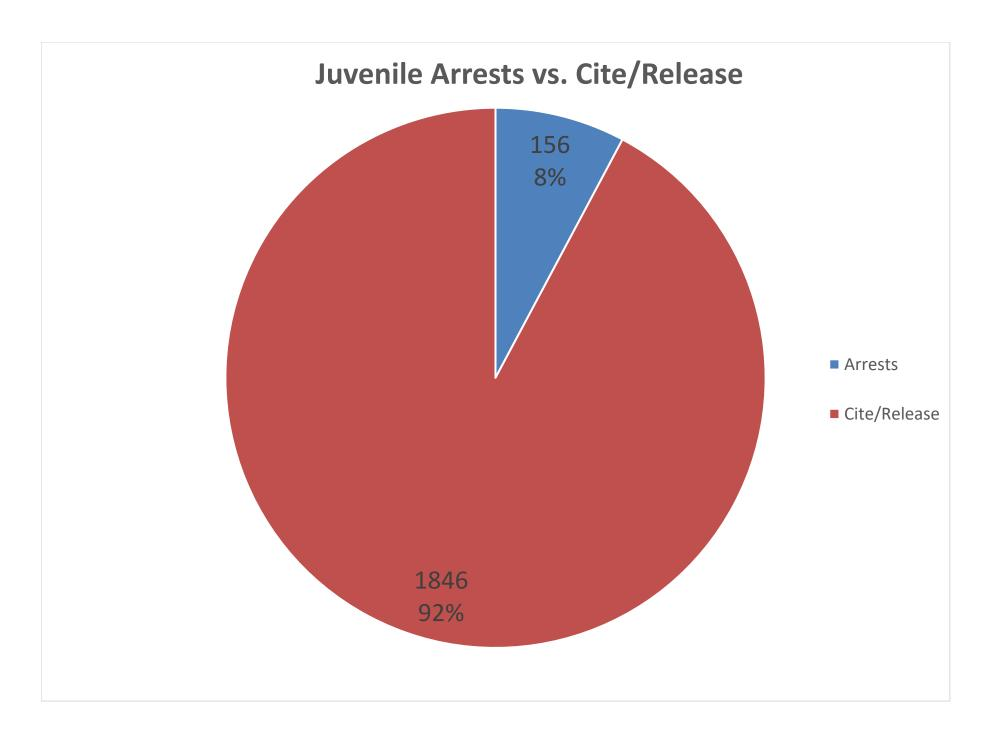


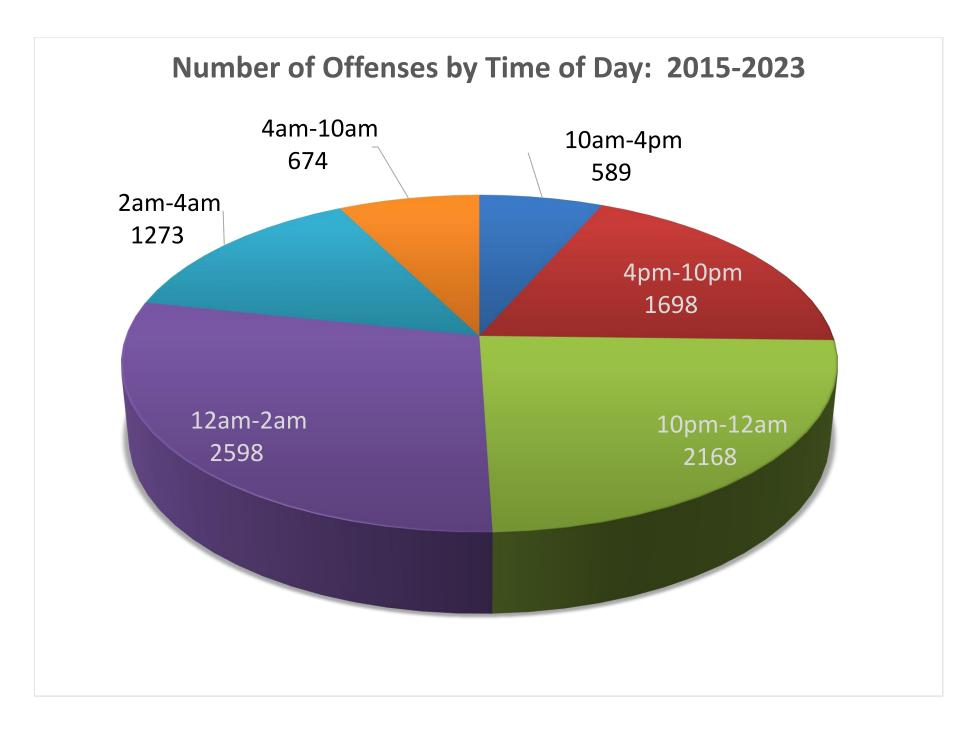


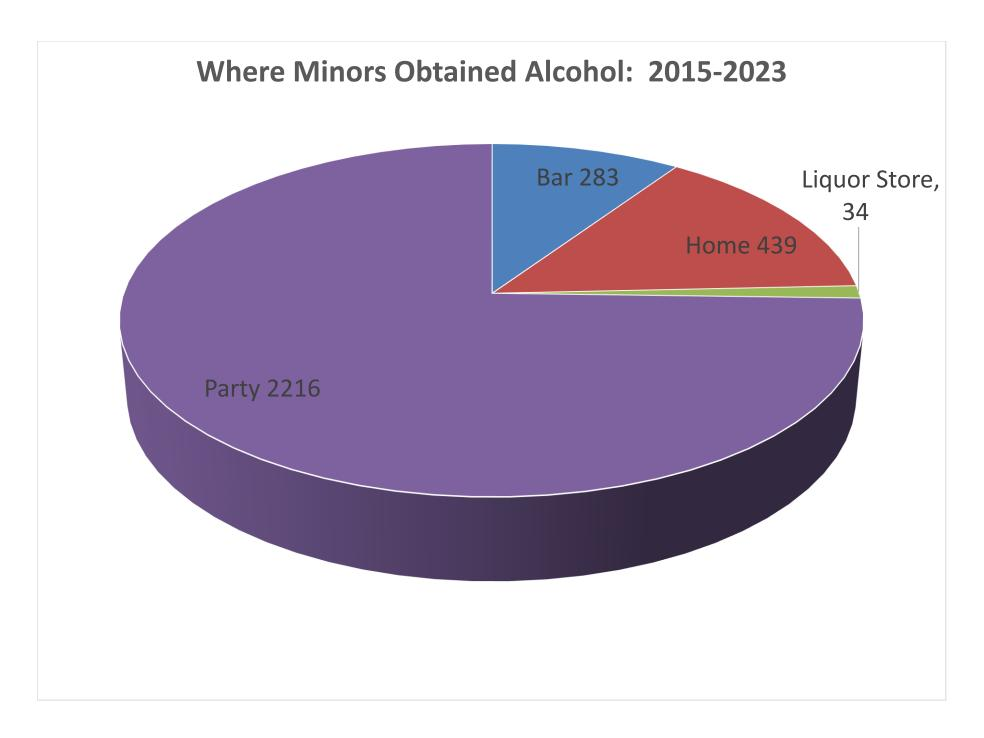












INDIVIDUAL COMMUNITY DATA

Law Enforcement agencies representing the following communities and counties submitted data relative to incidents in which law enforcement officers encountered youth who were in possession of, or who had been drinking alcohol during calendar year 2023. The data for each individual community is included in this section of the report.

- ➢ Big Horn County
- Carbon County
- Casper
- Cheyenne
- Douglas
- ➢ Gillette
- Hot Springs County
- Jackson
- Lander
- > Laramie
- > Lincoln County
- Moorcroft
- Powell
- Rawlins
- Rock Springs
- > Sheridan
- > Torrington
- Uinta County
- University of Wyoming

Big Horn County: January - December 2023

	Jan.	Feb.	Mar.	Apr.	May	Jun.	July	Aug.	Sept.	Oct.	Nov.	Dec.	Totals & Ave.
Total Arrests	0	0	0	О О	0	0	O	Aug.	0	3	0	0	3
Over 21	0	0	0	0	0	0	0	0	0	3	0	0	3
18-20	0	0	0	0	0	0	0	0	0	0	0	0	0
15-17	0	0	0	0	0	0	0	0	0	0	0	0	0
14 and Under	0	0	0	0	0	0	0	0	0	0	0	0	0
Age Unknown	0	0	0	0	0	0	0	0	0	0	0	0	0
Total Cite/Release	0	0	0	0	0	0	0	0	0	3	0	0	3
Juvenile Cite/Release	0	0	0	0	0	0	0	0	0	0	0	0	0
Total Arrest/Custody	0	0	0	0	0	0	0	0	0	0	0	0	0
Juvenile Arrest/Custody	0	0	0	0	0	0	0	0	0	0	0	0	0
Day of Week		U	U	U	U	U	U	0	U	U	0	0	U
Monday	0	0	0	0	0	0	0	0	0	0	0	0	0
Tuesday	0	0	0	0	0	0	0	0	0	0	0	0	0
Wednesday	0	0	0	0	0	0	0	0	0	0	0	0	0
Thursday	0	0	0	0	0	0	0	0	0	0	0	0	0
Friday	0	0	0	0	0	0	0	0	0	0	0	0	0
Saturday	0	0	0	0	0	0	0	0	0	3	0	0	3
Sunday	0	0	0	0	0	0	0	0	0	0	0	0	0
Time		U	U	U	U	U	U	U	U	U	0	0	U
10am-4pm	0	0	0	0	0	0	0	0	0	0	0	0	0
4pm-10pm	0	0	0	0	0	0	0	0	0	3	0	0	3
10pm-12am	0	0	0	0	0	0	0	0	0	0	0	0	0
12am-2am	0	0	0	0	0	0	0	0	0	0	0	0	0
2am-4am	0	0	0	0	0	0	0	0	0	0	0	0	0
4am-10am	0	0	0	0	0	0	0	0	0	0	0	0	0
Age and Gender		U	U	U	U	U	U	U	U	U	0	0	U
Female 14 and under	0	0	0	0	0	0	0	0	0	0	0	0	0
Female 15-17	0	0	0	0	0	0	0	0	0	0	0	0	0
Female 18-20	0	0	0	0	0	0	0	0	0	0	0	0	0
Female over 21	0	0	0	0	0	0	0	0	0	3	0	0	3
Female no age	0	0	0	0	0	0	0	0	0	0	0	0	0
Male 14 and under	0	0	0	0	0	0	0	0	0	0	0	0	0
Male 15-17	0	0	0	0	0	0	0	0	0	0	0	0	0
Male 18-20	0	0	0	0	0	0	0	0	0	0	0	0	0
		0	0	0	0	0	0	0	0	0	0	0	0
Male over 21 Male no age	0	0	0	0	0	0	0	0	0	0	0	0	0
MIP	0	0	0	0	0	0	0	0	0	0	0	0	0
											_		
17 and Under	0	0	0	0	0	0	0	0	0	0	0	0	0
18-20	0	0	0	0	0	0	0	0	0	0	0	0	0
14 and Under	0	0	0	0	0	0	0	0	0	0	0	0	0
15-17	0	0	0	0	0	0	0	0	0	0	0	0	0

DUI	0	0	0	0	0	0	0	0	0	0	0	0	0
17 and Under	0	0	0	0	0	0	0	0	0	0	0	0	0
18-20	0	0	0	0	0	0	0	0	0	0	0	0	0
21 and Over	0	0	0	0	0	0	0	0	0	0	0	0	0
Open Container	0	0	0	0	0	0	0	0	0	0	0	0	0
Youthful Offender	0	0	0	0	0	0	0	0	0	0	0	0	0
Public Intoxication	0	0	0	0	0	0	0	0	0	0	0	0	0
17 and Under	0	0	0	0	0	0	0	0	0	0	0	0	0
18-20	0	0	0	0	0	0	0	0	0	0	0	0	0
21 and Over	0	0	0	0	0	0	0	0	0	0	0	0	0
14 and Under	0	0	0	0	0	0	0	0	0	0	0	0	0
15-17	0	0	0	0	0	0	0	0	0	0	0	0	0
Minor in Establishment	0	0	0	0	0	0	0	0	0	0	0	0	0
Furnish to Minor	0	0	0	0	0	0	0	0	0	0	0	0	0
Sell to Minor	0	0	0	0	0	0	0	0	0	3	0	0	3
False ID	0	0	0	0	0	0	0	0	0	0	0	0	0
BAC													
PBT	0	0	0	0	0	0	0	0	0	0	0	0	0
Intoximeter	0	0	0	0	0	0	0	0	0	0	0	0	0
Refused	0	0	0	0	0	0	0	0	0	0	0	0	0
Accident Related	0	0	0	0	0	0	0	0	0	0	0	0	0
Location of Offense													
Bar	0	0	0	0	0	0	0	0	0	1	0	0	1
Other	0	0	0	0	0	0	0	0	0	2	0	0	2
Park	0	0	0	0	0	0	0	0	0	0	0	0	0
Parking Lot	0	0	0	0	0	0	0	0	0	0	0	0	0
Residence	0	0	0	0	0	0	0	0	0	0	0	0	0
Restaurant	0	0	0	0	0	0	0	0	0	0	0	0	0
School	0	0	0	0	0	0	0	0	0	0	0	0	0
Street	0	0	0	0	0	0	0	0	0	0	0	0	0
Vehicle	0	0	0	0	0	0	0	0	0	0	0	0	0
Where Minor Obt. Alc.													
Bar	0	0	0	0	0	0	0	0	0	0	0	0	0
Home	0	0	0	0	0	0	0	0	0	0	0	0	0
Liquor Store	0	0	0	0	0	0	0	0	0	0	0	0	0
Party	0	0	0	0	0	0	0	0	0	0	0	0	0
Other Crimes Charged													
Felony	0	0	0	0	0	0	0	0	0	0	0	0	0
Misdemeanor	0	0	0	0	0	0	0	0	0	0	0	0	0
Assault	0	0	0	0	0	0	0	0	0	0	0	0	0
Resisting Arrest	0	0	0	0	0	0	0	0	0	0	0	0	0
Interference	0	0	0	0	0	0	0	0	0	0	0	0	0
Disturbance	0	0	0	0	0	0	0	0	0	0	0	0	0
Curfew	0	0	0	0	0	0	0	0	0	0	0	0	0
Possession of Controlled Substance	0	0	0	0	0	0	0	0	0	0	0	0	0

Casper PD: January - December 2023

	la.	e.t.				l	1		Count	0-4	New	Des	Totals
T-4-1 6 4-	Jan.	Feb.	Mar.	Apr.	May	Jun.	July	Aug.	Sept.	Oct.	Nov.	Dec.	& Ave.
Total Arrests Over 21	10 0	10 0	12 2	12 0	10 1	22 1	6	9	9	5	18 4	23 0	146 8
18-20	8	7	6	5	7	8	4	3	4	4	6	9	71
15-17	1	0	4	6	2	9	2	6	4	1	6	14	55
14 and Under	1	3	0	1	0	4	0	0	1	0	2	0	12
Age Unknown	0	0	0	0	0	0	0	0	0	0	0	0	0
Total Cite/Release	9	10	10	5	8	13	2	7	4	1	14	20	103
Juvenile Cite/Release	2	3	4	2	2	9	0	5	4	1	8	13	53
Total Arrest/Custody	1	0	2	7	2	9	4	2	5	4	4	3	43
Juvenile Arrest/Custody	0	0	0	5	0	4	2	1	1	0	0	1	14
Day of Week	U	U	U	3	U	4		1	1	U	U	1	14
Monday	0	0	0	4	2	2	0	1	1	1	0	2	13
Tuesday	2	0	5	1	1	3	2	0	1	0	1	0	16
Wednesday	1	2	4	1	2	1	3	2	1	2	9	9	37
Thursday	0	2	0	1	1	8	0	3	0	0	3	1	19
•		3				2		0			0		
Friday	0		0	0	1		0		5	0		1	12
Saturday	7	1	2	3 2	3	3	0	2	0	1	3 2	6 4	23
Sunday		1			0	3	1		1	1		4	26
Time	7	-	2	0	1	3	0	1	0	1	7	1	25
10am-4pm	2	6	3		1		0	1	0	1		1	25
4pm-10pm	1	1	8	1	3	8	1	1	4	2	2	3	35
10pm-12am	0	3	0	4	0	4	2	3	3	0	0	5	24
12am-2am	0	0	1	2	1	4	2	0	0	1	7	13	31
2am-4am	0	0	0	4	4	2	0	4	1	0	0	1	16
4am-10am	7	0	0	1	1	1	1	0	1	1	2	0	15
Age and Gender		2				4					_		
Female 14 and under	0	3	0	0	0	1	0	0	0	0	2	0	6
Female 15-17	0	0	3	2	1	3	1	0	1	0	2	8	21
Female 18-20	6	1	1	1	1	6	3	1	3	0	2	4	29
Female over 21	0	0	1	0	1	0	0	0	0	0	2	0	4
Female no age	0	0	0	0	0	0	0	0	0	0	0	0	0
Male 14 and under	1	0	0	1	0	3	0	0	1	0	0	0	6
Male 15-17	1	0	1	4	1	6	1	6	3	1	4	6	34
Male 18-20	2	6	5	4	6	2	1	2	1	4	4	5	42
Male over 21	0	0	1	0	0	1	0	0	0	0	2	0	4
Male no age	0	0	0	0	0	0	0	0	0	0	0	0	0
MIP	10	5	10	9	9	21	5	9	9	4	13	23	127
17 and Under	2	0	4	7	2	13	2	6	5	1	7	14	63
18-20	8	5	6	2	7	8	3	3	4	3	6	9	64
14 and Under	1	0	0	1	0	4	0	0	1	0	2	0	9
15-17	1	0	4	6	2	9	2	6	4	1	5	14	54
DUI	0	0	0	1	0	3	1	1	0	0	3	2	11
17 and Under	0	0	0	1	0	1	0	1	0	0	2	0	5
18-20	0	0	0	0	0	2	1	0	0	0	1	2	6
21 and Over	0	0	0	0	0	0	0	0	0	0	0	0	0
Open Container	0	0	0	2	1	3	1	2	2	0	3	0	14
Youthful Offender	0	0	0	2	0	0	0	0	0	0	1	0	3
Public Intoxication	0	0	0	3	1	1	0	0	1	1	1	0	8
17 and Under	0	0	0	0	0	0	0	0	0	0	0	0	0
18-20	0	0	0	3	1	1	0	0	1	1	1	0	8
21 and Over	0	0	0	0	0	0	0	0	0	0	0	0	0
14 and Under	0	0	0	0	0	0	0	0	0	0	0	0	0
15-17	0	0	0	0	0	0	0	0	0	0	0	0	0
Minor in Establishment	0	0	0	0	0	0	0	0	0	0	0	0	0
Furnish to Minor	0	0	2	0	1	3	0	0	0	0	4	0	10
Sell to Minor	0	0	0	0	1	0	0	0	0	0	0	0	1
False ID	0	0	0	0	0	0	0	0	0	0	0	0	0
BAC	1												
PBT	0.097	0.024	0.013	0.173	0.110	0.119	0.129	0.098	0.113	0.115	0.090	0.088	0.097
Intoximeter	0	0	0	0	0	0.105	0	0	0	0	0.066	0	0.085
Refused	0	0	0	0	0	0	0	0	2	0	0	0	2
Accident Related	0	0	0	0	0	0	0	0	0	0	0	0	0
Location of Offense													
Bar	0	0	0	0	0	0	0	0	0	0	0	0	0
Other	0	0	0	1	0	0	0	0	0	0	0	0	1
				_	_			_			_		

Park	0	0	0	0	0	0	0	0	1	0	0	0	1
Parking Lot	0	0	0	0	0	0	0	0	0	0	0	0	0
Residence	1	0	0	2	5	4	1	0	1	2	1	9	26
Restaurant	0	0	0	0	1	0	0	0	0	0	4	0	5
School	0	0	0	0	0	2	0	0	3	1	4	0	10
Street	0	0	1	0	4	4	1	3	2	2	8	12	37
Vehicle	3	0	0	0	0	8	3	6	1	0	1	1	23
Where Minor Obt. Alc.													
Bar	0	0	0	0	0	0	0	0	0	0	0	0	0
Home	0	0	0	0	0	0	0	5	0	1	11	5	22
Liquor Store	0	0	0	0	0	0	0	0	0	0	0	0	0
Party	0	0	0	2	0	2	0	0	0	0	0	15	19
Other Crimes Charged													
Felony	0	0	0	0	1	1	0	0	0	0	0	1	3
Misdemeanor	0	5	1	2	1	2	1	1	1	0	0	3	17
Assault	0	0	1	0	0	0	0	0	1	0	0	0	2
Resisting Arrest	0	0	1	1	0	0	0	0	0	1	0	0	3
Interference	0	0	0	0	0	3	1	0	0	0	0	0	4
Disturbance	0	0	0	0	0	0	0	0	0	1	0	0	1
Curfew	0	0	0	0	0	0	0	2	0	0	3	0	5
Possession of Controlled Substance	0	0	0	0	1	2	0	0	1	1	0	2	7

Carbon County: January - December 2023

	la.	e.b		A		l	t.d.		C	0-4	New	D	Totals
Total Arrests	Jan. 0	Feb.	Mar. 0	Apr.	May 0	Jun. 0	July 0	Aug.	Sept.	Oct.	Nov.	Dec.	& Ave.
Over 21	0	0	0	0	0	0	0	0	0	0	0	0	0
18-20	0	0	0	0	0	0	0	0	0	0	0	0	0
15-17	0	1	0	0	0	0	0	0	0	0	0	0	1
14 and Under	0	0	0	0	0	0	0	0	0	0	0	0	0
Age Unknown	0	0	0	0	0	0	0	0	0	0	0	0	0
Total Cite/Release	0	1	0	0	0	0	0	0	0	0	0	0	1
Juvenile Cite/Release	0	1	0	0	0	0	0	0	0	0	0	0	1
Total Arrest/Custody	0	0	0	0	0	0	0	0	0	0	0	0	0
Juvenile Arrest/Custody	0	0	0	0	0	0	0	0	0	0	0	0	0
Day of Week	<u> </u>					Ť							
Monday	0	0	0	0	0	0	0	0	0	0	0	0	0
Tuesday	0	1	0	0	0	0	0	0	0	0	0	0	1
Wednesday	0	0	0	0	0	0	0	0	0	0	0	0	0
Thursday	0	0	0	0	0	0	0	0	0	0	0	0	0
Friday	0	0	0	0	0	0	0	0	0	0	0	0	0
Saturday	0	0	0	0	0	0	0	0	0	0	0	0	0
Sunday	0	0	0	0	0	0	0	0	0	0	0	0	0
Time													
10am-4pm	0	1	0	0	0	0	0	0	0	0	0	0	1
4pm-10pm	0	0	0	0	0	0	0	0	0	0	0	0	0
10pm-12am	0	0	0	0	0	0	0	0	0	0	0	0	0
12am-2am	0	0	0	0	0	0	0	0	0	0	0	0	0
2am-4am	0	0	0	0	0	0	0	0	0	0	0	0	0
4am-10am	0	0	0	0	0	0	0	0	0	0	0	0	0
Age and Gender													
Female 14 and under	0	0	0	0	0	0	0	0	0	0	0	0	0
Female 15-17	0	0	0	0	0	0	0	0	0	0	0	0	0
Female 18-20	0	0	0	0	0	0	0	0	0	0	0	0	0
Female over 21	0	0	0	0	0	0	0	0	0	0	0	0	0
Female no age	0	0	0	0	0	0	0	0	0	0	0	0	0
Male 14 and under	0	0	0	0	0	0	0	0	0	0	0	0	0
Male 15-17	0	1	0	0	0	0	0	0	0	0	0	0	1
Male 18-20	0	0	0	0	0	0	0	0	0	0	0	0	0
Male over 21	0	0	0	0	0	0	0	0	0	0	0	0	0
Male no age	0	0	0	0	0	0	0	0	0	0	0	0	0
MIP	0	1	0	0	0	0	0	0	0	0	0	0	1
17 and Under	0	1	0	0	0	0	0	0	0	0	0	0	1
18-20	0	0	0	0	0	0	0	0	0	0	0	0	0
14 and Under	0	0	0	0	0	0	0	0	0	0	0	0	0
15-17	0	1	0	0	0	0	0	0	0	0	0	0	1
DUI 17 and Under	0	0	0	0	0	0	0	0	0	0	0	0	0
				0		0	0				0		
18-20	0	0	0	0	0	0	0	0	0	0	0	0	0
21 and Over Open Container	0	0	0	0	0	0	0	0	0	0	0	0	0
Youthful Offender	0	0	0	0	0	0	0	0	0	0	0	0	0
Public Intoxication	0	0	0	0	0	0	0	0	0	0	0	0	0
17 and Under	0	0	0	0	0	0	0	0	0	0	0	0	0
18-20	0	0	0	0	0	0	0	0	0	0	0	0	0
21 and Over	0	0	0	0	0	0	0	0	0	0	0	0	0
14 and Under	0	0	0	0	0	0	0	0	0	0	0	0	0
15-17	0	0	0	0	0	0	0	0	0	0	0	0	0
Minor in Establishment	0	0	0	0	0	0	0	0	0	0	0	0	0
Furnish to Minor	0	0	0	0	0	0	0	0	0	0	0	0	0
Sell to Minor	0	0	0	0	0	0	0	0	0	0	0	0	0
False ID	0	0	0	0	0	0	0	0	0	0	0	0	0
BAC				-					-				
PBT	0	0.152	0	0	0	0	0	0	0	0	0	0	0.152
Intoximeter	0	0.152	0	0	0	0	0	0	0	0	0	0	0
Refused	0	0	0	0	0	0	0	0	0	0	0	0	0
Accident Related	0	0	0	0	0	0	0	0	0	0	0	0	0
						-					 	 	
Location of Offense													
	0	0	0	0	0	0	0	0	0	0	0	0	0

Park	0	0	0	0	0	0	0	0	0	0	0	0	0
Parking Lot	0	0	0	0	0	0	0	0	0	0	0	0	0
Residence	0	0	0	0	0	0	0	0	0	0	0	0	0
Restaurant	0	0	0	0	0	0	0	0	0	0	0	0	0
School	0	1	0	0	0	0	0	0	0	0	0	0	1
Street	0	0	0	0	0	0	0	0	0	0	0	0	0
Vehicle	0	0	0	0	0	0	0	0	0	0	0	0	0
Where Minor Obt. Alc.													
Bar	0	0	0	0	0	0	0	0	0	0	0	0	0
Home	0	0	0	0	0	0	0	0	0	0	0	0	0
Liquor Store	0	0	0	0	0	0	0	0	0	0	0	0	0
Party	0	0	0	0	0	0	0	0	0	0	0	0	0
Other Crimes Charged													
Felony	0	0	0	0	0	0	0	0	0	0	0	0	0
Misdemeanor	0	1	0	0	0	0	0	0	0	0	0	0	1
Assault	0	0	0	0	0	0	0	0	0	0	0	0	0
Resisting Arrest	0	0	0	0	0	0	0	0	0	0	0	0	0
Interference	0	0	0	0	0	0	0	0	0	0	0	0	0
Disturbance	0	0	0	0	0	0	0	0	0	0	0	0	0
Curfew	0	0	0	0	0	0	0	0	0	0	0	0	0
Possession of Controlled Substance	0	0	0	0	0	0	0	0	0	0	0	0	0

Cheyenne PD: January - December 2023

	Jan.	Feb.	Mar.	Apr.	May	Jun.	July	Aug.	Sept.	Oct.	Nov.	Dec.	Totals & Ave.
Total Arrests	0	0	8	4	0	0	0	0	0	0	5	3	20
Over 21	0	0	0	0	0	0	0	0	0	0	0	0	0
18-20	0	0	1	1	0	0	0	0	0	0	2	2	6
15-17	0	0	2	3	0	0	0	0	0	0	2	1	8
14 and Under	0	0	5	0	0	0	0	0	0	0	1	0	6
Age Unknown	0	0	0	0	0	0	0	0	0	0	0	0	0
Total Cite/Release	0	0	6	4	0	0	0	0	0	0	5	1	16
Juvenile Cite/Release	0	0	5	3	0	0	0	0	0	0	3	0	11
Total Arrest/Custody	0	0	2	0	0	0	0	0	0	0	0	2	4
Juvenile Arrest/Custody	0	0	2	0	0	0	0	0	0	0	0	1	3
Day of Week									· ·	·	·		
Monday	0	0	1	0	0	0	0	0	0	0	0	1	2
Tuesday	0	0	3	0	0	0	0	0	0	0	0	1	4
Wednesday	0	0	0	1	0	0	0	0	0	0	0	0	1
Thursday	0	0	1	0	0	0	0	0	0	0	0	0	1
Friday	0	0	3	2	0	0	0	0	0	0	5	0	10
•	0	0	0	0		0	0	0	0	0	0	1	10
Saturday		0	0	1	0	0	0	0			0	0	1
Sunday	0	U	U	1	0	U	U	U	0	0	U	U	1
Time		_	-	_		_				_	4	_	-
10am-4pm	0	0	7	0	0	0	0	0	0	0	1	0	8
4pm-10pm	0	0	0	0	0	0	0	0	0	0	3	2	5
10pm-12am	0	0	0	0	0	0	0	0	0	0	0	0	0
12am-2am	0	0	0	0	0	0	0	0	0	0	0	0	0
2am-4am	0	0	0	0	0	0	0	0	0	0	0	0	0
4am-10am	0	0	1	4	0	0	0	0	0	0	1	1	7
Age and Gender													
Female 14 and under	0	0	1	0	0	0	0	0	0	0	0	0	1
Female 15-17	0	0	0	2	0	0	0	0	0	0	1	1	4
Female 18-20	0	0	1	1	0	0	0	0	0	0	0	0	2
Female over 21	0	0	0	0	0	0	0	0	0	0	0	0	0
Female no age	0	0	0	0	0	0	0	0	0	0	0	0	0
Male 14 and under	0	0	4	0	0	0	0	0	0	0	1	0	5
Male 15-17	0	0	2	1	0	0	0	0	0	0	1	0	4
Male 18-20	0	0	0	0	0	0	0	0	0	0	2	2	4
Male over 21	0	0	0	0	0	0	0	0	0	0	0	0	0
Male no age	0	0	0	0	0	0	0	0	0	0	0	0	0
MIP	0	0	5	1	0	0	0	0	0	0	5	2	13
17 and Under	0	0	4	1	0	0	0	0	0	0	3	1	9
18-20	0	0	1	0	0	0	0	0	0	0	2	1	4
14 and Under	0	0	3	0	0	0	0	0	0	0	1	0	4
15-17	0	0	1	1	0	0	0	0	0	0	2	1	5
DUI	0	0	0	0	0	0	0	0	0	0	0	1	1
17 and Under	0	0	0	0	0	0	0	0	0	0	0	0	0
18-20	0	0	0	0	0	0	0	0	0	0	0	1	1
21 and Over	0	0	0	0	0	0	0	0	0	0	0	0	0
Open Container	0	0	0	0	0	0	0	0	0	0	0	0	0
Youthful Offender	0	0	1	0	0	0	0	0	0	0	0	0	1
Public Intoxication	0	0	0	0	0	0	0	0	0	0	0	0	0
17 and Under	0	0	0	0	0	0	0	0	0	0	0	0	0
18-20	0	0	0	0	0	0	0	0	0	0	0	0	0
21 and Over	0	0	0	0	0	0	0	0	0	0	0	0	0
14 and Under	0	0	0	0	0	0	0	0	0	0	0	0	0
15-17	0	0	0	0	0	0	0	0	0	0	0	0	0
Minor in Establishment													
	0	0	0	0	0	0	0	0	0	0	0	0	0
Furnish to Minor	0	0	0	0	0	0	0	0	0	0	0	0	0
Sell to Minor	0	0	0	0	0	0	0	0	0	0	0	0	0
False ID	0	0	0	0	0	0	0	0	0	0	0	0	0
BAC			_	_									<u> </u>
PBT	0	0	0.071	0.147	0	0	0	0	0	0	0.035	0	0.084
Intoximeter	0	0	0.100	0	0	0	0	0	0	0	0	0.130	0.115
Refused	0	0	0	1	0	0	0	0	0	0	3	3	7
Accident Related	0	0	0	0	0	0	0	0	0	0	0	0	0
Location of Offense													
Bar	0	0	0	0	0	0	0	0	0	0	0	0	0
Other	0	0	0	0	0	0	0	0	0	0	0	0	0
					_					_			

Park	0	0	0	0	0	0	0	0	0	0	0	0	0
Parking Lot	0	0	0	0	0	0	0	0	0	0	0	0	0
Residence	0	0	1	0	0	0	0	0	0	0	0	1	2
Restaurant	0	0	0	0	0	0	0	0	0	0	0	0	0
School	0	0	7	4	0	0	0	0	0	0	2	0	13
Street	0	0	0	0	0	0	0	0	0	0	0	0	0
Vehicle	0	0	0	0	0	0	0	0	0	0	0	0	0
Where Minor Obt. Alc.													
Bar	0	0	0	0	0	0	0	0	0	0	0	0	0
Home	0	0	0	0	0	0	0	0	0	0	0	0	0
Liquor Store	0	0	0	0	0	0	0	0	0	0	0	0	0
Party	0	0	0	0	0	0	0	0	0	0	1	0	1
Other Crimes Charged													
Felony	0	0	0	0	0	0	0	0	0	0	0	0	0
Misdemeanor	0	0	0	0	0	0	0	0	0	0	0	0	0
Assault	0	0	0	0	0	0	0	0	0	0	0	0	0
Resisting Arrest	0	0	0	0	0	0	0	0	0	0	0	0	0
Interference	0	0	1	0	0	0	0	0	0	0	0	0	1
Disturbance	0	0	0	0	0	0	0	0	0	0	0	1	1
Curfew	0	0	0	0	0	0	0	0	0	0	0	0	0
Possession of Controlled Substance	0	0	0	0	0	0	0	0	0	0	0	0	0

Douglas PD: January - December 2023

													Totals
Total Awarts	Jan.	Feb.	Mar.	Apr.	May	Jun.	July	Aug.	Sept.	Oct.	Nov.	Dec.	& Ave.
Total Arrests	2	2	4	0	1	1	8	3	4	0	2	1	28
Over 21 18-20	2	0 2	3	0	0	0	3	0	0 2	0	0	0	0 16
15-17	0	0	1	0	1	0	4	2	2	0	1	0	11
14 and Under	0	0	0	0	0	0	1	0	0	0	0	0	1
Age Unknown	0	0	0	0	0	0	0	0	0	0	0	0	0
Total Cite/Release	1	2	3	0	0	0	8	3	4	0	2	1	24
Juvenile Cite/Release	0	0	1	0	0	0	5	2	2	0	1	0	11
Total Arrest/Custody	1	0	1	0	1	1	0	0	0	0	0	0	4
Juvenile Arrest/Custody	0	0	0	0	1	0	0	0	0	0	0	0	1
Day of Week	0	0	U	U		- 0	0	U	U	U	- 0	U	1
Monday	0	2	0	0	0	0	1	0	0	0	1	0	4
Tuesday	0	0	0	0	0	0	0	0	0	0	0	1	1
Wednesday	1	0	0	0	0	0	0	0	0	0	0	0	1
Thursday	0	0	1	0	1	0	0	2	1	0	0	0	5
•	0	0	0	0	0	1	1	0	0	0	0	0	2
Friday	1	0	3	0	0	0	1	1	3	0	0	0	9
Saturday	0	0	0	0	0	0	5	0	0	0	1	0	6
Sunday	U	U	U	U	U	U	5	U	U	U	1	U	В
Time	-	_	1					0	1	0	_		2
10am-4pm	0	0	2	0	0	0	0	0	1	0	0	0	3
4pm-10pm	0	0	1	0	0	0	0	3	0	0	1	1	6
10pm-12am	1	2	0	0	0	1	1	0	0	0	0	0	5
12am-2am	0	0	0	0	0	0	5	0	3	0	1	0	9
2am-4am	1	0	1	0	0	0	1	0	0	0	0	0	3
4am-10am	0	0	0	0	1	0	1	0	0	0	0	0	2
Age and Gender		_	_	_				_	_			_	
Female 14 and under	0	0	0	0	0	0	1	0	0	0	0	0	1
Female 15-17	0	0	1	0	1	0	1	0	2	0	0	0	5
Female 18-20	1	0	1	0	0	0	1	1	1	0	0	0	5
Female over 21	0	0	0	0	0	0	0	0	0	0	0	0	0
Female no age	0	0	0	0	0	0	0	0	0	0	0	0	0
Male 14 and under	0	0	0	0	0	0	0	0	0	0	0	0	0
Male 15-17	0	0	0	0	0	0	3	2	0	0	1	0	6
Male 18-20	1	2	2	0	0	1	2	0	1	0	1	1	11
Male over 21	0	0	0	0	0	0	0	0	0	0	0	0	0
Male no age	0	0	0	0	0	0	0	0	0	0	0	0	0
MIP	2	2	4	0	0	0	6	3	2	0	2	1	22
17 and Under	0	0	1	0	0	0	4	2	1	0	1	0	9
18-20	2	2	3	0	0	0	2	1	1	0	1	1	13
14 and Under	0	0	0	0	0	0	1	0	0	0	0	0	1
15-17	0	0	1	0	0	0	3	2	1	0	1	0	8
DUI	1	0	0	0	1	0	0	0	0	0	0	0	2
17 and Under	0	0	0	0	1	0	0	0	0	0	0	0	1
18-20	1	0	0	0	0	0	0	0	0	0	0	0	1
21 and Over	0	0	0	0	0	0	0	0	0	0	0	0	0
Open Container	0	0	0	0	0	0	0	0	0	0	0	0	0
Youthful Offender	0	0	0	0	0	1	1	0	2	0	0	0	4
Public Intoxication	0	0	0	0	0	0	0	0	0	0	0	0	0
17 and Under	0	0	0	0	0	0	0	0	0	0	0	0	0
18-20	0	0	0	0	0	0	0	0	0	0	0	0	0
21 and Over	0	0	0	0	0	0	0	0	0	0	0	0	0
14 and Under	0	0	0	0	0	0	0	0	0	0	0	0	0
15-17	0	0	0	0	0	0	0	0	0	0	0	0	0
Minor in Establishment	0	0	0	0	0	0	1	0	0	0	0	0	1
Furnish to Minor	0	0	0	0	0	0	0	0	0	0	0	0	0
Sell to Minor	0	0	0	0	0	0	0	0	0	0	0	0	0
False ID	0	0	0	0	0	0	0	0	0	0	1	0	1
BAC													ļ
PBT	0	0	0.145	0	0.051	0	0.085	0.196	0.153	0	0	0	0.126
Intoximeter	0	0	0	0	0	0.211	0	0	0.148	0	0	0	0.180
Refused	0	0	0	0	0	0	0	1	0	0	0	0	1
Accident Related	0	0	0	0	0	0	0	0	0	0	0	0	0
Location of Offense													
Bar	0	0	0	0	0	0	1	0	0	0	1	1	3
Other	0	0	0	0	0	0	0	0	0	0	0	0	0
Park	0	0	0	0	0	1	0	0	0	0	0	0	1

Parking Lot	0	0	0	0	0	0	0	0	0	0	0	0	0
Residence	0	0	1	0	0	0	1	0	0	0	1	0	3
Restaurant	0	0	0	0	0	0	0	0	0	0	0	0	0
School	0	0	0	0	0	0	0	0	0	0	0	0	0
Street	1	0	0	0	1	0	0	0	0	0	0	0	2
Vehicle	0	2	3	0	0	0	6	2	4	0	0	0	17
Where Minor Obt. Alc.													
Bar	0	0	0	0	0	0	0	0	0	0	0	1	1
Home	0	0	0	0	0	0	0	0	0	0	1	0	1
Liquor Store	0	0	0	0	0	0	0	0	0	0	0	0	0
Party	0	0	0	0	0	0	0	0	0	0	0	0	0
Other Crimes Charged													
Felony	1	0	0	0	0	0	0	0	0	0	0	0	1
Misdemeanor	0	0	1	0	1	0	0	1	1	0	0	0	4
Assault	0	0	0	0	0	0	0	0	0	0	0	0	0
Resisting Arrest	0	0	0	0	0	1	0	0	0	0	0	0	1
Interference	0	0	0	0	0	0	0	0	0	0	0	0	0
Disturbance	0	0	0	0	0	0	0	0	0	0	0	0	0
Curfew	0	0	0	0	0	0	0	0	0	0	0	0	0
Possession of Controlled Substance	0	0	0	0	0	0	0	0	0	0	0	0	0

Gillette PD: January - December 2023

	Jan.	Feb.	Mar.	Apr.	May	Jun.	July	Aug.	Sept.	Oct.	Nov.	Dec.	Totals & Ave.
Total Arrests	9	11	11	4	2	11	12	9	10	4	13	10	106
Over 21	0	0	0	0	0	0	0	0	0	0	0	0	0
18-20	6	9	11	4	1	7	10	8	7	4	11	10	88
15-17	3	2	0	0	1	4	2	1	3	0	2	0	18
14 and Under	0	0	0	0	0	0	0	0	0	0	0	0	0
Age Unknown	0	0	0	0	0	0	0	0	0	0	0	0	0
Total Cite/Release	8	8	9	4	2	11	9	7	10	4	13	7	92
Juvenile Cite/Release	3	2	0	0	1	4	2	1	3	0	2	0	18
	1			0		0	3	2		0	0	3	14
Total Arrest/Custody	1	3	2		0				0				
Juvenile Arrest/Custody	0	0	0	0	0	0	0	0	0	0	0	0	0
Day of Week								_					_
Monday	0	1	0	0	0	0	3	0	4	1	0	0	9
Tuesday	0	1	1	0	2	2	1	1	0	0	0	0	8
Wednesday	0	0	0	0	0	0	0	1	1	0	2	1	5
Thursday	0	1	1	0	0	2	2	1	0	1	0	1	9
Friday	0	1	1	2	0	1	1	5	3	0	0	1	15
Saturday	3	5	8	1	0	3	1	1	1	1	6	5	35
Sunday	6	2	0	1	0	3	4	0	1	1	5	2	25
Time													
10am-4pm	0	1	0	0	0	0	0	1	1	0	5	0	8
4pm-10pm	0	0	2	2	0	0	2	2	1	0	0	5	14
10pm-12am	0	7	6	0	0	3	5	0	0	2	1	4	28
12am-2am	4	2	1	1	0	5	3	1	1	1	7	0	26
2am-4am	5	1	1	1	2	0	2	0	4	0	0	0	16
4am-10am	0	0	1	0	0	3	0	5	3	1	0	1	14
Age and Gender	-	-	-	- 0	0	<u> </u>	-				-		14
Female 14 and under	0	0	0	0	0	0	0	0	0	0	0	0	0
	0								0				
Female 15-17	1	2	0	0	0	1	1	1	0	0	2	0	8
Female 18-20	2	5	0	1	0	0	4	2	1	0	7	1	23
Female over 21	0	0	0	0	0	0	0	0	0	0	0	0	0
Female no age	0	0	0	0	0	0	0	0	0	0	0	0	0
Male 14 and under	0	0	0	0	0	0	0	0	0	0	0	0	0
Male 15-17	2	0	0	0	1	3	1	0	3	0	0	0	10
Male 18-20	4	4	11	3	1	7	6	6	6	4	4	9	65
Male over 21	0	0	0	0	0	0	0	0	0	0	0	0	0
Male no age	0	0	0	0	0	0	0	0	0	0	0	0	0
MIP	8	6	9	1	2	8	9	7	10	4	10	7	81
17 and Under	3	2	0	0	1	3	2	1	3	0	2	0	17
18-20	5	4	9	1	1	5	7	6	7	4	8	7	64
14 and Under	0	0	0	0	0	0	0	0	0	0	0	0	0
15-17	3	2	0	0	1	3	2	1	3	0	2	0	17
DUI	1	2	2	0	0	0	2	2	0	0	0	3	12
17 and Under	0	0	0	0	0	0	0	0	0	0	0	0	0
18-20	1	2	2	0	0	0	2	2	0	0	0	3	12
21 and Over	0	0	0	0	0	0	0	0	0	0	0	0	0
Open Container	0	0	0	0	0	0	0	0	0	0	0	0	0
Youthful Offender	0	0	0	0	0	0	0	0	0	0	0	0	0
Public Intoxication	0	0	0	0	0	0	0	0	0	0	0	0	0
17 and Under	0	0	0	0	0	0	0	0	0	0	0	0	0
18-20	0	0	0	0	0	0	0	0	0	0	0	0	0
21 and Over	0	0	0	0	0	0	0	0	0	0	0	0	0
14 and Under	0	0	0	0	0	0	0	0	0	0	0	0	0
15-17	0	0	0	0	0	0	0	0	0	0	0	0	0
Minor in Establishment	0	5	0	3	0	3	1	0	0	0	3	0	15
Furnish to Minor	0	0	0	0	0	0	0	0	0	0	0	0	0
Sell to Minor	0	0	0	0	0	0	0	0	0	0	0	0	0
False ID	0	0	0	0	0	0	0	0	0	0	0	0	0
BAC													İ
PBT	0.074	0.132	0.089	0	0.079	0.083	0.115	0.107	0.157	0	0.089	0.105	0.103
Intoximeter	0.074	0.132	0.005	0	0.073	0.003	0.113	0.107	0.137	0	0.003	0.103	0.103
	1	0	3	1	0	0	0	0	2	0	2	1	10
Refused		0	0	0	0	0	0	0	0	0	0	0	0
Assidant Palatad													
Accident Related	0	U	U	- 0	U	-	- u	Ü	U	U	U	U	
Location of Offense													
	1 0	6 2	1 1	3 0	0	3	3 0	0	0 1	1 1	4 0	1 0	23

Park	0	0	0	0	0	0	0	0	0	0	0	4	4
Parking Lot	0	1	1	0	0	0	1	0	0	0	0	1	4
Residence	7	0	7	1	0	6	1	5	6	0	6	0	39
Restaurant	0	0	0	0	0	0	0	0	0	1	0	0	1
School	0	0	0	0	0	0	0	1	1	0	3	0	5
Street	1	2	1	0	2	2	7	3	2	1	0	4	25
Vehicle	0	0	0	0	0	0	0	0	0	0	0	0	0
Where Minor Obt. Alc.													
Bar	0	0	0	0	0	0	0	0	0	0	0	0	0
Home	0	0	0	0	0	0	0	0	0	0	0	0	0
Liquor Store	0	0	0	0	0	0	0	0	0	0	0	0	0
Party	0	0	0	0	0	0	0	0	0	0	0	0	0
Other Crimes Charged													
Felony	0	0	0	0	0	0	0	0	0	0	0	0	0
Misdemeanor	0	0	1	1	0	0	2	3	0	0	0	4	11
Assault	0	0	0	0	0	0	0	0	0	0	0	0	0
Resisting Arrest	0	0	0	0	0	0	0	0	0	0	0	0	0
Interference	1	1	0	0	0	0	1	0	1	0	0	0	4
Disturbance	0	0	0	0	0	0	0	0	0	0	0	0	0
Curfew	0	0	0	0	0	0	0	0	0	0	0	0	0
Possession of Controlled Substance	1	0	0	0	0	0	0	0	0	0	0	1	2

	Jan.	Feb.	Mar.	Apr.	May	Jun.	July	Aug.	Sept.	Oct.	Nov.	Dec.	Totals & Ave.
Total Arrests	0	2	0	0	0	0	0	1	0	0	0	1	4
Over 21	0	0	0	0	0	0	0	0	0	0	0	0	0
18-20	0	0	0	0	0	0	0	1	0	0	0	1	2
15-17	0	1	0	0	0	0	0	0	0	0	0	0	1
14 and Under	0	1	0	0	0	0	0	0	0	0	0	0	1
Age Unknown	0	0	0	0	0	0	0	0	0	0	0	0	0
Total Cite/Release	0	2	0	0	0	0	0	1	0	0	0	1	4
Juvenile Cite/Release	0	2	0	0	0	0	0	0	0	0	0	0	2
Total Arrest/Custody	0	0	0	0	0	0	0	0	0	0	0	0	0
Juvenile Arrest/Custody	0	0	0	0	0	0	0	0	0	0	0	0	0
Day of Week			_		0	_	_	_		0	0	_	_
Monday	0	0	0	0	0	0	0	0	0	0	0	0	0
Tuesday	0	0	0	0	0	0	0	0	0	0	0		0
Wednesday	0	0	0	0	0	0	0	0	0	0	0	0	0
Thursday													
Friday	0	1	0	0	0	0	0	0	0	0	0	0	1
Saturday	0	0	0	0	0	0	0	1	0	0	0	0	2
Sunday	0	1	U	U	0	0	U	0	0	0	U	U	1
Time 10am-4pm	0	0	0	0	0	0	0	0	0	0	0	0	0
10am-4pm 4pm-10pm	0	1	0	0	0	0	0	0	0	0	0	0	1
4pm-10pm 10pm-12am	0	0	0	0	0	0	0	1	0	0	0	0	1
12am-2am	0	0	0	0	0	0	0	0	0	0	0	1	1
12am-2am 2am-4am	0	0	0	0	0	0	0	0	0	0	0	0	0
4am-10am	0	1	0	0	0	0	0	0	0	0	0	0	1
Age and Gender	0	1	U	U	U	U	U	U	U	U	U	0	-
Female 14 and under	0	0	0	0	0	0	0	0	0	0	0	0	0
Female 15-17	0	0	0	0	0	0	0	0	0	0	0	0	0
Female 18-20	0	0	0	0	0	0	0	0	0	0	0	0	0
Female over 21	0	0	0	0	0	0	0	0	0	0	0	0	0
Female no age	0	0	0	0	0	0	0	0	0	0	0	0	0
Male 14 and under	0	1	0	0	0	0	0	0	0	0	0	0	1
Male 15-17	0	1	0	0	0	0	0	0	0	0	0	0	1
Male 18-20	0	0	0	0	0	0	0	1	0	0	0	1	2
Male over 21	0	0	0	0	0	0	0	0	0	0	0	0	0
Male no age	0	0	0	0	0	0	0	0	0	0	0	0	0
MIP	0	2	0	0	0	0	0	1	0	0	0	0	3
17 and Under	0	2	0	0	0	0	0	0	0	0	0	0	2
18-20	0	0	0	0	0	0	0	1	0	0	0	0	1
14 and Under	0	1	0	0	0	0	0	0	0	0	0	0	1
15-17	0	1	0	0	0	0	0	0	0	0	0	0	1
DUI	0	0	0	0	0	0	0	0	0	0	0	0	0
17 and Under	0	0	0	0	0	0	0	0	0	0	0	0	0
18-20	0	0	0	0	0	0	0	0	0	0	0	0	0
21 and Over	0	0	0	0	0	0	0	0	0	0	0	0	0
Open Container	0	0	0	0	0	0	0	0	0	0	0	0	0
Youthful Offender	0	0	0	0	0	0	0	0	0	0	0	1	1
Public Intoxication	0	0	0	0	0	0	0	0	0	0	0	0	0
17 and Under	0	0	0	0	0	0	0	0	0	0	0	0	0
18-20	0	0	0	0	0	0	0	0	0	0	0	0	0
21 and Over	0	0	0	0	0	0	0	0	0	0	0	0	0
14 and Under	0	0	0	0	0	0	0	0	0	0	0	0	0
15-17	0	0	0	0	0	0	0	0	0	0	0	0	0
Minor in Establishment	0	0	0	0	0	0	0	0	0	0	0	1	1
Furnish to Minor	0	0	0	0	0	0	0	0	0	0	0	0	0
Sell to Minor	0	0	0	0	0	0	0	0	0	0	0	0	0
False ID	0	0	0	0	0	0	0	0	0	0	0	0	0
BAC						t Ť	t Ť	t Ť	-		<u> </u>	Ť	
PBT	0	0	0	0	0	0	0	0	0	0	0	0	0
Intoximeter	0	0	0	0	0	0	0	0	0	0	0	0	0
Refused	0	0	0	0	0	0	0	0	0	0	0	0	0
Accident Related	0	0	0	0	0	0	0	0	0	0	0	0	0
Location of Offense				⊢ Ŭ	_ <u> </u>		Ť	<u> </u>			<u> </u>		
Bar	0	0	0	0	0	0	0	0	0	0	0	1	1
Other	0	1	0	0	0	0	0	0	0	0	0	0	1

Park	0	0	0	0	0	0	0	0	0	0	0	0	0
Parking Lot	0	0	0	0	0	0	0	0	0	0	0	0	0
Residence	0	0	0	0	0	0	0	0	0	0	0	0	0
Restaurant	0	0	0	0	0	0	0	0	0	0	0	0	0
School	0	1	0	0	0	0	0	0	0	0	0	0	1
Street	0	0	0	0	0	0	0	1	0	0	0	0	1
Vehicle	0	0	0	0	0	0	0	0	0	0	0	0	0
Where Minor Obt. Alc.													
Bar	0	0	0	0	0	0	0	0	0	0	0	0	0
Home	0	0	0	0	0	0	0	0	0	0	0	0	0
Liquor Store	0	0	0	0	0	0	0	0	0	0	0	0	0
Party	0	0	0	0	0	0	0	0	0	0	0	0	0
Other Crimes Charged													
Felony	0	0	0	0	0	0	0	0	0	0	0	0	0
Misdemeanor	0	0	0	0	0	0	0	0	0	0	0	0	0
Assault	0	0	0	0	0	0	0	0	0	0	0	0	0
Resisting Arrest	0	0	0	0	0	0	0	0	0	0	0	0	0
Interference	0	0	0	0	0	0	0	0	0	0	0	0	0
Disturbance	0	0	0	0	0	0	0	0	0	0	0	0	0
Curfew	0	0	0	0	0	0	0	0	0	0	0	0	0
Possession of Controlled Substance	0	0	0	0	0	0	0	0	0	0	0	0	0

Jackson PD: January - December 2023

	les.	e.b					t.d.		Count	0-4	New	D	Totals
Total Arrests	Jan.	Feb.	Mar. 1	Apr.	May	Jun. 3	July 5	Aug.	Sept.	Oct.	Nov.	Dec.	& Ave.
Over 21	0	0	0	0	0	0	0	0	0	0	0	0	0
18-20	3	2	1	0	2	3	4	1	2	0	1	9	28
15-17	0	0	0	0	1	0	1	2	1	0	0	0	5
14 and Under	0	0	0	0	0	0	0	0	0	0	0	0	0
Age Unknown	0	0	0	0	0	0	0	0	0	0	0	0	0
Total Cite/Release	3	0	1	0	1	1	1	0	1	0	0	8	16
Juvenile Cite/Release	0	0	0	0	1	0	0	0	0	0	0	0	1
Total Arrest/Custody	0	2	0	0	2	2	4	3	2	0	1	1	17
Juvenile Arrest/Custody	0	0	0	0	0	0	1	2	1	0	0	0	4
Day of Week	U	U	U	U	U	U	1			U	U	U	4
Monday	0	0	0	0	1	0	1	2	0	0	0	0	4
Tuesday	2	0	0	0	0	0	0	0	0	0	0	0	2
Wednesday	0	1	0	0	2	0	1	0	0	0	0	8	12
Thursday	0	0	0	0	0	0	0	0	0	0	0	0	0
		0					2						5
Friday	0		0	0	0	1		1	0	0	1	0	
Saturday	1	0	1	0	0	1	1	0	1	0	0	0	5
Sunday	0	1	0	0	0	1	0	0	2	0	0	1	5
Time 10am-4pm	0	0	0	0	0	0	0	0	0	0	0	0	0
•	0	0		0	0	0	0	0	0	0	0	0	0
4pm-10pm	1	1	0		2	0		0	0	0	1		6
10pm-12am	2	1	1	0	0	2	1	1	2	0	0	0	10
12am-2am	0	0	0	0	1	1	2	1	1	0	0	9	14
2am-4am	0	0	0	0	0	0		1	0	0	0	0	3
4am-10am	0	0	0	0	0	0	0	0	0	0	0	0	0
Age and Gender		_						_					
Female 14 and under	0	0	0	0	0	0	0	0	0	0	0	0	0
Female 15-17	0	0	0	0	1	0	0	0	0	0	0	0	1
Female 18-20	0	0	0	0	1	0	2	1	0	0	0	5	9
Female over 21	0	0	0	0	0	0	0	0	0	0	0	0	0
Female no age	0	0	0	0	0	0	0	0	0	0	0	0	0
Male 14 and under	0	0	0	0	0	0	0	0	0	0	0	0	0
Male 15-17	0	0	0	0	0	0	1	2	1	0	0	0	4
Male 18-20	3	2	1	0	1	3	2	0	2	0	1	4	19
Male over 21	0	0	0	0	0	0	0	0	0	0	0	0	0
Male no age	0	0	0	0	0	0	0	0	0	0	0	0	0
MIP	1	1	1	0	0	1	4	0	1	0	0	8	17
17 and Under	0	0	0	0	0	0	0	0	0	0	0	0	0
18-20	1	1	1	0	0	1	4	0	1	0	0	8	17
14 and Under	0	0	0	0	0	0	0	0	0	0	0	0	0
15-17	0	0	0	0	0	0	0	0	0	0	0	0	0
DUI	0	1	0	0	0	1	1	2	0	0	1	1	7
17 and Under	0	0	0	0	0	0	1	2	0	0	0	0	3
18-20	0	1	0	0	0	1	0	0	0	0	1	1	4
21 and Over	0	0	0	0	0	0	0	0	0	0	0	0	0
Open Container	0	0	0	0	0	0	0	0	0	0	0	0	0
Youthful Offender	3	2	1	0	3	0	5	2	1	0	0	8	25
Public Intoxication	0	0	0	0	0	1	0	0	2	0	0	0	3
17 and Under	0	0	0	0	0	0	0	0	1	0	0	0	1
18-20	0	0	0	0	0	1	0	0	1	0	0	0	2
21 and Over	0	0	0	0	0	0	0	0	0	0	0	0	0
14 and Under	0	0	0	0	0	0	0	0	0	0	0	0	0
15-17	0	0	0	0	0	0	0	0	1	0	0	0	1
Minor in Establishment	3	1	0	0	1	0	0	0	0	0	0	0	5
Furnish to Minor	0	0	0	0	0	0	0	0	0	0	0	0	0
Sell to Minor	0	0	0	0	0	0	0	0	0	0	0	0	0
False ID	3	1	0	0	0	1	0	0	0	0	0	0	5
BAC													
PBT	0.053	0.160	0	0	0.129	0.181	0.104	0.144	0.187	0	0.176	0.117	0.139
Intoximeter	0	0	0	0	0	0	0	0	0	0	0	0	0
Refused	0	0	1	0	0	0	1	0	0	0	0	0	2
Accident Related	0	0	0	0	0	0	0	0	0	0	0	0	0
Location of Offense													
l Dor	3	1	0	0	1	0	0	0	0	0	0	0	5
Bar	0	0	0	0	0	2	0	0	0	0	0	8	10

Park	0	0	1	0	0	0	0	0	0	0	0	0	1
Parking Lot	0	1	0	0	2	0	1	0	0	0	0	0	4
Residence	0	0	0	0	0	0	3	2	0	0	1	0	6
Restaurant	0	0	0	0	0	0	0	0	0	0	0	0	0
School	0	0	0	0	0	0	0	0	0	0	0	0	0
Street	0	0	0	0	0	1	1	1	3	0	0	1	7
Vehicle	0	0	0	0	0	0	0	0	0	0	0	0	0
Where Minor Obt. Alc.													
Bar	1	0	0	0	1	0	1	1	0	0	0	0	4
Home	0	0	0	0	0	1	0	0	0	0	0	0	1
Liquor Store	0	0	0	0	0	0	0	0	0	0	0	0	0
Party	0	0	0	0	0	0	0	0	0	0	0	0	0
Other Crimes Charged													
Felony	0	0	0	0	0	0	0	0	0	0	0	0	0
Misdemeanor	0	1	1	0	0	0	1	1	3	0	1	1	9
Assault	0	0	0	0	0	0	0	0	0	0	0	0	0
Resisting Arrest	0	0	0	0	0	0	0	0	0	0	0	0	0
Interference	0	0	0	0	0	0	0	0	0	0	0	0	0
Disturbance	0	0	0	0	0	0	0	0	0	0	0	0	0
Curfew	0	0	0	0	0	0	0	0	0	0	0	0	0
Possession of Controlled Substance	0	0	0	0	0	0	0	1	0	0	0	0	1

Lander PD: January - December 2023

	Jan.	Feb.	Mar.	Apr.	May	Jun.	July	Aug.	Sept.	Oct.	Nov.	Dec.	Totals & Ave.
Total Arrests	0	2	4	4	0	4	5	7	4	0	2	3	35
Over 21	0	0	0	0	0	0	0	0	0	0	0	0	0
18-20	0	1	0	1	0	0	0	4	0	0	0	0	6
15-17	0	1	3	3	0	2	4	2	4	0	2	2	23
14 and Under	0	0	1	0	0	2	1	1	0	0	0	1	6
Age Unknown	0	0	0	0	0	0	0	0	0	0	0	0	0
Total Cite/Release	0	1	4	0	0	3	3	6	3	0	2	3	25
Juvenile Cite/Release	0	1	4	0	0	3	3	3	3	0	2	3	22
			0				2			0	0	0	10
Total Arrest/Custody	0	1		4	0	1		1	1				
Juvenile Arrest/Custody	0	0	0	3	0	1	2	0	1	0	0	0	7
Day of Week		_				_				_	_		_
Monday	0	0	0	2	0	0	2	1	0	0	0	1	6
Tuesday	0	0	0	0	0	1	1	0	0	0	1	0	3
Wednesday	0	0	1	1	0	3	1	0	1	0	1	0	8
Thursday	0	0	0	0	0	0	0	0	0	0	0	0	0
Friday	0	2	0	0	0	0	0	4	1	0	0	2	9
Saturday	0	0	3	1	0	0	1	0	1	0	0	0	6
Sunday	0	0	0	0	0	0	0	2	1	0	0	0	3
Time													
10am-4pm	0	0	1	3	0	1	1	0	0	0	0	0	6
4pm-10pm	0	1	1	1	0	0	1	3	4	0	1	1	13
10pm-12am	0	0	0	0	0	3	0	3	0	0	0	0	6
12am-2am	0	0	0	0	0	0	0	0	0	0	1	1	2
2am-4am	0	0	0	0	0	0	0	0	0	0	0	0	0
4am-10am	0	1	2	0	0	0	3	1	0	0	0	1	8
	0	1		U	U	U	3	1	U	U	U	1	0
Age and Gender	0	_	- 4	0	0	0	0		0	0		1	-
Female 14 and under	0	0	1	0	0	0	0	1	0	0	0	1	3
Female 15-17	0	1	0	0	0	0	1	1	2	0	1	2	8
Female 18-20	0	1	0	1	0	0	0	0	0	0	0	0	2
Female over 21	0	0	0	0	0	0	0	0	0	0	0	0	0
Female no age	0	0	0	0	0	0	0	0	0	0	0	0	0
Male 14 and under	0	0	0	0	0	2	1	0	0	0	0	0	3
Male 15-17	0	0	3	3	0	2	3	1	2	0	1	0	15
Male 18-20	0	0	0	0	0	0	0	4	0	0	0	0	4
Male over 21	0	0	0	0	0	0	0	0	0	0	0	0	0
Male no age	0	0	0	0	0	0	0	0	0	0	0	0	0
MIP	0	2	4	4	0	4	5	7	4	0	2	3	35
17 and Under	0	1	4	3	0	4	5	3	4	0	2	3	29
18-20	0	1	0	1	0	0	0	4	0	0	0	0	6
14 and Under	0	0	1	0	0	2	1	1	0	0	0	1	6
15-17	0	1	3	3	0	2	4	2	4	0	2	2	23
DUI	0	0	0	0	0	0	0	0	0	0	0	0	0
17 and Under	0	0	0	0	0	0		0	0			0	0
							0			0	0		
18-20	0	0	0	0	0	0	0	0	0	0	0	0	0
21 and Over	0	0	0	0	0	0	0	0	0	0	0	0	0
Open Container	0	0	0	0	0	0	0	0	0	0	0	0	0
Youthful Offender	0	0	0	0	0	0	0	0	0	0	0	0	0
Public Intoxication	0	0	0	0	0	0	0	0	0	0	0	0	0
17 and Under	0	0	0	0	0	0	0	0	0	0	0	0	0
18-20	0	0	0	0	0	0	0	0	0	0	0	0	0
21 and Over	0	0	0	0	0	0	0	0	0	0	0	0	0
14 and Under	0	0	0	0	0	0	0	0	0	0	0	0	0
15-17	0	0	0	0	0	0	0	0	0	0	0	0	0
Minor in Establishment	0	0	0	0	0	0	0	0	0	0	0	0	0
Furnish to Minor	0	0	0	0	0	0	0	0	0	0	0	0	0
Sell to Minor	0	0	0	0	0	0	0	0	0	0	0	0	0
False ID	0	0	0	0	0	0	0	0	0	0	0	0	0
BAC	<u> </u>	_	-	-	-		-	_	-		_		_
	0	0.120	0.159	0.113	0.000	0.370	0.120	0.117	0.194	0.000	0.161	0.100	0.161
PRT				0.113	0.000	0.370	0.120	0.117	0.194	0.000	0.101	0.100	0.101
PBT	Λ				· · · · · ·				· U				U
Intoximeter	0	0	0										2
Intoximeter Refused	0	0	2	0	0	0	0	1	0	0	0	0	3
Intoximeter Refused Accident Related													3
Intoximeter Refused Accident Related Location of Offense	0	0	0	0	0	0	0	0	0	0	0	0	0
Intoximeter Refused Accident Related	0	0	2	0	0	0	0	1	0	0	0	0	

Park	0	0	0	0	0	0	0	0	0	0	0	0	0
Parking Lot	0	0	0	0	0	0	0	1	0	0	1	2	4
Residence	0	1	0	3	0	1	0	0	2	0	1	1	9
Restaurant	0	0	0	0	0	0	0	0	1	0	0	0	1
School	0	0	1	0	0	0	0	0	0	0	0	0	1
Street	0	1	2	0	0	0	4	0	1	0	0	0	8
Vehicle	0	0	0	0	0	0	0	6	0	0	0	0	6
Where Minor Obt. Alc.													
Bar	0	0	0	0	0	0	0	0	0	0	0	0	0
Home	0	0	0	0	0	0	0	0	0	0	0	0	0
Liquor Store	0	0	0	0	0	0	0	0	0	0	0	0	0
Party	0	0	0	0	0	0	0	0	0	0	0	0	0
Other Crimes Charged													
Felony	0	0	0	0	0	0	1	0	0	0	0	0	1
Misdemeanor	0	1	2	2	0	4	1	2	1	0	0	1	14
Assault	0	0	0	1	0	0	0	0	1	0	0	0	2
Resisting Arrest	0	0	0	1	0	0	0	0	0	0	0	0	1
Interference	0	0	0	0	0	0	1	0	0	0	0	0	1
Disturbance	0	0	0	0	0	0	0	0	0	0	0	0	0
Curfew	0	0	0	0	0	0	0	0	0	0	0	0	0
Possession of Controlled Substance	0	0	0	0	0	0	0	1	0	0	0	0	1

Laramie PD: January - December 2023

	Jan.	Feb.	Mar.	Apr.	May	Jun.	July	Aug.	Sept.	Oct.	Nov.	Dec.	Totals & Ave.
Total Arrests	5	12	10	1	10	4	11	9	12	12	2	3	91
Over 21	0	0	0	0	0	0	0	0	0	0	0	0	0
18-20	5	10	10	0	6	2	10	8	11	10	2	1	75
15-17	0	2	0	1	4	0	1	1	1	2	0	2	14
14 and Under	0	0	0	0	0	2	0	0	0	0	0	0	2
Age Unknown	0	0	0	0	0	0	0	0	0	0	0	0	0
Total Cite/Release	4	10	6	1	4	3	7	7	3	4	2	2	53
		2											
Juvenile Cite/Release	0		0	1	4	2	1	1	0	2	0	2	15
Total Arrest/Custody	1	2	4	0	6	1	4	2	9	8	0	1	38
Juvenile Arrest/Custody	0	0	0	0	0	0	0	0	1	0	0	0	1
Day of Week													
Monday	0	0	0	0	0	1	3	0	0	0	0	0	4
Tuesday	0	1	0	0	0	1	0	0	0	0	0	0	2
Wednesday	0	0	1	0	0	0	0	0	0	0	0	0	1
Thursday	0	3	0	0	0	0	1	0	0	0	1	2	7
Friday	0	0	2	0	5	0	1	1	3	4	1	0	17
Saturday	5	2	4	1	3	0	4	3	5	4	0	1	32
Sunday	0	6	3	0	2	2	2	5	4	4	0	0	28
Time													
10am-4pm	0	1	0	0	0	0	0	0	0	0	0	0	1
4pm-10pm	0	4	1	0	4	1	1	1	2	2	1	3	20
10pm-12am	0	2	3	0	0	0	4	0	2	3	0	0	14
12am-2am	3	0	5	1	2	2	2	7	6	4	1	0	33
2am-4am	2	4	1	0	4	1	4	1	2	3	0	0	22
4am-10am	0	1	0	0	0	0	0	0	0	0	0	0	1
Age and Gender		-								-			_
Female 14 and under	0	0	0	0	0	2	0	0	0	0	0	0	2
Female 15-17	0	1	0	0	1	0	0	0	0	2	0	2	6
Female 18-20	2	3	3	0	1	0	0	1	3	1	1	0	15
Female over 21	0	0	0	0	0	0	0	0	0	0	0	0	0
Female no age	0	0	0	0	0	0	0	0	0	0	0	0	0
Male 14 and under	0	0	0	0	0	0	0	0	0	0	0	0	0
Male 15-17	0	1	0	1	3	0	1	1	1	0	0	0	8
Male 18-20	3	7	7	0	5	2	10	7	8	9	1	1	60
Male over 21	0	0	0	0	0	0	0	0	0	0	0	0	0
Male no age	0	0	0	0	0	0	0	0	0	0	0	0	0
MIP	4	6	7	1	10	4	10	8	12	12	2	3	79
17 and Under	0	2	0	1	4	2	1	1	1	2	0	2	16
18-20	4	4	7	0	6	2	9	7	11	10	2	1	63
14 and Under	0	0	0	0	0	2	0	0	0	0	0	0	2
15-17	0	2	0	1	4	0	1	1	1	2	0	2	14
DUI	0	1	2	0	1	0	2	0	0	1	0	0	7
17 and Under	0	0	0	0	0	0	0	0	0	0	0	0	0
18-20	0	1	2	0	1	0	2	0	0	1	0	0	7
21 and Over	0	0	0	0	0	0	0	0	0	0	0	0	0
Open Container	0	0	0	0	0	0	0	0	0	0	0	0	0
Youthful Offender	1	0	0	0	0	0	0	0	0	0	0	0	1
Public Intoxication	0	0	0	0	0	0	1	1	1	0	0	0	3
17 and Under	0	0	0	0	0	0	0	0	0	0	0	0	0
18-20	0	0	0	0	0	0	1	1	1	0	0	0	3
21 and Over	0	0	0	0	0	0	0	0	0	0	0	0	0
14 and Under	0	0	0	0	0	0	0	0	0	0	0	0	0
15-17	0	0	0	0	0	0	0	0	0	0	0	0	0
Minor in Establishment	0	1	0	0	0	1	2	1	0	0	0	0	5
		0											
Furnish to Minor	0		1	0	0	0	0	0	0	0	0	0	1
Sell to Minor	0	0	0	0	0	0	0	0	0	0	0	0	0
False ID	3	5	3	0	3	1	1	3	3	1	0	0	23
BAC	1									_			1
PBT	0	0	0	0	0	0	0	0	0	0.185	0	0	0.185
Intoximeter	0.021	0.171	0.170	0	0.210	0	0.160	0	0	0	0	0	0.146
Refused	0	0	0	0	0	0	0	0	0	1	0	0	1
Accident Related	0	0	0	0	0	0	0	0	0	0	0	0	0
Location of Offense													
	_		0	0	_	0	0	0	0	_	0	_	5
Bar	0	5	U	U	0	U	U	U	U	0	U	0	5

Park	0	0	0	0	0	1	0	0	0	0	0	0	1
Parking Lot	0	1	2	0	1	0	0	0	0	0	0	0	4
Residence	0	1	1	0	0	0	0	0	0	0	0	0	2
Restaurant	1	0	0	0	0	0	0	0	0	0	0	0	1
School	0	1	0	0	1	0	0	0	0	2	0	0	4
Street	4	2	6	1	8	0	0	0	0	10	1	1	33
Vehicle	0	0	0	0	0	0	0	0	0	0	0	0	0
Where Minor Obt. Alc.													
Bar	1	0	0	0	2	0	0	0	0	0	0	0	3
Home	0	0	0	0	0	0	0	0	0	0	0	0	0
Liquor Store	0	0	0	0	0	0	0	0	0	0	0	0	0
Party	0	0	0	0	0	0	0	0	0	0	0	0	0
Other Crimes Charged													
Felony	0	0	0	0	0	0	0	0	0	0	0	0	0
Misdemeanor	0	0	0	0	1	0	0	1	0	0	0	1	3
Assault	0	0	0	0	0	0	0	0	0	0	0	0	0
Resisting Arrest	0	0	0	0	1	0	0	0	0	0	0	0	1
Interference	0	0	0	0	0	0	1	0	4	0	0	0	5
Disturbance	0	0	0	0	0	0	0	0	0	0	0	0	0
Curfew	0	0	0	0	0	0	0	0	0	0	0	0	0
Possession of Controlled Substance	0	1	0	0	1	0	0	0	1	0	0	0	3

Lincoln County: January - December 2023

	la.	e.t.				Lon	1.1.		Court	0.1	Maria	D	Totals
Total America	Jan.	Feb.	Mar.	Apr.	May	Jun.	July	Aug.	Sept.	Oct.	Nov.	Dec.	& Ave.
Total Arrests	2	0	0	0	0	1	0	1	3	0	1	2	10
Over 21	0	0	0	0	0	0	0	0	0	0	0	0	0
18-20	1	0	0	0	0	1	0	1	3	0	0	1	7
15-17	1	0	0	0	0	0	0	0	0	0	1	0	2
14 and Under	0	0	0	0	0	0	0	0	0	0	0	1	1
Age Unknown	0	0	0	0	0	0	0	0	0	0	0	0	0
Total Cite/Release	1	0	0	0	0	1	0	0	3	0	1	2	8
Juvenile Cite/Release	1	0	0	0	0	0	0	0	0	0	1	1	3
Total Arrest/Custody	1	0	0	0	0	0	0	1	0	0	0	0	2
Juvenile Arrest/Custody	0	0	0	0	0	0	0	0	0	0	0	0	0
Day of Week													
Monday	0	0	0	0	0	0	0	0	0	0	0	0	0
Tuesday	1	0	0	0	0	0	0	0	0	0	0	0	1
Wednesday	0	0	0	0	0	0	0	0	0	0	0	0	0
Thursday	0	0	0	0	0	0	0	0	2	0	0	0	2
Friday	0	0	0	0	0	1	0	0	0	0	1	0	2
Saturday	0	0	0	0	0	0	0	1	1	0	0	0	2
Sunday	1	0	0	0	0	0	0	0	0	0	0	2	3
Time													
10am-4pm	0	0	0	0	0	0	0	0	2	0	0	0	2
4pm-10pm	0	0	0	0	0	0	0	0	1	0	0	1	2
10pm-12am	1	0	0	0	0	1	0	0	0	0	1	0	3
12am-2am	0	0	0	0	0	0	0	1	0	0	0	0	1
2am-4am	1	0	0	0	0	0	0	0	0	0	0	0	1
4am-10am	0	0	0	0	0	0	0	0	0	0	0	1	1
Age and Gender													
Female 14 and under	0	0	0	0	0	0	0	0	0	0	0	0	0
Female 15-17	0	0	0	0	0	0	0	0	0	0	0	0	0
Female 18-20	0	0	0	0	0	0	0	0	0	0	0	0	0
Female over 21	0	0	0	0	0	0	0	0	0	0	0	0	0
Female no age	0	0	0	0	0	0	0	0	0	0	0	0	0
Male 14 and under	0	0	0	0	0	0	0	0	0	0	0	1	1
Male 15-17	1	0	0	0	0	0	0	0	0	0	1	0	2
Male 18-20	1	0	0	0	0	1	0	1	3	0	0	1	7
Male over 21	0		0	0			0	0	0	0		0	0
	0	0	0	0	0	0	0	0	0	0	0	0	0
Male no age						0							
MIP	2	0	0	0	0	1	0	1	3	0	1	2	10
17 and Under	1	0	0	0	0	0	0	0	0	0	1	1	3
18-20	1	0	0	0	0	1	0	1	3	0	0	1	7
14 and Under	0	0	0	0	0	0	0	0	0	0	0	1	1
15-17	1	0	0	0	0	0	0	0	0	0	1	0	2
DUI	0	0	0	0	0	0	0	1	0	0	0	0	1
17 and Under	0	0	0	0	0	0	0	0	0	0	0	0	0
18-20	0	0	0	0	0	0	0	1	0	0	0	0	1
21 and Over	0	0	0	0	0	0	0	0	0	0	0	0	0
Open Container	2	0	0	0	0	0	0	1	0	0	0	0	3
Youthful Offender	0	0	0	0	0	1	0	0	1	0	0	0	2
Public Intoxication	0	0	0	0	0	0	0	0	0	0	0	0	0
17 and Under	0	0	0	0	0	0	0	0	0	0	0	0	0
18-20	0	0	0	0	0	0	0	0	0	0	0	0	0
21 and Over	0	0	0	0	0	0	0	0	0	0	0	0	0
14 and Under	0	0	0	0	0	0	0	0	0	0	0	0	0
15-17	0	0	0	0	0	0	0	0	0	0	0	0	0
Minor in Establishment	0	0	0	0	0	0	0	0	0	0	0	0	0
Furnish to Minor	0	0	0	0	0	0	0	0	0	0	0	1	1
Sell to Minor	0	0	0	0	0	0	0	0	0	0	0	0	0
False ID	0	0	0	0	0	0	0	0	0	0	0	0	0
BAC		,	Ĭ	Ť	Ť		l -	Ĭ	Ť	Ť	Ť	Ť	<u> </u>
PBT	0.015	0	0	0	0	0.106	0	0	0.014	0	0	0.040	0.044
Intoximeter	0.013	0	0	0	0	0.100	0	0	0.014	0	0	0.040	0.044
	0	0	0	0	0	0	0	1	2	0	0	0	3
Refused Accident Related	0	0	0	0	0	0	0	0	0	0	0	0	0
	U	U	U	U	U	U	U	U	U	U	U	U	U
Location of Offense			-				_	_	_	_	_	_	_
Bar	0	0	0	0	0	0	0	0	0	0	0	0	0
Other	0	0	0	0	0	0	0	0	0	0	0	0	0
Park	0	0	0	0	0	1	0	0	0	0	0	0	1
Parking Lot	0	0	0	0	0	0	0	0	0	0	0	0	0

Residence	0	0	0	0	0	0	0	0	0	0	0	0	0
Restaurant	0	0	0	0	0	0	0	0	0	0	0	0	0
School	0	0	0	0	0	0	0	0	0	0	0	0	0
Street	0	0	0	0	0	0	0	1	3	0	1	2	7
Vehicle	2	0	0	0	0	0	0	0	0	0	0	0	2
Where Minor Obt. Alc.													
Bar	0	0	0	0	0	0	0	0	0	0	0	0	0
Home	1	0	0	0	0	0	0	0	0	0	0	1	2
Liquor Store	1	0	0	0	0	0	0	0	0	0	1	0	2
Party	0	0	0	0	0	1	0	1	0	0	0	0	2
Other Crimes Charged													
Felony	0	0	0	0	0	0	0	0	0	0	0	0	0
Misdemeanor	0	0	0	0	0	0	0	0	1	0	1	0	2
Assault	0	0	0	0	0	0	0	0	0	0	0	0	0
Resisting Arrest	0	0	0	0	0	0	0	0	0	0	0	0	0
Interference	0	0	0	0	0	0	0	0	0	0	0	0	0
Disturbance	0	0	0	0	0	0	0	0	0	0	0	0	0
Curfew	0	0	0	0	0	0	0	0	0	0	0	0	0
Possession of Controlled Substance	1	0	0	0	0	0	0	0	1	0	0	0	2

Moorcroft PD: January - December 2023

Moorcroft PD: January - Deco													Totals
	Jan.	Feb.	Mar.	Apr.	May	Jun.	July	Aug.	Sept.	Oct.	Nov.	Dec.	& Ave.
Total Arrests	0	0	0	0	2	0	2	2	0	0	0	0	6
Over 21	0	0	0	0	0	0	0	0	0	0	0	0	0
18-20	0	0	0	0	2	0	1	2	0	0	0	0	5
15-17	0	0	0	0	0	0	1	0	0	0	0	0	1
14 and Under	0	0	0	0	0	0	0	0	0	0	0	0	0
Age Unknown	0	0	0	0	0	0	0	0	0	0	0	0	0
Total Cite/Release	0	0	0	0	2	0	2	2	0	0	0	0	6
Juvenile Cite/Release	0	0	0	0	0	0	1	0	0	0	0	0	1
Total Arrest/Custody	0	0	0	0	0	0	0	0	0	0	0	0	0
Juvenile Arrest/Custody	0	0	0	0	0	0	0	0	0	0	0	0	0
Day of Week													
Monday	0	0	0	0	0	0	0	0	0	0	0	0	0
Tuesday	0	0	0	0	0	0	0	0	0	0	0	0	0
Wednesday	0	0	0	0	0	0	0	0	0	0	0	0	0
Thursday	0	0	0	0	0	0	0	0	0	0	0	0	0
Friday	0	0	0	0	0	0	1	0	0	0	0	0	1
Saturday	0	0	0	0	1	0	0	2	0	0	0	0	3
Sunday	0	0	0	0	1	0	1	0	0	0	0	0	2
Time		İ					İ				İ	1	
10am-4pm	0	0	0	0	0	0	0	0	0	0	0	0	0
4pm-10pm	0	0	0	0	0	0	1	2	0	0	0	0	3
10pm-12am	0	0	0	0	2	0	0	0	0	0	0	0	2
12am-2am	0	0	0	0	0	0	1	0	0	0	0	0	1
2am-4am	0	0	0	0	0	0	0	0	0	0	0	0	0
4am-10am	0	0	0	0	0	0	0	0	0	0	0	0	0
Age and Gender										-			
Female 14 and under	0	0	0	0	0	0	0	0	0	0	0	0	0
Female 15-17	0	0	0	0	0	0	1	0	0	0	0	0	1
Female 18-20	0	0	0	0	0	0	0	0	0	0	0	0	0
Female over 21	0	0	0	0	0	0	0	0	0	0	0	0	0
Female no age	0	0	0	0	0	0	0	0	0	0	0	0	0
Male 14 and under	0	0	0	0	0	0	0	0	0	0	0	0	0
Male 15-17	0	0	0	0	0	0	0	0	0	0	0	0	0
Male 18-20	0	0	0	0	2	0	1	2	0	0	0	0	5
Male over 21	0	0	0	0	0	0	0	0	0	0	0	0	0
	0	0	0	0		0	0	0		0	0	0	
Male no age					0				0			_	0
MIP	0	0	0	0	1	0	2	2	0	0	0	0	5
17 and Under	0	0	0	0	0	0	1	0	0	0	0	0	1
18-20	0	0	0	0	1	0	1	2	0	0	0	0	4
14 and Under	0	0	0	0	0	0	0	0	0	0	0	0	0
15-17	0	0	0	0	0	0	1	0	0	0	0	0	1
DUI	0	0	0	0	1	0	0	0	0	0	0	0	1
17 and Under	0	0	0	0	0	0	0	0	0	0	0	0	0
18-20	0	0	0	0	1	0	0	0	0	0	0	0	1
21 and Over	0	0	0	0	0	0	0	0	0	0	0	0	0
Open Container	0	0	0	0	0	0	0	0	0	0	0	0	0
Youthful Offender	0	0	0	0	0	0	0	0	0	0	0	0	0
Public Intoxication	0	0	0	0	0	0	0	0	0	0	0	0	0
17 and Under	0	0	0	0	0	0	0	0	0	0	0	0	0
18-20	0	0	0	0	0	0	0	0	0	0	0	0	0
21 and Over	0	0	0	0	0	0	0	0	0	0	0	0	0
14 and Under	0	0	0	0	0	0	0	0	0	0	0	0	0
15-17	0	0	0	0	0	0	0	0	0	0	0	0	0
Minor in Establishment	0	0	0	0	0	0	0	0	0	0	0	0	0
Furnish to Minor	0	0	0	0	0	0	0	0	0	0	0	0	0
Sell to Minor	0	0	0	0	0	0	0	0	0	0	0	0	0
False ID	0	0	0	0	0	0	0	0	0	0	0	0	0
BAC													
PBT	0	0	0	0	0	0	0.202	0.11	0	0	0	0	0
Intoximeter	0	0	0	0	0	0	0	0	0	0	0	0	0
Refused	0	0	0	0	1	0	0	0	0	0	0	0	1
Accident Related	0	0	0	0	0	0	0	0	0	0	0	0	0
Location of Offense									-				
Bar	0	0	0	0	0	0	0	0	0	0	0	0	0

Park	0	0	0	0	0	0	0	0	0	0	0	0	0
Parking Lot	0	0	0	0	1	0	0	0	0	0	0	0	1
Residence	0	0	0	0	0	0	0	0	0	0	0	0	0
Restaurant	0	0	0	0	0	0	0	0	0	0	0	0	0
School	0	0	0	0	0	0	0	0	0	0	0	0	0
Street	0	0	0	0	1	0	0	0	0	0	0	0	1
Vehicle	0	0	0	0	0	0	0	0	0	0	0	0	0
Where Minor Obt. Alc.													
Bar	0	0	0	0	0	0	0	0	0	0	0	0	0
Home	0	0	0	0	0	0	0	0	0	0	0	0	0
Liquor Store	0	0	0	0	0	0	0	0	0	0	0	0	0
Party	0	0	0	0	1	0	0	0	0	0	0	0	1
Other Crimes Charged													
Felony	0	0	0	0	0	0	0	0	0	0	0	0	0
Misdemeanor	0	0	0	0	0	0	0	1	0	0	0	0	1
Assault	0	0	0	0	0	0	0	0	0	0	0	0	0
Resisting Arrest	0	0	0	0	0	0	0	0	0	0	0	0	0
Interference	0	0	0	0	0	0	1	0	0	0	0	0	1
Disturbance	0	0	0	0	0	0	0	0	0	0	0	0	0
Curfew	0	0	0	0	0	0	0	0	0	0	0	0	0
Possession of Controlled Substance	0	0	0	0	1	0	0	0	0	0	0	0	1

Powell PD: January - December 2023

	Jan.	Feb.	Mar.	Apr.	May	Jun.	July	Aug.	Sept.	Oct.	Nov.	Dec.	Totals & Ave.
Total Arrests	1	1	2	3	1	1	2	1	1	5	0	1	19
Over 21	0	0	0	0	0	0	0	0	0	0	0	0	0
18-20	0	1	2	3	1	1	0	1	1	1	0	1	12
15-17	1	0	0	0	0	0	2	0	0	2	0	0	5
14 and Under	0	0	0	0	0	0	0	0	0	2	0	0	2
Age Unknown	0	0	0	0	0	0	0	0	0	0	0	0	0
Total Cite/Release	1	1	2	0	1	1	2	1	1	4	0	1	15
		0						0					
Juvenile Cite/Release	1	_	0	0	0	0	2		0	4	0	0	7
Total Arrest/Custody	0	0	0	3	0	0	0	0	0	1	0	0	4
Juvenile Arrest/Custody	0	0	0	0	0	0	0	0	0	0	0	0	0
Day of Week													
Monday	0	0	0	0	0	0	0	0	0	0	0	0	0
Tuesday	0	0	0	0	0	0	0	0	1	0	0	0	1
Wednesday	0	0	0	0	0	1	2	0	0	0	0	0	3
Thursday	0	0	2	0	0	0	0	0	0	0	0	0	2
Friday	1	0	0	0	0	0	0	0	0	3	0	1	5
Saturday	0	0	0	3	0	0	0	0	0	1	0	0	4
Sunday	0	1	0	0	1	0	0	1	0	1	0	0	4
Time													
10am-4pm	0	0	0	0	0	1	0	0	0	2	0	0	3
4pm-10pm	0	0	2	3	0	0	0	0	0	0	0	1	6
10pm-12am	0	0	0	0	0	0	0	0	0	0	0	0	0
12am-2am	0	0	0	0	0	0	2	0	1	1	0	0	4
2am-4am	0	1	0	0	0	0	0	0	0	1	0	0	2
4am-10am	1	0	0	0	1	0	0	1	0	1	0	0	4
Age and Gender	_				•			-		-			-
Female 14 and under	0	0	0	0	0	0	0	0	0	0	0	0	0
Female 15-17	0	0	0	0	0	0	1	0	0	0	0	0	1
						0							
Female 18-20	0	0	1	0	0		0	0	1	0	0	0	2
Female over 21	0	0	0	0	0	0	0	0	0	0	0	0	0
Female no age	0	0	0	0	0	0	0	0	0	0	0	0	0
Male 14 and under	0	0	0	0	0	0	0	0	0	2	0	0	2
Male 15-17	1	0	0	0	0	0	1	0	0	2	0	0	4
Male 18-20	0	1	1	3	1	1	0	1	0	1	0	1	10
Male over 21	0	0	0	0	0	0	0	0	0	0	0	0	0
Male no age	0	0	0	0	0	0	0	0	0	0	0	0	0
MIP	1	1	2	0	1	1	2	1	1	3	0	1	14
17 and Under	1	0	0	0	0	0	2	0	0	3	0	0	6
18-20	0	1	2	0	1	1	0	1	1	0	0	1	8
14 and Under	0	0	0	0	0	0	0	0	0	1	0	0	1
15-17	1	0	0	0	0	0	2	0	0	2	0	0	5
DUI	0	0	0	1	0	0	0	0	0	0	0	0	1
17 and Under	0	0	0	0	0	0	0	0	0	0	0	0	0
18-20	0	0	0	1	0	0	0	0	0	0	0	0	1
21 and Over	0	0	0	0	0	0	0	0	0	0	0	0	0
Open Container	0	0	0	1	0	0	0	0	0	0	0	0	1
Youthful Offender	0	0	0	0	0	0	0	0	0	1	0	0	1
Public Intoxication	0	0	0	0	0	0	0	0	0	0	0	0	0
17 and Under	0	0	0	0	0	0	0	0	0	0	0	0	0
18-20	0	0	0	0	0	0	0	0	0	0	0	0	0
21 and Over	0	0	0	0	0	0	0	0	0	0	0	0	0
14 and Under	0	0	0	0	0	0	0	0	0	0	0	0	0
15-17	0	0	0	0	0	0	0	0	0	0	0	0	0
Minor in Establishment	0	0	0	0	0	0	0	0	0	0	0	0	0
Furnish to Minor	0	0	0	0	0	0	0	0	0	1	0	0	1
Sell to Minor	0	0	0	0	0	0	0	0	0	0	0	0	0
False ID	0	0	0	1	0	0	0	0	0	0	0	0	1
BAC													
PBT	0	0.127	0.011	0	0	0.123	0.090	0.260	0.018	0.136	0	0.099	0.108
Intoximeter	0	0	0	0.085	0	0	0	0	0	0	0	0	0.085
Refused	0	0	0	0	0	0	0	0	0	0	0	0	0
Accident Related	0	0	0	0	0	0	0	0	0	0	0	0	0
	t	1						Ì				1	1
Location of Offense													
Location of Offense Bar	0	0	0	0	0	0	0	0	0	0	0	0	0

Park	0	0	0	0	0	0	0	0	0	0	0	0	0
Parking Lot	0	0	0	0	0	0	0	0	0	1	0	0	1
Residence	0	0	0	0	1	0	0	0	0	0	0	0	1
Restaurant	0	0	0	0	0	0	0	0	0	0	0	0	0
School	1	0	0	0	0	0	0	0	1	2	0	0	4
Street	0	1	0	0	0	0	0	0	0	0	0	0	1
Vehicle	0	0	2	1	0	0	2	0	0	1	0	1	7
Where Minor Obt. Alc.													
Bar	0	0	0	0	0	0	0	0	0	0	0	0	0
Home	0	0	0	0	0	0	0	1	0	0	0	0	1
Liquor Store	0	0	0	0	0	0	0	0	0	0	0	0	0
Party	0	0	0	0	0	0	0	0	0	0	0	0	0
Other Crimes Charged													
Felony	0	0	0	0	0	0	0	0	0	0	0	0	0
Misdemeanor	0	0	0	1	0	0	0	0	0	0	0	0	1
Assault	0	0	0	0	0	0	0	0	0	0	0	0	0
Resisting Arrest	0	0	0	0	0	0	0	0	0	0	0	0	0
Interference	0	0	0	0	1	0	0	0	0	0	0	0	1
Disturbance	0	0	0	0	0	0	0	0	0	0	0	0	0
Curfew	0	0	0	0	0	0	0	0	0	0	0	0	0
Possession of Controlled Substance	0	0	0	0	0	0	0	0	0	0	0	1	1

Rawlins PD: January - December 2023

	Jan.	Feb.	Mar.	Apr	May	Jun.	luk	Aug	Sont	Oct.	Nov.	Dec.	Totals & Ave.
Total Arrests	0	3	0	Apr.	May 0	0	July 0	Aug.	Sept.	0	1	12	18
Over 21	0	0	0	0	0	0	0	0	0	0	0	1	1
18-20	0	0	0	1	0	0	0	1	0	0	0	6	8
15-17	0	3	0	0	0	0	0	0	0	0	1	5	9
14 and Under	0	0	0	0	0	0	0	0	0	0	0	0	0
Age Unknown	0	0	0	0	0	0	0	0	0	0	0	0	0
Total Cite/Release	0	3	0	1	0	0	0	1	0	0	1	9	15
	_	3	0	0		0		0		0		4	
Juvenile Cite/Release	0	0	0	0	0	0	0	0	0		0	3	8
Total Arrest/Custody	0	0	0	0	0	0	0	0	0	0	0	1	1
Juvenile Arrest/Custody	U	U	U	U	U	U	U	U	U	U	U	1	1
Day of Week				0	0				0				
Monday	0	0	0	0	0	0	0	0	0	0	0	0	0
Tuesday	0	3	0	0	0	0	0	0	0	0	0	0	3
Wednesday	0	0	0	0	0	0	0	0	0	0	0	0	0
Thursday	0	0	0	0	0	0	0	0	0	0	1	0	1
Friday	0	0	0	0	0	0	0	0	0	0	0	0	0
Saturday	0	0	0	0	0	0	0	1	0	0	0	0	1
Sunday	0	0	0	1	0	0	0	0	0	0	0	12	13
Time		<u> </u>										<u> </u>	
10am-4pm	0	0	0	0	0	0	0	0	0	0	0	0	0
4pm-10pm	0	0	0	0	0	0	0	1	0	0	0	0	1
10pm-12am	0	0	0	1	0	0	0	0	0	0	1	9	11
12am-2am	0	3	0	0	0	0	0	0	0	0	0	0	3
2am-4am	0	0	0	0	0	0	0	0	0	0	0	3	3
4am-10am	0	0	0	0	0	0	0	0	0	0	0	0	0
Age and Gender													
Female 14 and under	0	0	0	0	0	0	0	0	0	0	0	0	0
Female 15-17	0	2	0	0	0	0	0	0	0	0	0	3	5
Female 18-20	0	0	0	1	0	0	0	0	0	0	0	1	2
Female over 21	0	0	0	0	0	0	0	0	0	0	0	0	0
Female no age	0	0	0	0	0	0	0	0	0	0	0	0	0
Male 14 and under	0	0	0	0	0	0	0	0	0	0	0	0	0
Male 15-17	0	1	0	0	0	0	0	0	0	0	1	2	4
Male 18-20	0	0	0	0	0	0	0	1	0	0	0	5	6
Male over 21	0	0	0	0	0	0	0	0	0	0	0	1	1
Male no age	0	0	0	0	0	0	0	0	0	0	0	0	0
MIP	0	3	0	1	0	0	0	1	0	0	1	10	16
17 and Under	0	3	0	0	0	0	0	0	0	0	1	4	8
18-20	0	0	0	1	0	0	0	1	0	0	0	6	8
	0	0	0	0	0	0	0	0		0	0	0	0
14 and Under 15-17	_		0	0	0	0	0	0	0	0	1	4	
	0	3							0		1		8
DUI	0	0	0	0	0	0	0	0	0	0	0	1	1
17 and Under	•	0	0	0	0	0	0	0	0	0			
18-20	0	0	0	0	0	0	0	0	0	0	0	0	0
21 and Over	0	0	0	0	0	0	0	0	0	0	0	0	0
Open Container	0	0	0	0	0	0	0	0	0	0	1	0	1
Youthful Offender	0	0	0	0	0	0	0	0	0	0	0	0	0
Public Intoxication	0	0	0	0	0	0	0	0	0	0	0	0	0
17 and Under	0	0	0	0	0	0	0	0	0	0	0	0	0
18-20	0	0	0	0	0	0	0	0	0	0	0	0	0
21 and Over	0	0	0	0	0	0	0	0	0	0	0	0	0
14 and Under	0	0	0	0	0	0	0	0	0	0	0	0	0
15-17	0	0	0	0	0	0	0	0	0	0	0	0	0
Minor in Establishment	0	0	0	0	0	0	0	0	0	0	0	0	0
Furnish to Minor	0	0	0	0	0	0	0	0	0	0	0	1	1
Sell to Minor	0	0	0	0	0	0	0	0	0	0	0	0	0
False ID	0	0	0	0	0	0	0	0	0	0	0	0	0
BAC													
PBT	0	0.177	0	0.110	0	0	0	0.119	0	0	0	0.225	0.158
Intoximeter	0	0	0	0	0	0	0	0	0	0	0	0	0
Refused	0	0	0	0	0	0	0	0	0	0	0	0	0
Accident Related	0	0	0	0	0	0	0	0	0	0	0	0	0
Location of Offense	+ -		<u> </u>								<u> </u>		
Bar	0	0	0	0	0	0	0	0	0	0	0	0	0
Other	0	0	0	0	0	0	0	0	0	0	0	0	0
Oute	U	U	U	U	U	U	U	U	U	U	U	U	U

Park	0	0	0	0	0	0	0	0	0	0	0	0	0
Parking Lot	0	0	0	0	0	0	0	1	0	0	0	0	1
Residence	0	3	0	0	0	0	0	0	0	0	0	9	12
Restaurant	0	0	0	0	0	0	0	0	0	0	0	0	0
School	0	0	0	0	0	0	0	0	0	0	0	0	0
Street	0	0	0	0	0	0	0	0	0	0	0	0	0
Vehicle	0	0	0	1	0	0	0	0	0	0	1	3	5
Where Minor Obt. Alc.													
Bar	0	0	0	0	0	0	0	0	0	0	0	0	0
Home	0	0	0	0	0	0	0	0	0	0	0	0	0
Liquor Store	0	0	0	0	0	0	0	0	0	0	0	0	0
Party	0	0	0	0	0	0	0	1	0	0	0	9	10
Other Crimes Charged													
Felony	0	0	0	0	0	0	0	0	0	0	0	0	0
Misdemeanor	0	0	0	0	0	0	0	0	0	0	0	1	1
Assault	0	0	0	0	0	0	0	0	0	0	0	0	0
Resisting Arrest	0	0	0	0	0	0	0	0	0	0	0	0	0
Interference	0	0	0	0	0	0	0	0	0	0	0	1	1
Disturbance	0	0	0	0	0	0	0	1	0	0	0	0	1
Curfew	0	0	0	0	0	0	0	0	0	0	0	0	0
Possession of Controlled Substance	0	0	0	1	0	0	0	0	0	0	0	0	1

Rock Springs PD: January - December 2023

	Jan.	Feb.	Mar.	Apr.	May	Jun.	July	Aug.	Sept.	Oct.	Nov.	Dec.	Totals & Ave.
Total Arrests	11	17	1	2	8	1	6	24	9	4	1	18	102
Over 21	0	0	0	0	0	0	0	0	0	0	0	0	0
18-20	8	16	1	1	1	0	3	11	7	2	0	13	63
15-17	3	1	0	1	7	0	3	10	2	2	1	5	35
14 and Under	0	0	0	0	0	1	0	3	0	0	0	0	4
Age Unknown	0	0	0	0	0	0	0	0	0	0	0	0	0
Total Cite/Release	9	17	1	2	8	1	6	22	9	4	1	16	96
Juvenile Cite/Release	3	1	0	1	7	1	3	11	2	2	1	5	37
Total Arrest/Custody	2	0	0	0	0	0	0	2	0	0	0	2	6
Juvenile Arrest/Custody	0	0	0	0	0	0	0	2	0	0	0	0	2
Day of Week													
Monday	0	0	0	0	0	0	0	1	0	1	0	4	6
Tuesday	0	0	0	0	0	0	0	1	2	1	1	7	12
Wednesday	0	0	0	0	4	0	0	4	0	0	0	0	8
Thursday	2	1	0	1	0	0	0	3	0	1	0	0	8
Friday	1	0	0	0	1	0	2	6	7	0	0	1	18
Saturday	3	16	1	0	0	1	0	7	0	1	0	0	29
Sunday	5	0	0	1	3	0	4	2	0	0	0	6	21
Time						-						-	
10am-4pm	1	1	1	0	0	0	0	0	0	2	0	3	8
4pm-10pm	3	0	0	1	5	0	1	4	0	0	1	1	16
10pm-12am	2	1	0	1	0	0	0	11	1	1	0	1	18
12am-2am	4	4	0	0	2	0	2	6	0	0	0	9	27
2am-4am	0	11	0	0	1	0	0	3	0	0	0	3	18
4am-10am	1	0	0	0	0	1	3	0	8	1	0	1	15
Age and Gender		0	0	0	0		3	0			0		13
Female 14 and under	0	0	0	0	0	1	0	2	0	0	0	0	3
Female 15-17	3	0	0	1	3	0	2	1	0	1	0	3	14
Female 18-20	5	10	0	0	0	0	1	3	1	0	0	2	22
Female over 21	0	0	0	0	0	0	0	0	0	0	0	0	0
Female no age	0	0	0	0	0	0	0	0	0	0	0	0	0
Male 14 and under	0	0	0	0	0	0	0	1	0	0	0	0	1
Male 15-17	0	1	0	0	4	0	1	9	2	1	1	2	21
Male 18-20	3	6	1	1	1	0	2	8	6	2	0	11	41
Male over 21	0	0	0	0	0	0	0	0	0	0	0	0	0
Male no age	0	0	0	0	0	0	0	0	0	0	0	0	0
MIP	1	1	1	1	0	1	0	0	1	3	1	4	14
17 and Under	0	1	0	0	0	1	0	0	1	2	1	3	9
18-20	1	0	1	1	0	0	0	0	0	1	0	1	5
14 and Under	0	0	0	0	0	1	0	0	0	0	0	0	1
15-17	0	1	0	0	0	0	0	0	1	2	1	3	8
DUI	2	0	0	0	0	0	0	2	0	0	0	0	4
17 and Under	0	0	0	0	0	0	0	2	0	0	0	0	2
18-20	2	0	0	0	0	0	0	0	0	0	0	0	2
21 and Over	0	0	0	0	0	0	0	0	0	0	0	0	0
Open Container	0	0	0	0	0	0	0	0	1	0	0	0	1
Youthful Offender	8	16	0	1	8	0	6	22	7	1	0	14	83
Public Intoxication	0	0	0	0	0	0	0	0	0	0	0	0	0
17 and Under	0	0	0	0	0	0	0	0	0	0	0	0	0
18-20	0	0	0	0	0	0	0	0	0	0	0	0	0
21 and Over	0	0	0	0	0	0	0	0	0	0	0	0	0
14 and Under	0	0	0	0	0	0	0	0	0	0	0	0	0
15-17	0	0	0	0	0	0	0	0	0	0	0	0	0
Minor in Establishment	0	0	0	0	0	0	0	0	0	0	0	0	0
Furnish to Minor	0	0	0	0	0	0	0	0	0	0	0	0	0
Sell to Minor	0	0	0	0	0	0	0	0	0	0	0	0	0
False ID	0	0	0	0	0	0	0	0	0	0	0	0	0
BAC						-		-	-			-	-
PBT	0.030	0	0	0	0.118	0	0	0	0	0	0	0	0.074
Intoximeter	0.030	0	0	0	0.110	0	0	0	0	0	0	0	0.074
Refused	0	0	0	0	0	0	0	0	0	0	0	0	0
Accident Related	0	0	0	0	0	0	0	0	0	0	0	0	0
Location of Offense	1	0	J	0	- 0	0	0	0	J	0	"	0	U
Bar	0	0	0	0	0	0	0	0	0	0	0	0	0
	_												
Other	0	0	0	0	0	0	0	11	0	0	1	1	13

Park	0	0	0	0	0	0	0	0	0	0	0	0	0
Parking Lot	0	0	0	0	0	0	0	0	0	0	0	0	0
Residence	8	15	1	2	6	1	6	8	0	3	0	14	64
Restaurant	0	0	0	0	0	0	0	0	7	0	0	0	7
School	0	1	0	0	0	0	0	0	1	1	0	3	6
Street	0	0	0	0	0	0	0	5	0	0	0	0	5
Vehicle	3	1	0	0	2	0	0	0	1	0	0	0	7
Where Minor Obt. Alc.													
Bar	0	0	0	0	0	0	0	0	0	0	0	0	0
Home	0	0	0	0	0	0	0	0	0	0	0	0	0
Liquor Store	0	0	0	0	0	0	0	0	0	0	0	0	0
Party	0	0	0	0	0	0	0	0	0	0	0	0	0
Other Crimes Charged													
Felony	0	0	0	0	0	0	0	0	0	0	0	0	0
Misdemeanor	0	0	0	0	0	0	0	0	0	0	0	0	0
Assault	0	0	0	0	0	0	0	0	0	0	0	0	0
Resisting Arrest	0	0	0	0	0	0	0	0	0	0	0	0	0
Interference	0	0	0	0	0	0	0	0	0	0	0	0	0
Disturbance	0	0	0	0	0	0	0	0	0	0	0	0	0
Curfew	0	0	0	0	0	0	0	0	0	0	0	0	0
Possession of Controlled Substance	0	0	0	0	0	0	0	0	0	0	0	0	0

Sheridan PD: January - December 2023

	Jan.	Feb.	Mar.	Apr.	May	Jun.	July	Aug.	Sept.	Oct.	Nov.	Dec.	Totals & Ave.
Total Arrests	6	1	6	12	5	7	12	1	5	3	0	2	60
Over 21	0	0	0	0	0	0	0	0	0	0	0	0	0
18-20	4	1	4	3	4	4	11	0	3	2	0	2	38
15-17	0	0	1	9	1	3	1	1	2	1	0	0	19
14 and Under	2	0	1	0	0	0	0	0	0	0	0	0	3
Age Unknown	0	0	0	0	0	0	0	0	0	0	0	0	0
Total Cite/Release	6	1	4	12	4	7	10	1	4	3	0	2	54
		0	2	9									
Juvenile Cite/Release	2				1	3	1	1	2	1	0	0	22
Total Arrest/Custody	0	0	2	0	1	0	2	0	1	0	0	0	6
Juvenile Arrest/Custody	0	0	0	0	0	0	0	0	0	0	0	0	0
Day of Week													
Monday	0	0	0	0	1	0	0	0	1	2	0	0	4
Tuesday	4	0	0	1	0	0	0	0	1	0	0	0	6
Wednesday	0	0	0	0	0	0	2	0	0	0	0	1	3
Thursday	0	0	2	0	2	0	0	0	2	0	0	0	6
Friday	2	0	0	2	1	3	2	0	1	0	0	0	11
Saturday	0	1	2	0	1	0	3	1	0	1	0	1	10
Sunday	0	0	2	9	0	4	5	0	0	0	0	0	20
Time													
10am-4pm	2	0	1	0	0	0	0	0	1	0	0	0	4
4pm-10pm	0	0	1	0	2	0	0	0	0	0	0	2	5
10pm-12am	4	1	1	0	2	0	4	0	1	0	0	0	13
	0	0	3	3	1	4	3				0	0	17
12am-2am								1	2	0			
2am-4am	0	0	0	9	0	3	3	0	0	2	0	0	17
4am-10am	0	0	0	0	0	0	2	0	1	1	0	0	4
Age and Gender													
Female 14 and under	1	0	0	0	0	0	0	0	0	0	0	0	1
Female 15-17	0	0	1	4	0	1	0	1	2	1	0	0	10
Female 18-20	4	0	2	0	1	1	5	0	1	0	0	1	15
Female over 21	0	0	0	0	0	0	0	0	0	0	0	0	0
Female no age	0	0	0	0	0	0	0	0	0	0	0	0	0
Male 14 and under	1	0	1	0	0	0	0	0	0	0	0	0	2
Male 15-17	0	0	0	5	1	2	1	0	0	0	0	0	9
Male 18-20	0	1	2	3	3	3	6	0	2	2	0	1	23
Male over 21	0	0	0	0	0	0	0	0	0	0	0	0	0
Male no age	0	0	0	0	0	0	0	0	0	0	0	0	0
MIP	5	1	5	12	4	7	10	0	5	3	0	2	54
17 and Under	1	0	2	9	1	3	1	0	2	1	0	0	20
18-20	4	1	3	3	3	4	9	0	3	2	0	2	34
14 and Under	1	0	1	0	0	0	0	0	0	0	0	0	2
	_												
15-17	0	0	1	9	1	3	1	0	2	1	0	0	18
DUI	0	0	1	0	1	0	2	1	1	0	0	0	6
17 and Under	0	0	0	0	0	0	0	1	0	0	0	0	1
18-20	0	0	1	0	1	0	2	0	1	0	0	0	5
21 and Over	0	0	0	0	0	0	0	0	0	0	0	0	0
Open Container	0	0	0	0	0	0	0	0	0	0	0	0	0
Youthful Offender	0	0	1	0	1	0	0	0	1	0	0	0	3
Public Intoxication	0	0	0	0	0	0	0	0	0	0	0	0	0
17 and Under	0	0	0	0	0	0	0	0	0	0	0	0	0
18-20	0	0	0	0	0	0	0	0	0	0	0	0	0
21 and Over	0	0	0	0	0	0	0	0	0	0	0	0	0
14 and Under	0	0	0	0	0	0	0	0	0	0	0	0	0
15-17	0	0	0	0	0	0	0	0	0	0	0	0	0
Minor in Establishment	0	0	0	0	0	0	0	0	0	0	0	0	0
Furnish to Minor	1	0	0	0	0	0	0	0	0	0	0	0	1
Sell to Minor	0	0	0	0	0	0	0	0	0	0	0	0	0
	0	0	1	0	1	0	1	0	1	0	0	0	4
False ID	U	U	1	U	1	U	1	U	1	U	U	U	4
BAC													
PBT	0.088	0.200	0.095	0.098	0.077	0.091	0.169	0	0.102	0.010	0	0.116	0.104
Intoximeter	0	0	0	0	0.180	0	0	0	0	0	0	0	0.180
Refused	0	0	0	1	0	0	1	0	0	0	0	0	2
Accident Related	0	0	0	0	0	0	0	0	0	0	0	0	0
Location of Offense													
Bar	0	0	1	0	2	0	1	0	1	0	0	0	5

Park	0	0	0	0	0	0	0	0	0	0	0	0	0
Parking Lot	0	0	0	0	0	0	0	0	0	0	0	0	0
Residence	4	0	2	9	0	0	2	0	0	1	0	0	18
Restaurant	0	0	0	0	0	0	0	0	0	0	0	0	0
School	2	0	1	0	0	0	0	0	1	0	0	0	4
Street	0	0	1	2	3	6	1	0	0	0	0	0	13
Vehicle	0	0	0	0	0	1	5	1	1	2	0	0	10
Where Minor Obt. Alc.													
Bar	0	0	1	1	2	0	2	0	1	0	0	0	7
Home	2	0	2	0	0	0	0	0	1	1	0	0	6
Liquor Store	0	0	0	0	0	0	0	0	0	0	0	0	0
Party	0	1	0	9	0	0	1	0	0	0	0	0	11
Other Crimes Charged													
Felony	0	0	0	0	0	0	1	0	0	0	0	0	1
Misdemeanor	0	0	0	0	1	0	1	0	0	0	0	0	2
Assault	0	0	0	0	0	0	0	0	0	0	0	1	1
Resisting Arrest	0	0	0	0	0	0	0	0	0	0	0	0	0
Interference	0	0	1	0	0	0	0	0	0	0	0	0	1
Disturbance	0	0	0	0	0	0	0	0	0	0	0	0	0
Curfew	0	0	0	2	0	3	0	1	1	0	0	0	7
Possession of Controlled Substance	0	0	0	1	0	0	0	0	0	0	0	0	1

Torrington PD: January - December 2023

	Jan.	Feb.	Mar.	Apr.	May	Jun.	July	Aug.	Sept.	Oct.	Nov.	Dec.	Totals & Ave.
Total Arrests	8	0	0	0	0	0	2	5	0	4	0	5	24
Over 21	0	0	0	0	0	0	0	0	0	0	0	0	0
18-20	8	0	0	0	0	0	0	4	0	3	0	3	18
15-17	0	0	0	0	0	0	2	1	0	1	0	2	6
14 and Under	0	0	0	0	0	0	0	0	0	0	0	0	0
Age Unknown	0	0	0	0	0	0	0	0	0	0	0	0	0
							2						
Total Cite/Release	8	0	0	0	0	0		5	0	3	0	5	23
Juvenile Cite/Release	0	0	0	0	0	0	2	1	0	0	0	2	5
Total Arrest/Custody	0	0	0	0	0	0	0	0	0	1	0	0	1
Juvenile Arrest/Custody	0	0	0	0	0	0	0	0	0	1	0	0	1
Day of Week													
Monday	0	0	0	0	0	0	0	0	0	0	0	0	0
Tuesday	0	0	0	0	0	0	0	1	0	1	0	0	2
Wednesday	3	0	0	0	0	0	0	0	0	0	0	0	3
Thursday	0	0	0	0	0	0	0	0	0	0	0	0	0
Friday	0	0	0	0	0	0	0	0	0	0	0	2	2
Saturday	5	0	0	0	0	0	1	3	0	3	0	3	15
Sunday	0	0	0	0	0	0	1	1	0	0	0	0	2
•	1 0	U	U	U	U	U	1	1	U	U	U	, , ,	
Time	_	_	_		_	_	_	_		_	_	_	_
10am-4pm	0	0	0	0	0	0	0	0	0	0	0	0	0
4pm-10pm	3	0	0	0	0	0	0	1	0	1	0	3	8
10pm-12am	5	0	0	0	0	0	0	0	0	2	0	2	9
12am-2am	0	0	0	0	0	0	2	1	0	1	0	0	4
2am-4am	0	0	0	0	0	0	0	3	0	0	0	0	3
4am-10am	0	0	0	0	0	0	0	0	0	0	0	0	0
Age and Gender													
Female 14 and under	0	0	0	0	0	0	0	0	0	0	0	0	0
Female 15-17	0	0	0	0	0	0	0	1	0	0	0	1	2
Female 18-20	2	0	0	0	0	0	0	0	0	0	0	0	2
Female over 21	0	0	0	0	0	0	0	0	0	0	0	0	0
	0	0	0	0	0	0	0	0	0	0	0	0	0
Female no age													
Male 14 and under	0	0	0	0	0	0	0	0	0	0	0	0	0
Male 15-17	0	0	0	0	0	0	2	0	0	1	0	1	4
Male 18-20	6	0	0	0	0	0	0	4	0	3	0	3	16
Male over 21	0	0	0	0	0	0	0	0	0	0	0	0	0
Male no age	0	0	0	0	0	0	0	0	0	0	0	0	0
MIP	1	0	0	0	0	0	0	1	0	1	0	0	3
17 and Under	0	0	0	0	0	0	0	0	0	1	0	0	1
18-20	1	0	0	0	0	0	0	1	0	0	0	0	2
14 and Under	0	0	0	0	0	0	0	0	0	0	0	0	0
15-17	0	0	0	0	0	0	0	0	0	1	0	0	1
DUI	0	0	0	0	0	0	0	0	0	0	0	0	0
17 and Under	0	0	0	0	0	0	0	0	0	0	0	0	0
18-20	0	0	0	0	0	0	0	0	0	0	0	0	0
21 and Over	0	0	0	0	0	0	0	0	0	0	0	0	0
Open Container	0	0	0	0	0	0	0	0	0	0	0	0	0
•													
Youthful Offender	7	0	0	0	0	0	2	4	0	1	0	2	16
Public Intoxication	0	0	0	0	0	0	0	0	0	0	0	0	0
17 and Under	0	0	0	0	0	0	0	0	0	0	0	0	0
18-20	0	0	0	0	0	0	0	0	0	0	0	0	0
21 and Over	0	0	0	0	0	0	0	0	0	0	0	0	0
14 and Under	0	0	0	0	0	0	0	0	0	0	0	0	0
15-17	0	0	0	0	0	0	0	0	0	0	0	0	0
Minor in Establishment	0	0	0	0	0	0	0	0	0	3	0	0	3
Furnish to Minor	0	0	0	0	0	0	0	0	0	0	0	0	0
Sell to Minor	0	0	0	0	0	0	0	0	0	0	0	0	0
False ID	0	0	0	0	0	0	0	0	0	0	0	3	3
BAC	+ -				_ <u> </u>	_ <u> </u>	⊢ Ť	⊢ 		_ <u> </u>			
PBT	0.104	0	0	0	0	0	0.072	0.053	0	0.167	0	0.110	0.102
	0.104				0		0.073	0.052	0	0.167		0.116	0.102
Intoximeter	0	0	0	0	0	0	0	0	0	0	0	0	0
Refused	1	0	0	0	0	0	0	0	0	0	0	0	1
Accident Related	0	0	0	0	0	0	0	0	0	0	0	0	0
Location of Offense													
Bar	0	0	0	0	0	0	0	0	0	0	0	0	0
Dai	0		-	_		_	_	_	•	_	_		_

Park	0	0	0	0	0	0	0	0	0	0	0	2	2
Parking Lot	0	0	0	0	0	0	0	0	0	0	0	0	0
Residence	0	0	0	0	0	0	0	3	0	0	0	0	3
Restaurant	0	0	0	0	0	0	0	0	0	1	0	3	4
School	8	0	0	0	0	0	0	0	0	0	0	0	8
Street	0	0	0	0	0	0	0	2	0	0	0	0	2
Vehicle	0	0	0	0	0	0	0	0	0	0	0	0	0
Where Minor Obt. Alc.													
Bar	0	0	0	0	0	0	0	0	0	0	0	0	0
Home	0	0	0	0	0	0	0	0	0	0	0	0	0
Liquor Store	0	0	0	0	0	0	0	0	0	0	0	0	0
Party	0	0	0	0	0	0	0	0	0	0	0	0	0
Other Crimes Charged													
Felony	0	0	0	0	0	0	0	0	0	0	0	0	0
Misdemeanor	0	0	0	0	0	0	0	0	0	1	0	0	1
Assault	0	0	0	0	0	0	0	0	0	0	0	0	0
Resisting Arrest	0	0	0	0	0	0	0	0	0	0	0	0	0
Interference	0	0	0	0	0	0	0	0	0	0	0	0	0
Disturbance	0	0	0	0	0	0	0	0	0	0	0	0	0
Curfew	0	0	0	0	0	0	0	1	0	0	0	0	1
Possession of Controlled Substance	0	0	0	0	0	0	0	0	0	0	0	0	0

Unita County: January - December 2023

	Jan.	Feb.	Mar.	Apr.	May	Jun.	July	Aug.	Sept.	Oct.	Nov.	Dec.	Totals & Ave.
Total Arrests	0	0	0	0	0	0	0	0	1	0	1	0	2
Over 21	0	0	0	0	0	0	0	0	0	0	0	0	0
18-20	0	0	0	0	0	0	0	0	1	0	0	0	1
15-17	0	0	0	0	0	0	0	0	0	0	1	0	1
14 and Under	0	0	0	0	0	0	0	0	0	0	0	0	0
Age Unknown	0	0	0	0	0	0	0	0	0	0	0	0	0
Total Cite/Release	0	0	0	0	0	0	0	0	0	0	0	0	0
Juvenile Cite/Release	0	0	0	0	0	0	0	0	0	0	0	0	0
Total Arrest/Custody	0	0	0	0	0	0	0	0	1	0	1	0	2
Juvenile Arrest/Custody	0	0	0	0	0	0	0	0	0	0	1	0	1
Day of Week													
Monday	0	0	0	0	0	0	0	0	0	0	0	0	0
Tuesday	0	0	0	0	0	0	0	0	0	0	0	0	0
Wednesday	0	0	0	0	0	0	0	0	0	0	0	0	0
Thursday	0	0	0	0	0	0	0	0	0	0	0	0	0
Friday	0	0	0	0	0	0	0	0	0	0	0	0	0
Saturday	0	0	0	0	0	0	0	0	1	0	1	0	2
Sunday	0	0	0	0	0	0	0	0	0	0	0	0	0
Time													
10am-4pm	0	0	0	0	0	0	0	0	0	0	0	0	0
4pm-10pm	0	0	0	0	0	0	0	0	1	0	0	0	1
10pm-12am	0	0	0	0	0	0	0	0	0	0	0	0	0
12am-2am	0	0	0	0	0	0	0	0	0	0	1	0	1
2am-4am	0	0	0	0	0	0	0	0	0	0	0	0	0
4am-10am	0	0	0	0	0	0	0	0	0	0	0	0	0
Age and Gender													
Female 14 and under	0	0	0	0	0	0	0	0	0	0	0	0	0
Female 15-17	0	0	0	0	0	0	0	0	0	0	0	0	0
Female 18-20	0	0	0	0	0	0	0	0	0	0	0	0	0
Female over 21	0	0	0	0	0	0	0	0	0	0	0	0	0
Female no age	0	0	0	0	0	0	0	0	0	0	0	0	0
Male 14 and under	0	0	0	0	0	0	0	0	0	0	0	0	0
Male 15-17	0	0	0	0	0	0	0	0	0	0	1	0	1
Male 18-20	0	0	0	0	0	0	0	0	1	0	0	0	1
Male over 21	0	0	0	0	0	0	0	0	0	0	0	0	0
Male no age	0	0	0	0	0	0	0	0	0	0	0	0	0
MIP	0	0	0	0	0	0	0	0	1	0	1	0	2
17 and Under	0	0	0	0	0	0	0	0	0	0	1	0	1
18-20	0	0	0	0	0	0	0	0	1	0	0	0	1
14 and Under	0	0	0	0	0	0	0	0	0	0	0	0	0
15-17	0	0	0	0	0	0	0	0	0	0	1	0	1
DUI	0	0	0	0	0	0	0	0	0	0	0	0	0
17 and Under	0	0	0	0	0	0	0	0	0	0	0	0	0
18-20	0	0	0	0	0	0	0	0	0	0	0	0	0
21 and Over	0	0	0	0	0	0	0	0	0	0	0	0	0
Open Container	0	0	0	0	0	0	0	0	0	0	0	0	0
Youthful Offender	0	0	0	0	0	0	0	0	0	0	0	0	0
Public Intoxication	0	0	0	0	0	0	0	0	0	0	0	0	0
17 and Under	0	0	0	0	0	0	0	0	0	0	0	0	0
18-20	0	0	0	0	0	0	0	0	0	0	0	0	0
21 and Over	0	0	0	0	0	0	0	0	0	0	0	0	0
14 and Under	0	0	0	0	0	0	0	0	0	0	0	0	0
15-17	0	0	0	0	0	0	0	0	0	0	0	0	0
Minor in Establishment	0	0	0	0	0	0	0	0	0	0	0	0	0
Furnish to Minor	0	0	0	0	0	0	0	0	0	0	0	0	0
Sell to Minor	0	0	0	0	0	0	0	0	0	0	0	0	0
False ID	0	0	0	0	0	0	0	0	0	0	0	0	0
BAC				_	_					_			
PBT	0	0	0	0	0	0	0	0	0.117	0	0.217	0	0.167
Intoximeter	0	0	0	0	0	0	0	0	0	0	0	0	0
Refused	0	0	0	0	0	0	0	0	0	0	0	0	0
Accident Related	0	0	0	0	0	0	0	0	0	0	0	0	0
Location of Offense							<u> </u>				<u> </u>		
Bar	0	0	0	0	0	0	0	0	0	0	0	0	0
Other	0	0	0	0	0	0	0	0	1	0	1	0	2

Park	0	0	0	0	0	0	0	0	0	0	0	0	0
Parking Lot	0	0	0	0	0	0	0	0	0	0	0	0	0
Residence	0	0	0	0	0	0	0	0	0	0	0	0	0
Restaurant	0	0	0	0	0	0	0	0	0	0	0	0	0
School	0	0	0	0	0	0	0	0	0	0	0	0	0
Street	0	0	0	0	0	0	0	0	0	0	0	0	0
Vehicle	0	0	0	0	0	0	0	0	0	0	0	0	0
Where Minor Obt. Alc.													
Bar	0	0	0	0	0	0	0	0	0	0	0	0	0
Home	0	0	0	0	0	0	0	0	0	0	0	0	0
Liquor Store	0	0	0	0	0	0	0	0	0	0	0	0	0
Party	0	0	0	0	0	0	0	0	1	0	1	0	2
Other Crimes Charged													
Felony	0	0	0	0	0	0	0	0	0	0	0	0	0
Misdemeanor	0	0	0	0	0	0	0	0	0	0	0	0	0
Assault	0	0	0	0	0	0	0	0	0	0	0	0	0
Resisting Arrest	0	0	0	0	0	0	0	0	0	0	0	0	0
Interference	0	0	0	0	0	0	0	0	0	0	0	0	0
Disturbance	0	0	0	0	0	0	0	0	0	0	0	0	0
Curfew	0	0	0	0	0	0	0	0	0	0	0	0	0
Possession of Controlled Substance	0	0	0	0	0	0	0	0	0	0	0	0	0

University of wyoming PD: Jai	iluary Dec												Totals
	Jan.	Feb.	Mar.	Apr.	May	Jun.	July	Aug.	Sept.	Oct.	Nov.	Dec.	& Ave.
Total Arrests	5	9	14	6	3	0	1	13	54	24	7	1	137
Over 21	0	0	1	0	0	0	0	0	0	0	1	0	2
18-20	5	9	12	6	3	0	1	12	53	24	6	1	132
15-17	0	0	1	0	0	0	0	1	1	0	0	0	3
14 and Under	0	0	0	0	0	0	0	0	0	0	0	0	0
Age Unknown	0	0	0	0	0	0	0	0	0	0	0	0	0
Total Cite/Release	3	7	10	4	1	0	1	8	51	24	7	1	117
Juvenile Cite/Release	0	0	0	0	0	0	0	0	1	0	0	0	1
Total Arrest/Custody	2	2	4	2	2	0	0	5	3	0	0	0	20
Juvenile Arrest/Custody	0	0	1	0	0	0	0	1	0	0	0	0	2
Day of Week													
Monday	0	0	0	0	0	0	1	2	0	1	0	0	4
Tuesday	1	0	0	0	0	0	0	0	4	4	0	0	9
Wednesday	0	0	0	1	1	0	0	2	0	0	0	0	4
Thursday	0	0	0	2	0	0	0	0	4	2	0	0	8
Friday	1	0	2	0	2	0	0	0	11	1	1	1	19
Saturday	1	8	5	2	0	0	0	3	33	13	4	0	69
Sunday	2	1	7	1	0	0	0	6	2	3	2	0	24
Time													
10am-4pm	0	0	0	0	0	0	0	0	10	1	3	0	14
4pm-10pm	0	3	2	1	2	0	1	2	13	14	1	0	39
10pm-12am	1	1	0	0	0	0	0	2	4	0	0	0	8
12am-2am	1	4	2	3	1	0	0	3	27	8	3	0	52
2am-4am	2	0	10	2	0	0	0	6	0	1	0	1	22
4am-10am	1	1	0	0	0	0	0	0	0	0	0	0	2
Age and Gender													
Female 14 and under	0	0	0	0	0	0	0	0	0	0	0	0	0
Female 15-17	0	0	0	0	0	0	0	0	1	0	0	0	1
Female 18-20	2	5	5	2	1	0	0	7	16	8	3	1	50
Female over 21	0	0	0	0	0	0	0	0	0	0	0	0	0
Female no age	0	0	0	0	0	0	0	0	0	0	0	0	0
Male 14 and under	0	0	0	0	0	0	0	0	0	0	0	0	0
Male 15-17	0	0	1	0	0	0	0	1	0	0	0	0	2
Male 18-20	3	4	7	4	2	0	1	5	37	16	3	0	82
Male over 21	0	0	1	0	0	0	0	0	0	0	1	0	2
Male no age	0	0	0	0	0	0	0	0	0	0	0	0	0
MIP	4	8	11	5	3	0	1	9	50	22	6	1	120
17 and Under	0	0	0	0	0	0	0	0	1	0	0	0	1
18-20	4	8	11	5	3	0	1	9	49	22	6	1	119
14 and Under	0	0	0	0	0	0	0	0	0	0	0	0	0
15-17	0	0	0	0	0	0	0	0	1	0	0	0	1
DUI	0	0	1	1	0	0	0	2	0	0	0	0	4
17 and Under	0	0	1	0	0	0	0	1	0	0	0	0	2
18-20	0	0	0	1	0	0	0	1	0	0	0	0	2
21 and Over	0	0	0	0	0	0	0	0	0	0	0	0	0
Open Container	0	0	0	0	0	0	0	0	0	0	0	0	0
Youthful Offender	0	0	1	0	0	0	0	0	0	0	0	0	1
Public Intoxication	0	0	0	0	0	0	0	0	1	0	0	0	1
17 and Under	0	0	0	0	0	0	0	0	0	0	0	0	0
18-20	0	0	0	0	0	0	0	0	1	0	0	0	1
21 and Over	0	0	0	0	0	0	0	0	0	0	0	0	0
14 and Under	0	0	0	0	0	0	0	0	0	0	0	0	0
15-17	0	0	0	0	0	0	0	0	0	0	0	0	0
Minor in Establishment	0	0	0	0	0	0	0	0	0	0	0	0	0
Furnish to Minor	0	0	1	0	0	0	0	0	0	1	1	0	3
Sell to Minor	0	0	0	0	0	0	0	0	0	0	0	0	0
False ID	2	2	1	1	0	0	0	3	6	1	0	0	16
BAC													
PBT	0.200	0.140	0.133	0.159	0.060	0	0	0.087	0.103	0.093	0.174	0	0.128
Intoximeter	0	0	0.056	0	0	0	0	0	0	0	0	0	0.056
Refused	2	4	6	1	0	0	0	4	26	18	4	1	66
Accident Related	0	0	0	0	0	0	0	0	0	0	0	0	0
Location of Offense		1											
Bar	0	0	0	0	0	0	0	0	0	0	0	0	0
Other	1	2	3	0	2	0	0	0	30	9	2	0	49
*		· -	·	·	·								

Park	0	0	0	0	0	0	0	0	0	0	0	0	0
Parking Lot	0	0	0	0	0	0	0	0	2	0	0	0	2
Residence	3	7	6	0	1	0	1	7	17	13	3	1	59
Restaurant	0	0	0	0	0	0	0	0	0	0	0	0	0
School	0	0	0	0	0	0	0	0	0	0	0	0	0
Street	0	0	5	6	0	0	0	6	5	1	1	0	24
Vehicle	0	0	0	0	0	0	0	0	0	0	0	0	0
Where Minor Obt. Alc.													
Bar	3	0	0	2	0	0	0	1	1	0	0	0	7
Home	0	0	0	0	1	0	0	0	0	0	0	0	1
Liquor Store	0	0	0	0	0	0	0	0	0	0	0	0	0
Party	1	6	12	4	2	0	0	12	53	23	6	1	120
Other Crimes Charged													
Felony	0	0	0	0	0	0	0	0	0	0	0	0	0
Misdemeanor	0	0	0	0	0	0	0	1	0	1	0	0	2
Assault	0	0	0	0	0	0	0	0	0	0	0	0	0
Resisting Arrest	0	0	0	0	0	0	0	0	0	0	0	0	0
Interference	0	0	1	0	0	0	0	0	1	0	0	0	2
Disturbance	0	0	0	0	0	0	0	0	0	0	0	0	0
Curfew	0	0	0	0	0	0	0	0	0	0	0	0	0
Possession of Controlled Substance	0	0	0	0	0	0	0	1	0	0	0	0	1

ACKNOWLEDGEMENTS

This initiative was a collaborative effort on the part of the administrators, enforcement team leaders and records personnel from all twenty law enforcement agencies that participated. The Initiative was successful due to the unwavering support of the administrators. The day-to-day supervision of enforcement activities by the team leaders, the daily collection and monthly tabulation/submittal of arrest data was an ambitious undertaking, and their efforts should be acknowledged as well. The collective efforts of all assigned department staff were essential to the overall success of this Initiative.

BIG HORN COUNTY

Ken Blackburn – Sheriff Keri Angell – Administration Lori Smallwood – County Clerk

CARBON COUNTY

Alex Bakken – Sheriff

Shawn Kelly – Undersheriff

Brian Lally - Lieutenant

CASPER

Jeff Broneck – Sergeant Sara Nelson – Sergeant Adam Uhrich – Sergeant Diane Berg – Records

CHEYENNE

David Allen - Officer Joann Young - Officer

DOUGLAS

Todd Mathews - Lieutenant

Letabeth Wagers – Records/Municipal Court Clerk

<u>GILLETTE</u>

Chuck Deaton - Chief of Police

Kelly Alger - Captain

Leah Foster – Senior Administrative Assistant

HOT SPRINGS COUNTY

Jerimie Kraushaar – Sheriff

Molly Coyne – Administrative Assistant

JACKSON

Rob Andazola- Sergeant Sandy Birdshaw

LANDER

Garrett Millington – Sergeant Kenneth Stigers – Officer LARAMIE

Ryan Thompson - Lieutenant
Craig Lenhardt - Sergeant
LINCOLN COUNTY
Brian Andrews – Captain

Corry Bassett – SRO
MOORCROFT

Bill Bryant – Chief of Police

POWELL

Roy Eckerdt – Chief of Police Matt McCaslin – Lieutenant

Lisa Baker - Administrative Assistant

RAWLINS

Michael Ward - Chief of Police

Valeta Rodabaugh - Communications Supervisor Katrina James – Administrative Assistant

ROCK SPRINGS

Bill Erspamer – Chief of Police Amanda Salazar - Commander Elizabeth Coontz – Records Supervisor

SHERIDAN

Travis Koltiska, Chief of Police

Sarah Benavidez - Administrative Services Coordinator

TORRINGTON

Joel Sandlian – Sergeant Heidi Borton – Records <u>UINTA COUNTY</u> Andy Kopp – Sheriff

Frostie Egley - Administrative Assistant

UNIVERSITY OF WYOMING

Josh Holland – Chief of Police

Kelsey Anderson - Sergeant

EUDL Grant Manager: Lori Emmert – Wyoming Association of Sheriffs and Chiefs of Police

COVER PHOTO: University of Wyoming

PROJECT MANAGER VITA

CONTACT INFORMATION:

Ernest L. Johnson, Director of Services Johnson & Associates 1036 Durango Douglas, WY 82633

Phone: (307) 351-8614 E-mail: eljohns1@gmail.com

Website: http://www.jandaconsulting.com

RELATED EDUCATION & EXPERIENCE:

- Twenty-four years experience as an administrator of a state agency with direct responsibility for budget development and administration, planning, organizing, directing, staffing, and program services delivery.
- Master's degree in Public Administration; over thirty-five years experience training and working with executives to achieve excellence in government, manage and implement change, increase organizational effectiveness and maximize program efficiency.
- Conducted in-depth management studies for criminal justice agencies for the states of Massachusetts and New Hampshire. These studies assessed the delivery of program services by agencies with statewide responsibilities and provided recommendations for increasing organizational efficiency and agency credibility.
- ➤ Over thirty-five years of experience in researching, writing, and administering a variety of federal and state grants. Grants involved in excess of several million dollars for a wide variety of purposes: personnel, equipment, training, research and providing services with targeted priorities.
- Extensive experience in researching, evaluating and implementing a wide variety of projects. These projects varied in scope and duration, and many required the involvement and partnership of multiple agencies and personnel throughout the state, as well as the enactment of state legislation.
 - Evaluation performed for the Substance Abuse Division WDH "Responsible Server Training Program" – October 2002
 - Managed the Wyoming First Lady's Initiative to Reduce Underage Drinking November 2004 to September 2006
 - Managed project and authored report: A Comprehensive Review of Alcohol State Statutes: Findings and Recommendations for Reducing Underage and Binge Drinking in Wyoming – 2008
 - Management Review of the Wyoming Seat Belt Coalition: Mission, Goals and Work Scope – September 2011
- ➤ Thirty years of experience in conducting a variety of feasibility studies
 - o Conducted numerous feasibility studies for the Wyoming Legislature
 - Most recent feasibility study conducted for the Town of Wright: "Should the Town of Wright create its own Police Department?" May 2004

Wyoming Youth and Alcohol Data - 2023

- ➤ Inducted into the Wyoming Association of Sheriffs and Chiefs of Police Law Enforcement Officers Hall of Fame in 2011
- > Conducted executive level training for the US Department of Justice/ State Department:
 - o Instructed a 40-hour training course entitled "The Office of Professional Responsibility" for the Lithuania National Police command staff 2001
 - Instructed an 80-hour training course entitled "Sex Crimes Investigations" for Investigators and Prosecutors in Lithuania - 2001
- ➤ Faculty Criminal Justice Department University of Wyoming (September 2000 to September 2012)
 - Criminal Justice Management, Concepts of Modern Policing, Ethics in the Administration of Justice, Criminal Justice Civil Liability, Politics and the Judicial Process, Criminal Courts and Processes, and Police Deviance.
- ➤ Management consultant for the Wyoming Association of Sheriffs and Chiefs of Police Projects completed or currently in progress:
 - o Evaluation of Alcohol Factors in Custodial Arrest in Wyoming May 2005
 - Statewide Public Opinion Survey: Alcohol Issues and Policies (phone survey of 4,600 residents of Wyoming – Report released November 2006
 - Evaluation of Alcohol Factors in Custodial Arrests in Wyoming 2006: Phase I (data collection), Phase II (Analysis, Findings and Strategies)
 - Evaluation of Alcohol Factors in Custodial Arrests in Wyoming 2007, 2008, 2009
 - o Alcohol and Crime in Wyoming: 2006 2008
 - o Alcohol and Crime in Wyoming: 2010 2023
 - Wyoming Youth and Alcohol Reports: 2010-2023
 - Project Manager for the Enforcing Underage Drinking Laws Program September 2007 to May 2009
 - Project Manager for WY-CIA Wyoming Communities in Action Phase I, Phase II September 2007 to May 2009
 - Project Manager for Reducing Underage Drinking and Driving October 2007 to September 2009
 - Project Coordinator for Project Safe Neighborhoods in Wyoming: A national initiative directed by the US Department of Justice aimed at reducing gun crimes and violence in this country.
- Facilitator/Coordinator for the Wyoming Seat Belt Coalition December 2006 to 2014
- Administration and coordination of WYDOT-Highway Safety's Selective Traffic Enforcement Program Grants for Wyoming law enforcement agencies—December 2008 to October 2020
- ➤ Facilitator for the Wyoming Safe Communities Project FY 2012
- ➤ Facilitator/Coordinator for the Governor's Council on Impaired Driving December 2011 to October 2020