

Hampden Engineering is a world leader in design and development of engineering training systems for universities, colleges, and technical institutes. Since 1954, Hampden has supplied state-of-the-art equipment to engineering schools throughout the United States and in more than 50 countries worldwide.

Comprehensive Engineering Training Systems

Hampden offers complete hardware and software for engineering training at all levels of complexity. Its comprehensive engineering equipment solutions address a range of engineering disciplines, including:

- Heat mass and transfer
- Fluid mechanics
- Civil engineering
- Chemical engineering

Hampden continues to develop and introduce new products in response to technological needs.

Hampden MILLIAM COMPLETE



Mechanical Engineering

Fluid Mechanics



Model H-6910-CDL
Wind Tunnel



Model H-6910-12A
Wind Tunnel

Standard Products...Designed to Meet your Growing Needs!

Mechanical Engineering



Model H-6950 Flow Measurement Unit



Centrifugal Pump Test Demonstrator



Model H-6960 Laminar Flow Analysis Demonstrator



Model H-6920
Pipe Friction Demonstrator

Mechanical Engineering




Model H-6985
Waterhammer Demonstrator



Model H-6980
Series/Parallel Pump Test Demonstrator



Model H-6640
Air Flow Unit, Shown with Options -10A, -10B, -20A, -20B



Model H-6970
Hydrokinetics Demonstrator
Shown with H-6970-U Ultrasonic Height Gauge Option




Model H-6925-CDLFluid Circuit Demonstrator with Computer Data Logging Option


Mechanical Engineering



Model H-6740Air Ventilation System Trainer



Model H-6878-CDLSix-Pass Heat Exchanger Demonstrator w/ Computer Data Logging Option



Model H-6990
Tilting Water Channel and Gate



Water Hydration System (Options shown: H-6540-10 Water Hydraulic Bench, H-6540-15 Bernoulli's Theorem Demonstration Apparatus, H-6540-16 Impact of a Jet Module, and H-6540-17 Calibration of Orifices)

Mechanical Engineering



Model H-6940 Multi-Purpose Flume



Model H-6530
Hydraulic Demonstration Channel



Model H-6531

Hydraulic Demonstration Channel



Model H-6523ASediment Transport Channel Demonstrator



Model H-6510
Drainage and Seepage Tank Demonstrator



Model H-6520
Infiltration Demonstrator

Mechanical Engineering

Heat Mass and Transfer



Model H-6710-CDL
Refrigeration Demonstrator with Computer
Data Logging Option



Model H-6850-21
Concentric Tube Heat Exchanger



Model H-6882-CDL


Convection Heat Transfer Demonstrator
with Computer Data Logging Option



Model H-6870
Cooling Tower Demonstrator, shown with Water Distribution Column #3



Model H-6856 Cross-Flow Heat Exchanger



Model H-6715

Six-Pass Heat Exchanger Demonstrator w/ Computer Data Logging Option




Model H-6830 Heat Pump Trainer

Mechanical Engineering

Heat Mass and Transfer Continued



Model H-6860
Conduction Heat Transfer Demonstrator



Model H-6970
Hydrokinetics Demonstrator



Model H-6850-20-CDL

Double-Pipe Heat Exchanger (Water to Steam)



Model H-6820-CDL

Dual Heat Pump Demonstrator



Model H-6862A
Conduction Heat Transfer Demonstrator



Model H-6898
Thermal Radiation Trainer



Model H-6852 Modular Heat Exchange Demonstrator

Mechanical Engineering

Heat Mass and Transfer Continued



Model H-6879-CDL


Nucleate Boiling Heat Transfer Demonstrator
with Computer Data Logging Option



Model H-6899AThermal Radiation Demonstrator



Model H-181-100B Steam Boiler Trainer



Model H-6720 Refrigeration Unit



Model H-GTL-1Geothermal Trainer

Mechanical Engineering

Heat Mass and Transfer Continued



Model H-CRT-1Commercial Refrigeration Trainer



Model H-ACT-1Air Conditioning System Trainer



Model H-ACD-1A-CDL
Air Conditioning Demonstrator

Chemical Engineering



Model H-6173Fractional Distillation System

The Model H-6173 makes educational and industrial experimentation possible in a virtually limitless range—from simple steady-state binary separations to highly sophisticated process dynamics research including column hydraulics and packing

materials. Even bench-scale pilot production runs are feasible with appropriate modifications.

Because of its compact size, relatively large capacity boiler, relatively large condensing tube surface and versatile rapidlymanipulable feed and measurement hardware, this system possesses considerably more flexibility than conventional

laboratory distillation equipment. Changes in operating conditions are quickly effected and column response is rapid. Students, teachers and industrial researchers are able to collect more pertinent data in a shorter time than with conventional

equipment and carry exploration into distillation phenomena and processes further and at a lower cost.

The effects of vaporization, condensation and liquid-vapor mixing—relative to the separation of volatile liquid systems by the application of heat—are observed and measured under the dynamic conditions of column operation.

The Model H-6173 requires only water and electrical connections for operation. Because the unit has very rapid response and glass column walls, it is also used effectively in lecture demonstrations. The unit is designed for closed-loop operation with feed and product streams cycled through a common reservoir tank. However, it can be arranged to effectively separate a feedstream with separate distillate and bottoms product.

Chemical Engineering Continued



Model H-6150
Liquid-to-Liquid Extraction
Demonstrator



Model H-6160 Solid-to-Liquid Extraction Demonstrator



Model H-6290-CDLC
Gas/Liquid Tubular Absorption
Column with Computer Data
Logging & Control



Model H-6252 Modular Chemical Reactor System



Model H-FPST-1
Flame Propagation and Study Trainer



Model H-6140
Double-Effect Evaporator Demonstrator

Chemical Engineering Continued



Model H-IDK-1Desalination Process Trainer



Model H-6250 Chemical Liquid Reactor Demonstrator



Model H-6260
Chemical Liquid Tubular Reactor Demonstrator



Model H-6271

Mass Transfer and Diffusion Coefficients



Model H-6180
Tray Drier Demonstrator



Model H-6290
Gas/Liquid Absorption Column

Chemical Engineering Continued



Model H-ICS-8189-4 Instrumentation & Controls Trainer



Model H-ICS-pHX pH Control Trainer



Model H-ICS-7617
Instrument and Process Control Trainer



Model H-ICS-8189-4ph
Instrumentation, Controls & pH Control Trainer



Model H-ICS-pHT pH Process Control Trainer




Model H-ICS-7627
Instrumentation & Controls Program

Civil Engineering

Hydrology



Model H-6535 Hydrostatics Bench



Model H-6925-CDL
Fluid Circuit Demonstrator



Model H-6530Hydraulic Demonstration Channel



Model H-6510
Drainage and Seepage Tank Demonstrator



Model H-6524

Mobile Bed and Flow Visualization Tank Demonstrator

Civil Engineering

Hydrology Continued



Model H-6531
Hydraulic Demonstration Channel



Model H-6523A
Sediment Transport Channel Demonstrator



Model H-6527Sedimentation Study Trainer



Model H-6920Pipe Friction Demonstrator



Model H-6526
Ground Water Flow Tank




Model H-6540

Water Hydration System (Options shown: H-6540-10 Water Hydraulic Bench, H-6540-15 Bernoulli's Theorem Demonstration Apparatus,
H-6540-16 Impact of a Jet Module, and H-6540-17 Calibration of Orifices)

Civil Engineering

Hydrology Continued



Model H-6940 Multi-Purpose Flume



Model H-6950 Flow Measurement Unit



Model H-6960 Laminar Flow Analysis Demonstrator



Model H-6970Hydrokinetics Demonstrator



Model H-6990
Tilting Water Channel and Gate



Model H-6850 Heat Transfer Unit

to Meet your Growing Needs!

Civil Engineering

Air Flow Systems



Model H-6910-12A-CDL Wind Tunnel



Model H-6910-CDL Wind Tunnel



Model H-6910-24-CDL-250 Wind Tunnel (Shown with control unit)





Model H-6640 Air Flow Unit



Model H-6740 Air Ventilation System Trainer

Civil Engineering

Structures



Model H-6320 Structures Test System shown with H-6320-10 plastic truss option



Model H-6320 Structures Test System shown with H-6320-60 crane beam option



Model H-6320 Structures Test System shown with H-6320-71 flat beam assembly option



Model H-6320
Structures Test System
shown with H-6320-20 wing-beam with whiffle tree option



Model H-6320 Structures Test System shown with H-6320-70 vertical mounted truss option



Model H-6311
Torsion Test Demonstrator

Civil Engineering

Structures Continued

A hydraulic tensile testing machine with a screw-type operating cylinder which gives completely smooth and step-less loading. The cylinder is operated by means of a lever which is designed so that only light hand power is required to obtain maximum load. The convenient size and the sturdy structure make the Model H-6310 a highly reliable and risk-free machine. The power is read on a large and clearly visible indicating instrument. The instrument is provided with a maximum-value indicator which shows the power at failure on the test rod.



Model H-6310-10

Hydraulic Tension Testing Machine
(Shown with option -10 Tensile
Test Rod Set)



Model H-6310-20
Hydraulic Tension Testing
Machine (Shown with option
-20 Brinell Test Piece Set)



Model H-6310-31
Hydraulic Tension Testing
Machine (Shown with option
-31 Bending Device)



Model H-6310-32
Hydraulic Tension Testing
Machine (Shown with option
-32 Large Compression
Plates)



Hydraulic Tension Testing Machine (Shown with option -38 PC-Aided Measurement Recording System)



Model H-6310-33

Hydraulic Tension Testing

Machine (Shown with option

-33 Helical Spring Test)



Model H-6310-34
Hydraulic Tension Testing
Machine (Shown with option
-34 Disc Spring Test)



Model H-6310-36
Hydraulic Tension Testing
Machine (Shown with
option -36 Shear Test)



Model H-6310-37
Hydraulic Tension Testing
Machine (Shown with option
-37 Deep Draw Test)

Bio Engineering



Model H-BIO-100

Bio Diesel Demonstrator



Model H-ETS-1A
Ethanol Production Process System



Model H-6150-TTTable Top Liquid to Liquid
Extraction Demonstrator



Model H-6252 Modular Chemical Reactor System



Model H-6515 Anaerobic Digester




Model H-6535
Hydrostatics Bench



Model H-6518Aerobic Digester

Electrical Engineering

Electrical Mechanics



Model H-EWC-100AX
Rotating Machine Mobile Console



Model H-EWC-300AX
Rotating Machine Mobile Console



Model HMD-102-CM Hampden Console



Model HMD-100-CM-DA
Hampden Console with digital meters



Model WRSC-100
Wound Rotor Speed Controller



Model WRM-100-3A
Wound Rotor Motor



Model SM-100-3
Synchronous Machine



Model CSM-100
Capacitor Start Motor

Electrical Engineering

Power Electronics



Model H-VFD-100C

Variable Frequency Drive Trainer



Model H-R-SCR-1A

Thyristor Circuits Trainer



Model H-R-SCR-2
Power Electronic System



Model H-R-SCR-3
Power Electronics System



Model H-SCR-104
Four-Quadrant DC Speed Controller



Model H-ACVD-100

AC Vector Drive Training System



Model ACC-100
AC Controller



Model DCC-100

DC Controller



Model T-100-3A
3 Phase Experimental Transformer

Electrical Engineering

Smart Grid Systems



Models H-185-2A Advanced Boiler Trainer, H-186-1 Combustion Technology Simulator
H-187-1 Turbine/Generator Technology Simulator, and H-188-1 Electrical Generation Fundamentals Trainer



Model H-190-1A Smart Grid Electrical Distribution Trainer



Model H-190-2A Smart Grid Load Monitoring Trainer



Model H-190-3 Smart Grid Electrical Generation Synchronization Trainer



Model H-190-4 Smart Grid Solar Photovoltaic and Wind Turbine Trainer



Model H-190-5A
Smart Grid Power Shedding
and Load Management Trainer

Electrical Engineering

Instrumentation



Model H-ICS-X Series

H-ICS-FX Flow Control Trainer, H-ICS-LX Level Control Trainer,
H-ICS-PX Pressure Control Trainer, and
H-ICS-TX Temperature Control Trainer



Model H-IPPT-3
Industrial Process Plant Trainer





Flow/Level Process Control Trainer with PLC







Models H-ICS-8189 Process Control Trainer, H-ICS-8189-4 Instrumentation & Controls Trainer, and H-ICS-8189-4pH Instrumentation, Controls & pH Control Trainer

Electrical Engineering

High Voltage



Model H-MHVS-1

Modular High Voltage System

Hampden **Model H-MHVS-1** Modular High Voltage System control panel is used to operate the modular high voltage AC and DC test equipment. The control panel includes the necessary power and test instruments required to run the set-ups.

Parts include:

- Control Panel
- Control Desk
- Voltmeters (3)
- HV Test Meter
- HV Flexible Connector
- Earthing Rod
- Connecting Rod
- Connecting Cup
- Floor Pedestal
- Rectifier
- Impulse Capacitor
- Measuring Resistor

- · Charging Resistor
- Wavefront Resistor
- Wavetail Resistor
- Earthing Switch
- Voltage Divider
- Insulating Rod
- Spheregap
- Electrical Drive for Sphere Gap
- Electrodes (4)
- Voltage Dividers (2)
- · Low Voltage Dividers
- Trigger Divider

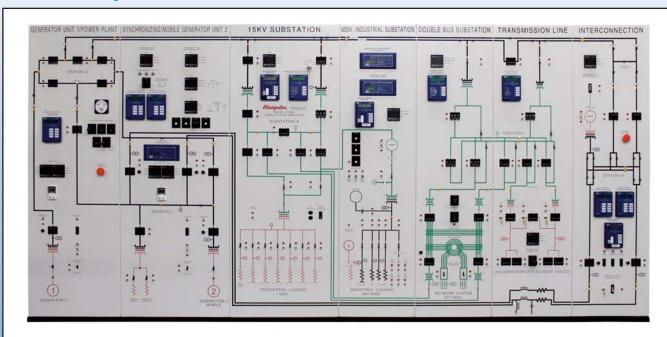
- Electronic Triggersphere
- Spacer Tube
- DC Load Resistor
- Measuring Sphere Gap
- Oil Testing Cup
- · Cascade Connection Set
- Component Stand
- Safety Cage
- Vessel for Vacuum and Pressure with Pump and Compressor
- · Corona Cage
- Standard Capacitor
- Coupling Capacitors (2).



Standard Products...Designed to Meet your Growing Needs!

Electrical Engineering

Power System Simulator



Model H-180A Power System Simulator

The intent of the Power System Simulator is to incorporate all the aspects of a power system from generation and interconnection through transmission to distribution. Three distinct levels of voltage shall be utilized. The 208* or

220* volt level will be used for interconnection and generation, as well as for residential and network voltages,

380* volts will be used by the distribution and industrial levels and 600* volts will be used for the transmission levels.

* These voltages are adapted to the voltage at the end user's site.

The insertion of all faults will be done by the instructor at the instructor's computer.

Section 1 – GENERATOR UNIT-1/POWER PLANT shall contain facilities for generation and a substation incorporating the generation and power transmission.

Section – 2 SYNCHRONIZING & GENERATOR UNIT-2 (Mobile) shall contain facilities for synchronization and generation and a station incorporating the generation and power transmission.

Section 3 – 15 KV SUBSTATION shall incorporate a distribution sub-station and distribution functions covering residential distribution.

Section 4 – 600V INDUSTRIAL SUBSTATION shall incorporate an industrial sub-station and distribution functions covering industrial distribution.

Section 5 – DOUBLE BUS SUBSTATION & Section 6 – TRANSMISSION LINES shall incorporate a double bus distribution sub-station, a network system and a selective secondary distribution load center.

Section 6 – TRANSMISSION LINES in addition to the double buss distribution sub-station, shall incorporate the line settings for two transmission lines.

Section 7 – INTERCONNECTION shall incorporate facilities for inter-connection with a separate power system (in the case of this power system simulator, it would be a local power company) and shall contain facilities for generation and a substation incorporating the generation and power transmission.

Electrical Engineering

Power Plant System





Model H-181A Steam Power Plant System (Boiler Trainer)

The primary function of the Hampden Model H-181A Steam Power Plant System (Boiler Trainer) is to demonstrate to the student how a boiler makes steam for power generation. This model features full-function automatic controls at all points in the process. The Hampden Steam Power Plant System (Boiler Trainer) consists of a control bench. Equipment behind the bench, such as the boiler, condenser, turbine, alternator, etc., is shown silkscreened on the lower section of the panel. All interconnecting piping is also shown so that the entire system is graphically represented. All pressure and temperature gauges are shown graphically where they appear in the system so that the student can monitor the readings of the gauges and know exactly where in the system these readings are being taken.

Control Bench

The control bench panel includes all the controls and monitoring devices to opperate the boiler system. Included are (2) two touch screen computer stations that fully monitor the boiler system and allow for data logging.

Boiler and Steam/Condensate

Contains the trip indicator lights, alarm indicator lights, chart recorder, virtual meters, manual/automatic controller, and control switches.

The manual/automatic controllers provided are as follows: Steam Pressure Control System, Furnace Pressure, Control System, Drum Level Control System, Level Control System, Transmitters, Chart Recorders\Alarm and Trip Indicator System, Manual Controls, Meters and Gauges - (Virtual)

Turbine

Contains the controls for the turbine. Mounted on this section are the following: Tachometer - (Virtual), Temperature Gauges - (Virtual), Pressure Gauges -(Virtual), Turbine Speed Control System

Alternator

Contains the controls for the alternator. Mounted on this section are the following: Main AC Monitoring System - (Virtual), Alternator Monitoring System - (Virtual), Alternator Output - (Virtual), Line Synchronizing System

Boiler - The boiler is a Columbia providing 500 lbs. of steam per hour at 150 psig. It includes a condensate return tank, blowdown separator, necessary fans, valves, dampers, pumps, etc. for a functional operating system.

Turbine - The turbine is equal to a Carling 16A, Class 1.

Alternator - The alternator is designed to interface with the turbine.



The Hampden **Model H-IPPT-3** Industrial Process Plant is a pilot plant unit designed for training engineers, technicians, repairmen, and operators in the following ways:

- Enables students to familiarize themselves with actual industrial process systems. It is designed to expose them to the different kinds of industrial equipment used in measurement and control.
- Has all the operating characteristics of a full-sized industrial plant without the psychological pressures and dangers inherent in an actual process plant. This permits students to make and experience the results of errors in system operation with no danger to the process or operator.
- It is designed to allow student development in the areas of system start-up, tuning, and troubleshooting, all of which are of critical importance to the instrument technician.

The Hampden **Model H-IPPT-3** is comprised of two sections. The Control Section contains all control equipment, remote control interface and a complete tri-colored graphic representation of the pilot plant.

The Process Plant incorporates transparent level towers that make it possible for the students to actually see the process in action. The two liquids used in the Process Plant have different specific gravities, different colors, and are immiscible. These

liquids are non-corrosive to brass and copper alloys, non-toxic, and non-flammable.

The Process Plant is factory assembled and is supplied with a pair of transparent towers, two storage tanks, circulating pumps, four heat exchangers, a low-pressure steam generating boiler and all necessary hand valves together with its copper and applicable transparent piping. It comes completely equipped with the instrumentation necessary to allow instruction in operation, measurement, control, and control system tuning adjustment of the process and control system variables.

Equipment Supplied

- Electric boiler
- · Steam heat exchangers
- · Air heat exchangers
- Microprocessor-based controllers
- Recorders
- Temperature transmitters
- · Differential pressure transmitters
- · Pressure transmitter
- · Level transmitters
- Control valves
- Auto/manual stations
- Interconnecting cords

Model H-IPPT-3 Industrial Process Plant - Continued

H-IPPT-3 Flow Diagram

Optional Equipment

MODEL H-ICS-X - Computer Control Software/Interface

MODEL H-ICS-CS - Computer System

MODEL H-IPPT-3-FP - Fault Program

MODEL H-IPPT-PLC-5 Programmable Logic Controller

MODEL H-ICS-CC - Computer Workstation

Services Required

Electrical-

208/120V. AC-3Ø-60Hz-100A for electric steam boiler and water chiller (other voltages available)

Air-

1/4" line, clean dry instrument air, 60-100 psig

Water-

1/2" line - drain (customer connection),

1/2" line - boiler make-up

DATA ACQUISITION

ampden provides the widest array of experimental and educational training equipment available today. Students around the world use our products to extend their classroom knowledge into a real world, hands-on environment.

Today's standard industrial and laboratory procedures have evolved to include automated monitoring as well as computer control of virtually every process. To simulate this modern apparatus within a laboratory, typical stand-alone experiment equipment must be updated in order to allow for computer linking. This is accomplished by replacing the typical analog gauges, meters and sensors with digital products; such as special thermocouples and microprocessor-based controllers. The next step to acquiring data via computer is to add the acquisition modules. Modules mounted on the demonstrator are connected to the laptop computer via a cable. The easiest interface for your lab!



Hampden's **Model H-LTCS**—Pentium based laptop computer system is selected, tested and configured to perform with your CDL equipment.



Complete Computer Data Logging
Solutions for
Any Type of Equipment!...
LabVIEW™ Compatible...

The Right Stuff...

Hampden offers the planning and implementation of complete data acquisition solutions for the training of engineering students. Our engineers and technicians use only the best components and materials available and make sure that a complete approach is mapped out for all our CDL products. We include templates for LabVIEW™ control software with most CDL packages. In short, the right combination of hardware, software and courseware is your assurance that your new Hampden built equipment will provide maximum performance right from the start.



PROCESS

Convert to digital signal by using National Instruments modules



INPUT

Connections of 4-20mA/0-5V DC Input

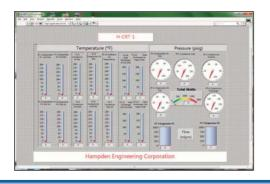
VISUAL

Graphic display of readings on monitor

EXPAND ANY ENGINEERING TRAINING EQUIPMENT WITH DATA ACQUISITION




The Hampden Model H-CRT-1-CDL Commercial Refrigeration Trainer contains two evaporators, which may be operated singly or in parallel. Three types of liquid control devices are included: capillary tube, thermostatic expansion valve, and an automatic expansion valve. Sight glasses at the inlet and outlet of the evaporators and condenser allow students to monitor the changes in refrigerant state.






The Hampden **Model H-6925-CDL** Fluid Circuit Demonstrator provides complete facilities for the investigation of the phenomena associated with incompressible fluid flow in conduits. The analog outputs are factory



wired to National Instruments I/O modules where the signals are converted and terminate to a USB receptacle. Templates for LabVIEW™ control software are included.



Look to Hampden for Your Engineering Training Needs!

Since 1954 Hampden Engineering Corporation has been the foremost designer and manufacturer of engineering apparatus in the electrical, mechanical, chemical, civil, industrial, agricultural, and engineering technology programs. Hampden provides equipment to the laboratories of nearly all these engineering disciplines.

Hampden's equipment covers the cross spectrum of engineering applications from the very basic devices, through the standard array of demonstration apparatus, to the most complicated simulation and computer data logging systems available. Hampden's equipment uses real world applications in design and functionality in experiments that truly work. Many of Hampden products carry the U/L® label.

Hampden's equipment comes factory assembled, tested, and ready to operate as soon as it is delivered to your engineering lab.

Setup and training on Hampden equipment is available through our staff of engineers and can be done here at our factory or in your laboratory. Please contact us with your specific needs and allow us to work together to provide the best in engineering training equipment for your application.

The world-wide popularity of Hampden's training equipment and programs is a result of the extraordinary collaboration between Hampden engineers and technical educators. Hampden does not simply adapt standard products for your specific use; Hampden designs each product for the electrical power characteristics of the educational environment in which it will be used.



Factory and Field Training Available



Factory and Field Training Available



Factory and Field Training Available



Hampden is committed to providing industry-leading technology.

For the latest from Hampden, visit our home page at http://www.hampden.com or e-mail us at sales@hampden.com

