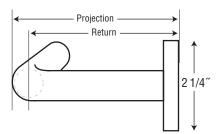
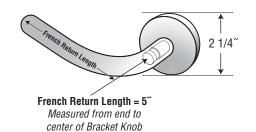


French Return Elbows Measurements and Installation For Use with Select Metal - Brass and Iron Works

3/4" Pole

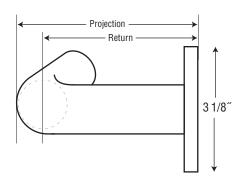
Projection	4 1/8"
Return	3 1/2"
Lenath	5″

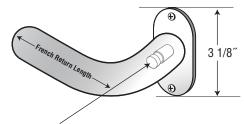




1 3/16" Pole

Projection	4 1/2"
Return	3 3/4"
Length	5″

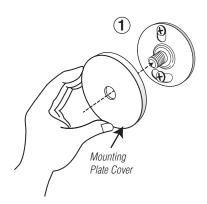




French Return Length = 5"
Measured from end to
center of Bracket Knob

French Return Elbow Installation

- 1. Secure Mounting Plate to wall.
- 2. **Select Metal Screw Knob** Onto Mounting Plate **Iron Works -** Mounting Plate Includes Knob
- 3. Insert Connector Between Pole and Elbow
- 4. Slide Elbow Onto Knob
- 5. Secure Elbow to Mounting Plate with Set Screw



2 Select Metal

(2) Iron Works





