

# Inspire Medical Systems, Inc. INSP - \$217 – NYSE

**Recommendation: Sell Short** 

#### **Reasons For Short Sale Recommendation**

- \$5.9 billion market cap for a company with \$115 million in sales?
- 52 x Revenue.
- Revenue growing fast, losses growing faster.
- Competitors on the horizon.
- Almost 10% stock dilution in 2020.
- Company did an add on 2.3 million share offering at \$58 in Oct 2020.
- Unprofitable for 14 straight years, 2021 and 2022 will be as well.
- Only 3% of float is short.
- Stock up 325% last 52 weeks from \$51.

Financials								
Market Capitalization	\$5.751B	Revenue/Shr (TTM)	\$4.43					
Enterprise Value	\$4.86B	EBITDA (TTM)	-\$55.37M					
Trailing P/E	N/A	Diluted Earnings/Shr TTM)	-\$2.19					
Forward P/E	N/A	Total Cash (MRQ)	\$234.36M					
PEG ratio (5 Yr Expected)	N/A	Total Cash/Shr (mrq)	\$8.64					
Price/Sales (TTM)	<mark>50</mark>	Total Debt (MRQ)	\$30.63M					
Price/ Book (MRQ)	22.05	Current Ratio (MRQ)	13.02					
Enterprise Value/Revenue	42.15	Book Value/Share (MRQ)	\$8.49					
Enterprise Value/ EBITDA	-89.84%	Operating cash Flow (TTM)	-\$53.05M					
Profit Margin %	-49.58%	Levered Free Cash Flow(TTM)	-\$34.37M					
Operating Margin (TTM)	-4.8.72%	52 Week Change	41.37%					
Return on Assets (TTM)	-15.19%	Shares Short	819m					
Return on Equity (TTM)	30.96%	<mark>% of Float Short</mark>	<mark>3.10%</mark>					
Revenue (TTM)	\$115.38M	Short Ratio	3.61					

(TTM) = Trailing 12 months, (MRQ) = Most recent quarter, M = Millions, B = Billions, m = Thousands

- Page 1 -



# **Short Thesis**

**Inspire Medical Systems has never made a profit for 14 straight years.** They make a minimal (?) invasive implant for moderate obstructive sleep apnea.

"We are a medical technology company focused on the development and commercialization of innovative and minimally invasive solutions for patients with obstructive sleep apnea ("OSA"). Our proprietary **Inspire system is the first and only FDA-approved neurostimulation technology** that provides a safe and effective treatment for moderate to severe OSA. We have developed a novel, closed-loop solution that continuously monitors a patient's breathing and delivers mild hypoglossal nerve stimulation to maintain an open airway.

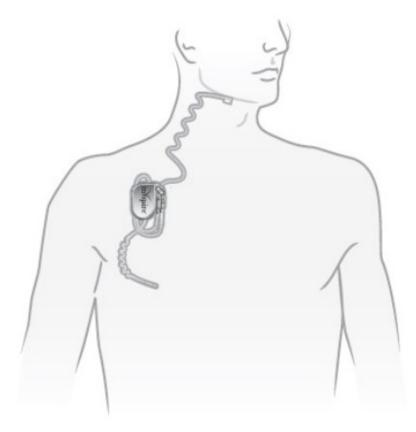
They have had this market all to themselves for years and still can not make a profit. Revenue has grown very well each year, but so have the losses. There is a competitor on the horizon according to INSP. If they can't make a profit with no competition, it stands to reason that they will do even worse with a competitor.

The stock trades at nose bleed levels for no apparent reason. Some quant funds own this thing, probably because the revenue has grown at 70% per year and the gross margins are 84%, and the TAM is a reported \$10 billion. It's not. They are the only company doing this procedure and their revenue was only \$115 million in 2020. Where does \$10 billion come from? The procedure costs \$30,000 and is covered by most insurers. While the implanted device is small, they have to run a wire from your jaw, under your skin down your neck to your chest. It is battery operated. The battery lasts for 11 years. You will then need an additional surgery to replace it. Doctors need to be trained in how to perform this procedure.

All information contained herein is obtained by Badger Consultants, LLC from sources believed by it to be accurate and reliable. However, such information is presented "as is" without warranty of any kind and Badger Consultants, LLC makes no representation or warranty, express or implied, as to the accuracy, timeliness, or completeness of any such information. All expressions of opinion are subject to change without notice. Badger Consultants, LLC hereby discloses that the clients of Badger Consultants, LLC and we the company, officers, employees and relatives, may now have and from time to time have directly or indirectly a "long" or short position in the securities mentioned and may sell or buy such securities at any time.



The image below depicts the location of the Inspire system under the patient's skin:



Source: INSP 2020 10K

As far as we have been able to tell, the device works as advertised. But it sure looks uncomfortable to us.

After 12 months' follow-up with 126 implanted patients, 124 patients (98%) remained active users of our Inspire therapy. One patient died unexpectedly due to an unrelated cause and one participant requested a device removal for personal reasons because the patient was a non-responder. Data at 12 months showed that 86% of patients (106 of 123) used the device daily and 93% (115 of 123) used the device at least five days a week, with data unavailable from one patient.

- Page 3 -



"We believe our patient outreach efforts have been effective in bringing potential patients to our website and facilitating contact with our clinical sites. **During 2020**, we had over 4.8 million visits to our website from over 3.7 million unique users, of which 237,000 used our "Find a **Doctor" function** to find a physician in their area. This generated more than 61,000 contacts with physicians throughout the year and approximately 23,000 visitors to our website signed up to attend a local or online Inspire informational event."

So out 3.7 million unique users, only 237,000 (6.4%) used the find a doctor function. Of those, only 61,000 (1.6%) contacted a doctor. Of those, only 23,000 (0.6%) signed up to attend an information event. Of those, about 3,800 had the implant (0.1%).

Many people have some form of sleep disorder. Not all of them will need to have an implant. Once people find out how costly and invasive it actually is, many seek other treatments. If you take the 237,000 people who clicked on find a doctor and multiply by the \$30,000, you get \$7.1 billion. But only 61,000 people actually contacted a doctor. 61,000 x \$30,000 = \$1.8 billion. 23,000 people signed up for more information, x \$30,000 = \$690 million. And only 3,800 people had the procedure = \$115 million. So, the total TAM is nowhere near \$10 billion. It is more like \$1 billion.

The true size of the TAM hardly matters. INSP is not having a hard time growing revenue. Revenue has been growing at 60-70% for years. Revenue growth slowed in 2020 to only 40.6%, but that was because of Covid. Revenue growth for 2021 was guided to up 60%. These are very high revenue growth rates, but it is coming off a very small base. **Revenue growth for 2022 is estimated to be up 40% a marked slowdown.** 

- Page 4 -



Bulls could point to international expansion as a growth area, but 93% of their revenue is in the United States and 7% is international.

# Competition (10K)

Our industry is subject to rapid change from the introduction of new products and technologies and other activities of industry participants. We compete as a second-line therapy in the OSA treatment market for patients with moderate to severe OSA.

We consider our primary competition to be other neurostimulation technologies designed to treat OSA, though we are currently the only such technology approved for commercialization in the U.S. by the FDA.

Outside the U.S., we compete with LivaNova, which markets an openloop neurostimulation device. LivaNova is currently conducting clinical trials of its device in the U.S. Nyxoah, which developed a bilateral hypoglossal nerve stimulation device, is conducting its first pivotal trial as it seeks FDA approval. We believe other emerging businesses are in the early stages of developing neurostimulation devices.

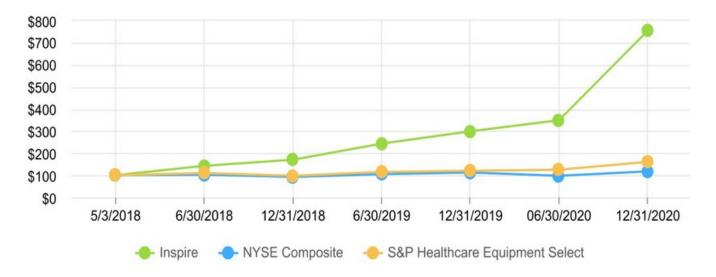
We also compete, both within and outside of the U.S., with invasive surgical treatment options such as UPPP, maxillomandibular advancement ("MMA") and robotic tongue reduction surgery, and, to a lesser extent, oral appliances, which are primarily used in the treatment of mild to moderate OSA. We do not believe we directly compete with CPAP or other types of PAP devices because in the U.S., Inspire

- Page 5 -



therapy is only indicated for patients who have been confirmed to fail or cannot tolerate PAP treatments, such as CPAP.

As with all medical devices, if another CPAP company makes a better mousetrap, INSP is a one trick pony. They could literally be out of business overnight.



# Stock outperformance

INSP stock price has far outperformed the stock market and the healthcare index. We think a reversion to the mean is likely. 14 straight years of losses generates this kind of outperformance?

#### - Page 6 -

# R Bear Facts

Badger Consultants, LLCReport Date:Thomas S. ChanosMarch 16, 2021(608) 669-0981TomChanos@BadgerConsultantsLLC.com

	Year ended December 31,								
	2020			2019		2018		2017	2016
	(in thousands, except share and per share data)								
Statement of Operations Data:									
Revenue	\$	115,381	\$	82,050	\$	50,593	\$	28,567 \$	16,427
Cost of goods sold		17,623		13,643		10,056		6,018	3,905
Gross profit		97,758		68,407		40,537		22,549	12,522
Operating expenses:									
Research and development		26,092		12,839		7,388		6,194	7,091
Selling, general and administrative		127,874		90,465		53,527		32,358	22,684
Total operating expenses		153,966		103,304		60,915		38,552	29,775
Operating loss		<mark>(56,208)</mark>		<mark>(34,897)</mark>		<mark>(20,378)</mark>		(16,003)	(17,253)
Other expense (income):									
Interest income		(1,092)		(3,801)		(1,870)		(203)	(57)
Interest expense		2,117		2,119		3,304		1,753	1,303
Other (income) expense, net		(145)		(12)		16		(42)	29
Total other expense (income)		880		(1,694)		1,450		1,508	1,275
Loss before income taxes		(57,088)		(33,203)		(21,828)		(17,511)	(18,528)
Income taxes		115		40		—		—	
Net loss	\$	(57,203)	\$	(33,243)	\$	(21,828)	<mark>\$</mark>	(17,511) \$	(18,528)
Net loss per share, basic and diluted	\$	(2.19)	\$	(1.40)	\$	(1.50)	\$	(14.88) \$	(16.90)
Weighted average common shares used to compute net loss per share, basic and diluted <sup>(1)</sup>	2	6,073,418		23,804,452		14,579,662		1,176,650	1,096,013

While revenue and gross profit have increased nicely, that is about all the good news.

Revenue	<u>2020</u> +40.6%	<u>2019</u> +62.2%	<u>2018</u> +77.1%	<u>2017</u> +73.9%
Operating Loss	<mark>+61.1%</mark>	<mark>+71.2%</mark>	+27.3%	-7.2%
Net Loss <mark>Losses are nov</mark>		+52.3% faster than		-5.5%

- Page 7 -



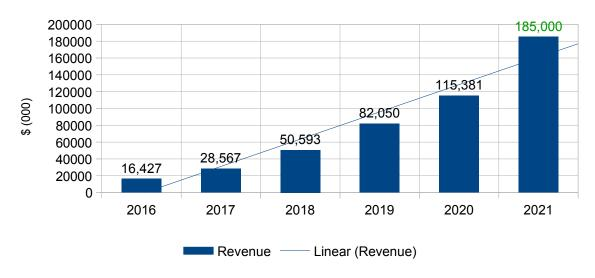


#### **INSP** Revenue

2017 To 2021 Est.

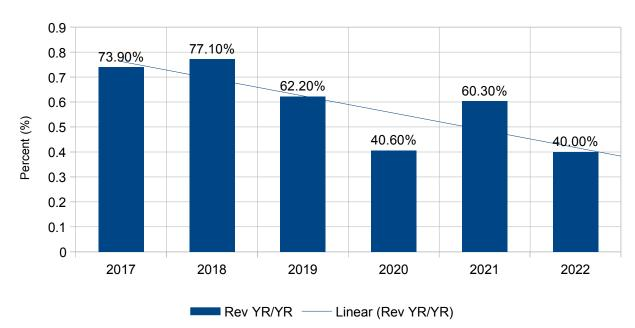
#### **INSP** Revenue

2016 To 2021 Est.



- Page 8 -





#### **INSP Revenue Growth**

2017 To 2022 Est.

Revenue growth has been great. Even in 2020 with Covid, it increased 40%. All the backlog from the shutdown has been eliminated as of December 31, 2020. Still, this is mostly because revenue was at a small base, only \$28 million in 2018.

All information contained herein is obtained by Badger Consultants, LLC from sources believed by it to be accurate and reliable. However, such information is presented "as is" without warranty of any kind and Badger Consultants, LLC makes no representation or warranty, express or implied, as to the accuracy, timeliness, or completeness of any such information. All expressions of opinion are subject to change without notice. Badger Consultants, LLC hereby discloses that the clients of Badger Consultants, LLC and we the company, officers, employees and relatives, may now have and from time to time have directly or indirectly a "long" or short position in the securities mentioned and may sell or buy such securities at any time.

- Page 9 -

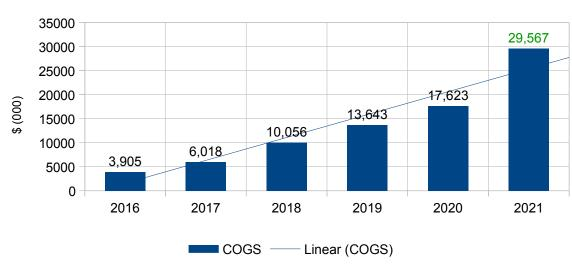


#### INSP Cost of Goods Sold



2017 To 2021 Est.

INSP Cost Of Goods Sold



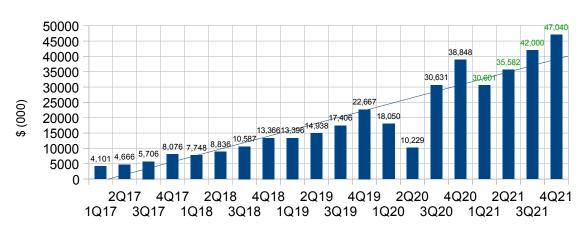
2016 To 20021 Est.

- Page 10 -



#### **INSP Gross Profit**

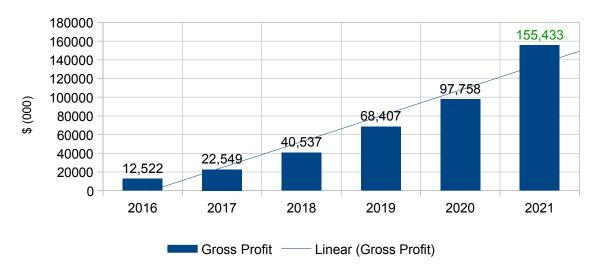
2017 To 2021 Est.



Gross Profit — Linear (Gross Profit)

#### **INSP Gross Profit**





## Gross profit has kept up with revenue growth.

- Page 11 -



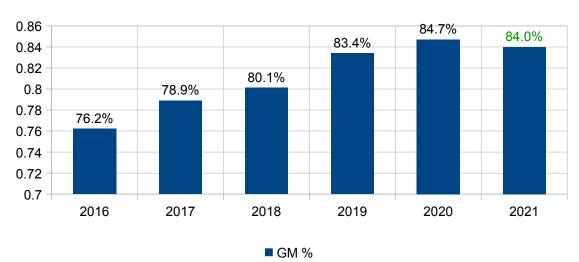


#### **INSP Gross Margin**

2017 To 2021 Est.

#### Gross Margin

**INSP Gross Margin** 



2016 To 2021 Est.

#### - Page 12 -

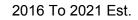


#### **INSP Total Operating Expenses**



2017 To 2016

#### **INSP Total Operating Expenses**

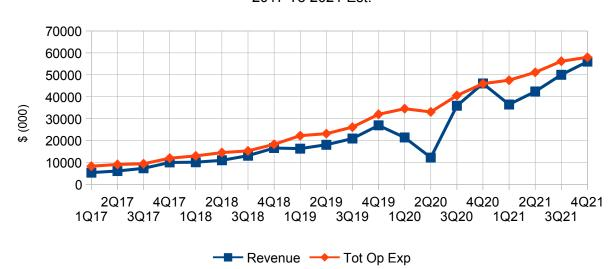




#### - Page 13 -



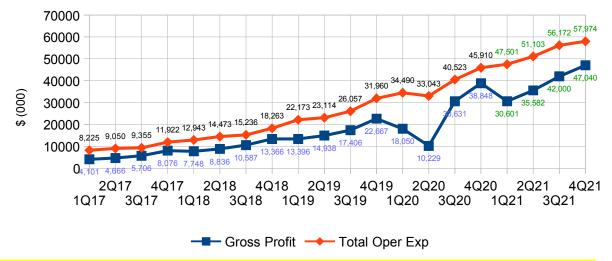
#### INSP Revenue Vs Total Operating Expense



2017 To 2021 Est.

#### INSP Gross Profit vs Total Operating Expenses

#### 2017 To 2021 Est.

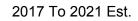


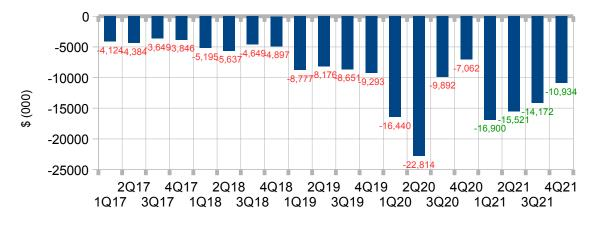
### Total operating expenses have stayed above revenue and gross profit.

- Page 14 -



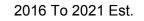
### **INSP Income From Operations**

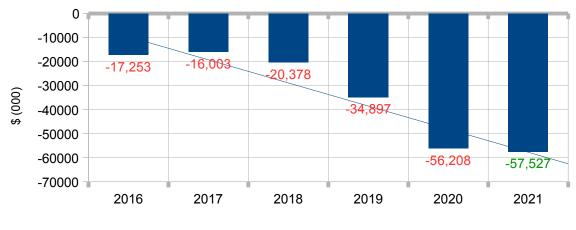




Inc Oper

#### **INSP Income From Operations**



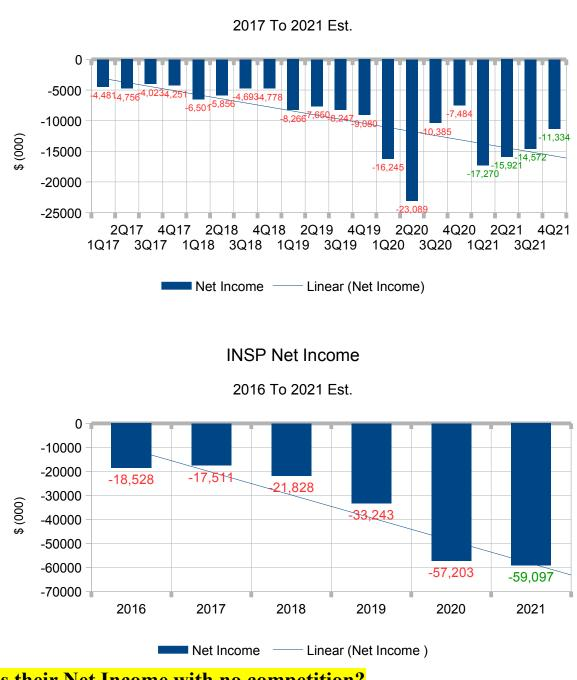


Inc from Oper —— Linear (Inc from Oper)

# 2021 revenue is guided to be up 60%, yet loss from operations will increase about 2%!

- Page 15 -





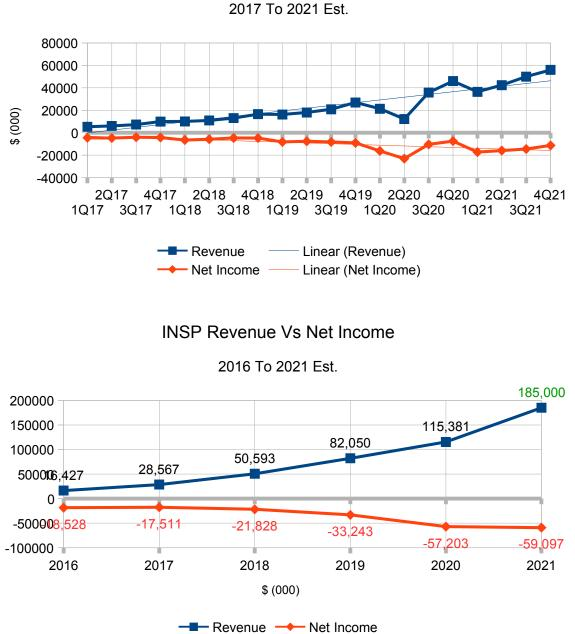
INSP Net Income

# This is their Net Income with no competition?

- Page 16 -



#### **INSP Revenue Vs Net Income**



# **Revenue going straight up, net income trending down!**

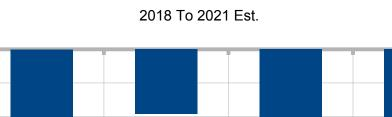


ഗ



#### **INSP Earnings Per Share**

#### EPS



**INSP Earnings Per Share** 

0 -0.5 -1 -0.96 -1.5 -2 -1.9 -2.06 -2.19-2.5 2018 2019 2020 2021

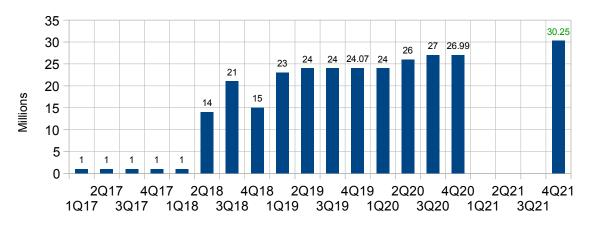
EPS

Net income in 2021 will be lower than 2020, but EPS will improve about 13 cents only because there are almost 12% more shares outstanding.

- Page 18 -



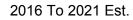
#### **INSP Shares Outstanding**

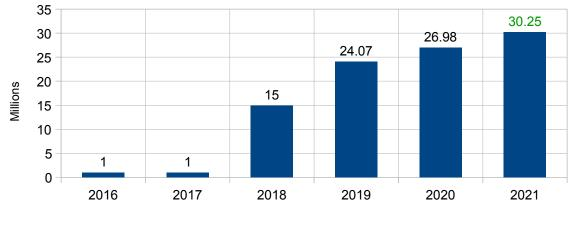


2017 To 2021 Est.

#### Shrs Out

#### **INSP Shares Outstanding**







# Not only do you get 14 straight years of losses, soon to be 16 years, but you also get diluted by 12 percent!

#### - Page 19 -



# Conclusion

INSP is a fast growing profitless company. It is trading at a ridiculous nose bleed level. It is trading at 52 times revenue! An almost \$6 billion market capitalization for a company that only did \$115 million in revenue in 2020?

This stock seems to be very sensitive to interest rates. In early March 2021 when the 10 year yield spiked, this stock went from \$249 to \$187, a 25% drop in a week. If you think that rates will be higher one year from now, like we do, this stock will be growing slower, and still losing money. This stock could drop in half and still be overvalued. They are years away, if ever, from making a profit.

This stock is a symptom of a 10 year, zero percent interest rate environment. These are the kind of stocks that decline 85% over the next couple of years. At \$217 per share, this company should need at least \$5-\$7 per share in earnings. We don't believe we will see that in our lifetime.

INSP is a one product company. If a competitor develops a better treatment, they could see their revenue dry up quickly. It is very difficult to come up with a bullish case for this stock at these levels. Revenue growth is very good, but will start to slow next year. Gross margin is good at 84%, but expenses grow just as fast or faster than revenue for 14 straight years. It is a lot easier to grow revenue 70% when your revenue is only \$50 million. It will get much harder, once they are past \$200 million. What is this company worth if revenue growth slows to 25% and they still are unprofitable and you keep getting diluted with more shares outstanding?

This whole thing just seems silly to us. But that is today's stock market, a casino, where valuation has no place. We think at some point, when rates go back up, suddenly valuation will matter again. This stock will have a long way

- Page 20 -



to fall. There is **only 3% of the float currently short**, so there should not be much of a short squeeze threat, if at all.

Price targets:

Short Term: We have no idea Medium term: \$180-\$190 One year:\$170-\$175 Two year: \$100-\$150

Our advice: Take a small position now and on any rallies. If it retests the recent low of \$187 take some profit. Short every rally, take some profit on the drops. Rinse and repeat, all the way down to \$100.

All information contained herein is obtained by Badger Consultants, LLC from sources believed by it to be accurate and reliable. However, such information is presented "as is" without warranty of any kind and Badger Consultants, LLC makes no representation or warranty, express or implied, as to the accuracy, timeliness, or completeness of any such information. All expressions of opinion are subject to change without notice. Badger Consultants, LLC hereby discloses that the clients of Badger Consultants, LLC and we the company, officers, employees and relatives, may now have and from time to time have directly or indirectly a "long" or short position in the securities mentioned and may sell or buy such securities at any time.

- Page 21 -



Badger Consultants, LLCReport Date:Thomas S. ChanosMarch 16, 2021(608) 669-0981TomChanos@BadgerConsultantsLLC.com

#### Badger Consultants, LLC Compliance Document - 2021

These reports have been prepared by Badger Consultants, LLC/Thomas S. Chanos. Badger Consultants, LLC ("Badger"). All reports are for informational purposes only and presented "as is" with no warranty of any kind, express or implied. Under no circumstances should any of these reports or any information herein be construed as investment advice, or as an offer to sell or the solicitation of an offer to buy any securities or other financial instruments. Badger Consultants produces research reports on publicly traded securities, and Badger Consultants, LLC is an exempt reporting adviser, registered with the state of Wisconsin. The reports are the property of Badger Consultants, LLC that published that report. The opinions, information and reports set forth herein are solely attributable to Badger Consultants and are not attributable to any Badger Related Person (defined below). By downloading, accessing, or viewing any research report, you agree to the following Terms of Use. You agree that use of the research presented in any report is at your own risk. You (or any person you are acting as agent for) agree to hold harmless Badger Consultants, LLC, Thomas S. Chanos, and each of their affiliates and related parties, including, but not limited to any principals, officers, directors, employees, members, clients, investors, consultants and agents (collectively, the "Badger Related Persons") for any direct or indirect losses (including trading losses) attributable to any information in a research report. You further agree to do your own research and due diligence before making any investment decision with respect to securities of the issuers covered herein (each, a "Covered Issuer") or any other financial instruments that reference the Covered Issuer or any securities issued by the Covered Issuer. You represent that you have sufficient investment sophistication to critically assess the information, analysis and opinion presented in any Badger report. You further agree that you will not communicate the contents of reports and other materials made available by Badger to any other person unless that person has agreed to be bound by these Terms of Use. If you access, download or receive the contents of Badger reports or other materials on your own behalf, you agree to and shall be bound by these Terms of Use. If you access, download or receive the contents of Badger reports or other materials as an agent for any other person, you are binding your principal to these same Terms of Use. As of the publication date of a Badger report, Badger Related Persons (possibly along with or through its members, partners, affiliates, employees, and/or consultants), Badger Related Persons clients and/or investors and/or their clients and/or investors have a position (long or short) in one or more of the securities of a Covered Issuer (and/or options, swaps, and other derivatives related to one or more of these securities), and therefore may realize significant gains in the event that the prices of a Covered Issuer's securities decline or appreciate. Badger Consultants, and/or Badger Related Persons may continue to transact in Covered Issuers' securities for an indefinite period after an initial report on a Covered Issuer, and such position(s) may be long, short, or neutral at any time hereafter regardless of their initial position(s) and views as stated in the Citron research. Neither Badger Consultants nor Thomas S. Chanos will update any report or information to reflect changes in positions that may be held by a Badger Related Person. This is not an offer to sell or a solicitation of an offer to buy any security. Neither Badger Consultants, LLC nor any Badger Related Person are offering, selling or buying any security to or from any person through any Badger research reports. Badger Consultants, LLC is an exempt reporting adviser filed and is not registered as investment adviser in any jurisdiction. Badger Consultants, LLC does not render investment advice to anyone unless it has an investment adviser-client relationship with that person evidenced in writing. You understand and agree that Badger Consultants, LLC does not have any investment advisory relationship with you or does not owe fiduciary duties to you. Giving investment advice requires knowledge of your financial situation, investment objectives, and risk tolerance, and Badger Consultants, LLC has no such knowledge about you. The research and reports made available by Badger reflect express the opinion of Badger Consultants, LLC as of the time of the report only. Reports are based on generally available information, field research, inferences and deductions through Badger's due diligence and analytical process. To the best of Badger's ability and belief, all information contained herein is accurate and reliable, is not material non-public information, and has been obtained from public sources that Badger Consultants, LLC believe to be accurate and reliable, and who are not insiders or connected persons of the Covered Issuers or who may otherwise owe a fiduciary duty, duty of confidentiality or any other duty to the Covered Issuer (directly or indirectly). However, such information is presented "as is," without warranty of any kind, whether express or implied. With respect to the research reports, Badger Consultants, LLC makes no representation, express or implied, as to he accuracy, timeliness, or completeness of any such information or with regard to the results to be obtained from its use. Further, any research report contains a very large measure of analysis and opinion. All expressions of opinion are subject to change without notice, and Badger does not undertake to update or supplement any reports or any of the information, analysis and opinion contained in them. In no event shall Badger Consultants, LLC or any Badger Related Persons be liable for any claims, losses, costs or damages of any kind, including direct, indirect, punitive, exemplary, incidental, special or, consequential damages, arising out of or in any way connected with any information presented in any Badger Consultants, LLC report. This limitation of liability applies regardless of any negligence or gross negligence of Badger Consultants, LLC, or any Badger Related Persons. You accept all risks in relying on the information presented in any report. You agree that the information in any Badger research report is copyrighted, and you therefore agree not to distribute this information in any manner without the express prior written consent of Badger Consultants, LLC/Thomas S Chanos. If you have obtained Badger research reports in any manner other than as provided by Badger, you may not read such research without agreeing to these Terms of Use. You further agree that any dispute between you and Badger and their affiliates arising from or related to this report or viewing the material presented herein shall be governed by the laws of the State of Wisconsin, without regard to any conflict of law provisions. The failure of Badger Consultants, LLC to exercise or enforce any right or provision of these Terms of Use shall not constitute a waiver of this right or provision. You agree that each Badger Related Person is a third-party beneficiary to these Terms of Use. If any provision of these Terms of Use is found by a court of competent jurisdiction to be invalid, the parties nevertheless agree that the court should endeavor to give effect to the parties' intentions as reflected in the provision and rule that the other provisions of these Terms of Use remain in full force and effect, in particular as to this governing law and jurisdiction provision. You agree that regardless of any statute or law to the contrary, any claim or cause of action arising out of or related to Badger report or related material must be filed within one (1) year after the occurrence of the alleged harm that gave rise to such claim or cause of action, or such claim or cause of action be forever barred.

#### - Page 22 -