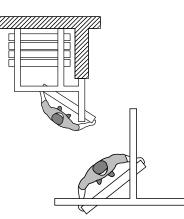
SERIES 641 SPECIFICATIONS

Individual, Omni-Directional Panels



Top Supported Side Stack Individual, Omni-Directional Panels Manually Operated Maximum Height: 40'5" [12.3m] * Maximum Opening Width: Unlimited STC Ratings: 43, 47, 49, 52, 54, 55, 56

*Taller heights are available. Contact your Hufcor Distributor for assistance.

PRODUCT OVERVIEW:

Select for Durability and Aesthetics: The 641 offers panel finishes for the ultimate in design flexibility. Even the frames may be color matched to coordinate with the faces. The 641 is a popular choice for hotel meeting rooms, convention centers, commercial facilities, or other high use facilities.

Standard Features: The panels are nominally 4" [102] thick, and have a 16 ga. steel frame. The top and bottom horizontal sound seals are retractable and provide floor clearance (to accommodate out-of-level floors). The faces may be covered from a wide selection of vinyl colors and patterns.

Individual, Omni-Directional Panels: Individual, manually operated panels offer optimum room flexibility. The track system enables panels to negotiate turns and be used in alternate locations.

How to Obtain: Hufcor partitions are sold, installed, and serviced by factory-trained <u>local</u> authorized Distributors in the United States and by Licensees and Distributors outside the U.S.A.

Delivery: Panels are custom built for your specific project. Lead times vary due to seasonal fluctuations. Check with your Distributor for the current schedule.

Warranty: Track and panels are guaranteed for *two years* against defects in material and workmanship.

"Standard" Product Features and Benefits:

Look for these features when comparing similar products.

1. **Feature:** Protective vertical trim (Available option: no protective vertical face trim.)

Benefit: Trim protects the panel edges and faces plus it provides a handhold when moving panels.

- 2. Feature: Quick-Set[™] Retractable Seals
- . Benefit: The retractable seals are Quick-Set[™] which means they are easily extended or retracted with only a 1/2 turn of the removable handle. No tedious cranking needed to set the seals.
- Feature: 2" [51] retractable bottom seals
 Benefit: Retractable seals accommodate out-of-level floor conditions. When retracted, nothing drags on the floor when the panels are moved. Panels can be "locked" in place.
- 4. Feature: Retractable seals exert upward and downward seal force
 - **Benefit:** Provides constant force against the track and floor for optimum acoustics even on carpet or other porous floor materials. Maintains panel stability when the seals are set.

- 5. **Feature**: Waist high seal activator for quick set retractable seals.
 - **Benefit**: Fast, easy seal activation without bending or stooping.
- 6. Feature: Removable operating handle.
- Benefit: Prevents unauthorized operation.7. Feature: Expanding Jamb Closure (Lever Closure) Panel
 - **Benefit:** Exerts 250 lbs [113.4 kg] of force against the fixed wall. The compression creates tight panel joints for optimum sound control.
- 8. **Feature**: Interlocking vertical seals **Benefit**: Ensures panel-to-panel alignment and prevents sound leaks between panels.

HUFCOR

Optional track systems, seals, and accessories enable the standard product to be modified for optimum versatility. See details provided or ask your Hufcor representative for the features you want.

Individual, Omni-Directional Partitions

PART 1 - GENERAL

1.01 DESCRIPTION

- A. General
 - Furnish and install operable partitions and suspension system. Provide all labor, materials, tools, equipment, and services for operable walls in accordance with provisions of contract documents.
- 1.02 RELATED WORK BY OTHERS
 - A. Preparation of opening will be by General Contractor. Any deviation of site conditions contrary to approved shop drawings must be called to the attention of the architect.
 - B. All header, blocking, support structures, jambs, track enclosures, surrounding insulation, and sound baffles as required in 1.04 Quality Assurance.
 - C. Prepunching of support structure in accordance with approved shop drawings.
 - D. Paint or otherwise finishing all trim and other materials adjoining head and jamb of operable partitions.
- 1.03 SUBMITTALS
 - A. Complete shop drawings are to be provided prior to fabrication indicating construction and installation details. Shop drawings must be submitted within 60 days after receipt of signed contract.
- 1.04 QUALITY ASSURANCE
 - A. Preparation of the opening shall conform to the criteria set forth per ASTM E557 Standard Practice for Architectural Application and Installation of Operable Partitions
 - B. The partition STC (Sound Transmission Classification) shall be achieved per the standard test methods ASTM E90.
 - C. Noise isolation classifications shall be achieved per the standard test methods ASTM E336 and ASTM E413.
 - D. Noise Reduction Coefficient (NRC) ratings shall be per ASTM C423.
 - E. Rack testing for 10 years. (tensional strength stress test)
 - F. The manufacturer shall have a quality system that is registered to the ISO 9001 standards.
- 1.05 PRODUCT DELIVERY, STORAGE, AND HANDLING
 - A. Proper storage of partitions before installation and continued protection during and after installation will be the responsibility of the General Contractor.
- 1.06 WARRANTY
- A. Partition system shall be guaranteed for a period of two years against defects in material and workmanship, excluding abuse.

PART 2 - PRODUCTS

2.01 ACCEPTABLE MANUFACTURERS

- A. Upon compliance with all of the criteria specified in this section, Manufacturers wishing to bid products equal to the product specified must submit to the architect 10 days prior to bidding complete data in support of compliance and a list of three past installations of products similar to those listed. The submitting manufacturer guarantees the proposed substituted product complies with the performance items specified and as detailed on the drawings.
- 2.02 MATERIALS
 - A. Product to be top supported Series 641 individual, omni-directional panels as manufactured by Hufcor Inc.
 - 1. Panels shall be nominally 4" [101] thick and to 48" [1219] in width.
 - 2. Panel faces shall be laminated to appropriate substrate to meet the STC requirement in 2.04 Acoustical Performance.
 - a. Optional substrate material (Not all substrates are available for all STC ratings. Consult your Hufcor Distributor for more information): Steel
 - Non-steel
 - b. Horizontal Splice: Heights over 16'3" [4953] with non-steel faces require a structural splice placed at approximately 12'3" [3734] from the floor.
 - Frames shall be of 16 gauge [1.42mm] steel with integral factory applied aluminum vertical edge and face protection.
 Optional: Face finish shall wrap around the vertical panel edges and provide no protective vertical face trim.

- Vertical sound seals shall be of tongue and groove configuration, ensure panel-to-panel alignment and prevent sound leaks between panels.
- Horizontal top seals shall be retractable, provide 1" [25] nominal operating clearance, and exert upward force when extended. All panels, including pass door panels and lever closure panels must have retractable top and bottom seals.

Optional: Horizontal top seals shall be fixed continuous contact dual 4finger vinyl.

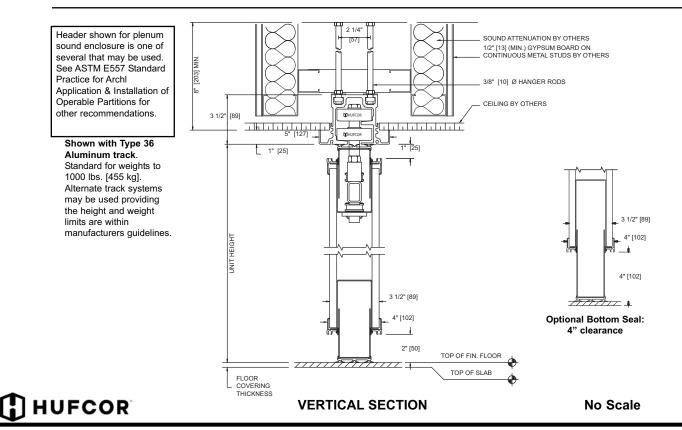
- Horizontal bottom seals shall be retractable, provide up to 2" [51] nominal operating clearance, and exert downward force when fully extended. Optional:
- a. Horizontal bottom seals shall be retractable, provide 4" [101] nominal operating clearance, and exert 97 lbs. [44 kg] downward force when fully extended.
- b. Horizontal bottom seals shall be fixed continuous contact 4-finger vinyl.7. Horizontal trim shall be of aluminum.
- B. Weight of the panels shall be 7.8-13.6 lbs./sq. ft. [37.8-66.4 kg/sq.m] based on options selected.
- C. Suspension system:
 - For panels to 1000 lbs. [455 kg] or 22'2" [6.75m]: Track shall be of clear anodized architectural grade extruded aluminum alloy 6063-T6. Track design shall provide precise alignment at the trolley running surfaces and provide integral support for adjoining ceiling, soffit, or plenum sound barrier. Track shall be connected to the structural support by pairs of minimum 3/8" [10] dia. threaded steel hanger rods. Pairs of rods are directly attached to the track, no single point attachment allowed. L, T, or X intersections shall be factory assembled and welded.
 - a. Each panel shall be supported by two 2-wheeled counter-rotating horizontal carriers. Wheels to be of precision ground steel ball bearings with heat treated and hardened races encased with molded polymer tires.
 - For panels 1000-1500.lbs. [455-680 kg]: Track shall be of clear anodized architectural grade extruded aluminum alloy 6063-T6. Track design shall provide precise alignment at the trolley running surfaces and provide integral support for adjoining ceiling, soffit, or plenum sound barrier. Track shall be connected to the structural support by pairs of minimum 1/2" [13] dia. threaded steel hanger rods. Pairs of rods are directly attached to the track, no single point attachment allowed. L, T, or X intersections shall be factory assembled and welded.
 - a. Each panel shall be supported by two 2-wheeled counter-rotating horizontal carriers. Wheels to be of precision ground steel ball bearings with heat treated and hardened races encased with molded polymer tires, steel banded and reinforced.
 - 3. For panels 1500-3000 lbs. [680-1364 kg]: Track shall be of 1/4" [6] formed black painted steel connected to the structural support by pairs of minimum 1/2" [13] threaded steel hanger rods. Track trim shall be clear anodized aluminum. Carriers to have four steel wheels with precision ground radial bearings. Bearings are inserted into a steel tire. The steel tire rim fully captures the bearing. Carriers may be programmed for self-directing and sorting.
 - 4. Optional tracks may be used providing the height and weight limits are within manufacturers guidelines. See page 6 "Optional Tracks".
 - 5. Option (available for select layouts-consult your Hufcor Distributor): The panels shall be supported by the Unispan pre-engineered truss and post system fabricated of steel and aluminum. Unispan is attached to the building structure for lateral support only. The load of the truss and partition is supported by end columns. The columns are connected to floor plates that distribute the load of the system at the floor.
 - Plenum closure (by others): Design of plenum closure must permit lifting out of header panels to adjust track height. Plenum closure required for optimum sound control of partition.
- D. Finishes
 - 1. Face finish shall be: (select as required):
 - a. Factory applied reinforced vinyl fabric with woven backing, weighing not less than 20 oz. per lineal yard [620 g/m]. Color shall be selected from manufacturer's standard color selectors.
 - b. Standard <u>upgrade</u> fabrics (color shall be selected from manufacturer's standard color selector):
 - (1) Factory applied vertical ribbed carpet (N.R.C. .20)
 - (2) Factory applied stain resistant fabric
 - c. Optional:
 - (1) Customer selected (requires factory approval for manufacturing compatibility)
 - (2) Unfinished for field decoration

- (3) Wood veneer (factory installed on trimmed models)
- (4) High pressure laminate (factory installed on trimmed models)2. Exposed metal trim and seal color shall be (<u>select from Hufcor's</u>)
 - Exposed metal trim and seal color shall be (<u>select from Hufcol</u> <u>Standard Trim selector</u>):
 - a. Lamb's Wool (standard)
 - b. Brown (standard)
 - c. Gray (standard)
 - d. Custom powder coated (optional upgrade for metal trim)
- 3. Aluminum track shall be clear anodized
 - a. Optional upgrade:
 - (1) Custom anodized
 - (2) Custom powder coated
- E. Available Accessories/Options
 - ADA compliant pass door of the same thickness and construction as the basic panels. Pass door panel legs require bottom seals that provide downward force to maintain stability during door operation. Pass door leaf has perimeter trim to protect face finish and to provide visual identification as required by International Building Code. Pass door leaf incorporates a self-adjusting retractable bottom seal providing sound control when door is closed.
 - a. Automatic door closer
 - b. Door lock
 - c. Exit sign (consult your local code)
 - d. Prepped for window
 - e. Peep hole
 - 2. Markerboards, inset or full height
 - 3. Inset tackboards
 - 4. Inset eraser pocket
 - 5. Segmented faces
 - 6. Finished end cover
 - 7. Pocket doors
 - 8. Inset chair rail pan (for field installation of chair rail).
 - 9. Custom design options (consult your local Hufcor Distributor)
 - 10. Field sound test
- 2.03 OPERATION
 - A. Panels shall be manually moved from the storage area, positioned in the opening, and seals set.
 - B. Retractable Horizontal Seals
 - 1. Retractable horizontal seals shall be activated by a removable quickset operating handle located approximately 42" [1067] from the floor in the panel edge.
 - 2. Top and bottom retractable seals shall be operated simultaneously.

- 3. Seal activation requires approximately a 190 degree turn of the removable handle.
- Optional 4" [101] bottom seals: Seal activation requires a lift/drop motion of the removable handle.
- C. Final partition closure to be by lever closure panel with expanding jamb which compensates for minor wall irregularities and provides a minimum of 250 lbs. [113.4 kg] seal force against the adjacent wall for optimum sound control. The jamb activator shall be located approximately 45" [1143] from the floor in the panel face and be accessed from either side of the panel. The jamb is equipped with a mechanical rack and pinion gear drive mechanism and shall extend 4"-6" [101-152] by turning the removable operating handle.
- D. Stack/Store Panels
 - Retract seals with removable operating handle and move to storage area.
- 2.04 ACOUSTICAL PERFORMANCE
 - A. Acoustical performance shall be tested at a laboratory accredited by the the National Voluntary Laboratory Accreditation Program (NVLAP) and in accordance with ASTM E90 Test Standards. Standard panel construction shall have obtained an STC rating of _____ (select as required): 43, 47, 49, 52, 54, 55, 56
 - (Not all substrates are available in all STC ratings)
 - 1. Complete, unaltered written test report is to be made available upon request.

PART 3 - EXECUTION

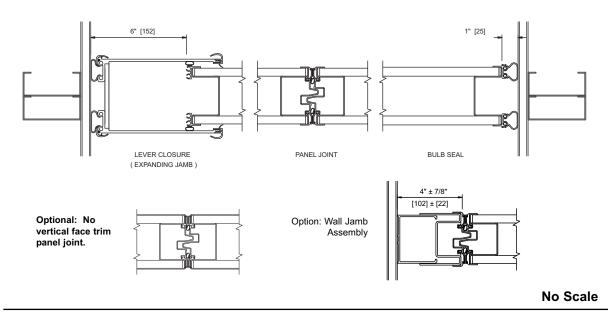
- A. Installation. The complete installation of the operable wall system shall be by an authorized factory-trained installer and be in strict accordance with the approved shop drawings and manufacturer's standard printed specifications, instructions, and recommendations.
- B. Cleaning
 - 1. All track and panel surfaces shall be wiped clean and free of handprints, grease, and soil.
 - Cartoning and other installation debris shall be removed to onsite waste collection area, provided by others.
- C. Training
 - 1. Installer shall demonstrate proper operation and maintenance procedures to owner's representative.
 - 2. Operating handle and owners manuals shall be provided to owner's representative.



Individual, Omni-Directional Operable Partitions

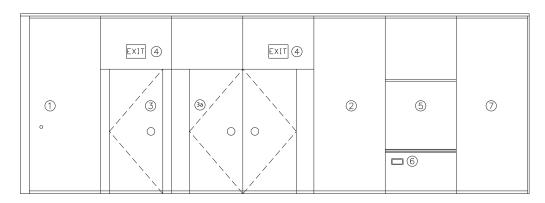
HORIZONTAL SECTION shown with standard vertical trim.

Final partition closure using expanding closure panel. Solid blocking required at both ends to withstand 250 lbs. [113.4 kg] of lateral force.



OPTIONS & ACCESSORIES

ELEVATION



- 1. Expanding Jamb Closure (Lever Closure) Panel. Expanding jamb exerts 250 lbs. [113.4kg] force against adjacent wall for optimum sound control.
- 2. Basic panel
- ADA compliant pass doors Single 3/0 x 7/0 [914 x 2132] or 3/0 x 6/8 [914 x 2030]. Of the same construction, thickness, and finish as the basic panels. Push/pull latching handle. Options include key lock, windows, and automatic door closer. No threshold is required.
 - 3a. Double (batwing) pass doors also available.
- 4. Exit Sign Recessed or surface mounted, selfilluminated.
- 5. Work Surfaces 4'0" [1219] high x panel width, recessed, mounted approx. 30" [762] above the floor:

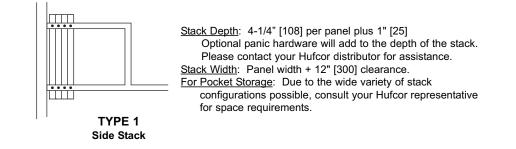
- a. Markerboard surfaces (from Hufcor standard colors)
- b. Tackboards of 2mm cork board covered with vinyl (from Hufcor standard color selector).
- c.. Marker tray (standard on inset markerboards).
- d. Full height markerboard
- 6. Recessed Eraser Pocket (8" x 2" x 1-1/4" deep [203 x 50 x 31]).
- 7. Lead panel with bulb seal to prevent sound leaks at adjacent wall.
 - Optional: Lead panel closure to 4" [101] adjustable, full height, acoustic wall jamb assembly.

HUFCOR

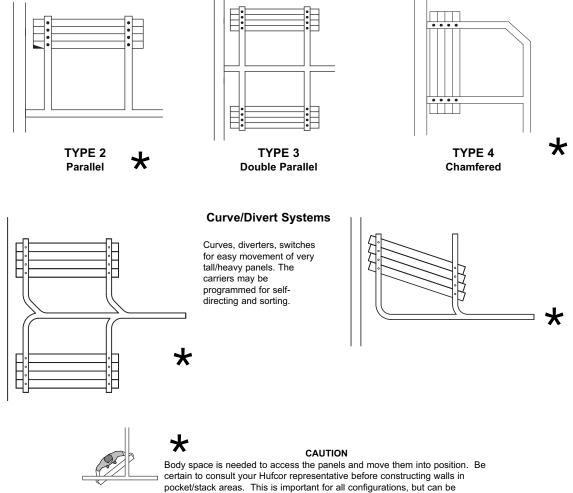
Individual, Omni-Directional Operable Partitions

Stack Dimensions

The following stack depth and width dimensions are based on a flat stack and standard construction with vinyl faces. Optional construction and/or face covering may increase stack depth dimensions. Angled stacks require additional space. Contact your Hufcor Distributor for angled stack requirements.



The Type 1 stack shown above is the most often used for simple omni-directional layouts. Following are additional common stack configurations. Stacks are not limited to these configurations and may be built to fit each job requirement. Consult your Hufcor representative for design assistance.

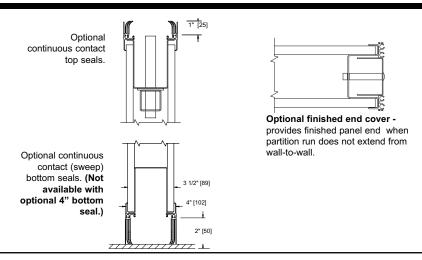


especially important for those stacks marked with an asterisk.

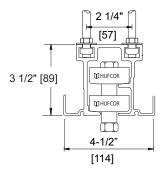
HUFCOR

HANGING WEIGHT

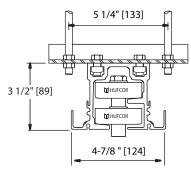
STC	Lbs./Sq. Ft.	Kg./Sq. M
43	7.8	37.8
47	8.0	38.7
49	8.5	41.2
52	9.5	46.0
54	10.9	53.2
55	12.8	62.5
56	13.6	66.4



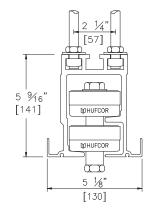
OPTIONAL TRACKS - Alternate Hufcor track systems may be used providing the height and weight limits are within manufacturer's guidelines.



Type 26 Aluminum Track Optional for panel weights to 500 lbs. [227 kg]. Each carrier has two horizontal counter-rotating wheels. Each wheel has precision ground bearings, encased with Delrin for quiet operation. Minimum dimension from the ceiling to the structure is 8" [203].

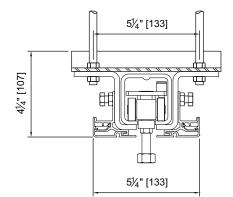


Type 36 Aluminum track. Standard for weights to 1000 lbs. [455 kg]. Shown with optional suspension bracket available for 5-1/4" [133] spacing. Suspension bracket is available for all aluminum tracks.

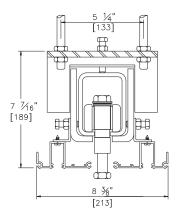


Type 57 Aluminum Track

For panel weights to 1500 lbs. [682 kg]. Each wheel of the carrier has precision ground bearings, encased with Delrin, steel banded and reinforced. May be programmed for self-directing and sorting. Minimum dimension from the ceiling to the structure is 12" [305].



Type 11L Steel Track For panel weights to 1400 lbs. [635 kg]. Track is of 3/16" [5] formed steel. Track trim is clear anodized aluminum. Each carrier has four steel wheels with precision ground radial bearings. Minimum dimension from the ceiling to the structure is 8" [203].



Type 11 Steel Track

For panel weights to 3000 lbs. [1364 kg]. Track is of 1/4" [6] formed steel. Track trim is clear anodized aluminum. Curves, diverters, or switches are available. Each carrier has four steel wheels with precision ground radial bearings. Bearings are inserted into a steel tire. Tire rim fully captures the bearing. Carriers may be programmed for self-directing and sorting. Minimum dimension from the ceiling to the structure is 12" [305].

World headquarters:

Hufcor Inc. P.O. Box 5591 2101 Kennedy Rd. Janesville, WI USA 53547-0591 1-800-542-2371 ext. 214; 1-608-756-1241 FAX: 1-608-758-8253 E-mail: info@hufcor.com Website: www.hufcor.com

The manufacturer reserves the right to improve and change product without notice.