



Shell Shock

118th Annual **PENNINGTON COUNTY FAIR** July 17 - 21, 2019 Wednesday PARADE

Thief River Falls, MN **BIG GRANDSTAND SHOWS**



Featuring TODD ARMSTRONG SHOW On The Midway



GOSPEL MUSIC In The Bandshell

1:30-5:00 P.M.

Thursday, Friday and Saturday Nick Sharpe Magician In The Bandshell

7 P.M.

FREE GATE • PARKING AVAILABLE





Thanks to all of our sponsors and advertisers for making the Premium List and Schedule of Events possible.

A special thank you to the City of Thief River Falls Park Department for the upkeep of the grounds and for the STS crew for all their help with set-up and clean-up of the fair this summer.

The Fair Board thanks the Pennington County Commissioners and the City of Thief River Falls for all their support for the Pennington County Fair.

THE PENNINGTON COUNTY FAIR **OFFICERS**

PRESIDENT VICE PRESIDENT..... VICE PRESIDENT SECRETARY TREASURER PAST PRESIDENT

Page 2

Arlette DeFreece Eric Beitel Wayne Harder

Craig Mattson Cindy Skinner Todd & Rhonda Mack Steve & Rose Klaven Sherry Sorenson Sande Drevlow Wayne & Susan Koland Karen & Mike Frisch Linnae & Mark Enge Brian Voecks Shervl Beitel Roger & Jenny Gonsorowski Jessica & Shawn Johnson Rick Boutain

Deb Howe

DIRECTORS

Ray Kuznia

Brittney Holter Dave Ulrich

DIRECTORS – AT LARGE

Emily Bakke Sally Erickson Arlen Stenvick Holly & Mark Haugen Cecil Anderson Melissa Swanson Doug & Laurie Harbott Marlys Hruby Amy Olson Anita Rutz Julie Bannerman Bernie Huot Georgette Philipp Kathy Svidal

Dani Miller

Collete Voecks

Danette Jensen Daryl Rupprecht Leroy Jenson Shari Safranski Nicole Peterson Mike & Jodie Flaagen Deb Farris Paul & Colleen Omdahl Dave Ballard Petie Rolandson Todd Carlson ADawn Nelson David & Becky Veselka

Curt Howe Mike Sorteberg .Flovd Erickson Miranda Carlson Rav Safranski LaVerne Hamre

> Beattie Mickelson Steve Dahlen

Brian Sturgeon Jodi Peters Rhonda Ferber Randy Hultgren Darrin Looker Blake Smith Tom Scholin Kelly Langness Dale Svendsgaard Ladora Dahlen Aaron Enge Lori Huot Dennis & Bonnie Yost

SUPERINTENDENTS

Women's Department/Arena	Arlette Defreece, Sherry Sorenson Bill Craig, Cindi Kilen
4-H Club Work	Bill Craig, Cindi Kilen
Senior Citizens	Anita Rutz, Sally Erickson, Georgette Philipp
	ADawn Nelson, Daryl Rupprecht
Rabbits and Poultry	Rose Klaven, Sande Drevlow, Susan Koland, Wayne Koland
Horses	Miranda Carlson, Dani Miller
	ADawn Nelson
Dogs	Danette Jensen
Crops and Vegetables	
Grounds and Maintenance	LaVerne Hamre, Mike Flaagen, Curt Howe, Wayne Harder
Industrial and Farm Exhibits (Outside Displays)	Jessica Johnson
Parking	Curt Howe, Floyd Erickson, Tennis Club
Carnival	
Official Veterinarian	Dr. Larry Johnson
Premium Book	Beattie Mickelson, Ray Safranski, Floyd Erickson
Publicity	
Grandstand Shows	Floyd Erickson, Ray Safranski, Mike Sorteberg, LaVerne Hamre
Grandstand Ticket Sales	Brittney Holter, Shari Safranski
Commercial Exhibits	Deb Howe, Curt Howe
Bandshell	Floyd Erickson, Mike Sorteberg, Darrin Looker, Becky Veselka
Beer Gardens	LeRoy Jensen, Wayne Harder, Mark Enge, Aaron Enge
Bingo	Bernie Huot
Talent Show	
Demo Derby	Brian Voecks, Wayne Harder, Dave Ulrich, Curt Howe
Parade	Amy Olson, Jodie Flaagen
Car Club Cruise	Mark Haugen
Norwegian Day Activities	

- 1. Rules and regulations will be strictly adhered to. ENTRIES FOR PREMIUM PRIZES ARE LIMITED TO RESIDENTS OF NORTHWEST MIN-2. NESOTA.
- 3 Open Class entries in Huck Olson Arena on Wednesday, July 17 from 10 am - 5 pm. Livestock entries and 4-H entries on Thursday, July 18.
- 4 Only one entry will be allowed to an exhibitor in one lot on any class other than livestock, provided, however, that no animal shall be entered in more than one class except to make up herds or teams. Limited to 2 entries in each class.
- 5. No purse will be awarded where there is no competition, unless specially recommended by the judges, and no unworthy exhibit shall be awarded a prize.
- 6. The association management will use diligence to insure the safety of livestock or articles after their arrival and placement, but under no circumstances will it be responsible for any loss, injury or damage done to, or occasioned by, or arising from any animal or articles on exhibition, and the exhibitor shall indemnify the Association management thereof against all legal or other proceedings in regard thereto.
- On receipt of entries a card will be prepared for each animal or articles, specifying the class, section, articles and number of entry, the card must remain attached to the articles during the whole period of exhibition.
- All exhibits, including livestock, shall be left on display until 5 P.M. on the last day of the fair, July 21. No ticket shall be removed from the article until that time. The Fair Association will not be responsible for exhibits or property left on the grounds after 7 P.M., Sunday, July 21.
- No exhibits or coverings containing them will be admitted with the name or initial on them.
- 10. Articles on exhibition shall not be handled except by officers of the department to which they belong. The board of directors reserves the right to make any changes in the premium list and in the rules and 11. regulations that it may deem advisable.
- The interpretations of the rules and the settlement of all questions and differences that may come up in 12 connection with the contest shall be vested in the board of directors.
- The board of directors reserves the right to prorate premiums if the amount exceeds \$10,000.00. 13
- 14. All bills or materials borrowed for the fair must receive the O.K. of the secretary of the board of directors, otherwise the fair management will not be responsible.
- 15. All premiums and other checks issued by the Fair Association must be cashed before September 1st, so that the checks may be audited for drawing the state appropriation.
- No person will be permitted to distribute advertising matter on the grounds except from their places of business or exhibit. The tacking or posting of any advertising, bills, cards, etc., other than within the spaces occupied by exhibitor, is strictly prohibited. The distribution of handbills, flyers, heralds, etc. will not, under any circumstances, be permitted. Anyone violating this rule will be liable to a fine or expulsion from the grounds, as the board may elect.
- 17. The management reserves the right to exclude from the grounds any person or persons whom it may deem undesirable, or expel from the grounds such person or persons who shall violate any rules.
- 18 Exhibitors will please bring in only the articles listed in the premium book. No special will be accepted.
- 19 The fair board has the right to accept or reject any exhibit.
- 20. The fair board reserves the right to regulate all raffles

- **LIVESTOCK** 1. Entries in the livestock and poultry department shall be sent in by email/mail prior to July 3. This is necessary in order that stalls may be assigned according to the number of entries and that the fair man-agement may know how much barn space is available. The animals must be in place on the first day of the fair
- Livestock are not permitted on the fairgrounds BEFORE 1 pm on Wednesday. Setup can begin the Sunday before the fair.
- 5
- Sunday before the fair. Livestock entries will take place at the Huck on Thursday from 10 am 6 pm. There will be NO PARKING of cars, trucks, campers between the poultry barn and the livestock barn. Cattle will be shown by breeds, registered and grade will be shown together. Papers are required at entry time. No papers required for grade cattle. Exhibitors must keep their barn and stalls open and stock uncovered between the hours of 10 A.M. and 5 P.M. during each day of the show. Exhibitors of livestock must keep their stock, stalls, and pens in good, neat condition and open for inspection from 10 A.M. to 10 P.M. Each exhibitor of livestock must pay an entry fee of \$1.00 for each entry of cattle, sheep and hogs. No entry in the livestock department will be less than \$2.00. When entering female livestock, they must go into EITHER a MARKET or BREEDING category, not both. 6
- 7.
- 8.
- All exhibitors who have an animal in the sheep/goat/swine area must work (or have a family member work) one time slot as a barn attendant. Details and signup will be at the barn office table or forfeit pre-mium money. 9
- 10
- 11.
- 13
- work) one time slot as a barn attendant. Details and signup will be at the barn office table of forter premium money.
 Bring all of your own bedding, feed and equipment.
 Livestock must be bona fide property of the exhibitor at least sixty days before exhibition.
 In championships, "Senior" designates cattle two years old or over; "Junior" under two years. Only first prize winners in single lots in open competition may compete for championships. Champion winners only may compete for grand championships.
 4-H club boys and girls who enter livestock in the open class will be required to pay entry fee, as herein specified.
 All livestock including horses, cattle, sheep and goats will be examined by the official show veterinarian each day of the fair. Certificates for all livestock consigned from other states shall comply with the rules and regulations of the Livestock Sanitary Board for the importation of livestock into Minnesota. All animals must be free of warts, ringworm or other contagious disease. If they arrive at the show with these diseases, they will be sent home. All animals must be officially identified.
 All poultry, except waterfowl and pigeons, besides being apparently healthy, must meet one of the following conditions in order to qualify for exhibition:
 Officially tested for pullorum and typhoid diseases and found negative within 90 days prior to opening or exhibition, or 14
- 15.

 - Originate directly from parent stock classified within 12 months of opening date of exhibition as U.A. Pullorum-Typhoid Clean or a comparable classification.
 The exhibition must show compliance with one of the above by means of an official form issued by an authorized agent of which is recorded the result of this test, or an appropriate statement certifying to origin, together with identification of each bird by band number. All poultry must be identified by leg or wingband or wingband.
- 16.
- or wingband. Any livestock removed from the fairgrounds before 5:00 P.M. the last fair day, without notification of the superintendent, are subject to withholding of premium of animal taken home. All Pig, Sheep and Goat Stalls must be completely cleaned, swept and checked by barn manager before receiving premium check. All bulls must have an extra neck tie in addition to any halter tie. No cattle are to be tied by leather 17
- 18 Anyone may exhibit livestock in Pennington County whose home county allows Pennington County
- 19 Additional classes may be added at the discretion of the Superintendent. All animals at the fairgrounds, must be shown in at least one class during the fair. Llivestock Superintendents have final decisions.
- 21. 22.





True North is proud to support the Pennington County Fair.

TrueNorthEquipment.com







www.penningtoncountyfair.org

Page 4

PENNINGTON COUNTY FAIR

LIVESTOCK DEPARTMENT

Superintendents: ADawn Nelson 684-1047, Daryl Rupprecht 280-1378 All livestock exhibitors must provide their own straw.

All cattle will be examined by the official veterinarian on entry day. Cattle coming from another state must have appropriate papers to cross state lines. All cattle must be officially identified.

DIVISION A – BEEF CATTLE

Prizes: 1st - \$20.00; 2nd - \$17.50; 3rd - \$15.00; 4th - \$12.50; 5th - \$10.00

3 - Simmental

5 - Angus

1 - Red Angus

- Lot 1 Bull calf born January 1 to May 1, 2019
 - 2 Bull, 6 months and under 1 year
 - 3 Bull 1 year old and under two
 - 4 Junior Champion male (winner of lot 1, 2 and 3, no premium)

2 - Salers

6 - Charolais

- 5 Bull, two years old and over
- 6 Senior Champion male (winner of lot 5, no premium)
- Grand Champion male (winner of lot 4 and 6, no premium)
- 8 Heifer calf born Jan. 1 to May 1, 2019
- 9 Fall heifer calf, Sept. 1 to Dec. 31, 2018
- 10 Junior yearling, Jan. 1 to April 30, 2018
- 11 Summer yearling, May 1 to Aug. 31, 2018
- 12 Senior yearling, Sept. 1 to Dec. 31, 2017
- 13 Junior Champion female, no premium

All classes shown together

2 - Brown Swiss

- Steer (breeds and crossbreeds)
- 23 Dairy Steer 100% dairy breeding. No dairy/beef crossbreed
- 24 Feeder Calf born after Jan. 1 of current year. Bull calves must be castrated
- 25 Market Heifer (Cannot be shown in Breeding classes)

DIVISION B – DAIRY CATTLE

- 4 Ayrshire
 - 5 Milking Shorthorn
- 3 Guernsey Lot 1 - Novice animal classes are for exhibitors ages 7 years and under showing one animal with an adult accompanying in the ring. All breeds shown together.
 - Bull calves born after August 31, 2018 and over 4 months of age 2 -
 - Junior heifer calf, born March 1, 2019 and later and over 4 months of age 3 -
 - 4 -Intermediate heifer calf, born after November 30, 2018 and before February 28, 2019
 - Senior heifer calf, born after August 31, 2018 and before December 1, 2018 Summer yearling heifer, born after May 31, 2018 and before September 1, 2018 Junior yearling heifer, born after February 28, 2018 and before June 1, 2018 5 -
 - 6 –
 - 7_
 - Intermediate yearling heifer, born after November 30, 2017 and before February 28, 2018 Senior yearling heifer, born after August 31, 2017 and before December 1, 2017 8 –
 - 9_
 - 10 Jr. Champion female, winners of lots 3-9 (no premium)
 - 11 Jr. Best three females under 2 years of age, not fresh, bred and 2 owned by exhibitor
 - Cows, 2 years old and under 3 years old 12 -
 - Cows, 3 years old and under 4 years old 13 -
 - 14 -Cows, 4 years old and under 5 years old
 - Cows, 5 years and older 15 -
 - Dry cows 16 -
 - Senior Champion female, winners of lots 12-16 (no premium) 17 -
 - Grand Champion female, winners of lots 10 and 17 (no premium)
 - 19 -Three best females, any age, all bred and owned by exhibitor
 - Three best production females all production cows need not be bred by exhibitor 20 -
 - 21 -Produce of dam group to consist of 2 animals any age, either sex, the produce of one dam
 - Daughter and dam class 22 -
 - Best herd 4 animals 2 years and over, 2 animals under 2 years of age 23 -
 - 24 Best uddered cow (no premium) all breeds (Based on judges discretion during the day)

DIVISION C – SHEEP

Superintendent: ADawn Nelson 684-1047 or amelby@umn.edu

Preregister by July 3 so stalls can be arranged.

1st - \$10.00: 2nd - \$8.50: 3rd - \$7.50: 4th - \$6.00: 5th - \$5.00

Sheep do not need a health certificate, but will be examined by a veterinarian on entry day and need to be officially identified. Please remember to bring your farm ID/Premise Number with you to registration.

Sheep within 30 days of giving birth (before or after) cannot be exhibited without prior approval of the Board of Animal Health. Note Base Dates:

- a. Yearlings and ewes September 1, 2017 to September 1, 2018
- b. Fall Lambs September 1, 2018 to January 1, 2019
 c. Senior Lambs January 1, 2019 to March 1, 2019
- d. Junior Lambs March 1, 2019 or later
 - 2 Columbia 3-Suffolk4 – Dorset 7 – Crossbreed (2 full bred crossed)
- 5 Rambouillet
 - 8 Other purebred breeds

1 – Yearling ram 2 - Senior ram lamb

6 - Corriedale/Natural Color

- 3 Junior ram lamb
- 4 Pair of ram lambs, bred and owned by exhibitor
- 5 Grand Champion and Reserve Champion ram, any age (no premium)
- 6 Yearling ewe
- 7 Pair of yearling ewes, bred and owned by exhibitor
- 8 Fall ewe lambs 9 - Senior ewe lamb
- 10 Junior ewe lamb
- 11 Pair of ewe lambs, bred and owned by exhibitor

4 - Hereford

7 - Any other purebred 8 - Crossbreed

- 14 Cow, two years old and under three
- 15 -Cow, three years old or over
- 16 Senior Champion female (no premium) 17-Grand Champion female (winner of lot 13 & 16,
- no premium) 18 – Cow-calf
- 19-Best herd consisting of one registered bull, one year old or over and 3 females, 2 of which must be 2 years old or over
- 20-Get of sire, not less than three offspring of one sire
- 21-Produce of dam, not less than two animals from one dam
- 1st \$20.00; 2nd \$17.50; 3rd \$15.00; 4th \$12.50; 5th \$10.00 6 - Jersey
 - 7 Any other dairy breed



6 - Hampshires

7 – Other

2 - Unregistered/Grade Dairy Goats

13 - Grand and Reserve Buck Kid

16 - Dry 3 Year Old and over Doe

17 - Grand and Reserve Dry Doe

(no premium)

14 - Dry Yearling Doe

(no premium)

15 - Dry 2 Year Old Doe

- Grand champion and reserve champion female, any age (no premium) 12 -
- 13 Get of sire, four animals any age, both sexes represented, bred and owned by exhibitor
- 14 Breeders young flock: One ram lamb and two ewe lambs, bred and owned by exhibitor
- 15 Flock: One ram any age, one yearling ewe, two ewe lambs
- 16 Grand Reserve Champion male and female, all breeds ribbon only
- 17 Market Animals: wethers (all breeds and crossbreeds judged together)
- 18 Market Animals Ewes (all breeds and crossbreeds judged together)
- (Can't be shown in any other classes) 19 - Grand Champion and Reserve Champion Overall Market Lamb (no premium)

DIVISION D – SWINE Superintendent: ADawn Nelson 684-1047 or amelby@umn.edu

- Preregister by July 3 so stalls can be arranged
- 1st \$11.50; 2nd \$8.50; 3rd \$6.00; 4th \$5.00; 5th \$4.00

4 – Yorkshires

5 – Berkshires

Swine must be individually identified with an eartag, tattoo or ear notches.

Please remember to bring your farm ID/Premise Number with you to registration.

- Class 1 Poland Chinas
 - 2 Duroc
 - 3 Chester Whites
- Lot 1 Breeding gilt born before Jan. 1, 2019
 - 2 Breeding gilt, born after Jan. 1, 2019.
 - Sow, over 1 year old
 - Champion female (ribbon only)
 - Grand and Reserve, female, all breeds, ribbon only
 - Market Swine (barrows) (All breeds and cross breeds judged together)
 - Market Gilt (all breeds and cross breeds judged together)
 - Grand and Reserve, overall market animal ribbon only

DIVISION E – DAIRY AND MEAT GOATS Superintendent: ADawn Nelson 684-1047 or amelby@umn.edu

Preregister by July 3 so stalls can be arranged

Please remember to bring your farm ID/Premise Number with you to registration.

SHOW TIME SATURDAY 8 a.m. Starting with Dairy Goats Tie-Out Rigging Allowed in show pen on one side.

ENTRY FEE

- \$1 per animal advanced registration. Preregister by July 3
- 1st \$10.00; 2nd \$8.50; 3rd \$7.50; 4th \$6.00; 5th \$5.00

Base Date: July 12, 2019

- 1. Read livestock rules for guidelines.
- Meat breeding does may have horns unless deemed harmful by goat committee, otherwise must 2. be disbudded.
- All registered animals must have registration papers with at registration otherwise they will be shown in the grade class.
- 4. Crossbreed variety, if any meat breeding in them, judged as meat.

Birthdates:

- Junior Doe April 1 to June 30, 2019
- Senior Doe Jan. 1 to March 31, 2019
- Dry Yearling Doe Jan. 1 to Dec. 31, 2018
- Milking Yearling Doe Jan. 1 to Dec. 31, 2018
- Milking 2 year Old Doe Jan. 1 to Dec. 31, 2017
- Milking 3-4 year Old Doe Jan. 1 to Dec. 31, 2015-16
- Milking Dairy Goats 5 year Old and older born before 2014 Class 1 Registered Dairy Goats

- Lot 1 Milking year olds Doe Jan. 1 to Dec. 31 2018 2 Milking 2 year olds Doe Jan. 1 to Dec. 31 2017 3 Milking 3-4 year olds Jan. 1 to Dec. 31 2015-16
 - 4 Milking 5 year old and older born before 2015
 5 Milking Doe Grand and Reserve (no premium).

 - 6 Dam and Daughter.
 - 7 Dairy herd (4 animals milking)
 - 8 Jr. Doe Kid
 - 9 Sr. Doe Kid
 - 10 Grand and Reserve Doe Kid (no premium)
 - 11 Jr. Buck Kid.
 - 12 Sr. Buck Kid
- Class 3 Meat Goats
- Please weigh your goats during the 4-H Goat weigh-in on Thursday
- Crossbreed variety, if any meat breeding in them, judged as meat.
- 1 Junior Buck Lot
- 2 Senior Buck
 - Yearling Breeding Buck 3 -
 - 2 year and over Breeding Buck 4 -
 - 5 -Grand and Reserve Meat Goat Buck (no premium)

 - 6 Junior Doe
 - 7 Senior Doe
 - Yearling Breeding Doe 8 -
 - 2 year and over Breeding Doe 0_
 - 10 Grand and Reserve Meat Goat Doe (no premium)
 11 Meat Herd. (4 animals under 1 year of age)

 - 12 Dam and offspring
 - 13 Market Dairy Goat (Animals must be born between 12/1/18 and 4/30/19 and can't be shown in breeding stock)
 - Market wether or Doe under 75 lbs. Animals must be born between 12/1/18 and 4/30/19 and 14 can't be shown in breeding stock)
 - Market wether or Doe over 75 lbs. Animals must be born between 12/1/18 and 4/30/19 and 15 can't be shown in breeding stock)
 - Market Animal Grand and Reserve Champion (no premium) 16

DIVISION EL – LLAMA / ALPACAS

Superintendent: ADawn Nelson 684-1047 or amelby@umn.edu

- 4-H Show Following Sheep Show
- **Open Show: Immediately Following**
- Preregister by July 3 so stalls can be arranged
- Also includes Alpacas.
- 1st \$10.00; 2nd \$8.50; 3rd \$7.50; 4th \$6.00; 5th \$5.00

Poultry shall be free from any infections and communicable disease.

- All animals must be born before January 1, 2019.
- Same rules as for goats. Llamas must be wormed a minimum of 7 days before the fair.

Entry fee 50¢ per animal. Class A Halter

Lot 1 – Junior Female (6-12 mos. of age)

RULES AND REGULATIONS

for each pen of birds.

in all classes.

Class 1 -- Plymouth Rocks

d. Silver-Penciled

Columbian

a. Silver-Laced

b. Golden-Laced

a. Barred

b. White

e. Partridge

c. Buff

g. Blue Wyandottes

c. White

Class 14 – Brahmas

a. Light

b. Dark

c. Buff

d. Partridge

Class 17 -Leghorns

g. h.

i.

į.

Red

Class 24– Dorkings

b. Colored

c. Red

- Redcaps

26 - Orpingtons

d. White

a. Silver-Gray

a. Single-Comb Dark Brown

b. Single-Comb Light Brown

c. Rose-Comb Dark Brown d. Single-Comb White

Rose-Comb White

Single-Comb Buff

Single-Comb Black

Single-Comb Silver

Single-Comb Black-Tailed

Single-Comb Red

f.

3

4

5.

6

2 – Junior Male (6-12 mos. of age)

Any standard breed of poultry can be entered.

rum - Typhoid within 30 days of the sale.

7. All young birds must be 2 months old.

Feed will be provided for poultry and they will be fed.

Lot 1 - Cock - a male bird hatched prior to 2019

2 - Hen - a female hatched prior to 2019

6 – 2 Yr. Old Male (25-36 mos. of age) 7 – Adult Female (37 mos. of age and older)

Page 5

- 3 Yearling female (13-24 mo. of age) 8 – Adult Male (37 mos. of age and older)
- 4 Yearling Male (13-24 mos. of age) 9-Grand and Reserve Champion Female - no premium
- 5-2 yr. Old Female (25-36 mos. of age) 10-Grand and Reserve Champion Male no premium

DIVISION F – POULTRY

Sande Drevlow 681-3087, Wayne & Susie Koland 681-2238, Rose Klaven 681-6056,

Georgette Philipp Prizes: 1st - \$3.00; 2nd - \$2.00; 3rd - \$1.50

Poultry, with the exception of pigeons and waterfowl, must be individually identified with a leg or

wing band and must: (1) have had a negative test for pullorun-typhoid disease conducted within 90 days prior to the opening date of the exhibition; or (2) if under five (5) months of age, origi-

nate directly from parent stock tested and found negative for pullorun-typhoid disease within the

that is tested negative for Salmanella typhimurium, Mycoplasma gallisepticum, and Mycoplasma syniviae. Poultry must be accompanied by a testing or origination certificate approved by the

board. Waterfowl and pigeons if over 5 months of age and sold at a sale must be tested for Pullo-

Entry fees must accompany the entry in each case. Entry fee is 25 cents for each bird and 50 cents

No exhibitor may show more than 2 entries in each subdivision, nor more than a total of 20 birds

AMERICAN BREEDS

d Buff

e. Black

a. Black

b. Mottled

Partridge Silver-Penciled

h. Columbian

4 - Rhode Island Reds

b. Rose-Comb

a. Single-Comb

ASIATIC BREEDS

MEDITERRANEAN BREEDS

18 – Minorcas

a. Buff

b. Black

c. White

d. Blue

a. Dark

b. White

27 - Cornish

1. Rose-Comb Black

m. Rose-Comb Buff

k. Single-Comb Columbian

n. Rose-Comb Light Brown

o. Buff Columbian Leghorn

p. Single Comb Barred

a. Single-Comb Black

b. Rose-Comb Black

c. Single-Comb White

d. Rose-Comb White

e. Single-Comb Buff

ENGLISH BREEDS

e. Black

f. White

g. Buff

i. Barred

h. Partridge

f

g.

3 – Javas

15-Cochins

c. Brown

d. Blue

a. Silver-Laced

b. Golden-Laced

3 - Cockerel - a male hatched in 2019

5 - Jersey Black Giants

6 - New Hampshire Red

9 – White Chanticleer

13 - Holland - White

10 - Partridge Chanticleer

16 - Langshans

a. Black

b. White

c, Blue

19 - Spanish, White Faced

a. Single-Comb

b. Rose-Comb

a. Single-Comb

b. Blue Andalusians

a. Black

20 - Anconas

21 – Buttercups

23

d. Buff

b. Light

a. Speckled

29 - Australorps, Black

- Sussex

28 -

22 - Well Summers

– Catalana

c. White-Laced Red

a. Buff

4 – Pullet – a female hatched in 2019

a. Black

b. White

7 – Lamonas

11 - Buckeyes

12 - Delaware

8 – Dominiques

last 12 months. In addition, turkeys must be tested negative or originate directly from parent stock

Before poultry is unloaded from vehicles, a barn manager must see your animals ID, legbands & paperwork. If these are not met animals will be asked to leave.

TODD ARMSTRONG SHOWS



GAMES • FOOD • PRIZES • RIDES • FUN • SHOWS COME AND VISIT TODD ARMSTRONG SHOWS CARNIVAL AND EXPERIENCE "A LITTLE BIT MORE..." PENNINGTON COUNTY FAIR JULY 17-21, 2019

ADVANCE SALE SPECIALS

DAY PASS

Unlimited Rides – Unlimited Fun For One Day

Low, Low Price Of S200* Advance sale only DAILY PASS: 1 PM - CLOSING WED. - THURS. NOON - CLOSING FRI. - SUN.

MEGA RIDE PASS

Unlimited Rides - Unlimited Fun For All Days

Low Price Of 50^{00**}

MEGA RIDE PASSES ONLY AVAILABLE BY ADVANCE SALE

Advance Sale Tickets Available Until Noon Thursday, July 18, 2019

AVAILABLE AT THE FOLLOWING LOCATIONS:

Cenex Travel Plaza Goodridge Cenex Pennington Square Kruse In, St. Hilaire

East Side Tesoro Hugo's Erl's Market Pennington Main Petro Pumper Eagle Square, RLF Class 30 - Polish a. White-Crested Black b. Non-Bearded Golden c. Non-Bearded Silver Class 31 -Hamburgs a. Golden-Spangled b. Silver-Spangled Class 32 –Houdans a. Mottled b. White Class 36 - Campines a. Silver b. Golden Class 40 - Games a. Modern Black-Breasted Red b. Modern Brown-Red c. Modern Golden Duckwing d. Modern Silver Duckwing e. Modern Red Pyle f. Modern White g. Old English Blue-Red h. Old English Spangled i. Old English Black-Class 43 - Sumatras a. Black b. Blue

- c. White 44 - Malays 45 - Black Cubaloya 46 - Black-Breasted Red Cubaloya 47 - Sultans 48 – Frizzles 49 - Yokohamas and Phoenix a. White
- b. Red Shoulder 50 – Turkens a Red
- b. White
- Class 55 Plymouth
 - Rock
 - a. Barred
 - b. White
 - c. Partridge
 - d. Silver-Penciled
- e. Black f. Columbian
- Class 58 Brahma
- a. Buff
- b. Light
- c. Dark 59 - Cochin
- a. Red
- Class 62 Leghorn a. Rose-Comb White
 - b. Single-Comb White
 - c. Single-Comb Light Brown
 - d. Rose-Comb
- Class 63 Cornish
- a Dark
- b. White
- c. White-Laced Red
- 64 Orpington
- a. Black b. Buff
- c. White
- 65 White-Crested Black 66 - Non-Bearded Golden
- 67 Non-Bearded Silver

POLISH BREEDS h. Bearded Buff-Laced d. Non-Bearded White i. Non-Bearded Buff-Bearded Golden e. f Bearded Silver Laced g. Bearded White c. Golden-Penciled f. Black d. Silver-Penciled e. White 33 - Crevecoeurs, Black 35 - Faverolles a. Salmon b. White 38 Barnevalder a. Silver 39 -Welsumner b. Golden GAMES AND GAME BANTAMS Breasted Red t. Blue Silver Duckwing u. Self Blue Old English wing 41. Aseels a. Black Breasted Red b. Dark wing I. Old English Red Pyle
m. Old English White
n. Old English Black c. Spangled d White e. Wheaten 42. Shamos o. Old English Creole p. Modern Birchen Game a. Black Breasted Red q. Wheaton Modern Game b. Black r. Lemon Blue Old English c. Dark s. Blue Golden Duckwing d. Wheaten c. Buff 53 - Crossbreeds and Hybrids d. Black a. Meat Type b. Layer Type a. Black Breasted Red c. Dual Purpose b. Golden Duckwing 54 - Guineas a. Coral c. Silver Duckwing d. White b. White c. Pearl a. Black d. Buff b. Blue e. Purple Chocolate or Dunn c. Blue Wheaten f. g. Black d. Brown Red Buff h Red e. f. Silver i Lavender Wheaten g. Wheat h. White

AMERICAN (BANTAMS)

- g. Buff h. Buckeyes Rock 56 - Wyandotte
- a. White b. Black c. Buff

ASIATIC (BANTAMS)

- b. Mottled c. Buff
- d. Partridge
- e. White
- f. Black g. Blue
- **MEDITERRANEAN (BANTAMS)** Light Brown
 - Single-Comb e.
 - Dark Brown
 - f. Single-Comb Silver
 - g. Black h. Buff

ENGLISH (BANTAMS)

- 68 Non-Bearded White
- 69 Non-Bearded Buff-Laced 70 - Non-Bearded Blue
- 71 Bearded Blue
- White-Crested Blue, Non-72
- Bearded 73 -White-Crested Blue,

 - Bearded
 - 74 Bearded Golden
- 75 Bearded Silver
- 76 Bearded White

HAMBURGS BREEDS

PENNINGTON COUNTY FAIR

Class 81 – Golden Duckwing

82 - Modern Black-Breasted

Modern Brown-Red

Modern Birchen

Modern Red Pvle

Modern Lemon-Blue

Modern White

88 – Modern Black

90 - Modern Self Blue

Class 109 - Sebright

a. Golden

b. Silver

110 - Rose-Comb

a. Splashed b. Blue

White

e. Buff Columbian

a. Brown-Red

White

f. Wheaton

g. B.T. Buff

d. Black

e. Gray

Lot 1 - Old Drake

3_

4 –

6 -

2 - Old Duck

5 - Old Pair

Class 124 - Pekin

127 - Cayuga, Blue

a. Colored

d. Chocolate

Lot 1 - Old Gander

3

4 -

5

4 -

- Young Gander

Young Goose

Old Goose

Old Pair

6-Young Pair

Lot 1 - Adult Gobbler

3 – Adult Hen

Lot 1 – Breeding Pair

2 – Young Male

3 - Young Female

2-Young Gobbler

Young Hen

5 - Young Pen, 1 male, 2

Class 162 - Pair of pigeons, any fancy type

163 - Pair of pigeons, any home type

Class 139 - Buff

b. White

c. Blue

130 - Swedish

128 - East India, Black

125 - Aylesbury

129 - Muscovy

126 - Rouen

than 2

Young Drake

Young Duck

months old

Young Pair - not less

f. Black Breasted Red

b. Black-Tailed, White

d. Black

111 - Japanese

c.

c.

Modern Silver Duckwing

Red

83

84

85

86 -

87 -

89 -

Page 7

99 - Old English Red Pyle

100 – Old English Self Blues

102 - Old English Brown-Red

103 - Old English Lemon-Blue

101 – Old English Creole

104 – Old English Birchen

105 - Old English A.O.C.

106 - Blue Brassy Back

107 - Black Brassy Back

108 - Ginger Red

116 - Frizzles

118 – Turkens

a. Black

b. Buff

d. Red

a. Red

b. White

c. Buff

d. Black

119 - Ameraucanas

a. Black

b. Blue

121 - Mottled Houdans

120 - Sultan

122 – Sumatra

e. Buff

f. Campbell

g. Mallard

White

136. Silver Appleyards

137. Golden Cascade

147 - Canada

148 - Egyptian

150 – Pilgrim

153 - Crested

157 - Slate

168 - Quail

169 – Other

164 - Pair of pigeons, any squab type

158 - Narragansett

159 - Bourbon Red

160 – Royal Palm

161 - Wild Turkev

149 – Sebastopol

151 - Pomeranian, Buff

152 - Pomeranian, Gray

135. Saxony

138. Magpie

a. Black

b. Blue

h. Showy Mallard

i. Magpie, Black and

k. Cumberland Blue

j. Magpie, Blue and White

1. Khaki

2. White 3. Dark

123 - Voreck

c. White

117 - Faverolle, Salmon

GAMES (BANTAMS)

91 - Old English Blue-Red

92 - Old English Black-

Breasted Red

93 - Old English Golden

94 - Old English Silver

Duckwing 95 – Old English White

96 - Old English Black

h. Mottled

112 – Mille Fleur

a. Bearded

c Porcelain

113 – Silkies, White

a. Bearded

114 - Silkies, Black

a. Black

b. Blue

c. Quail

d. White

a. Blue

b. Black

a. White

b. Black

h White

c. Penciled

d. Mallard

e. Black

131 - Buff

132-Crested

133 - Runner

g. Blue 134 – Call

a. Snowy

b. Gray

c. White

d. Blue

97 - Old English Spangled

98 - Old English Wheaten

i. Frizzled White

b. Non-Bearded

b. Non-Bearded

DUCKS

Prizes: 1st - \$3.00; 2nd - \$2.00; 3rd - \$1.50

a. Fawn and White

f. Emory Penciled

GEESE

Prizes: 1st - \$3.00; 2nd - \$2.00; 3rd - \$1.50

141 - Buff Toulouse

143 – African, Buff

144 - African, White

145 - Chinese, Brown

146 - Chinese, White

TURKEYS

Prizes: 1st - \$3.00; 2nd - \$2.00; 3rd - \$1.50

females not less than 2

PIGEONS

Prizes: 1st - \$1.00; 2nd - \$.75; 3rd - \$.50

OTHER BIRDS

Prizes: 1st - \$3.00; 2nd - \$2.00; 3rd - \$1.50

Class 165 – Peacock

166 - Partridge

167 - Pheasant

months old

Class 154 - Bronze

155 – Black

156 - White

140 - Toulouse

142 – Embden

115 - Antwerp Belgian

ORNAMENTALS (BANTAMS)

j. Frizzled Black Tail

Duckwing

FRENCH BREEDS

34 – LaFleche, Black

CONTINENTAL BREEDS

- 37 Lakenvelders
- Old English Golden Duckk. Old English Silver Duck-

- **ORIENTALS AND MISCELLANEOUS**
 - 51 Araucanas 52 - Ameraucana

f.

g.

Buff

i. Blue

- d. Partridge Silver-Penciled e.
- i. Buff Columbian

j. Golden-Laced

h. Barred Birchen i.

Silver-Laced

h. Columbian

Columbian

- Golden-Laced
- Silver-Laced
- 60 Black Langshan 61 - White Langshan
- - Blue Andalusian

57 - Rhode Island Red

a. Single-Comb

Hamp-

b. Rose-Comb

d. Delaware

c. New

shire

- Single-Comb Ancona Rose-Comb Ancona
- 1. Minorca Black
- m. Columbian
- Barred n.

b. Light

- 77 Bearded Buff-Laced 78 – Frizzle
- 79 Hamburg Silver Spangled
- 80 Sussex a. Speckled



Good For Admission To All Grandstand Events

One Price Ticket: Adults \$50 Children 12 & Under \$25

GRAND PASS GOOD FOR ADMISSION TO ALL 4 GRANDSTAND EVENTS

No Reserve Seating (\$55 Value)

AVAILABLE UNTIL NOON ON THURSDAY, JULY 18 IN THIEF RIVER FALLS: Pennington Main. Pennington Square. Petro Pumper & Erl's Market; ST. HILAIRE: Kruse In; **RED LAKE FALLS: Eagle Square; GOODRIDGE:** Goodridge Cenex

> Tickets Can Also Be Purchased Separately For Each Event At The Grandstand.

	Adult	Children (12 & Under)		
Hairball (Thurs)	\$20	\$10		
Bullride (Fri.)	\$20	\$10		
Bullride (Sat.)	\$20	\$10		
Demo (Sun.)	\$15	\$10		
Total	\$75	\$40		
LIMITED NUMBER OF GRAND PASSES AVAILABLE				



AKC Canine Good Citizen (CGC) Testing in Tri-Valley Bus Garage 10 a.m. - 2 p.m. – \$10 per Team (Dog/Handler) ~ Register by 9:30 a.m.

PENNINGTON COUNTY FAIR

DIVISION G – RABBITS

Rose Klaven, Superintendent, 686-3039 Wayne & Susan Koland, Assistants, 681-2238, Sande Drevlow, 681-3087 Entries – 9 a.m. - 6 p.m.

Early Entries Call Superintendent Prizes: 1st – \$3.00; 2nd – \$2.00; 3rd – \$1.50

RULES AND REGULATIONS

- 1. Rabbit shall be free from any infections and communicable disease.
- 2 Rabbits do not need health certificates.
- 3. Feed will be provided for rabbits and they will be fed and watered. Bring food/water crocks.
- 4. Entry fee must accompany the entry in each case. Entry fee is \$.50 for each rabbit and/or \$1.00 for each pen of rabbits. Limit of 3 rabbits per cage with exception of doe and litter or permission of Supt.
- 5.
- Limit of two (2) entries per lot, per class, per variety. Bunnies under 6 weeks of age will not be allowed without mother doe. 6.
- Does with litters under three (3) weeks of age will NOT be allowed. 7
- Rabbits will be divided into 4-Class and 6-Class. If unsure of Class, please call superintendent. 8
- 9 Crossbreed rabbits will be judged as a class by themselves.
- 10. There will be meat classes, fryers/meat pen fryers/roasters/bakers and will be judged for meat quality only.
 - We reserve the right to turn away rabbits that appear ill. 11.
 - Pennington County Fair Board and volunteer workers will not be held responsible for accidental injuries or theft of rabbits. All 12 reasonable care will be taken to see that none happen.
 - Alcohol/smoking will not be allowed within the building.
- 14. Dogs other than Service dogs, will not be allowed in the building.
- 15. For Sale signs may not be displayed until Judging is completed on Friday.
- 16. Rabbits may not be removed before official release time on Sunday. This includes Sale rabbits. Premiums for entire entry will be forfeited if removed. Entry fees **must** be paid for all rabbits in barn.
- 17. Breeding will not be allowed in rabbit barn.
- 18. Balloons are not allowed in the building.

Lots 1-5 are 4-Class Rabbits (under 9-1/2#)

- Lot 1 Senior Buck (6 months and older)
 - 2 Senior Doe
 - 3 Junior Buck (under 6 months of age)
 - 4 Junior Doe
- 5 Doe and Litter All 4 classes will be judged together.
- Lots 6-12 are 6-Class Rabbits (over 9-1/2#)
- 6 Senior Buck (8 months and older)
- 7 Senior Doe
- 8 Intermediate Buck (over 6 and under 8 months of age)

2019

- 9 Intermediate Doe
- 10 Junior Buck (under 6 months of age) 11 - Junior Doe
- 12 Doe and Litter All 6 classes will be judged together.

ALL MEAT RABBITS

Lot 13 –Single Fryer (under 70 days of age and 3-1/2 to 5 pounds)

14 –Meat Pen of 3 Fryers (should match in breed, color and size, under 70 days of age, 3-1/2 to 5 pounds) 15 –Roaster (under 6 months and 5-1/2 to 8 pounds)

- 16 Stewer (over 6 months and over 8 pounds)
- 17 –Baker (over 8 months of age and over 8 pounds)

4-CLASS – UNDER 9 POUNDS IDEAL ADULT WEIGHT

- Class 1 American Fuzzy Lop
 - 2 Angora, English
 - 3 Angora, French
 - 4 –Britannia Petite
 - 5-Dutch
 - 6 English Spot

 - 7 Florida White
 - 8 Havana
 - 9 Himalayan

Class 30 - Californian

31 – Checkered Giant

32 – Flemish Giant

33 – Lop, English 34 – Lop, French

13 – Lop Holland 14 – Lop, Mini 15 – Mini Rex 16 - Netherland Dwarf

11 – Lilac

10 - Jersey Wooly

12 – Lion Head

35 - New Zealand

38 – Creme d'Argent

39 – Hotot de Blanc

37 - Silver Fox

- 17 Polish 18 – Rex

36 – Satin

- 6-CLASS OVER 9 POUNDS IDEAL ADULT WEIGHT 40-Doe and Litter
 - 41 -
 - 42 -50-6-Class Crossbreed

Rabbits should be ear tattooed in left ear for identification purposes. THERE WILL BE NO BUTCHERING OR CARCASS JUDGING

Note: No kittens or other pets will be sold in the rabbit barn.

DIVISION G – CAVY (GUINEA PIG)

Sande Drevlow, Superintendent, 681-3087 Entries -9 a.m. -6 p.m. Early Entries Call Superintendent

Prizes: 1st - \$3.00; 2nd - \$2.00; 3rd - \$1.50

RULES AND REGULATIONS

- 1. Cavies shall be free from any infections and communicable disease.
- 2. Cavies do not need health certificates.
- 3 Pellet feed will be supplied, cavies will be fed and watered. Please bring feed/water crocks. If special food is needed please supply for your animal.
- Entry fee must accompany entry. Entry fee is \$.50 per cavy and/or \$1.00 for each pen. 4
- 5. Limit of two (2) entries per lot, per class, per variety.
- We reserve the right to turn away cavies that appear ill. 6.
- 7. Pennington County Fair Board and Volunteer workers will not be held responsible for accidental injuries or theft of Cavies. All reasonable care will be taken to see that none happen.
- 8 For Sale signs may not be displayed until judging is completed on Friday.
- Cavies may not be removed from the barn until the official release time on Sunday. This includes "sale" cavies. Premiums for the 9 entire entry will be forfeited if any cavy is removed unless allowed by Supt.
- 10. Entry Fees must be paid for any/all cavies in barn.

22 -23 -

19 - Silver Marten 20 - Tan 21 - Doe and Litter

- 24
- 25-4-Class Crossbreed

Page 9

10 - Teddy Satin

11 - White Crested

Have Fun At The Fair

For Fast Oil Changes And For All Your Repair Needs See:

PENNINGTON FAST LUBE **AND SERVICE CENTER**

201 Main Ave. South, TRF

Join The Fun At The

681-8972



PHILLIPS

66

Pennington County Fair! PETERSON LUMBER CO. 1313 Main Avenue North Thief River Falls (218) 681-3381



Thygeson Construction & Trucking 17913 US Hwy. 59 NE · Thief River Falls, MN 56701 681-1924

Phillips Iron & Metal, Inc.

Recycler • Mach • Metals • Brass • Copper • Aluminum Cans Sell New & Used Steel

VINCE MIRAMONTES

1107 Main Ave. North • Thief River Falls, Minnesota 56701 (218) 681-4231 • Fax: (218) 681-1923 • Cell: (218) 686-2020



Only Certified Firm in NW Minnesota

• Carpet & Upholstery Cleaning

• Residential / Commercial

(218) 681-2319



- Senior Boar (over 32 ounces) Lot 1 - Senior Sow (same as above) 3 - Intermediate Boar (up to 6 months of age or over 22 ounces but up to and including 32 ounces)

- 4 Intermediate Sow (same as above)
- 5 Junior Boar (up to 4 months of age, minimum of 12 ounces, maximum weight of 22 ounces)
- 6 Junior Sow (same as above) 4 - American, Satin

Class 1 – Abyssinian

2019

- 2 Abyssinian Satin
- 5 Peruvian 3 – American 6 – Peruvian Satin

If you have your own cage and it's portable, please bring it. Ear tag if possible for identification purposes.

7 – Silky

9 – Teddy

8 – Silky Satin

DIVISION H – HORSES Miranda Carlson, 686-5185; Dani Miller, 689-3414

Please pre-register your horse with superintendents before July 5, so stalling agreements can be made. There will only be stalls available for pre-registered horses, because of a limited number of available stalls. Stalls will be first reserved for 4-H and their families; second is Pennington county residents; third is people that have been stalling at the fair for years and last is from the waiting list of outside the county. We will work down the stall order until the stalls are full.

Health requirements: All horses will be checked by official veterinarian on entry day and each day during the fair. Any horse or animal found with a contagious illness/disease or are sick will be asked to leave the fairgrounds. Current (within 12 months of exhibition) negative soggins test is required for all horses. A test is not required for Suckling foals accompanying a negative dam. Please bring 2 copies of your coggins test to leave with the superintendent.

The superintendent reserves the right to combine classes or split classes if numbers in lots warrant it. A horse may be entered

under only one breed. Riders can only show in	n one age group. All he			n. 4th	5th
Premiums				12.50	10.00
Saturday and Sunday Fair Horse Show is (12100	10100
Shows will start at 9:30 am both Saturday	and Sunday.		•		
Saturday, July 20th classes:					
Class 1 – Quarterhorse	5 - Draft horse, all bre	eeds	9 - Grade		
	6 – Ponies, 54" and ur	nder	10 – Minis		
	7 – Mules		11 – Riding cl		
	8 – Other - Any other	registered breed	together	(Lots 11-38)	
Lot 1 – Weanlings					
2 – Yearlings 3 – Mares, two and over					
4 - Geldings and Stallions, two years of	h				
(Junior Grand Champion and Re		en from first and	second place winner	s in Lots 1-4	.)
5 - Mares, three years and over	rr		F		/
(Grand Champion and Reserve Cha	ampion Mare chosen f	rom first and seco	ond place winner in	Lot 5 all bree	eds)
6 – Gelding, three years and over					
7 - Stallions, three years and over	1.12 0.112 1	C C 1		· • • •	
(Grand Champion and Reserve Champion Ge		en from first and	second place winner	in Lots 6 an	d 7 all breeds
 8 – Mare and Foal (Shown by breed of 9 – Produce of dam, not less than 2 offs 		e shown			
10 - Get of sire, not less than 2 offspring					
, i e	are performance clas		ds judged together	•	
Ū.					
11 – Lead Line (Child 7 years and under			tern Pleasure Junior		
12 – Walk-Trot Western Pleasure - Pee-V			ses 5 years old and u	inder)	
 13 – Western Pleasure – Junior rider 13- 14 – Western Pleasure – Senior riders 19 			l Class - Open ch Riding - Open		
15 – Walk-Trot Western Horsemanship			ish Pleasure - Open		
under			ish Equitation - Ope	n	
16 – Western Horsemanship Junior riders - 13-18 years 23 – Team in Harness					
17 – Western Horsemanship Senior ride	rs 19 and over	24 - Sing	le in Harness		
Sunday, July 21st classes (only for people k	eeping horses at the f	<u>fair):</u>			
25 – Barrels lead line rider 7 & under		32 – Pole We	eaving - Senior rider	19 and over	
26 – Key Hole lead line rider 7 & under			g Figure 8 -PeeWee		
27 - Key Hole - PeeWee rider 12 & und	er		g Figure 8 - junior ri		
28 – Key Hole - Junior rider 13-18 years			g Figure 8 - senior ri		ver
29 – Key Hole - Senior rider 19 & under			- PeeWee rider 12 &		
30 – Pole Weaving - PeeWee rider 12 &			- junior rider 13-18 j - senior rider 19 & d		
31 – Pole Weaving - Junior rider 13-18 y	ears	56 - Darreis	- semon nuer 19 & C	lvei	
D	IVISION	-DOC	S		
	Danette Jensen, Superi				
	izes: 1st – \$7.00; 2nd				
All dogs must have rabies, parvo and dis	· · · · · · · · · · · · · · · · · · ·	· · · · ·		over 4 mont	ns of age.

All dogs must have rabies, parvo and distemper shots and bring proof of shots to the show. Must be over 4 months of age. Once you have earned a blue ribbon, you must move up to the next level.

WEDNESDAY, JULY 17, 2019 - PLEASE REGISTER BEFORE EACH SHOW 4-H DOG SHOW - 9 A.M. 4-H & OPEN CLASS RALLY – 9:30 A.M.; OPEN CLASS DOG SHOW 11 AM OR AS SOON AS 4-H DOG SHOW FINISHES

Class 1 – Obedience

Lot 1 - Foundation Class - on leash - heel, figure 8, sit for exam in heel position, recall-no finish, Sit, Stay

- 2-Beginner/Youth3 - Beginner/Adult
- Beginner a youth or adult having previous obedience training or handling a dog with previous training. On leash heal, figure 8, stand for exam in heel position, recall with finish, down on command - 5 sec., Sit stay-20 ft. line, stops, turns, faces 10 sec., return around dog.
- 4 Graduate beginner won a blue ribbon in the beginner but not completed novice training. On leash heal, figure 8, stand for exam/end of leash, heel free (leash over shoulder), Recall off leash with finish, sit, stay-drop leash-T pattern, down stay-drop leash-T pattern.
- 5 Novice On leash heal and figure 8, exam off leash, heel free, recall off leash with finish, group long sit-drop leash-1 min., group long down-drop leash-3 min.
- Graduate Novice heel on leash, heel free & figure 8 off leash, moving drop on recall, dumbbell fetch-30 sec to have dog take dumbbell, recall over high jump, recall over broad jump, group long sit- drop leash-2 min out of sight, group long downdrop leash-3 min. out of sight.

FACE RISK HEAD ON

Schedule your complimentary coverage review today.

NORTH RISK PARTNERS®

INSURANCE SOLUTIONS FOR

BUSINESSES & INDIVIDUALS

Thief River Falls, MN • northriskpartners.com



ENTERTAINMENT BEFORE THE BIG SHOWS In The Grandstand

~~ Thursday, July 18 ~~ "Shell Shock"

6-7:30 P.M.

~~ Friday & Saturday, July 19-20 ~~ **PRE-PARTY**

"100 Proof"

5-6:30 P.M.

Page 10

PENNINGTON COUNTY FAIR

- 7-Pre-Open All exercises performed off leash, heel and figure 8, drop on recall, retrieve on flat, dumbbell recall over high jump, broad jump, group long sit-3 min. out of sight, group long down-5 min. out of sight.
- 8 Open all exercises performed off leash, heel and figure 8, drop on recall, retrieve on flat, and over high jump, broad jump, group long sit-3 min. out of sight, group long down-5 min out of sight.
- 9. Graduate Open - all exercises performed off leash, signal exercise, scent discrimination, go out, direted jumping, moving stand and exam. directed retrieve.
- Pre-Utility Signal exercise full distance, scent discrimination, directed retrieve, moving stand and exam, directed jumping-high jump & bar jump
- Utility Signal exercise-scent discrimination, directed retrieve, moving stand and exam, directed jumping-high jump & bar jump. May participate in this class with the same dog indefinitely.
- Veterans for dogs that are too old and/or unfit to jump. On leash heel & figure 8, stand for exam off leash, heel free, recall off leash, group long sit-drop leash-1 min., group long down-drop leash-3 min.
- Brace 2 dogs: heel & figure 8 on leash, stand for exam off leash, recall off leash, group long sit-drop leash-1 min, group long down-drop leash-3 min.
- 14 4-Dog Team working together in training their dogs to perform as a unit. Heel on leash & figure 8 on leash, stand for exam off leash, team uniformity, recall off leash-dogs will be called simultaneously, long sit off leash-drop leash-1min, long down off leash-drop leash-3 min.

Class 2 – Showmanship

- 15 Jr. Novice Showmanship 13 years and under 16 - Sr. Novice Showmanship - 14 years and older.
 - Novice Judged entirely on the member's ability to groom and show their dog by the breed standards of that dog. A crossbred dog should be shown and groomed by the breed standards it resembles. Conformation of the dog is not evaluated in showmanship.
- 17 Junior Open Showmanship 13 years and under 18 Sr. Open Showmanship 14 years and older
- Open for those who have previosuly won a blue ribbon in novice showmanship 19 - Adult Showmanship - Handler age 20+

Class 3 – Rally

Rally is a sport in which the dog and handler complete a course that has been designed by the rally judge. It combines the fast pace of Agility with the exercises of obedience. In Tri-Valley Bus Garage from 10 am - 2 pm.

20 – Rally - Foundation 21 – Rally - Novice a. Pre-Novice A

Lot 1-

2 –

5 -

6 –

7_

13 – Millet

Alfalfa

3 – Barley4 – Blue Grass

Alsike Clover

Birdsfoot trefoil

Buckwheat

8- Canary Grass

10 - Corn, Shelled

roots 12 – Flax

2 – Grass Hav

9- Canola

Bromus Grass

11 - Corn, 6 ears or 3 stalks with

b. Pre-Novice B 22 - Rally - Pre-Advance 23 – Rally - Advance

24 - Rally - Excellent 25 - Rally - Veterans

DIVISION J – ADULT AGRICULTURE **DIVISION JY – YOUTH AGRICULTURE** 16 and Under

Tom Scholin, 964-5268

Exhibits in west end of Huck Olson Arena. Enter Wednesday, July 17, 10 am to 5 pm. Call for questions about displaying/or preservation of exhibit.

SELECTION POINTERS SMALL GRAINS

UNIFORMITY - As nearly as possible, every kernel in the sample should correspond to every other kernel in size, shape and color. PURITY – A show sample should be absolutely free from (1) Seeds of other grains; (2) Weed Seeds; (3) Dirt, straw, sticks, chaff, etc. PLUMPNESS OF KERNEL – Indicated (1) Weight per bushel; (2) Yield; (3) Strength of breeding.

CLOVER

PLUMPNESS OF KERNEL - Indicates (1) Weight per in size and shape, meet favor with the judges. MIXTURE - No other seeds should be in the sample and all kinds of foreign matter (weeds, seeds, dirt, etc.) are objectionable. COLOR – Bright cheerful lustre is preferred to dull dead color.

POTATOES

- 1. Do not wash exhibits. Brushing with a soft brush will remove the soil and leave the skin in its natural condition.
- Select the exhibit at digging time if possible. Wrap each potato in paper as soon as selected, and store in a dry, dark, cool cellar. Select the tubers of the average size for the variety that are in uniform size. 3.
- 4 Select tubers of good type for the variety. Round blunt or block ends are characteristic of most varieties. Avoid pointed tubers, or irregular shapes.
- 5. Select only clean, bright specimens or those free from scab, black scurf, stems and rots, mechanical injury and sunburn. 6. Select full number as called for in the premium list, and correctly label the sample.

CLASS 1 – SEEDS

CLASS 2 - GRAINS (SHEAFS) Same Lots for Both Classes

Profit by your experience by seeing the show and getting the judge's reason for placing. All grain stems leaves stripped off. Seed samples need to be one quart.

Sheaf samples not less than three inches in diameter at the base of the sheaf. Grain samples from previous year's crop. Sheaf samples from present year's crop. 3 stalks make a corn, sunflower or soybean sheaf. 1st - \$4.00; 2nd - \$3.00; 3rd - \$2.00

- 14 Mustard
 - 15-Oats
 - 16 Pinto Beans
 - 17 Red Clover Seed
 - 18-Red Top
 - 19 Rye
 - 20 Soybeans 6 stalks with roots 21 - Sunflowers, oil - 3 stalks with roots
 - Sunflowers, confectionary 3 22
 - stalks with roots
 - 23 - Sweet Clover 24 – Peas, Field
 - 25 Timothy
 - 26 Wheat, Durum

CLASS 3 - HAY, SILAGE, OR HAYLAGE

Exhibit 3 inch slice of a hay bale or an equal amount of stalk or chopped hay. Use plastic containers. Exhibit one gallon of silage in a plastic container. Silage is about 65 percent moisture.

1st - \$4.00; 2nd - \$3.00; 3rd - \$2.00 3 – Mixed Hay Lot 1 - Legume Hay 5 - Grass Silage 4 – Legume Silage 6 – Corn Silage

7 - Havlage (about 50% moisture)

- Crop Art, Wheat Weaving, Corn

Husk, Seed Plaques, Cone Craft, etc.

27 - Wheat, Spring

28 - Winter Wheat

29 - Orchard Grass

30 - Crested Wheat

33 - Hairy Vetch Clover

- Crimson Clover

37 - Perennial Rye Grass

31 - Safflower

35-Sorghum

38 - Other

36 - Navy Bean

32 - Fescue

34

39

Lot 1 - Beets, table, 3

5 - Garlic, 3

2 – Carrots, long, 3

4 - Carrots, short, 3

6 - Horseradish, 3

Lot 1-Asparagus, 3 spears

6 – Broccoli, 1 head

11 – Celery, 3 stalks

14 - Corn, sweet, 3 ears

16 – Popcorn, 3 ears

19 - Cucumbers, pickling, 6

Lot 1 - Currants, white, 5 stems

2 – Currants, red, 5 stems

6 - Gooseberries, 1 pint

7 – Strawberries, 1 pint

8 - Chokecherries, 1 stem

3 - Currants, black, 5 stems

- Raspberries, black, 1 pint 5 – Raspberries, red, 1 pint

15 - Corn, sweet, 3 stalks

17 - Cucumbers, slicers, 3

13 - Citron, 3

18 - Cucumbers, ripe, 3

20 - Dill, 3 heads

4 -

7 - Cauliflower, 1 head

8 - Cabbage, early, 1 head

9 - Cabbage, late, 1 head

10 - Cabbage, purple, 1 head

12 – Chives, bunch, 1 inch dia.

3 - Carrots, half long, 3

7-Onions, yellow, 3 (not peeled)

2 – Beans, green pod, plate of 12

3 – Beans, yellow pod, plate of 12

4 – Beans, purple pod, plate of 12
5 – Beans, lima, plate of 12

8 – Onions, white, 3 (not peeled)

PENNINGTON COUNTY FAIR

17 - Radishes, round, 6

18-Radishes, long, 6

- Longest carrot

19 - Rutabagas, 3

20 – Salsify, 3

21 – Turnip, 3

22

Page 11

16 - Potatoes, other, 6 tubers







Register at the Lions booth Huck Olson Arena

1 Grand Champion For Each Class Mutton Bustin

24 - Best collection of fall apples of named sorts, not less than 3 varieties, 3 each 25 - Best collection of named summer apples, not less than 5 varieties, 3 each





Fri. and Sat. At The Bullride (Maximum weight 60 lbs.) **Enter by Calling** Thief River Radio - 681-1230

- 1st \$3.00; 2nd \$2.00; 3rd \$1.00 9-Best collection of grapes (3 varieties) 10 - Grapes (1 cluster) 11 - Best collection wild fruit at least 3 19 – Cherry, 5 20 – Black Walnuts, 10 kinds 12 – Best plate of early apples, 3 Pincherries, 12 21 -
 - 13 Best plate of late apples, 3
 - 14 Best collection named crabs, 10

CLASS 4 – GARDEN ROOT CROPS 1st - \$3.00; 2nd - \$2.00; 3rd - \$1.00 9-Onions, pickling, 6 (not peeled)

10 - Onions, green bunching, 6 (not

11 – Onions, purple, 3 (not peeled)

14 – Potatoes, white, 6 tubers 15 – Potatoes, yellow flesh, 6 tubers

CLASS 5 – OTHER GARDEN CROPS 1st - \$3.00; 2nd - \$2.00; 3rd - \$1.00

13 - Potatoes, red, 6 tubers

peeled)

12 - Parsnips, 3

21 - Eggplant, 1 head

22 - Endive, 1 head23 - Kale, 1 leaf

24 - Kohlrabi, 3 a. White

b. Purple

25 – Lettuce, leaf, 6

26 - Lettuce, head, 1

27 - Muskmelon, 1

28 – Parsley, 3

32 - Peppers, 3

a. Sweet Bell

e. Decorative

c. Jalapeno

b. Sweet, other

d. Other Hot Peppers

c. Large variety

29 – Peas, early, plate of 12, pod

30 – Peas, main crop, pod, plate of 12

31 – Edible podded peas, plate of 12


CLASS 6 – FRUITS

- 15 Best plate of plums, 10

33 – Pumpkin, 1

(ribbon placings only)

- 34 Rhubarb, 6, without leaves
- 35 Spinach, 6
- 36 Squash, summer, 1 37 Squash, winter, 1
- 38 Swiss Chard, 3 stalks
- 39 Tomatoes, ripe, 3
- 40 Tomatoes, green, 3
- 41 Cherry Tomatoes, 12
- 42 Watermelon, 1
- 43 Zucchini, 1
- 44 Best collection of garden products
- 45 Best collection of herbs
- Best collection of squash
- 47 Best freak or novelty vegetable
- Scarecrow for the garden 4-6 ft
- 49 Vegetable Sculpture
 - a. Youth 13 and under b. youth 14-18 c. adult
- 16 Best plate of ground cherries, 20
- 17 Raspberry, wild, 1 pint
- 18 Buffalo Berry, 1 pint



2019 PENNINGTON COUNTY FAIR COLORING CONTEST

Age:

Age groups: 3-4-5 yr olds • 6-7-8 yr olds • 9-10-11 yr olds Please bring your completed coloring page to the Front Table in the Huck Olson Arena. Prizes awarded,

Name: Address:

Phone:

b. Medium (under 3")

(2 sprays - leave foliage on stems)

c. Miniature (Fantasy, Million

42 – Petunia

a. Single

b. Double

a. Annual

a. Single

45 - Roses

b. Double

b. Perennial

44 – Poppies (2 blooms)

e. Collection

47 - Scabiosa (2 blooms)

50 - Sunflower (2 stems)

a. Giant (1 spike)

Strawflowers (2 blooms)

Sweet Peas (2 stems)

Verbena (2 stems)

54 - Veronica - (1 stem)

under)

57 - Dried Specimen

around a dowel)

a. Varigated

17 - Foliage plant, green

(outdoor)

of plants

28 - Calla Lily

29 - Fairy Garden

18 - Topiary

21

26

6 – Basket of flowers

9 – Dried arrangement

7 - Centerpiece for dining table

8 - Centerpiece with accessories

10 - "Kick Up Your Boots, Explore Your Roots"

b. Varicolored

19 – Hanging bag
20 – Hanging basket (outdoor), single flower variety

Herb container garden 23 – Terrariums (18" and under)

24 - Dish Garden (18" and under)

25 - Indoor Planter Combination

Living rooted exhibit

27 – Outdoor Planters (container)

combination of plants

30 - Any Other Plants not specified

Hanging basket, mixed flowers

not a terrarium or dish garden

c. Cactus (2 blooms)

d. Others (2 blooms)

59 – Cut Flowers Not Specified a. Annual (1 stem)

b. Perennial (1 stem)

55 – Violas (2 stems)

56 - Zinnias

Sweet William (1 stem)

46 – Salvia (2 stems)

48 -Snapdragon

49 _

51 -

52

53 -

58-

a. Hybrid tea (1 bloom)

b. Floribunda (1 cluster)

c. Shrub Rose (1 spray)

d. Grandflora (1 stem)

(3 different varieties)

f. Miniature Rose (1 spray)

b. Any Other Variety (2 spikes)

a. Giant (1 bloom, 4" and over)

Clematis (show about 1 foot spiraled

b. Pompon (2 blooms, 2" and

Bells, Etc.)

DIVISION K – FLOWER DEPARTMENT

Pennington County Master Gardeners, Superintendent Contact People: Linda Helgeland 681-7633 or Kim Swanson 218-416-0385 Entries Taken From 10 A.M. to 5 P.M. Wednesday, July 17 Exhibitors please have itemized list of entries prior to entering. All exhibits

must be grown by the exhibiter. Grand Champion awarded in each class. No reserve champions awarded. Exhibits in west end of Huck Olson Arena.

DIVISION L – YOUTH FLOWER DEPT. Youth – Ages 16 and Under

FLOWER DEPARTMENT BUILES

- 1. All flowers MUST be grown by exhibitors or collected in the wild.
- 2. An exhibitor may enter only one exhibit in any lot (unless they have each
- entry identified by variety name in adult division only). Exhibitors are required to show the exact number of specimens called for in the premium list.
- 4. Furnish your own containers and water.
- 5. No filler should be used other than in arrangement.
- 6. For best display, condition all flowers.
- Cut early in the morning or very late afternoon a.
- Use a sharp knife, cut at a slant. b.
- Place immediately in slightly warm water.
- Remove all foliage below water line. d.
- Let flowers stand in a cool place out of a draft. e.
- Stems with sticky sap should be singed on cut side and sealed by f. placing lower end of stem in boiling water for one to two
- minutes.
- Woody stems should be crushed to increase water intake.
- h. Lilies shown as cut flowers should have pollen left on. In an arangement lily pollen sacs may be removed.
- For more exhibiting tips see the Exhibiting and Judging Handbook published by the Minnesota Historical Society or
- http://www.northerngardener.org/classes/judges 7. Try and put variety name on exhibit.
- 8. Dish gardens are similar to planters, except they create a miniature landscape, tell a story or set a mood, includes trough gardens.

SPECIAL AWARDS - ADULT

SWEEPSTAKES AWARD				
1 Point each entry	3	Points		
each blue ribbon				
2 Points each red ribbon	5	Points		
each grand champion ribbon				

A \$10.00 gift certificate for exhibitor with the most points from MOC-CASIN GARDEN CLUB

ARTISTIC ARRANGEMENT AWARD — \$10.00 gift certificate from PENNINGTON CO. MASTER GARDENERS



- Lot 1 Achillea (2 stems) a. Yellow
 - b. Pearl
 - c. Other
- 2 Asters (2 blooms) 3 – Baby's Breath (1 stem)
 - a. Annual b. Perennial
- 4 Bachelor Buttons (2 stems)
 - a. Annual
 - b. Perennial
- 5 Calendula (3 blooms) 6 - Campanula (2 stems)
- a. Single
- b. Double
- 7 Carnation (2 stems)
- 8 -Chrysanthemums (2 stems)
- 9 Cleome (Spider Plant) (1 stem)
- 10 Columbine (2 stems) 11 Coreopsis (2 blooms)
- 12 Cosmos (2 blooms) a. Yellow/Orange
 - h Pink
 - c. Red
 - d. Other
- 13 Daisies (2 blooms)
 - a. Shasta Single
 - b. Shasta double
 - c. Small
 - d. Gloriosa (Rudbeckia), single
 - e. Gloriosa (Rudbeckia), double
- 14 Dahlia
 - a. Ball (2 blooms)
 - b. Cactus (1 bloom)
 - c. Dwarf (2 blooms)
 - d. Giant (1 bloom)(over 6 inches) e. Any Other
- 15 Delphinum (1 spike)
 - a. Tall
 - b. Miniature
- 16 Dianthus (Pinks)
 - a. Single (2 stems) b. Double (2 stems)
- 17 Echinacea (Coneflower) (2 blooms)
- 18 Echinops (Globe Thistle) (1 stem)
- 19 Feverfew (2 stems)
- 20 Forget-Me-Not (2 stems)
- Lot 1 African Violet

 - a. single b. double
 - 2 Begonia
 - a. Fiberous
 - 1. Bedding Plant (wax)
 - 2. Angel or Dragon Wings 3. Other
 - b. Rex Hybrids
 - c. Tuberous
 - 1. Upright
 - 2. Trailing
 - d. Other
 - Cactus
 - a. Large (over 6" pot) b. Small (6" pot and under)
 - 4 Coleus
 - 5-Ferns
 - a. Asparagus
 - b. Boston
 - c. Fluffy Ruffles
 - d. Other 6-Fuchsia (1 plant)
- **CLASS 3 ARTISTIC ARRANGEMENTS ADULT – DIVISION K**
 - Accessories your choice unless otherwise specified 1st - \$2.00; 2nd - \$1.50; 3rd - \$1.00
- Lot 1 Miniature (not over 3" in height or width) 2 – Small (not over 5" in height or width)
 - 3 Buffet
 - 4 Special Occasions (specify on entry)
 - 5 Corsages

c. Miniature (1 spike) 24 – Heleopsis (golden glow) (1 stem) 43 - Phlox (1 stem)25 - Hemerocallis (Day Lily, 1 scape)

SPECIAL AWARDS - YOUTH

Each exhibitor will receive a participation ribbon from the PENNINGTON CO. FAIR BOARD ASSOCIATION. Grand Champion youth in each class will receive \$5.00 from the Pennington County Master Gardeners.

CLASS 1 – CUT FLOWERS

1st - \$1.50; 2nd - \$1.00; 3rd - \$.50

b. Collection (3 different color or

21 – Foxglove (Digitalis) (1 spike)

22 - Gaillardia (2 blooms)

a. One Spike

varieties of spikes)

26 - Hollyhocks (1 stalk)

a. Solid color

b. Variegated

b. Variegated

a. Solid color

b. Variegated

a. Solid color

b. Variegated

31 – Hydrangea (1 stem)

32 – Larkspur (2 spikes)

35 - Liqularia - (1 stem)

a. Outward Facing

b. Upward Facing

a. Large (over 3")

39 – Nasturtium (2 blooms)

41 - Pansies (3 blooms)

7 – Geranium (1 plant)

8 – Oxalis (Shamrock)

c. Sun Patians

d. New Guinea Impatiens

a. Single b. Double

c. Other

a. Single b. Double

e. Other

a. Swedish

b. English

Other

13 – Pothos (Devil's Ivy)

15 – Hanging Plants (indoor)

b. Hanging foliage

a. Hanging flowering

12 - Philodendron

16 - Foliage plant

14 - Bonsai

11 - Ivy

9 – Succulent

10 - Impatiens

40 – Osteopernum (2 blooms)

a. Large (3" and over)

b. Medium (Over 1-1/2" to 3")

CLASS 2 – POTTED PLANTS

1st - \$2.00; 2nd - \$1.50; 3rd - \$1.00 Pots are measured at the top

c. Small (1-1/2" and under)

38 - Monarda (Bee Balm) (2 stems)

c. Downward Facing

33 - Lavatera (1 stem)

34 – Liatris (1 stalk)

36 – Lilies (1 stalk)

d. Other 37 - Marigold (2 blooms)

27 - Hosta - small, under 2" across,

28 – Hosta - medium, 2"-5", 3 leaves a. Solid color

29 - Hosta - large, over 5", 2 leaves

30 - Hosta - giant, over 8", 1 leaf

a. Single

b. Double

3 leaves

- a. Yellow b. Orange
- c. Other

23 – Gladioli

Page 13

DOG

0

NO DOGS ALLOWED

on fairgrounds

premises during the

except service dogs

and dog shows.

This will be enforced.

NO WATER BALLOONS or other

WATER TOYS in the barns to

prevent upsetting the animals.

Good Luck To All Exhibitors!

Highway 59 West, Thief River Falls, MN 56701

681-2850

For All Your Farm

SUPPLIES

Hope You Enjoyed The Fair!

Red Lake Watershed

1000 Pennington Ave. S. • Thief River Falls • (218) 681-5800

www.jimdagginsurance.com

Providing All Lines Of Personal And Business Insurance

QUALITY INN

& SUNDANCE DINING

The Area's Only Full-Service Facility

1060 State Hwy. 32 S., Thief River Fall

★ Full Bar

KEN NELSON

INSURANCE AGENCY

Warren

(218) 745-5313

★ Dinner Menu

JALI

INN

JIM DAGG

INSURANCE

AGENCY, INC.

★ Indoor Pool and Spa

★ HBO and Cable TV

★ High Speed Internet

Up To 350 People

★ Banquet and Meeting Facilities for

LOCAL 681-7555

Thief River Falls

(218) 681-2900

fair by fairgoers.

CLASS 4– ARTISTIC ARRANGEMENT ~ YOUTH – DIVISION L

1st - \$2.00; 2nd - \$1.50; 3rd - \$1.00 Accessories permitted

Lot 1 - Floral Arrangement

2 - Dried Arrangement 3 - Arrangement In Or With A Toy CLASS 5 – ONE VEGETABLE / ONE COMMUNITY 1st - \$2.00, 2nd - \$1.50, 3rd - \$1.00

Lot 1 - Potted plant

2019

- a. Potted squash plant
- b. Mixed planter- container of at least one squash plant a combination of any of the following: flowers, foliage plant and/or vegetables.
- Lot 2 Squash specimen exibit one
 - a. Buttercup squash
 - b. Butternut squash
 - c. Acorn squash
 - d. Spaghetti squash
 - e. Delicate/Dumpling squash
 - f. Other Winter squash
 - g. Patty Pan / Scallop squash
 - h. Crookneck/Straightneck squash
 - i. Zucchini squash
 - j. Other summer sqush

- Lot 5 Craft project with a squash theme
 - Lot 6 Vegetable sculpture using a squash and anything else.

Lot 3 - (for youth only) Biggest squash

May purchase a squash for this.

Lot 4 – (for youth only) Most unique shaped squash

- Lot 7 Squash culinary (same rules as culinary dept)
 - a. Breads
 - b. Cookies (3 of each)
 - c. Bars (3 of each)
 - d. Cake (1/3 cut of cake or 3 cupcakes)
 - e. Pie (4 or 4-1/2" pie)
 - f. Other ex. candy, marmalade, etc
- Lot 8 Floral design using at least one squash and any other plant material. May purchase squash and/or other vegetables for this. Floral material must be grown or collected in nature by the exhibitor.

HOME AND FAMILY DEPARTI

Overall Superintendent - Arlette Defreece, 681-3859; Asst. Superintendent - Sherry Sorenson, 681-2243, Arlene Thune, 681-1740 RULES

- 1. All articles must be exhibited by maker must never have received a premium and completed within 2 years preceding the fair. 2. No person can enter more than one article under same lot number in any case except as collection or display. Entries cannot be
- made in the same lot by more than one member of a family.
- The judge is instructed not to award premiums unless the articles are deemed for real merit, not to be borrowed or purchased. Entries in this department are limited to residents of northwestern Minnesota.
- 5. Every precaution will be taken to protect the exhibits. The management will not be responsible for any loss or damage that may occur
- 6. Entry Day Wednesday, July 17. Exhibits will be taken from 10 A.M. to 5 P.M. No entries will be admitted after 6 P.M.
- Judging Day Thursday, July 18. Exhibits will be judged starting at 10 A.M.

a. Plain

b. Bran

d. Jelly

f. Spice

c. Cornmeal

e. Oatmeal

Cheese

Blueberry

j. Dry Cereal

k. Rhubarb

l. Zucchini

n. Rice

o. Other

(3)

e.

f. Prune

m. Whole Wheat

12 - Baking Powder Biscuits

13 - Nut or Fruit Bread (Not

Made With Yeast)

a. Banana

c. Pumpkin

d. Poppyseed

Apricot h. Rhubarb

Zucchini

14 – Quick Bread (from a mix)

a. Nut or Fruit Bread

Other

b. Date

Cranberry

b. Date

h. English

i.

Closing Day - Sunday, July 21. Exhibits must be picked up from 5 P.M. to 7 P.M. Exhibits left after this time will be taken to 8. the Fair Board office and disposed of the following day. Checks not picked up will be mailed the following day. The Fair Board will not be responsible for exhibits left after this time.

DIVISION M – ADULT CULINARY Adult Includes Anyone 14 Years And Older

Sherry Sorenson, Superintendent, 681-2243 or 686-9757

DIVISION N – CHILDREN'S CULINARY

Children Includes Anyone 13 Years And Younger Sherry Sorenson, Superintendent, 681-2243

Use Same Lot #'s For Both Divisions M And N

"BUTTER CAKES" must definitely be made with butter. Breads, pies, and cakes can be exhibited in smaller sizes than the customary size. All products must be made from a home recipe unless specified, as a MIX under lot number. Products from frozen dough will be accepted in frozen lot only. Canned and preserved foods may be opened for judging. Jars must be labeled to show method used (boiling hot water bath or pressure canner) and length of time for processing the product. No blue jars. Do not open canned fruit. Prizes: 1st - \$2.00; 2nd - \$1.50; 3rd - \$1.00

CLASS 1 – BREADS

If regular size loaves are displayed, one-half may be taken home after judging. If not picked up, it will be disposed of. To avoid

c. Poppyseed

d. Cranberry

unnecessary waste, mini-loaves may be displayed. Lot 1 – White Bread 11 - Muffins(3)

- Whole Wheat Bread
- Graham Bread 3
- Rye Bread 4
- Oatmeal Bread
- 6 Cornmeal Bread
- Cracked Wheat
- 8 Rolls (3)
- a. Cloverleaf, white
- Butterhorn, white b.
- c. Dinner, white
- Parkerhouse, white d.
- Dark Cloverleaf e.
- Dark Butterhorn
- Dark Dinner g.
- ĥ. Dark Parkerhouse
- Graham
- Crescent/Butterhorns
- k. Other
- 9 Rolls: Frosted (3)
 - a. Cinnamon

 - b. Orange
 - Lemon
 - d. Twists
 - Caramel
 - f. Tea Ring
- g. Other
- 10 Buns(3)a. White
 - b. Whole Wheat
 - c. Rve
 - d. Graham
 - e. Other

- e. Cornmeal f.
 - **Biscuits** g. Lemon
 - h. Other
 - 15 Muffins (from a mix)

(from frozen bread dough)

Baking Powder

White

Dark

19-Rolls, Frosted (3) (from

frozen bread dough)

a. Cinnamon

Caramel

20 - Bread Machine Bread

(made with your own

Whole Wheat

b. Orange

c. Lemon

d. Twists

f. Other

White

Graham

Oatmeal

Other 21 - Bread Machine Bread

(from a mix)

White

c. Graham d. Rye

– Doughnuts (3)

c. Blueberry

a. Raised, Made from

b. Plain, Made without

e. Other

Yeast

Yeast

22

b. Whole Wheat

recipe)

d. Rye

a.

b.

c.

e.

e.

k. Other

i

- a. Plain
- b. Bran
- c. Cornmeal
- d. Chocolate Chip
- e. Blueberry
- f. Banana g. Other

16 - Loaf Bread

a. White

b. Dark

b. Dark

17 - Buns (3) (from frozen

18 - Rolls (3) (from frozen

bread dough) a. Cloverleaf (White)

b. Cloverleaf (Dark)

c. Butterhorn (White)

d. Butterhorn (Dark)

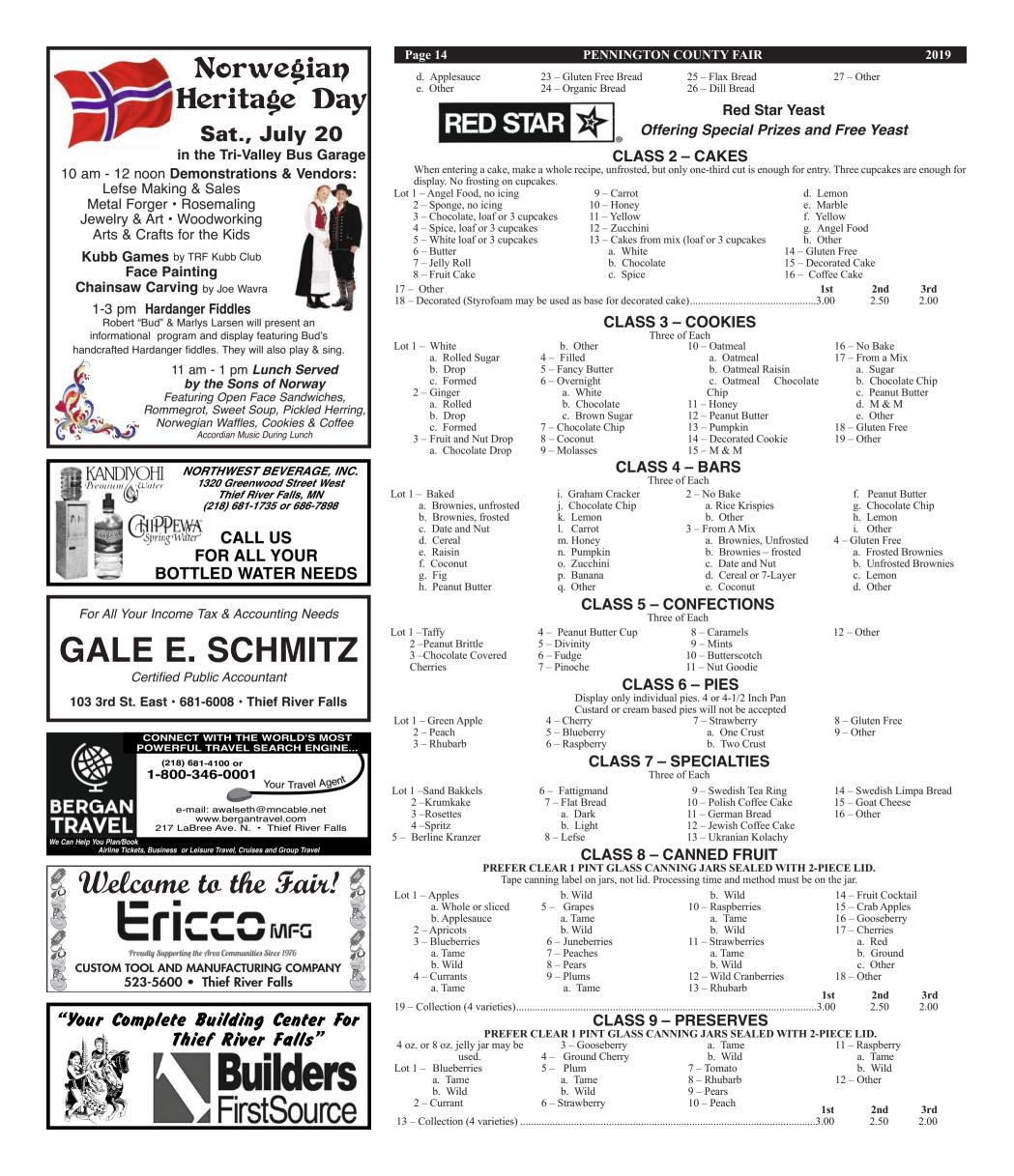
g. Parkerhouse (White)

h. Parkerhouse (Dark)

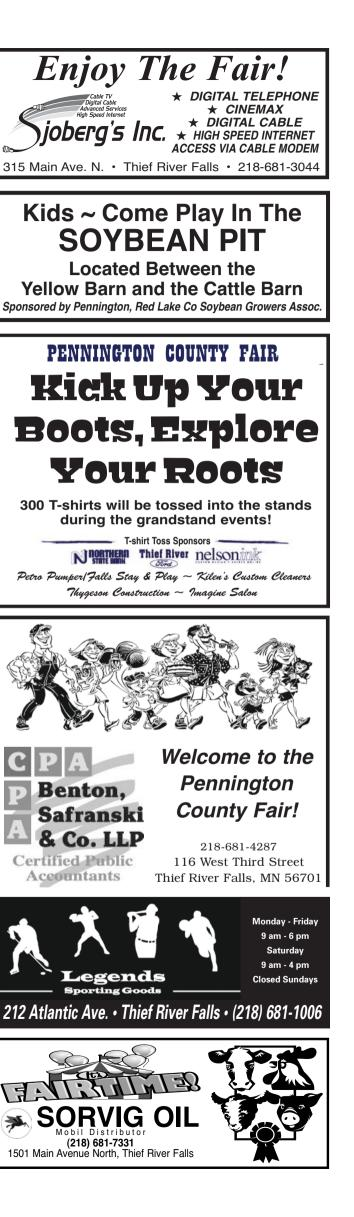
e. Dinner (White)

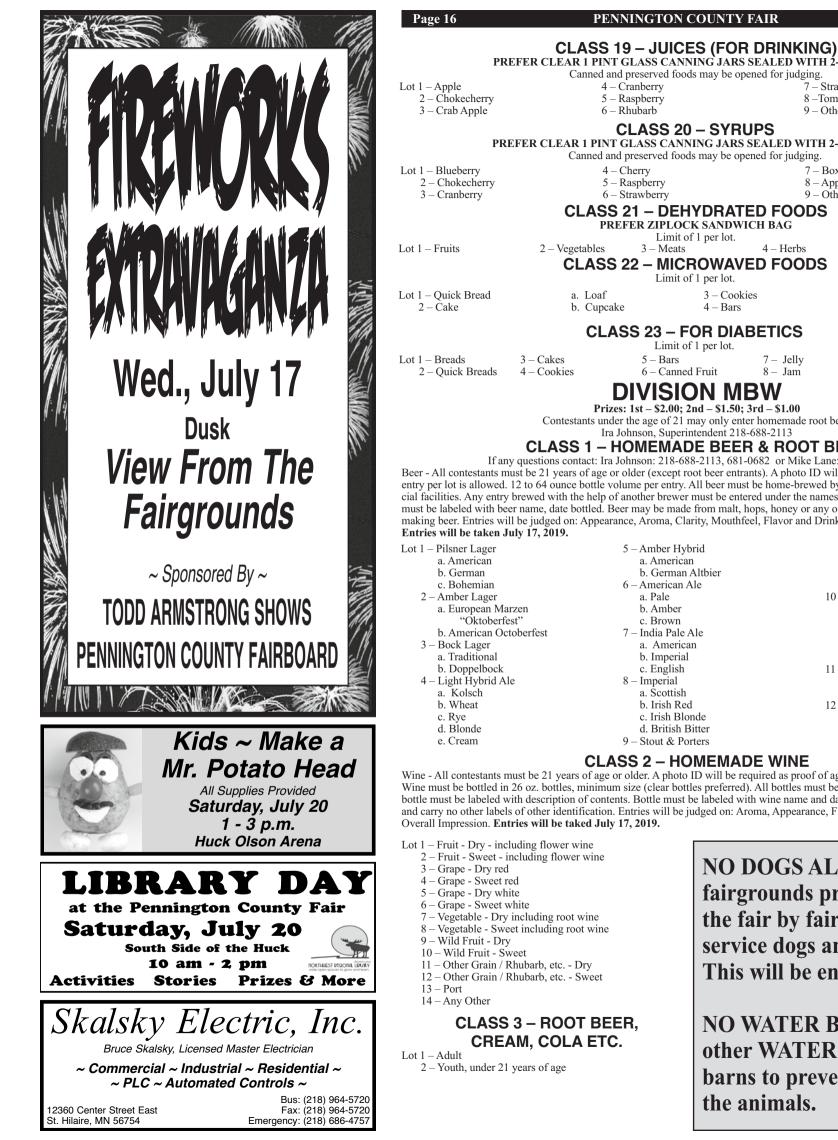
f. Dinner (Dark)

bread dough) a. White



2019	PENNI	NGTON COUN	ΓY FAIR			Page 15
PRF	FER CLEAR 1 PINT GL		RS SEALED WITH	I 2-PIECE	LID.	
Lot 1 – Apricot 2 – Carrot	4 oz 3 – Grape 4 – Peach	z. or 8 oz. jelly jar ma 5 – O 6 – R		7 –	Other	
8 – Collection (4 varieti	es)			1st 3.00	2nd 2.50	3rd 2.00
PRI	EFER CLEAR 1 PINT GI	LASS 11 – JE LASS CANNING JA z. or 8 oz. jelly jar ma	ARS SEALED WITH	H 2-PIECE	LID.	
Lot 1 – Apple 2 – Chokecherry 3 – Cranberry 4 – Grape a. Tame b. Wild 5 – Currant	 6 – Blueberry a. Tame b. Wild 7 – Raspberry a. Tame b. Wild 8 – Strawberry 	b 9 - F 10 - F 2	a. Tame 5. Wild	13 14 15 16 17	Crab Apple Cherry Gooseberry Strawberry Jalapeno Appricot Other	
19 – Collection (4 va	arieties)			1st 3.00	2nd 2.50	3rd 2.00
, , , , , , , , , , , , , , , , , , ,		CLASS 12 – J				
PRE	EFER CLEAR 1 PINT GI		RS SEALED WITH	I 2-PIECE	LID.	
Lot 1 – Raspberry a. Tame b. Wild 2 – Strawberry a. Tame b. Wild 3 – Apple Butter	4 – Plum- a. Tame b. Wild	9 - I 10 - 0 11 - 0 12 - I	each Ground Cherry Gooseberry Blueberry a. Tame 5. Wild	15 - 16 -	Refrigerator Strawberry- Triple Berry Other	Rhubarb
	ieties)			1st	2nd 2.50	3rd 2.00
× ·	CL	.ASS 13 - PIC	CKLES			2.00
PRE Lot 1 –Bean 2 – Beet 3 – Carrot 4 – Crab Apples 5 – Cucumbers a. Ripe	EFER CLEAR 1 PINT GL b. Sliced c. Sweet d. Dill e. Bread and I f. Sandwich 6 – Green Tomat	$ \begin{array}{r} 7 - 1 \\ 8 - 0 \\ 9 - 1 \\ Butter \\ 10 - 1 \end{array} $	Mixed Mustard Onion Peach Pear	13 - 14 - 15 -	LID. Tumeric Refrigerator Peppers Other	r
17 – Collection (4 var	ieties)			1st	2nd 2.50	3rd 2.00
PRE Lot 1 – Apple 2 – Beet 3 – Chow Chow	CFER CLEAR 1 PINT GL 4 – Corn 5 – Cranberry 6 – Cucumber	7 – Green Tomato 8 – Picalilli	RS SEALED WITH	i	13 - Other	
14 - Collection (4 varieti	es)				2nd 2.50	3rd 2.00
,	EFER CLEAR 1 PINT GI Tape canning label on jars,	LASS CANNING JA not lid. Processing tir	ne and method must	I 2-PIECE be on the ja	r.	
Lot 1 – Asparagus 2 – Green Beans a. Cut b. Whole 3 – Yellow Beans a. Cut b. Whole 4 – Beets	a. Cut b. Whole 5 – Carrots a. Diced b. Sliced c. Whole 6 – Corn a. Creamed	7 - C 8 - C 1	 b. Cut c. Baby corn Green Peppers Greens a. Beet b. Spinach c. Swiss Chard Mixed Vegetables 	11 - 12 - 13 - 14 -	Peas Pumpkin Sauerkraut Squash Tomatoes a. Green b. Yellow c. Ripe	2 rd
15 – Other 16 – Collection (4 varieti	es)			1st 3.00	2nd 2.50	3rd 2.00
PRF	CLASS CFER CLEAR 1 PINT GI	5 16 – CANNI Lass canning ja		I 2-PIECE	LID.	
	Tape canning label on jars, 4 – Pork 5 – Mince Meat 6 – Turkey	not lid. Processing tir 7 – 7 a				
8 – Other 0 Collection (4 variatio	s)			1st	2nd	3rd
×.	CLAS	SS 17 – QUIC	K MEALS		2.50	2.00
PRE Lot 1 – Soups	EFER CLEAR 1 PINT GI e. Pea	LASS CANNING JA 2 – St		I 2-PIECE	LID. e. Venison	
a. Bean b. Beef c. Chicken d. Chili	f. Turkey g. Vegetable h. Venison i. Other	a b c	. Beef D. Chicken D. Turkey I. Moose		f. Other Meat Balls Other	
		18 – MISCEI				
PRI Lot 1 – Tomato Sauces a. Spaghetti Sau b. Tomato Sauce c. Chili Sauce d. Hot Sauce		Sauce g 2 - H 3 - So 4 - H	ARS SEALED WITH 5. Other Tomato Sauce oney (Pint) oap (Homemade) orseradish hutney	e 6-1	LID. Eggs a. Dark b. White Other	





EFER CLEAR 1 PINT				-PIECE LID.	
	nd preserved foods 1 - Cranberry	may be opene		awberry	
	- Cranberry - Raspberry		7 – Str 8 –Ton	5	
	- Rhubarb		9 – Otl		
	CLASS 20 -	- SYRUP	S		
EFER CLEAR 1 PINT				-PIECE LID.	
	nd preserved foods r - Cherry	nay be opened		x Elder	
	- Raspberry			ple - Cinnamon	
	- Strawberry		9 – Ot	her	
	5 21 – DEHY EFER ZIPLOCK Limit of 1	SANDWICH			
2-Vegetables	3 - Meats		4 – Herbs	5 – Other	
CLASS	6 22 – MICRO		FOODS		
	Limit of 1	-			
a. Loaf b. Cupca		3 – Cookies 4 – Bars		5 – Candies 6 – Other	
-				0 - Outer	
	ASS 23 – FO Limit of 1	per lot.			
3 – Cakes 4 – Cookies	5 – Bars 6 – Canned F		7 – Jelly 8 – Jam	9 – Other	
	DIVISIO				
	es: 1st – \$2.00; 2nd ler the age of 21 may			eer	
Ira	Johnson, Superinte	ndent 218-68	8-2113		
CLASS 1 – I					
y questions contact: Ira					\1 ₁₇ 1
				ll be shown as proof of age. C y an amateur and in non-com	
brewed with the help o	of another brewer mu	ust be entered	under the name	s of all brewers who helped. E	Bottle
				other product commonly used kability or Overall Impression	
uly 17, 2017.	5 – Amber Hybrid	4		a. Oatmeal	
	a. American			b. Dry	
	b. German Ala			c. Sweet	
	6 – American Ale a. Pale		10	d. Milk) – Specialty Beer/Other	
rzen	b. Amber			a. Smoked	
est" toberfest	c. Brown 7 – India Pale Ale			b. Steam c. Barley Wine	
100611651	a. American	5		d. Gluten Free	
	b. Imperial			e. Other	
e	c. English 8 – Imperial		11	– Mead a. Sweet	
	a. Scottish			b. Dry	
	b. Irish Red		12	2 – Hard Apple Cider	
	c. Irish Blond d. British Bitte				
	9 – Stout & Porte				
	SS 2 – HON		WINF		
				ge. Only 1 entry per lot is allo	owed.
26 oz. bottles, minimu	m size (clear bottles	preferred). A	ll bottles must b	e securely corked or capped. I	Each
				ate bottled. Bottles must be cl Flavor, Body, Drinkability and	
tries will be taked July		geu on. mon	a, Appearance, 1	14V01, DOUY, DIHIKaohity and	
luding flower wine					
ncluding flower wine					
		NO DO	OGS AL	LOWED on	
ed					-
ite vhite		langi	Junus h	remises during	5
including root wine		the fai	r hv fai	rgoers, except	
et including root wine		1110 101	I Wy IMAA	Such by cheepe	

n ing ept service dogs and dog shows. This will be enforced.

2019

NO WATER BALLOONS or other WATER TOYS in the barns to prevent upsetting the animals.

DIVISION O – NEEDLEWORK

Prizes: 1st - \$2.50; 2nd - \$2.00; 3rd - \$1.50

Enter between 10 a.m. and 5 p.m. Wednesday, July 17. All entries must be mounted, framed, finished and clean. All pictures must be ready to hang. All entries must be the work of the exhibitor and completed within 2 years preceding the Fair. Pick up entries Sunday between 5 and 7 p.m.

CLASS 1 – EMBROIDERY

Lot 1 – Pillow Cases (2)

- 2 Bedspread 3 – Scarf or Runner
- 4 Dinner Cloth
- 5 Luncheon Cloth

2 - Scarf or Runner

2 - Scarf or Runner

5 – Picture, Framed

4 – Wall Hanging, Framed

b. Over 25 Sq. In.

a. Mini – Under 25 Sq. In.

- 6 Doily
- 7 Towels(2)

Lot 1 – Centerpiece

Lot 1 - Centerpiece

3 – Tablecloth

14 – Purses **CLASS 2 – HARDANGER**

8 - Placemats(2)

10 - Brazilian Embroidery

13 - Embroidered Clothing

11 – Picture (Framed)

12 - Wall Hanging

9 - Cut Work

18 - Crewel 19-Aprons 20 – Huck 21 - Other

15 - Drawn Thread

17 - Russian Punch

7 - Other

6 - Bell Pull/Wall Hanging

16 - Smocking

- 5 Tablecloth
- 3 Bell Pull 6 - Doily

CLASS 3 – COUNTED CROSS-STITCH

c. Samplers d. Words and Sayings e. Original f. Still Life g. Landscape h Animals

i Birds

7 - Dish Towels(2)

a. Sweater, Plain

b. Sweater, Fancy

c. Sweater, Sleeveless

8 - Placemats(2)

10 - Wall Hanging

6 - Doily

9 – Picture

3 – Tablecloths

4 - Runner

7 - Purse8 - Placemats(2)9 - Set of Pictures 10 - Bibs11 - Other

11 – Purse

13 - Other

6 – Other

12 - Crib Quilts

5 - Wall Hanging

j. Flowers

CLASS 4 – CROSS-STITCH (Stamped or on Gingham)

CLASS 5 – HAND APPLIQUE

CLASS 6 – MACHINE WORK

- Lot 1 Pillow Cases (2)
 - 2 Bedspread
 - 3 Scarf or Runner
 - 4 Dinner Cloth
 - 5 Luncheon Cloth
- Lot 1 Sweatshirts 2 -Shirts

3

4

etc.

- Lot 1 Machine Embroidery 2 – Machine Applique 3 – Machine Knitting
- Lot 1 Sweater, Adult, Bulky 2 - Sweater, Adult, Fancy
 - Sweater, Adult, Plain 9 – Hat or Cap - Sweater, Child 10 – Mittens 5 - Infant Wear, Set
 - 6- Shawl, Cape, Stole, Mittens, Scarf

10-Purse

11-Slippers

12-Edgings

13 - Dresser Set

14 - Dresser Scarf

15 - Placemats(2)

a. Över 12"

17 - Doily - Thread

b. Under 12"

a. Over 12"

b. Under 12"

2 - Framed Pieces

16 – Doily - Yarn

- Lot 1- Sweater, Adult 2 -Sweater, Child 3 -Infant Wear, Set 4 - Shawl, Cape, Poncho, etc 5-Afghan Granny 6 – Afghan – Sqs. Pc. 7-Bedspread 8-Tablecloth 9-Hat, Cap, Scarf or
 - Mittens
- Lot 1 Edging
- Lot 1 Petit Point
- 2 Bell Pull/Wall Hanging 3 – Picture

7-Afghan 8 - Bedspread 11 – Slippers, Adult or Child 12 – Coordinate Set of Cap,

CLASS 8 – CROCHETING

13 - Socks

14 - Knit Lace

15 – Baby Afghan

16 – Child's Outfit

- 18 Outfit for Adult or Child (Coat, Dress, Suit) 19 - Coordinated Set of Cap, Scarf, Mittens 20 - Baby Afghan 21 – Toys 22 – Doll Clothes
 - 23 Potholder 24 - Sun Catcher 25 - Collars
- 28 Fillet Crochet 29 - Crocheted Dressed Dolls 30 – Lap Robe 31 - Rug32 - Dish Cloth
 - 33 Other

CLASS 9 – TATTING 3 - Ornaments

26 - Vest

4 - Other

CLASS 10 – NEEDLEPOINT

4 - Long Stitch (Not Barbello) 5 - Tote or Purse 6 - Upholstered Article

- 7 On Plastic 8 - Other
- FREE SHUTTLE ON THE FAIRGROUNDS

Catch a Ride from Parking Lots to Buildings and Carnival




Wednesday and Thursday – 4-11 P.M. Friday, Saturday – 1 P.M. - 12 Midnight Sunday – 1 P.M. - 11 P.M.

BUS STOPS INCLUDE:

Floyd B. Olson Park · Heritage Center · Wal-Mart Tractor Supply • Hugo's • Front Door of the Arena





Page 17

- 20 Home Spun Article 21 - Potholder 22 - Scarf23 – Lap Robe 24 – Dish Cloth 25 - Felting
 - 26 Other

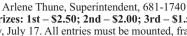
27 - Towels

17 - Sleeveless Sweater 18 - Tovs19 - Doll Clothes

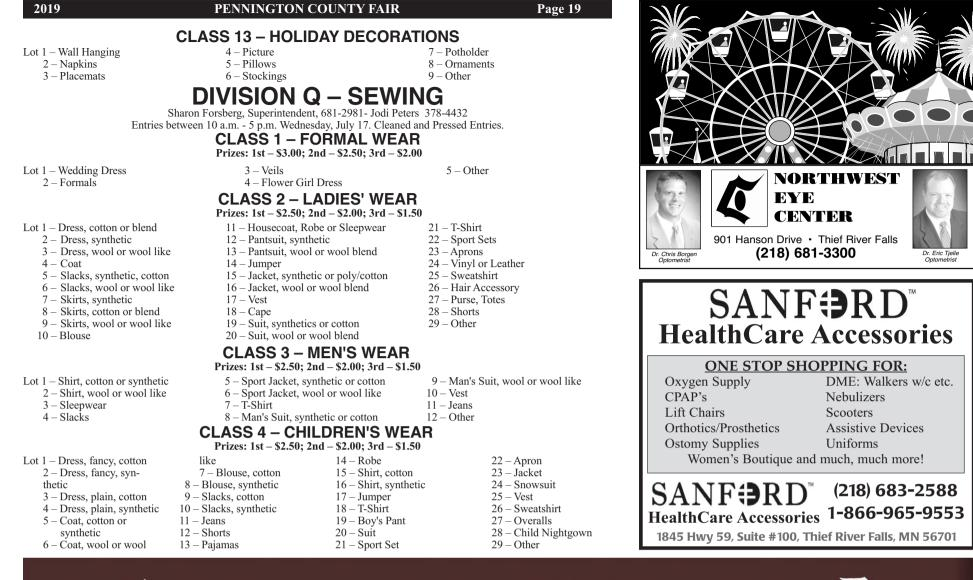
4 - Framed Piece

2019





	Page 18	PENNINGTON COUNTY FAIR	2019
The 2019 Thief River Falls		CLASS 11 – LATCH HOOK	
Lincoln High School	Lot 1 – Wall Hanging	2 – Rugs	3 – Other
Class of 1990	Lot 1 – Placemats (2)	CLASS 12 – WEAVING 3 – Rug	5 – Swedish Weaving
Memorial Family 5K Run/Walk	2 – Picture or Wall Hangin		6 – Other
· · · · · · · · · · · · · · · · · · ·		CLASS 13 – QUILTING (Hand Qu	
This Run/Walk is in memory of all our Classmates and	Lot 1 – Embroidered (Hand) 2 – Applique (Hand)	4 – Pieced Patchwork (hand pieced) 5 – Wall Hanging	7 – Clothing 8 – Quilts
Family members whose lives were taken too early.	3 – Cross Stitch	^{6 – Crib} CLASS 14 – PILLOWS	9 – Other
People of all ages are invited to participate		Pillows must be assembled and filled.	
in this fun run/walk.	Lot 1 – Knit 2 – Crocheted	4 - Applique7 - Hardanger5 - Needlepoint8 - Cross Stitch	10 – Latch Hook 11 – Candlewicking
Saturday, July 20th, 2019 ~ 10 am	3 – Embroidered	6 – Swedish Weaving 9 – Counted Cross S	
	CLASS 15 Lot 1 – Doilies	- HOLIDAY DECORATIONS - NEEL	DLEWORK ONLY 13 – Sun Catcher
Late Registration/Starting Point: 9:30 am West	2 – Wall Hangings	7 – Applique 8 – Pillows	14 – Hand Towels
Entrance of Pennington	3 – Table Runners 4 – Napkins	9 – Sweatshirts 10 – Tablecloth	15 – Tree Skirt 16 – Ornaments
Co. Fairgrounds (near the corner of Barzen &	5 – Placemats 6 – Picture	11 – Stocking 12 – Potholder	17 – Other
3rd Street)	DI	VISION OTS - TABLE S	ETTING
Event Start Time: 10 am (rain or shine)		CLASS 1 – ADULT	
Event route: Starting line at		CLASS 2 – YOUTH - 13 AND UN	
Fairgrounds on Barzen	One place setting and centerpie	Prizes: 1st – \$5.00; 2nd – \$4.00; 3rd – \$3.00 ece. Must be arranged by exhibitor. Tablecloth or placema	t and napkins should be used. Flatware is
Ave finishing at the same point as the start	optional. Candles, flowers Judged on originality, theme, a	and objects may be used to enhance appearance. ppearance and balance.	
(See Map)	Each entrant will have 30" of 1 Lot 1 – Child's Birthday	inear space to use on a long table. 3 – Christmas	5 – Any Other
Entry fee: Registration \$20	2 - Patriotic	4 – Other Holiday	5 – Ally Ouler
adults & \$10 kids 10 & under T-shirts will be ordered only for those who are pre-registered by June 25th. There will be a small number of shirts available the day of	DIVISIC	N P – CHILDREN'S NE	EDLEWORK
the run for \$10 each.		Arlene Thune, Superintendent, 681-1740 13 Years and Under.	
Make checks payable to: Class of 1990 5k Run/Walk	Enter bet	Prizes: 1st – \$2.00; 2nd – \$1.50; 3rd – \$1.00 ween 10 a.m. and 5 p.m. Wednesday, July 17. All Pictures) Ready For Hanging
Send completed registration form to: Class of 1990 5K Run/Walk, c/o Caron Alten, 15708 State Hwy. 1 NE, Thief River Falls, MN		CLASS 1 – EMBROIDERY	ready for franging.
56701	Lot 1 – Picture 2 – Wall Hanging	3 – Linens 4 – Clothing	5 – Dish Towel 6 – Other
Prizes: Prizes will be awarded to the top male and female finishers in each of the following age groups: 15 & younger, 16-30, 31-50	2 Wan Hanging	CLASS 2 – APPLIQUE	0 Oliki
and 51 & older	Lot 1 – Any Article		
Contact Information: Event organizer, Caron Alten 218-686-2722		CLASS 3 – MACRAME	
Proceeds: All proceeds go to the Nicole Knutson Memorial Scholarship and Class of 1990 Memorial Scholarship funds for annual	Lot 1 – Plant Holder	2 – Wall Hanging	3 – Other
disbursement to local high school students. Cut here and return bottom portion along with registration fee to: Class of 1990 5K Run/Walk, c/o Caron Alten, 15708 State Hwy. 1 NE, Thief River Falls, MN 56701		CLASS 4– CROSS-STITCH	
	Lot 1 – Pillow Cases (2) 2 – Linens	3 – Picture or Wall Hanging a. Mini – Under 25 Sq. Inches	b. Over 25 Sq. Inches 4 – Other
Entry/Registration Form		CLASS 5 – COUNTED CROSS-S1	TITCH
Name:	Lot 1 – Scarf or Runner 2 – Picture	b. Over 25 Sq. Inches c. Samplers	3 – Wall Hanging 4 – Bell Pull
Address	a. Mini – Under 25 Sq.		5 – Other
City, State, Zip		CLASS 6 – KNITTING	
Email:	Lot 1 – Sweater 2 – Slippers	3 – Mittens, Cap or Scarf 4 – Doll Clothes	5 – Dishcloth 6 – Other
Age Group: Circle Gender: Male Female	11	CLASS 7 – NEEDLEPOINT	
	Lot 1 – Picture	2 – Wall Hanging	3 – Other
Phone: Entry fee amount paid: Shirt Size:		CLASS 8 - CROCHETING	
In consideration of your acceptance of this entry, I verify that I am physically fit, suffi- ciently trained to participate in this event, and have no medical condition that could likely	Lot 1 – Slippers 2 – Cap, Scarf or Mittens	4 – Afghan 5 – Potholder	7 – Other
worsen by participation in this event. I verify that I am aware and assume all risks associ- ated with participation in this event. I understand the event utilizes public streets and that	3 – Doll Clothes	6 – Dishcloth	
limited traffic control will be provided and that participation could be hazardous. In con- sideration of accepting my entry, I, the undersigned, intending to be legally bound hereby		CLASS 9 – WEAVING	
for myself, my heirs, my executors, and administrators, contractually waive and release any and all rights and claims for the damages that I may suffer or which may arise against any or all sponsors, including, but not limited to, Thief River Falls Lincoln High School,	Lot 1 – Potholder 2 – Wall Hanging	3 – Belt 4 – Other	
any or all sponsors, including, but not limited to, I hiel Kiver Falls Lincoln High School, City of Thief River Falls, for any and all injuries occurring by reason of negligent acts or omissions of the sponsors or otherwise, suffered by me or to my property arising out of		CLASS 10 – LATCH HOOK	
connection to this event. I also grant full permission to the sponsors and agents authorized by them to use photographs, motion pictures, videotapes, recordings, or any other record	Lot 1 – Rug	2 – Wall Hanging 3 – Picture	4 – Other
of this event for any legitimate purpose. My signature below verifies that I have read, understand and agree to the terms stated above. I understand unsigned entries will not be		CLASS 11 – HARDANGER	
accepted.	Lot 1 – Doily	2 – Bell Pull 3 – Framed Piece	4 – Other
Participant Signature Date		CLASS 12 - PILLOWS	5 01
Parent/Guardian Signature (required if Participant is under 18 years old)	Lot 1 – Embroidered 2 – Needlepoint	3 – Cross Stitch 4 – Latch Hook	5 – Other
	-		



EXPERIENCE THE FUN AT THE FAIR.



AUDETTE | COON KAPIDS | GREENBUSH | INTERNATIONAL FALLS MIDDLE RIVER | ROCHESTER DPO | ROSEAU | THIEF RIVER FALLS Online Banking: www.borderstatebank.com Mobile Banking: BSB Mobile App 24HR Voice Banking: 1-866-BSB-24HR

BBB

e





Friday & Saturday, July 19 & 20 – 7:00 P.M.

Thief River Falls, MN • www.thunderonhooves.net Sanctioned Professional Cowboys Ride For Money And Points!

GRAND PASSES AVAILABLE AT

PENNINGTON SQUARE • PENNINGTON MAIN • PETRO PUMPER & ERL'S MARKET, THIEF RIVER FALLS KRUSE IN, ST. HILAIRE • EAGLE SQUARE, RED LAKE FALLS • GOODRIDGE CENEX, GOODRIDGE *GRAND PASS ADVANCE: Adults – \$50.00; Children (12 & Under) – \$25.00 GRAND PASS GOOD FOR ADMISSION TO ALL 4 GRANDSTAND EVENTS • LIMITED NUMBER AVAILABLE – No Reserve Seating (\$75 Value) OR BULLRIDE ADMISSION IS \$20.00 FOR ADULTS AND \$10.00 FOR CHILDREN EACH NIGHT. TICKETS FOR INDIVIDUAL GRANDSTAND SHOWS AVAILABLE AT THE GATE.*





PENNINGTON COUNTY FAIR Page 23 DIVISION R – ARTS & CRAFTS DEPT. Superintendents: Gale Cota 681-4570, Trudy Hyland 378-4233 Prizes: 1st - \$2.50; 2nd - \$2.00; 3rd - \$1.50 **CLASS 1 – PICTURES** All Pictures Must Be Framed And Ready To Hang. (Please do not use serrated tooth hangers.) Lot 1 – Oil Painting h. Other f. Flowers 5 – Collage g. Birds a. Still Life b. Portrait h. Abstract 6 – Calligraphy 7 – Painting On Wood 8 – Paint By Number Painted Box c. Landscape d. Seascape Winterscape k. Panorama e. Animal 9 – Prints a. Wood Cut f. Flowers 1. Other b. Silk Screen g. Birds 4 - Drawings c. Linoleum h. Abstract (Use these lots for each of lots a-h) 1. Still Life Winterscape d. Other j. Other 2. Portrait 10 - Batik 2 - Watercolor Painting 11 - Sketch Books 3. Landscape a. Still Life 4. Seascape 12 - Air Brush Painting b. Portrait 5. Animal 13 - Saw Painting c. Landscape 6. Flowers 14 - Sculpture d. Seascape 7. Birds a. Clay e. Animal 8. Abstract b. Wire c. Wood f. Flowers 9. Winterscape Abstract 10. Vehicle d. Metal h. Bird 11. Other e. Papier-mache i. Other a. Pencil Other 3 – Acrylic Painting a. Still Life b. Colored Pencil 15 - Original Computer Art c. Pen a. Drawing d. Marker b. Painting b. Portrait 16 - Mixed Media e. Charcoal c. Landscape d. Seascape 17 - Oil Pastel f. Cravon g. Chalk 18 - Othere. Animal **CLASS 2 – CRAFTS** Lot 1 - Felt Articles e. Porcelain Head and Hands Doll b. Stationery 2-Quilling Soft Body Doll c. Metal Painting f. Decorated Trays & Hard Body Doll 33 - Painting on g. Hard I h. Other Plates a. Metal 20 - Rag Baskets b. Rock 4 – Lamps 5 – Copper Tooling 21 - Weaving 34 - Wood6 - Stuffed Toys 22 – Rug Hooking a. Painted 7-Decoupage 23 – Applique b. Wall Hanging 2. 8-Rosemaling 24 - Shirt Painting c. Useful Articles 9 – Bauernmalerei 25 - Puppets d. Ornaments 3 e. Animals f. Plaques 10 – Tole Painting 26 - Straw Weaving 11 – Flower Arrangements 27 - Baskets 4. a. Large Reed a. Dried Flowers Toys g. b. Small Reed Pre-cut or Kit b. Silk Flowers c. Potpourri 28 - Diorama Novelty d. Wreath 29 - Jewelry Other a. Cast Pewter 35 - Scrapbooks e. Corsage f. Other b. Scroll a. Digital 5. c. Coil Chains 12 - String Art b. Regular 13 - Stained Glass d. Semiprecious Stone e. Silver Work 36 – Coin purses 37 – Lawn Ornaments a. Lead Came b. Copper Foilc. Plastic f. Beaded a. Metal Art g. Plastic 38 – Paper Craft 14 –Candlemaking h. Other 39 – Spun Wool 15 – Seed, Shell, Rock Craft 30 - Etching 40 – Repurposed or Recycled Items 16 - Bead Work a. Glass 41 – Clay Art 17 - Folk Art b. Petals 42 – Creative Coloring 7. 18 - Soft Sculpture - Gourds c. Other 19 – Doll (Made and dressed by 31 - Fabric a. Decoration exhibitor) a. Photo Albums b. Bowl 8. a. Rag Doll b. Bags c. Lamps b. Mop Doll d. Painted c. Other c. Hand Crocheted Doll 32 - One Step Painting e. Jewelry d. Animal Doll a. Gazing Balls 44 - Other **CLASS 3 – LEATHERWORK** Lot 1 – Billfold 3-Key Case 5 - Comb7 - Other6 - Collection 4 – Belt 2 - Purse9. **CLASS 4 – CERAMICS** 3 – Molded Forms (Bisque) 2 – Modernistic Lot 1 – Traditional d. Combination 4 - Mosaics a. Hand Constructed a. Hand Constructed a. Painted b. Wheel Thrown b. Wheel Thrown b. Glazed 5 – Tile c. Other c. Other c. Chalked 6 – Other CLASS 5 – PORCELAIN ART (China Painting) 3 – Place Settings Lot 1 – Dishes c. Fruit a. Flowers d. Conventional 4 – Other b. Scenery 2 - Mugs **CLASS 6 – DECORATIONS** Lot 1 - Greeting Cards

Pennington Co. Fair DUME WHEEES DEMO DERBY Sunday, July 21st In Front of the Grandstand before the Demo Derby **RULES** 1. Any regular electric Power Wheel is allowed. 4-Wheeler type vehicles are allowed, however the child's legs must be protected. Kids 3-9 years of age may participate. Helmats must be worn, bicycle helmets can be used. The vehicle is allowed to have UP TO a 12-volt lawn mower battery, which can-not be mounted in the passenger seat and the battery must be secured and sealed away from the child. All doors and tailgates must be strapped shut. No sharp edges. Use zip ties or duct tape or other flexible product for making them stay shut. Tires may be covered in duct tape to prevent them from breaking. All tires can be wrapped with rubber for traction. Motor must remain stock. The only modification you may use that will be allowed is using a lawn mower battery. Decorative changes can be made to the Power Wheel to make it look like a derby car, however there can be no reinforcement to the Power Wheel. Changes and additions are only decorative, such as header pipes sticking up or painting the car, etc. Remember this is to be something fun for the kids as well as the parents! 10. Pavouts will be as follows: Each child will receive a T-shirt Prize will be given for best looking Power Wheel. Prize will be given for most bumps. 11. Please pre-register so we are sure we have prizes for all participants. 12. To preregister, or if you have questions, please call Joey Halvorson at (218) 689-0608

13. 5 lb. bag of sand for weight is allowed. Must be

in a bag inside the vehicle.

2 – Ornaments 3 - Table Decorations 4 - Tablecloths

- 5-Wreath 6 – Wall Hanging - Doily
- 9 Doll 10 - Other
- 8 Wooden Wall Display

2019

3



2019	9		PENNINGTON C CLASS 2 – ORIC				Page 25	We'll Be Serving At 10 AM Daily
Lot 1 –	Pencil		6 – Colored Pencil		-	mnut	er Generated (Must be	On The Fairgrounds!
	Pen and Ink		7 - Crayon				child alone)	
	Chalk (set with hairspray		8 – Marker		12 – Otl	ner		
	- Charcoal (set with hairs) - Oil Pastel (set with hair							
5	on ruster (set whith hun				DESIGNS/MAZES			Ot-da laco
Lot 1 –	Paint (any type)		Charcoal (Set with		- Computer Generated	12	- Oil Pastel	
2 –	- Pencil	(hairspray)		- Wood		- Marker	
	- Ink - Chalk		Crayon Mixed Media		 – Paper – 3-Dimensional 	14	- Colored Pencil	
			CLASS 4 – PRI					
Lot 1 –	Wood Block		3 – Rubber Stamp			bings	s (set chalk or charcoal with	
	a. Black and White		a. Black and Wl b. Color	nite		spray) and White	D. Y. to D Y .:
	b. Color - Linolium Block		4 – Print Making		а. в b. C		and white	Dr. Senton D. Sain
	a. Black and White		a. Black and Wl	nite				Dr. Kenton D. Kain 1302 Main Ave. N. 681-55.
	b. Color	~	b. Color					1502 Main Ave. N. 081-55.
		CL	ASS 5 – OTHER A This class is for both D		6 & CRAFT MEDIA	•		
Lot 1 –	Art by Number/Pattern	13 -	- Tile (Ceramic or Plastic)	1 1 151	3. Printed	32 -	- Craft of Current Popularity	
	a. Paint		a. Mosaics		e. Latch Hook		a. Original	REED REALTY
	b. Sand Art c. Crayon/Marker		b. Decorated c. Relief Work		1. Original 2. Pattern		b. Pattern/Kit - Scientific Representation	REED REALTY
	d. Colored Pencil	14 -	– Sculpture		3. Printed		a. Charts	www.reedrealty.com (218) 683-5263
2 –	Diorama/		a. Modeling - Clay		f. Felt Craft		b. Graphs	
	3-Dimensional a. Original		 b. Modeling - Fimo, Scullpay, Other 		1. Original 2. Pattern		c. Diagrams d. Photos	Sign up for our weekly email to get all the newest MLS listings and updates in NW MN
	b. Complete/Built from		c. Cast (Mold Used)		3. Kit		e. Drawn Pictures	www.reedrealtymn.com
3.	Set - Mobiles		d. Wire e. Assemblage		g. Fleece 1. Blanket	34	f. Mixed Media - Card/Book Making	
	a. Original		f. Relief		2. Pillow		a. Scrapbooking	
	b. Complete/Built from Set		g. Paper-máché h. Bottle Art		3. Other h. Other Fabric Craft		b. Albums c. Cards	
4 –	Posters		i. Other		1. Original		d. Original/Bookmaking	Les's Sanitatio
	a. Original	15 -	- Models		2. Pattern	35 -	- Lego	
	b. Completed - Calendars		a. Original b. Pattern		i. Ribbon Art j. Yarn Art		a. Original b. Pattern	681-7312
	a. Original		c. Kit	25	– Jewelry, Barrettes		c. Kit	
	b. Completed	16 -	- Ceramics		a. Original		d. Moveable Parts	1345 Hwy. 32 S., Thief River Falls
	- Collage a. Paint		a. Hand Built b. Painted		b. Pattern/Kit c. Bracelet		e. Mixed - Cling Art	
	b. Crayon/Marker		c. Decorated		d. Necklace		a. Original	
	c. Mixed Media d. Nature	17 -	 Basketry a. Original 	26	- Quilling, other native craft	27	b. Kit	
	e. Other		b. Pattern/Kit		a. Original b. Pattern/Kit		- Foam Craft a. Shapes	TO THE DENNINGTON CO. FAI
	String Art	18 -	- Masks	27	- Bead Work		b. Letters	
	a. 2-Dimensional b. 3-Dimensional		a. Original b. Decorated Form		a. Original b. Pattern/Kit		c. Structure d. Seasonal	AND BULLRIDE:
8 –	- Paper Crafts	19 -	- Candles	28	- Novice Woodcraft		e. Mixed Media	FALLS LIQUOR
	a. Cut b. Torn		a. Formed b. Molded		(Simple) a. 2-dimensional Original		f. Frames g. Childrens Wear/	"Northwest Minnesota's Complete Package Store"
	c. Folded	20 -	- Sand/Rock/Seed Art		b. 3-dimensional Original		Accessories	Hwy. 59 & Atlantic, TRF 681-19
	d. Woven		a. 2-dimensional		c. Pattern/Kit of above	20	h. Mosaic	
	e. Picture/Design f. Mixed media	21 -	b. 3-dimensional – Original Written and/or		types d. Simple Cuts & Painted	38 -	- Design a. Portfolio	
	g. 3-Dimensional		Illustrated Works (Not to		e. Simple Burning		b. Sketch Books	May no vand daar
	h. Paper making i. Scratch Art		include colored in copied patterns/pictures.)		f. Basic Bird Feeders/ Houses		- K-nex/Other a. Original	
	j. Seasonal		a. Original		1. Original		b. Pattern	IMAIN AL LAAL BAAL
9 – Pla	astic Crafts		 Scrapbooks Books or Stories 		2. Kit/Preformed Pieces		c. Kit d. Moveable Parts	PNSICABBINAND BAAS
	a. Original 1. Floral		2. Books or Stories 3. Poems		g. Popsicle Stick Art		e. Mixed	
	2. Animal		4. Cards		1. Frames		- Erector Sets	
	 People Seasonal 		b. Calligraphy c. Specialty Writing		2. Structure 3. Painted		a. Original b. Pattern	WEDNESDAY MIN V
	5. Abstract	22 -	- Handmade Toys		4. Home Decor		c. Kit	VISUNGSDAY, JUNV 1955
L	6. Patriotic		a. Dolls, Made		h. Puzzles		d. Moveable Parts	700
	. Pattern/Kit 1. Floral		b. Dolls, Dressed c. Puppets		1. Original 2. Kit		e. Mixed - Recycled Craft	
	2. Animal		d. Instruments	•	i. Decopauge		a. Plastic	PARADE ROUTE
	 People Seasonal 	23 -	e. Other – Collections	29	 Novice Carving a. Wood 		b. Metal c. Glass	From the Pennington County Fairgrounds
	5. Abstract	23-	a. Natural Materials		b. Soap		d. Other	On 6th Street East to Knight Avenue
	6. Patriotic 7. Other		b. Stamps/Coins		c. Styrofoam	42 -	- Duct Tape Art	Over to 4th Street and back to the
	ather Work		c. Self-Made Items d. Other Items	30	d. Other – Seasonal Decorations		a. Billfolds b. Flowers	Pennington County Fairgrounds on 4th Stre
a.	Original Pieces	24 -	- Fabric Crafts		a. Free Standing (small)		c. Jewelry	Interested in participating in the Parade this yea
	. Kit or Preformed etal Work		a. Tye-Dye b.Paint/Liquid Embroidery		b. Hanging c. Wall Use/Magnets	42	d. Other - Creative Coloring	a Business, Group, Club, Individual Car, Music
	Relief Work		1. Original		d. Floor/Ground Use		- Creative Coloring - Macrame	just an entry?
b.	Etching		2. Pattern	<u> </u>	e. Ornaments	45 -	- Canvas Art	Parade Participants - Enter parade route on
c. 12 – Gl	3-Dimensional		3. Printed c. Marker/Crayon	31	– Home Décor Craft a. Free Standing (small)		- Self Portrait - Puppets	Hwy. 59 and 6th Street ONLY!
a.	Etching		1.Original		b. Hanging	48 -	- Slime	REGISTER AT BENTON, SAFRANSKI &
	Stained Glass		2. Pattern		c. Wall Use/Magnets d. Floor/Ground Use		- Other	681-4287
	1. Original 2. Kit		d. Sequin/Other Decoration 1.Original					OR ONLINE www.penningtoncountyfair.c
	2. KII		1.Onginai		e. Frames			



Lot 1 - Cradle

2-Desk

4 - Chest5 - Chair

3 - Gun Cabinet

6-Bookcase

Lot 1 - Doll House

2 – Doll Furniture

3 – Doll Cradle

DIVISION V – ADULT PHOTOGRAPHY

18 and Over Chris Burnham, 681-2412

Prizes: 1st - \$2.50; 2nd - \$2.00; 3rd - \$1.50

DIVISION W CHILDREN'S PHOTOGRAPHY 17 and Under

Chris Burnham, 681-2412

Prizes: 1st - \$2.50; 2nd - \$2.00; 3rd

Enter Wednesday, July 17 between 10 a.m.

All photos must be taken by entr

Photographs must be mounted on poster board and placed in a cle protector. Use a gallon storage bag for 8x10 photos and a use a 2 gallon storage bag for 11x14

NO FRAMES, NO GLASS, NO MATS

CLASS 1 – COLOR PHOTO **CLASS 2 – BLACK AND WHITE/SEP**

Same photo may not be used for Class 1 Use Same Lot Numbers for Adults (Division V) and

Individual Photos must be -5x7, 8x10

b.

Lot 1 - Animals

2019

- a. Domestic or Farm
- Animal(s)
- b. Wild Animal(s)
- c. Wild Birds d. Person/People with
- Animals e. Insects
- f. Action or movement g. Fish, underwater
- animals 2 – Scenic
- a Buildings
- b. Farm/Rural Scene
- c. Landscape
- d. Seasonal
- Sunrise/Sunset e.
- Water, Lake, Ocean, f. River
- g. Natural Disaster or
- Phenomena h. Night Scene
- i. Urban Scene
- j. Historical, Landmark,
- Vacation
- k. Sky/Clouds
- 3 People

Lot 1

10 -

Lot 1 - Waterfowl

4 – Decoys

5 - Animals

6 – Fish

Lot 1 - Bowl

2 - Plate

3-Lamp

- a. Natural Light Portrait (one or more persons)
- (one or more persons) c. Self Portrait (hand held or made with a timer) d. Environmental portra (people at work or at hom with surroundings) e. Entertainers (one perso or group) f. Action or Movement (no sports) 4 – Plants a. Single Bloom Flower b. Multiple Bloom Flower c. Fruits and/or Vegetables d. Trees and/or Shrubs e. Grain f. Garden g. Foliage Sports a. Participant(s) In Action
- b. Groups 6 - Miscellaneous a. Humerous b. Still Life
- c. Patriotic d. Architectural
- e. Fair/Festival/Fireworks

DIVISION X – WOODWORKING

Jan Lundin, Superintendent, 681-3670 Enter between 10 a.m. and 5 p.m. on Wednesday, July 17 Prizes: 1st - \$3.00; 2nd - \$2.50; 3rd - \$2.00

CLASS 1 – YOUNG WOODWORKERS

Age 18 and younger

1 –Gun Cabinet	11 – Shelves
2 – China Hutch	12 - Cradle
3 – Picnic Table	13 – Breadboard
4 – Table	14 – Bookends
5 – Chair	15 – Trivet
6-Rocking Horse	16 – Toolbox
7-Bookcase	17 – Plaque
8 – Gun Rack	18 – Child's Toy
9 – Bird Feeder	19 – Woodturning
Birdhouse	20 – Clock

CLASS 2 – CARVING BY HAND

- 10 Furniture 2-Upland Birds 11 - Miniature 3 – Nongame Birds 12 - Carved People 13 – Chip Carving a. Box b. Plate 7-Caricatures c. Chest d. Cake Stand 8-Low Relief 9-High Relief e. Other
- 14-Norwegian Boxes (Tee-na) 15 - Bark Carving 17 - Other

21 - Woodburning

22 - Hand Carving

25 – Bench

29 - Other

26 - Footstool 27 - Wood turning

23 - Refinished Item 24 - Kit or Pre-Cut

28 - Crane/Catapult

a. Large box b. Small Box

a. Houses

c. Faces

d. Other

b. Caricatures

- **CLASS 3 WOOD TURNING**
 - 4 Table 5 Chair 7 - Clock8 – Cradle 9 – Other 6 – Novelty

52.50; 2nd – \$2.00; 3rd – July 17 between 10 a.m. a s must be taken by entrant	nd 5 p.m.	4 – Rocking Horse
pard and placed in a clear j for 8x10 photos and a qua n storage bag for 11x14 ph	plastic zipper storage bag or sheet art storage bag for 5x7 photos, otos.	Lot 1 – Doll House 2 – Clock
O GLASS, NO MATS, P	LEASE.	Lot 1 – Table
	PHOTOGRAPHY	2 – Chair 3 – Rocking Chair 4 – Trunk
not be used for Class 1 and		CL
Adults (Division V) and cl os must be – 5x7, 8x10 or Artificial Light Portrait (one or more persons)	11x14 f. Transportation g. Machinery	Lot 1 – Lawn Ornaments 2 – Bird House 3 – Home Crafts 4 – Jewelry Box
Self Portrait (hand held or made with a timer)	h. Other 7 – Special Photographic Techniques	Lat 1 Shalf
Environmental portrait cople at work or at home th surroundings) Entertainers (one person group)	a. Maximum Depth of Field b. Narrow Depth of Field or Selective Focus c. Silhouette d. Other	Lot 1 – Shelf 2 – Picture 3 – Cabinet 4 – Trivet 5 – Sign
Action or Movement (not	8 – Digital Effects	CL
orts) ants Single Bloom Flower	a. Digitally Manipulated b. Digitally Painted c. Digital Collage or Mosaic	Lot 1 – Jewelry Box
Multiple Bloom Flower Fruits and/or Vegetables Trees and/or Shrubs Grain	 d. Use of Filters e. Other 9 – Photo Sequence - 3 to 6 Photographs Mounted 	Lot 1 – Wild Animals 2 – Birds 3 – Fish
Garden	Together on Tag Board	CL
Foliage orts Participant(s) In Action Groups	Sequence photos or printed together, do not need to be in a clear plastic zipper storage bag. a. Photos Related by Theme	Lot 1 – Single Shelf 2 – Series of Shelves 3 – Quilt Rack

ies of Shelves 11 - Picture Frame lt Rack 12 - Flag Case 4-Clock 13 - Display Case 5 - Jewelry Box 14 - Magazine Rack 6 – Stool 15 – Planter 16 - Cribbage Boards 7 – Bench 8 - Mirror 17 - Cutting Board 9-Caning 18 - Birdhouse CLASS 13 – GOURDS Lot 1 – Bowl 5 - Christmas Tree Ornament 2-Bird House

 $4-Carved \;Gourd$

3-Skid Steer Loader

4 - Car

Lot 1 - Hooked, Wool

Lot 1 - Pieced, Wool

2-Hooked, Cotton

3-Crocheted, Wool

2-Pieced, Cotton

4 – Quilted By Hand

5 - Featherstitch, By Hand

3 – Pieced, Silk

8-Vase

7 - Combine

8 - Farm Equipment

7 - Musical Gourd

9-Windchimes 10 - Miniature Gourd 11 - Gourd Jewelry 12 - Other

CLASS 14 – MINIATURE MODELS

CLASS 4 – LARGE FURNITURE

CLASS 5 – CHILD'S TOYS

CLASS 6 – PRE-CUT OR KIT

CLASS 7 – REFINISHED ITEM

CLASS 8 – PAINTED CRAFTWORK

CLASS 9 – SCROLL SAW/ROUTER

CLASS 10 – INLAY OR MARQUETRY

CLASS 11 – WOODBURNING

CLASS 12 – SMALL FURNISHINGS

4 - Domestic Animals

3 – Gameboards

9 - Wagon

11 - Animals

12 - Music Box

10 – Bank

7 – End Table

9 – Hall Table

10 - Dining Table

11 - China Hutch

12 - Cabinet

3 - Toy

4 - Cabinet

5-Chest

6 – Desk

5 – Birds

6 – Animals

8 – Plaques

6 - Clock

7 – Intarsia

8 – Picture Frame

9 - Music Box

10 - End Table

5- Scenic

6 - Still Life

10 - Bookends

2 – Picture

7 – Whirligigs

7 - High Chair

8-Wash Stand

5-Car

6 – Train

7 - Carousel

8 - Toy Chest

8 - Coffee Table

Lot 1 – Dozer 5 - Truck 2-Front-End Loader 6-Motorcycle

9 - Semi Truck 10 – Pickup 11 - Backhoe 12-Other

DIVISION Y – SENIOR CITIZEN Susan Olson, Deb Fulton

Enter between 10 a.m. and 5 p.m. on Wednesday, July 17 - 60 - 80 years. Exhibitors May Also List Articles For Sale If They Desire.

DIVISION Z – SENIOR CITIZEN Same Classes as Division X - 80 and Over.

Prizes: 1st - \$2.50; 2nd - \$2.00; 3rd - \$1.50

CLASS 1 – RUGS

4 – Crocheted, Cotton	
5 – Braided, Wool	
6 - Braided, Cotton	
	_

CLASS 2 – QUILTS

- 6 Featherstitch, By Machine 7-Non-Quilted 8 – Baby Quilts 9 – Applique 10 - Machine Quilted
- 11 Table Runner 12 – Lap Quilt

7 - Woven, Wool

8-Woven, Cotton

- 13 Wall Hangings
- 14 Tied Quilts
- 15 Other

9 – Other

Page 27

13 - Headboard

16 - Coat Rack

15 - Entertainment Center

13 - Novelty

14 - Other

14 - Dresser

17 - Other

5 - Chest

6 – Other

9-Ice Box

12 - Other

11 – Barn

12 - Other

15 – Other

10 - China Hutch

9 – Wind Chimes

10 – Silhouettes

11 - Fish Picture

12 – Dog Picture

13 - Puppy Picture

14 – Horse Picture

- Portrait

8 - Caricatures

19 - Candleholder

20 – Pizza Paddle

22 - Sewing Cabinet

24 - Napkin Holder

25 – Other

23 - Paper Towel Holder

21 - Lazy Susan

9 – Other

4 - Other

11 - Upholstery

- h gle Shelf a. Photos Related by Theme or Telling a Story b. Photo Study of Same Subject with Different Photographic Techniques. c. Panoramic Sequence
 - 3 Decorative Item
 - 6 Birds

CLASS 3 – WOODWORK

Large Furniture Item

- Small Furniture Item

Lot 1 – Carving 2 – Furniture

- 3 Toys
- Plaques & Wall 4 Hangings

- **CLASS 4 THRIFT SECTION**

5 – Shelves

3-Towels

4-Crocheted

5-Smocked

6-Needlepoint

4 – Other

6 - Bird House

- Refinished

Lot 1 - Anything Made From Used Material

CLASS 5 – SWEDISH DARNING

CLASS 6 – PILLOWS

CLASS 7 – AFGHANS

CLASS 8 – HOBBIES

7 -Pictures, other than other lots

12 – Puffed/Padded Pictures

CLASS 10 – KNITTING

4 - Crocheted Regular

- Crocheted Lap

6 - Crocheted Baby

8 - Dolls

11 – Felt

9-Handbags

10 – Art Foam

7 – Pot Holder

9 – Slippers 10 – Doll Clothes

11 - Hairpin Lace

8 – Doily

12 - Booties

13 - Baby Sets

7 – Booties

8 - Doll Clothes

10 – Bedroom Slippers

9 - Cap or Hat

11 - Stockings

12 - Baby Sets

3 – Rugs

4 - Other

Lot 1 - Dresser Scarf

- 2 Placemats
- Lot 1 Boudoir 2 – Knit

3-Woven

- Lot 1 Knit Regular
- 2 Knit Lap
- 3 Knit Baby
- Lot 1 Plaques
 - 2-Etching
 - 3 Toys
 - 4-Novelties
 - 5 Tin Punch
 - 6 Collections

 - **CLASS 9 FANCY WORK CROCHETING**
- Lot 1 Pillow Case
 - 2-Dresser Scarf
 - 3-Handkerchief
 - Bedspread
 - Tablecloth or Lunch Cloth
 - 6-Gloves, Mittens
- Lot 1 Mittens
 - Sweater, Adult
 - Sweater, Child
 - Baby Sweater
 - Machine Knitting
 - 6 Recycled Knitting
- Lot 1 Placemats(2)
- 2 Pot Holders (2)

Lot 1 – Luncheon Cloth

2 - Dresser Scarf 3 – Pillow Cases

CLASS 12 – APPLIQUE

CLASS 11 – WEAVING

4 – Huckweaving	7 – Towels
5 – Aprons	8 – Other
6 – Placemats	

CLASS 13 – EMBROIDERY & NEEDLEWORK w/FLOSS

Lot 1 – Pillow Cases	5 – Luncheon Cloth	9 – Crewel
2 – Dresser Scarf	6 – Tablecloth	10 – Pictures
3 - Dish Towels(2)	7 – Wall Hanging	11 - Other
4 – Bedspread	8 – Doilies	

CLASS 14 – NEEDLEWORK w/YARN

Lot 1 - Chair Covers 2-Pictures

3 - Handbags, Totes 5 - Other4 – Wall Hanging

CLASS 15 – PAINTING & DRAWING

Lot 1 – Textile	7 – Oil Animals	13 – Acrylic Ethnic
2 – Tole	8 – Oil Ethnic	14 – Watercolor Picture
3 – Rosemaling	9 – Pencil Sketches	15 – Pen and Ink Picture
4 – Ceramics	10 – Acrylic Picture	16 – Folk Art Painting
5 – Oil Picture	11 – Acrylic Landscape	17 – Rosemaling
6 – Oil Landscape	12 – Acrylic Animals	18 – Other

CLASS 16 – SEWING

10 - Bowl11 – Chip Carving 12 - Relief Carving 13 - Other

7-Applique

9 - Other

9 – Other

13 – Decoupage

14 – Quilling 15 – Stuffed Toy

17 – Creative Coloring

16 - Holidays

14 - Baby Toys

18 – Dish Cloth

13 - Baby Quilts

14 - Baby Toys

15 - Scarf

16 - Other

15 - Kitchen Towel

17 - Christmas Doily

18 - Other

16 - Dolls

19 - Other

8 - Embroidery

7 - Knit Granny Squares 8 - Crocheted Granny Squares



PENNINGTON COUNTY FAIR

4-H CLUB DEPT.

Ashley Nerhus, 4-H Program Coordinator Cindi Kilen, Support Staff Bill Craig, Extension Educator Amy Halvorson, Summer Assistant

4-H RULES

1. <u>Eligibility</u> - This Department is open to bona fide members of the 4-H clubs of Pennington County. a) Absentee Judging of Projects. Please visit http://www.4-H.umn.edu/policies for information b) Judging experiences for youth with disabilities or injuries. Contact Extension Office for more info.

- 2. Prior Enrollment Members may only enter exhibits in the project areas and units that they are enrolled in.
- 3. Registration All entry registration forms are due in the county extension office by June 24. Members may enter 2 exhibits in a class and livestock science exhibits entry is limited to one per lot. If you are showing 2 exhibits in same class please put it on the registration form twice.
- 4. Exhibit/Livestock arrival Thursday, July 18, 9 a.m. 3 p.m.
- 5. Exhibit/Livestock release Sunday, July 21, 5 p.m. 7 p.m.
- 6. Judging Schedules
 - Thu, June 20 Demonstrations, Food Review, & Performing Arts
 - Thu, June 27 4-H Clothing Construction, Purchased, Quilting, & Fashion Revue
 - Wed, July 17 9 am 4-H Dog Show; 9:30 Rally; 1 pm Open Class & Agility Dog Show
 - Thu, July 18 Non-livestock exhibits in arena 9 am 3 pm

 - Thu, July 18 1 pm 4-H Horse Show Games & Performance Fri, July 19 Sheep, Swine, & Beef 9 am; Rabbits 9:30 am; Poultry 1:30 am

Sat, July 20 – Goats – 8:30 am; Dairy – 11 am Sun, July 21 – Share the Fun Performances – 12:45 pm; 4-H Fashion Review – 1 pm;

4-H Auction – 3 pm

7. Cloverbud Policies

a) The Cloverbud program serves as an introduction to the 4-H. It is non-competitive and experience-driven. Premiums and ribbons are awarded to Cloverbuds for their successful participation in the fair

b) Cloverbuds are limited to entry in 3 projects.

c) When a Cloverbud shows an animal, an adult or youth leader needs to be in control of the animal at all times. When showing small pets, poultry, rabbits, etc., an adult or youth leader will handle the animal and be in control at all times.

d) Cloverbuds must abide by all other rules, guidelines, expectations, and qualification requirements except as noted.

- 8. Grievance Policy A grievance may be filed and a local volunteer grievance committee convened to address rule violations and alleged wrongdoing. A grievance committee will not be convened for the following situations: a) decisions made by judges, which are final; b) missed deadlines which are covered through the "one-time member exemption process;" and, c) code of conduct related violations which will be addressed by staff according to an established process. Please direct any questions to the 4-H Program Coordinator or the Fair Superintendent.
- 9. Procedure for entering Club Projects at the fair Please register with the Extension staff in the arena on July 18 from 9 a.m. - 3 p.m. They will distribute your entry cards. If you are only exhibiting animals, you need to stop by and pick up your barn cards.
- 10. Exhibits will be placed in blue, red and white ribbon classes, except where stated otherwise.
- 11. Please cash all checks by September 21.
- EXHIBIT RULES
- 1. If exhibition requirements are not met (and permission is not granted by 4-H Program Staff), youth will not be eligible for any show related premiums, awards and participation in the state event. Participation in the auction at the discretion of the Extension staff. Approved early release is an exception to the rule and becomes a 4-H staff and fair board decision based on each situation.
- Members may exhibit, demonstrate, or take part only in projects in which they are enrolled. All work on projects entered should be done by the 4-H member and completed during the current 4-H year 2 unless otherwise noted.
- Poster exhibits may not exceed 22" wide x 28" high. They may be smaller. Please be aware that 3. foam poster board is 20" x 30". It needs to be trimmed. We would also like the posters ready with something to hang it with, so we do not have to put staples through them.
- Education Exhibits / Tri-Fold / Science Exhibits for all project areas, may not exceed 12" deep x 24" wide x 36" high. (Center back 24" wide x 36" high, right and left wings each 12" wide x 36" 4 high.)

All exhibits will be evallated by a conference with the judge.

Educational Exhibits / Science Exhibits will be evaluated on the following requirements:

- Exhibit quality......25%
- Educational value ..
- Knowledge and ability to explain50%
- 5. Floor Space for any exhibit should not exceed 20 square feet. If your exhibit exceeds this space limitation, contact the extension office.
- 6. All exhibits must be labeled with name, club and county. Other appropriate information for the project (i.e., vegetable varieties) should be included. If the exhibit has multiple pieces, each part needs to be labeled and should indicate 1 of 4, 2 of 4, etc.
- 7. All exhibits will be evaluated by a conference with the judge. Blue, red and white ribbons will be awarded based on the member's knowledge of the project (50%) and on the merit of the exhibit (50%). Displays not meeting these guidelines will need permission from Extension Staff prior to exhibiting in order to receive higher than a red ribbon. Decision of the judge is final and may not be appealed.
- 8 Meeting exhibition requirements of the local County Fair Board/Agricultural Association and the 4-H Youth Development Program from 4-H exhibit entry day through release time: If exhibition re-quirements are not met (and permission is not granted by 4-H and fair), youth will not be eligible for all show related premiums, awards, and participation in the state event. Approved early release is an exception to the rule and becomes a 4-H staff and fair board decision based on each situation
- 9) Copyright Law and Infringement:

a) Copyright is a form of protection given to authors and creators of "original work." Original work includes a person's ideas captured in writing or as an image, photograph, song, audio recording, or visual recording.

b) All original work - including information found on the web - is subject to copyright protection. The author/creator has exclusive rights to reproduce, distribute, display, perform or make derivative works.





c) Before using another person's work a part of your 4-H exhibit, be sure that the work is subject to fair use, has a creative commons license or that you have requested and received permission (in writing) to use the original work. If an exhibit infringes on copyright law, a decision may need to be made to remove the exhibit from display at the county or state fair.

ANIMAL SCIENCE

- <u>All beef, dairy, dog, dairy goat, horse, rabbit, llama, sheep and swine</u> shown in 4-H livestock shows must have the required State 4-H ear tag and/or tattoo. Animal ID data must be submitted online, arrive in the Extension Office, or be postmarked no later than May 15 (with exception of Market Beef due Feb. 15)
- 2. All animals exhibited must be owned solely by the member, member's family or leased by agreement. The family includes the 4-H'ers parents or guardians and siblings living together as a family unit. The definition of family includes an extended family where the animals may be owned by grandparents with the 4-H'ers parents actively involved with and working on the farm. Registered animals, not leased, must be registered in the exhibitor's name and/or the exhibitor's family name. Animals owned in partnership with non-family members must be leased and follow guide-lines within the lease agreement.
- 3. 4-H'ers exhibiting livestock at the County Fair **are responsible** for the care and feeding of animals they exhibit.
- 4. <u>All livestock exhibits must be pre registered</u>. Members in animal projects may exhibit one animal per class, unless stated otherwise.
- 5. All 4-H'ers exhibiting livestock at the fair are eligible to participate in showmanship. 4-H'ers must show their own animals. **Please sign up for showmanship on your fair registration.**
- 6. State Grooming & Fitting Rules: All grooming of livestock at the fair, including clipping, trimming and manipulation of the hair/wool (such as blocking on sheep, pulling up hair on beef and working up top lines on dairy) must be clearly done by the exhibitor, members of the immediate family (parents, step-parents, legal guardians, grandparents, brothers or sisters) or any other enrolled Minnesota 4-H member. The 4-H'er exhibiting the animal should be present and involved in the fitting process at the fair.
- For classes to which this applies: To show in the registered breed classes, animals must meet the registration requirements for that breed and registration papers must be available. Animals without proper registration papers (crossbreeds and grades) must be shown as commercial.
- 8. For exhibitors with two animals showing in the same class, one animal must be shown by the exhibitor and the other must be shown by a member of the immediate family (parents, step-parents, legal guardians, grandparents, brothers or sisters) or any other enrolled Minnesota 4-H member. The exception to this rule is showmanship, in which case an exhibitor may only show one animal in a class.
- 8. All animal health regulations will be in effect as stipulated by the Minnesota Board of Animal Health and the County Agricultural Society.

LIVESTOCK HEALTH REQUIREMENTS

WARTS, RINGWORM, CONTAGIOUS DISEASES - all animals must be free of warts, ringworm or other contagious diseases to be entered in a show. If they arrive at a show with these diseases, they will be sent home.

SHEEP

<u>State Fair Requirement</u> – All breeding ewes and market ewes must have a USDA scrapie tag. Contact the Minnesota Board of Health at 651-296-2942 ext. 30 to get a tag. All sheep need a Premise number. Contact the Minnesota Board of Animal Health at 651-201-6816 or www.bah.state.mn.us/bah/nais/. All commercial/crossbred breeding ewes need a 4-H ear tag. Registered ewes must have 4-H tag, tattoo, or individual ID tag that matches registration papers.

HORSES

A Coggins test for Equine Infectious Anemia is required.

RABBITS AND WATERFOWL

No health certificates required.

POULTRY

PULLORUM-TYPHOID - An official form to show a record of a negative test for pullorum-typhoid disease conducted within 90 days or an official form to show they originate directly from parent stock tested and found negative within 12 months.

SWINE

PSEUDORABIES - All Swine must:

- A. have a negative official psuedorsabies test conducted within 30 days prior to the opening date of the exhibition; or
- B. originate directly from a qualified psuedorabies-negative herd; or
- C. originate (born) directly from a Stage IV or V county or area. (All of Minnesota is stage IV);
- D. Need a premise number. Contact the MN Board of Animal Health 651-201-6816 or www.bah.state.mn.us/bah/nais/.

DOGS

RABIES - If over six months of age-must be accompanied by a certificate of rabies vaccination issued by a licensed veterinarian. Must also have Parvo and distemper shots.

GOAT

State Fair Requirement - All breeding goats and market goats must have a USDA scrapie tag. Contact the Minnesota Board of Health 651-296-2942 - ext. 30, to get a tag. All market goats need a 4-H ear tag.

STATE FAIR OR STATE SHOW ELIGIBILITY

- Trips for State Fair, State Horse Show, and State Dog Show will be selected from blue ribbon exhibits only (see State Dog Show Rules for exceptions). Exhibit classes eligible for State Fair are marked with an asterisk *.
- 2. Members selected to represent the county at State Fair and State Horse Show **must have completed sixth grade.**
- 3. To be eligible for a livestock trip to the State Fair, 4-H'ers must have completed Quality Assurance/Ethics Training. State Policy: All youth participating at the Minnesota State Fair as a 4-H livestock exhibitor in beef, dairy, sheep, swine, poultry, rabbits, meat goat, dairy goat and llama must have completed a Livestock Quality Assurance training in which there are two training options 1) a 3-hour in-person workshop (LQA&E), or 2) a 1-hour online training (YQCA). Youth competing either quality assurance training option will receive a certificate of completion.
- 4. Along with their qualifying State Fair exhibit trip(s), 4-H members may participate in activities such

as Share-the-Fun, demonstrations, Arts-In, cooking events, animal science educational exhibits or judging teams.

- 5. The 4-H'er is responsible for providing transportation to and from the State Fair if their exhibit is oversized.
- 6. <u>Competitive events, deadlines, consequences and exemption options</u> Every Minnesota 4-H member is eligible for a "one-time" member exemption. This exemption provides the ability (one-time in a 4-H member's career) for the 4-H member to acknowledge they missed a 4-H deadline related to enrollment or competitive event participation and waive the consequences for the named dead-line.
- 7. Distribution of Unused Livestock Trips: Minnesota 4-H wants to provide as many 4-H members as possible the opportunity to experience the Minnesota State Fair judging process. To ensure that as many youth as possible have the opportunity to participate in a livestock experience at the Minnesota State Fair, staff and volunteers are asked to follow the outlined process for the distribution of unused livestock quota trips.

CLUB ACTIVITIES

CLUB BANNER Club Banner

Two banners will be selected for State Fair exhibit.

Requirement:

- 1. Banner must be 3' x 5' and designed to hang vertically.
- 2. It must be completed and equipped with a dowel (min. size 3' x 8") and ready to hang.
- 3. Banner must be of fabric and can be one or two-sided (no paper).
 - 4. Club name on 3 x 5 card pinned to back (Any assembly technique can be used).

5. Register under club name

COMMUNITY PRIDE - Club

Club activity - Community Pride One exhibit will be selected for State Fair.

<u>Requirements:</u>

1. The exhibit may include a 3-sided display, video or other visual method which visually highlights the entire project or certain parts in a manner which tells the public what positive effects the project had on the community.

Two club youth who participated in the project may represent the club in conference judging.
 Register under club name.

4. Community Pride exhibits should include events from the current 4-H year only (beginning October 1, 2018)

Please note: Community Pride participants at State Fair may exhibit another individual project. <u>Suggestion:</u>

1. An example of a Community Pride Summary Form is available from the Extension Office. You may use all or parts of this form. It is not mandatory.

CLUB SCRAPBOOK

Club Activity - Scrapbook - (not elilgible for state fair trip)

- <u>Requirements:</u>
 The scrapbook should depict club activities and participation in community and county
 - The scrapbook should depict club activities and participation in community and county events.
 The book should include events only from the previous 4-H year (from October 1, 2017 to

The book should include events only from the previous 4-H year (from October 1, 2017 to September 30, 2018).
 When registering, please register under the club name.

PREMIUM SCHEDULE

Please use the following table to determine the	premiums a	warded for	exhibit ribbon	placements
Project Area	Blue	Red	White	•
Banner, Community Pride	\$15.00	\$12.00	\$10.00	
Scrapbook	10.00	8.00	6.00	
Cloverbud / Participation	1.00			
Demonstrations	4.00	2.50	1.50	
Cat, Dog, Pet, with animal	4.00	2.50	1.00	
General Exhibits	3.00	2.00	1.00	
Beef, Dairy, Horse	10.00	7.00	5.00	
Beef cow/calf, Dairy Herd	12.00	10.00	8.00	
Sheep, Swine, Goats	7.00	5.00	3.00	
Advanced Swine	10.00	7.00	5.00	
Poultry, Rabbits, Llama	4.00	2.50	1.00	
Showmanship	5.00			
Fashion Review	3.00			

* Cloverbuds will receive a special ribbon and premium for successful completion of and display of their projects. Standard ribbon colors do not apply to Cloverbud exhibits.

PUBLIC PRESENTATIONS

DEMONSTRATIONS	
Grades 9+ - Individual	Grades 3-5 - Individual
Grades 9+ - Team	Grades 3-5 - Team
Grades 6-8 - Individual	Cloverbud - Individual
Grades 6-8 - Team	Cloverbud - Team
LIVESTOCK DEMONSTRATIONS	<u>S</u>
Grades 9+ - Individual	Grades 6-8 - Team
Grades 9+ - Team	Grades 3-5 - Individual
Grades 6-8 - Individual	Grades 3-5 - Team
ILLUSTRATED PRESENTATIONS	8
Grades 9+ - Individual	Grades 6-8 - Team
Grades 9+ - Team	Grades 3-5 - Individual
Grades 6-8 - Individual	Grades 3-5 - Team
YOUTH IN ACTION DEMONSTR	ATIONS
Grades 9+ - Individual	Grades 6-8 - Team
Grades 9+ - Team	Grades 3-5 - Individual
Grades 6-8 - Individual	Grades 3-5 - Team

Requirements:

DEMONSTRATIONS

- **Demonstration** / **Illustrated presentations** may be related to any project that the member is enrolled in or to any area of interest or expertise the 4-Her has. Presentations may be an individual or a

two-person team. Individual presentations shall not exceed 15 minutes in length and team presentations should not exceed 25 minutes in length.

- Demonstrations are an oral presentation that includes actually demonstrating the hands-on steps required to accomplish a task or process. This most often includes the use of physical objects and actual doing or showing. For example, a demonstration could involve using bedding plants, potting soil and related items to demonstrate how to plant a flower pot. At the end of the Demonstration there should be something of a "finished product." Demonstrations may also include the use of supporting visuals like posters, charts or overhead transparencies. Supporting visuals can include technology based options like presentation software (i.e. MS PowerPoint). However, the focus of the Demonstration should be on the "doing," not the supporting visuals.

- Illustrated Presentations are an oral presentation that presents an idea, concept, viewpoint or experience in an educational or informative format. For example, an Illustrated Presentation could be a report on leadership lessons learned through a trip to Washington, D.C. or an educational presentation that explores sustainable energy options. Illustrated Presentations most often consist of interaction with supporting visuals like posters, charts or overhead transparencies. Supporting visuals can include technology based options like presentation software (i.e. MS PowerPoint). Supporting visuals may include tangible items, but generally little or no activity takes place with the item.

- Youth in Action presentations are interactive, continuous presentations that are approximately 45 -50 minutes in length. Topics selected for a Youth in Action demonstration may be related to a project in which the member is enrolled or to any other area of interest or expertise the member has. Involving the audience in the process is the primary focus of Youth in Action and constitutes a major portion of the evaluation results.

- Presentation Software (i.e. MS PowerPoint) may be used for both Demonstrations and Illustrated Talks. If Presentation Software is used in a Demonstration, the presentation software should supplement the Demonstration (hands-on demonstrating should still be the basis of the entry). If used for an Illustrated Talk, the presentation software can be the basis for the entire talk; however the member must interact with the presentation and information - not just step to the side and let the presentation play. (Self-presenting entries created with presentation software should be burned on to a DVD and entered in the "Video" class.)

Special NOTE: If presentation software is utilized in either a Demonstration or an Illustrated Talk, the 4-H'er is responsible for securing any equipment necessary for judging. Extension staff may be able to assist in this process, but it is the responsibility of the exhibitor to contact Extension staff WELL BEFORE the scheduled judging.

NOTE: 4-H'ers who complete a Public Presentation at the State Fair will receive a \$30 cash award. These payments are made in October. 4-H'ers must be grade eligible to participate at the State Fair.

ANIMAL SCIENCE PROJECTS* Animal Science is, for many, the main focus of their participation in the 4-H. Animal science projects are focused on the care, well-being, and maintenance of livestock and live animals, and most of these project involve the exhibition of a live animal. This is the largest section of the premium book, and there are many classes for entry within each animal. More information is available online at http://www.extension.umn.edu/youth/mn4-H/projects/animal-science/. The following are the projects and classes available in the area of Animal Science:

BEEF

Birth Dates	
Spring Calf	Jan. 1-April 30, 2019
Fall Calf	Sept.1-Dec. 31, 2018
Summer Yearling	May 1-Aug. 31, 2018
Junior Yearling	Jan. 1-April 30, 2018
Senior Yearling	Sept. 1-Dec. 31, 2017
Cow/Calf	Calf born on or after January 1, 2019
Prospect Calf	January 1-April 30, 2019
Market Beef/Market Heifer	Born on or after January 1 to August 31, 2018
Dairy Steer	Born on or after January 1 to August 31, 2018

BREEDING HEIFER

Combined (registered & commercial) Use the following Classes and birth dates above to indicate the age of your project animal(s):

Beef - Spring Calf	Beef - Junior Yearling
Beef - Fall Calf	Beef - Senior Yearling

Beef - Summer Yearling

<u>Requirements:</u> - Beef heifer ownership ID forms and/or lease agreements must be on file in the County/Regional Extension 4-H Office by May 15th of the current year.

- Spring calf can be weaned or sucking, but cannot be part of the cow/calf project.

MARKET BEEF

Beef - Market Steer Beef - Market Heifer

<u>Requirements:</u>

- Recommended minimum weight for State Fair is 1,000 pounds; recommended maximum weight is 1,500 pounds. .

DAIRY STEER

Beef Dairy Steer (crossbred or purebred)

Requirements:

- Recommended minimum weight for State Fair is 1,000 pounds; recommended maximum weight is 1,600 pounds. Pure Breed Dairy Steers must be 100% dairy breed. These breeds will be accepted without registration papers Ayrshire, Brown Swiss, Guernsey, Holstein, and Jersey. Milking Shorthorn dairy steers must be registered with American Milking Shorthorn Society and not carry the "S" suffix.

- Dairy Steers showing permanent teeth may be shown, but they can place no higher than a red ribbon and they will not be eligible for State Fair or auction.

- A Crossbred Dairy Steer Division has been added. Crossbred Dairy Steers must be from the following breeds in any combination: Ayrshire, Brown Swiss, Guernsey, Holstein, Jersey, Milking Shorthorn, Montebeliarde, Normande, Red & White Holsteins, Norwegian Red and Viking Red

(Swedish, Danish & Finnish Red). COW AND CALF Beef - Cow and Calf Pair

PROSPECT_CALF

Prospect - Heifer Calf **Requirements**

- Feeder Calf can be weaned or sucking, must be castrated, bull calves are not eligible for this class. This calf cannot be used as part of another project. (ex. Cow/Calf, Spring Calf)

Prospect - Steer Calf

Cloverbud Beef Poster

CLOVERBUD BEEF

Cloverbud Beef

BEEF SHOWMANSHIP

Jr Beef Showmanship - 8th grade & below Sr. Beef Showmanship – 9th grade & above

DAIRY

9
18
17
016
)15
1 01

All Breeds - Registered and Grade

Use the following Classes, birth dates above to indicate the age of your project animal(s):

Dairy - Calf (Fall & Winter calves)

Dairy - Junior Yearling (Summer & Spring yearlings) **Dairy** - Senior Yearling (Winter & Fall yearlings)

Dairy - Two-Year-Olds (Jr. & Sr.)

Dairy - Cow - Three Years & Older (may show as many aged cows as you want but no 2

cows the same age)

Dairy - Dry Cow Requirements:

- You may show one of each age category animal. Put the animal in the same class but list them separately on the registration form. For example: Fall calf, Winter calf. When showing in a combined class you will need another 4-H'er or family member to show that animal.

- Senior Yearlings that have calved must compete in the two-year-old cow class.
- Advanced classes must show a complete butterfat record for 305 days.

DAIRY PRODUCTION Dairy Production

Requirements:

Exhibitors may enter any two-year-old or older animal currently enrolled in central processed DHIA record at the time of fair. Add information to animal entry. The ribbon awards will be based on the value of product in the last completed lactation based on 305 days M.E. Only official verified central processed DHIA record will be considered for this recognition. The value of the milk produced will determine the ribbon placing, not milk yield.

DAIRY HERD Dairy Herd

Requirements:

1 cow with 450 lbs. fat record and 2 other animals, calf or yearling from cows owned by exhibitor. All 3 must be shown in 4-H classes by 1 exhibitor.

Cloverbud Dairy Poster

CLOVERBUD DAIRY

Cloverbud Dairy

- **BEEF SHOWMANSHIP** Jr. Dairy Showmanship - 8th grade & below
 - Sr. Dairy Showmanship 9th grade & above GOAT

BIRTH DATES:	
Junior Doe Kid	А
Jr. Buck (no state trip)	U
Senior Doe Kid	Ja
Dry Yearling Doe	В
Milking Yearling Doe	В
Milking Two-Year-Old Doe	В
Milking Three-Year-Old Doe	В
Milking Four-Year-Old Doe	В
Milking Five-Year-Old+ Doe	В

pril 1 to June 30, 2019 Inder 6 mo. of age at fair anuary 1 to March 31, 2019 orn in 2018 orn in 2018 orn in 2017 orn in 2016 orn in 2015 orn in 2014 or before

DAIRY GOAT

The following breeds are eligible: Alpine, Lamancha, Nubian, Oberhasli, Saanen, Toggenburg, Recorded Grades, Nigerian Dwarfs, Sables, Unrecorded grades. Note: For safety reasons all dairy goats must be dis-budded/dehorned. Regrowth of less than 1 inch allowed.

Use the following Classes and birth dates above to indicate the age of your project animal(s):

Dairy Goat - Junior Doe Kid Dairy Goat - Senior Doe Kid

- Dairy Goat Dry Yearling Doe Dairy Goat Milking Yearling Doe
- Dairy Goat Milking Two-Year-Old Doe

Dairy Goat - Milking Doe - Three or Four Years Old Dairy Goat - Milking Doe - Five Years and Older

Dairy Goat - Jr. Buck No State Fair Trip

DAIRY GOAT SHOWMANSHIP

Jr. Dairy Goat Showmanship (8th grade & below) Sr. Dairy Goat Showmanship (9th grade & above)

	Market Goat (altered male or female)	Dec 1, 2018– April 30, 2019
	Dairy Market Goat (altered male)	Dec. 1, 2018 – April 30, 2019
	Sr. Yrlg. Breeding Doe (never kidded)	Dec. 1, 2017-March 31, 2018
	Jr. Yrlg. Breeding Doe (never kidded)	April 1, 2018-Aug. 31, 2018
	Fall Yrlg. Meat Breeding Doe (never kidded)	Sept. 1, 2018-Nov. 30, 2018
	Sr. Meat Breeding Doe Kid	Dec. 1, 2018-Feb. 28, 2019
	Jr. Meat Breeding Doe Kid	March 1, 2019-May 31, 2019
+.	n Duamu agata (all bugada) and alagaified as Most (Coata

Note: Pygmy goats (all breeds) are classified as Meat Goats.

MARKET GOAT

The following breeds are eligible: Angora, Boer, Cashmere, Fainting, Pygmy, dairy breeds & crosses

Meat Market Goat - Altered Male - No Bucks

Meat Market Goat - Female

Dairy Market Goat - Altered Male - No Bucks

MEAT BREEDING DOE

Meat Goat - Sr Yrlg. Breeding Doe reg. or grade (never kidded)

Meat Goat - Jr. Yrlg. Breeding Doe, reg. or grade (never kidded)

- Meat Goat Fall Yrlg. Breeding Doe, reg. or grade (never kidded)
- Meat Goat Sr. Breeding Doe Kid Meat Goat - Jr. Breeding Doe Kid

NOTE: FOR SAFETY REASONS, ALL MARKET GOATS MUST BE DEHORNED/DIS-BUDDED RE-GROWTH MUST NOT EXCEED 1 INCH. DOES SHOWN IN MARKET CLASSES MUST BE DISBUDDED IN ACCORDANCE WITH MARKET ANIMAL RULES. CUT (SAWS) OFF HORNS ARE NOT PERMITTED. MEAT BREEDING DOES MAY HAVE HORNS, AND THEY DO NOT NEED TO BE CAPPED OR BLUNTED. HOWEVER, IF AN ANIMAL IS DEEMED A SAFETY CONCERN AT THE DISCRETION OF THE COM-MITTEE, ADDITIONAL SAFETY MEASURES MAY BE REQUIRED.

<u>Requirements</u>: Market animals must be a minimum of 40 lbs., but not exceed a maximum of 110 lbs. by state fair.

CLOVERBUD GOAT Cloverbud Goat

Cloverbud Goat Dairy Poster

Cloverbud Goat Meat Poster **MEAT GOAT SHOWMANSHIP**

Jr. Meat Goat Showmanship – 8th grade & below Sr. Meat Goat Showmanship – 9th grade & above

DOG

DOG OBEDIENCE

Obedience - Foundation Obedience - Beginner

- Obedience Graduate Beginner
- Obedience Novice
- Obedience Graduate Novice
- Obedience Pre-Open
- Obedience Open
- Obedience Graduate Open
- Obedience Pre-Utility
- Obedience Utility
- Obedience Veteran
- Obedience Brace Beginner Score Card will be used in judging Obedience - Four-Dog Team - Graduate Beginner Score Card will be used in judging.

DOG RALLY

- Rally Foundation Rally Pre-Novice
- Rally Novice
- Rally Pre-Advanced
- Rally Advanced
- Rally Excellent Rally – Veterans

DOG AGILITY

- Agility Beginner Agility Elementary
- Agility Intermediate
- Agility Senior

Dogs participating in agility must take classes on agility and follow rules in the MN Show Guide-Agility, and sign a release form, before the county fair.

CLOVERBUD DOG

Cloverbud Dog F

DOG SHOWMANSHIP

Junior Novice - Grades 3-8

Junior Open - 4-H'ers that have achieved a blue ribbon in Junior Novice must move to this

Cloverbud Dog Poster

Senior Novice - Grades 9+

Senior Open - 4-H'ers that have achieved a blue ribbon in Senior Novice must move to this class.

Requirements:

clas

- A dog may be shown in the dog show or the pet show, not both!
- 4-H'ers 3rd grade and up are eligible for county and state dog show.

- 4-H'ers shall exhibit in the classes corresponding to the level of training they and their dog have received. Additional information, class requirements and rules/regulations can be found in the Minnesota 4-H Agility, Obedience, Rally and Showmanship rules and guidelines (4 separate publications) available on the MN 4-H dog project Website www.4-H.umn.edu/projects/animalscience/dog/

- All dogs must be vaccinated according to the requirements listed on the MN 4-H Dog Project ID Affidavit and Vaccination Form.

HORSE SHOW

- Horse Showmanship at Halter, grades 6+ Horse - Showmanship at Halter, grades 3-5 Horse - English Equitation, Hunt/Saddle Seat, grades 6+ Horse - English Equitation, Hunt/Saddle Seat, grade 3-5 Horse - English Pleasure, grades 6+ Horse - English Pleasure, grades 3-5 Horse - Western Horsemanship, grades 6+ Horse - Western Horsemanship, grades 3-5 Horse - Western Pleasure, grades 6+ Horse - Western Pleasure, grades 3-5 Horse - Trail Class, grades 6+ Horse - Trail Class, grades 3-5 Horse - Pole Weaving, grades 6+ Horse - Pole Weaving, grades 3-5 Horse - Jumping Figure 8, grades 6+ Horse - Jumping Figure 8, grades 3-5 Horse - Key Race, grades 6+ Horse - Key Race, grades 3-5 Horse - Barrel Race, grades 6+ Horse - Barrel Race, grades 3-5 Horse - Driving Horse, grades 6+ Horse - Driving Horse, grades 3-5
- Horse Driving Team

Requirements: - HORSE HELMET POLICY

All 4-H'ers participating in any 4-H sponsored mounted/driven activity are required to wear properly fastened ASTM/SEI approved protective headgear. Helmet use is required when mounted. This policy also extends to 4-H volunteers when they are working with 4-H youth in a 4-H volunteer role during mounted activities.

HORSE

Additional information can be found on www.4-H.umn.edu/projects/animal-science/horse.

- Classes may be combined or split depending on number of entries.

A horse may be used only once in any event per show. Age, grade or type divisions are considered class divisions and not separate events. The horse may be used in an additional non-qualifying class in the same event. For example :

a) If a member shows in Western Pleasure another member may not also use the same horse for Western Pleasure. The second member may use the horse in other events, such as Western Horsemanship or English Pleasure.

b) If a member shows a horse in Barrels another member may not also use the same horse for a Barrel class. The second member may use the horse for other game events, such as Key Race

c) If a member shows in English Pleasure another member that is too young to qualify for state show may also show in English Pleasure.

If riding 2 horses, points are counted toward either games or performance classes. Points are not combined for the rider.

- Each horse is allowed 1 premium, but will receive ribbons in all classes.

State Horse Show Rules: 1. Only Senior 4-H'ers are eligible.

Points are counted on one horse per Senior 4-H'er

3. Points are counted on blue ribbons only.

4. If a 4-H'er qualifies for 2 State Horse Show Trips, they will choose the trip they want and the next in line of the one they did not choose will be offered.

5. If there is an ineligible rider who places, that rider's points will go unassigned. Reasons for ineligibility include late ID of animal without exemption, late enrollment, etc. For an example of this rule:

Example: County Points

Example. County rounds	
Barrels results	Western Pleasure
Sasha 1st blue	Jane 1st blue
ane 2nd blue	Bart 2nd blue
Bart 3rd blue	Sasha 3rd blue
Oliver 4th blue	Oliver 4th blue

NAME	BARRELS	WESTERN PLEASURE	TOTAL
Sasha	6	4	10
Oliver	3	3	6
Bart (Inel.)	XX	XX	XX
Jane	5	6	11

Selection of State Trip Winners

Pennington County 4-H Horse enrollment will be finalized May 15. The State 4-H Horse Show Trips will be selected as follows:

Even Distribution between Pleasure and Games

* Even distribution of your quota between games and pleasure: if county has odd number of quota trips then extra trip goes to discipline with most participation.

Points will be awarded as follows:

1st - 6, 2nd - 5, 3rd - 4, 4th - 3, 5th - 2, 6th - 1

Tie Breakers

1. Person with the most 1st places.

Person with the most 2nd places.

Person with the most 3rd places

Draw out of a hat.

Please note: classes for points cannot be changed from the time you send your registration into the Pennington County Extension Office. Please sign up for anything you might be participating in. You may drop a class during the show, but you may not add.

Ribbons: In Performance & Games, ribbons will be awarded by the judge according to quality of performance

CLOVERBUD HORSE

Cloverbud Horse - Western Pleasure Cloverbud Horse - Barrels Requirements

Cloverbud Policy: An adult must be in control of the horse at all times. Failure to adhere to the policy may result in disqualification from the show.

Cloverbud Horse - Showmanship

Cloverbud Horse - Poster

Cloverbuds must follow the helmet rule.

- Cloverbuds are not required to ID their horse and can show a horse already participating in the county show.
- Cloverbuds can compete in any or all of the above Cloverbud Horse classes. "Cloverbud Horse" counts as 1 project toward their limit of 5 regardless of how many horse classes they do.

HORSE TRAINING

Horse Training - Steps 1-6

HORSE ACHIEVEMENT

Horse Achievement

HORSE RELATED

Premium: Blue - \$3, Red, \$2, White - \$1

Horse Related - Grades 6+ Horse Related - Grades 3-5

Requirement:

- Must be enrolled in the Horse project to exhibit in this division

- Exhibits may be a model, poster, scrapbook, essay and/or article. The exhibit should show or explain something the 4-H member has made, done or learned in the project.
- Exhibits are conference judged with the exhibitor present.

HORSELESS HORSE

Premium: Blue - \$3, Red - \$2, White - \$1 Horseless - Grades 6+

Horseless - Grades 3-5

Requirement:

- Exhibits may be a model, poster, scrapbook, essay and/or article. The exhibit should show or explain something the 4-H member has made, done or learned in the project.

- Exhibits are conference judged with the exhibitor present.

LLAMA

Showmanship (Required) Obstacle Course

Poster

Alpacas may also be exhibited at the county fair in these levels

Birthdates: 4-H Llama projects must be born prior to January 1, 2019.

Requirements: No sexually intact male above 18 months is eligible for exhibition.

All castrated males born prior to January 1, 2019 are eligible for exhibition.

All females born prior to January 1, 2019 are eligible for exhibition.

CLOVERBUD LLAMA

Cloverbud Llama

Cloverbud Llama Poster POULTRY

CHICKENS

Chickens - Market pen of two males or two females - must be hybrid

- Chickens Breeding pen of one male & two females must be purebred
- Chickens Bantam Breeding pen of one male & two females must be purebred
- Chickens Egg production pen of two pullets white egg layers. Must be hybrid Chickens - Egg production pen of two pullets, brown egg layers, must be commercial purebred or hybrid (hybrid preferred)

Note: For breeds with colored eggs, check the color of the ear lobes: white or pale mean a white layer; red or dark mean brown layers. Breeding pens are ineligible for Auction.

DOVES

Doves - Purebred breeding pair

DUCKS

- Ducks Market pen of two males or two females
- Ducks Breeding pen of one male & two females
- Ducks Bantam Breeding pen of one male & two females
- GEESE Geese - Market pen of two males or two females

Geese - Breeding pen of one male & two females

GUINEA

- Use the following Classes, with the Divisions to indicate the type of your project animal(s). Note: ONLY Pearls, Whites and Lavender breeds can be shown:
 - Guinea Market pen of two males or two females same breed

Guinea - Breeding pen of one male & two females - same breed

PIGEONS

- Pigeons Utility
- Pigeons Fancy
- Pigeons Flying

Note: A pair consists of 1 male and 1 female of the same breed at least 1 year old.

TURKEYS - DOMESTIC ONLY

Turkeys - Market pen of two males or two females

Turkeys - Breeding pen of one male & two females

POULTRY INTERVIEW

Jr. Poultry Interviews - Grades 8 & below

Sr. Poultry Interviews - Grades 9 & above

Requirements:

-Exhibitors at the Junior level will be asked a minimum of 4 questions relating to their selected animal, their involvement in the project area, and their knowledge in the project area. Exhibitors at the Senior level will be asked a minimum of 5 questions on the same topics.

-Exhibitors will be judged based on the content of their answers and on their ability to effec-

tively communicate their answers. It is strongly suggested that exhibitors practice interviews. Sample judging forms are available at this address: http://www.extension.umn.edu/youth/mn4-H/projects/animal-science/poultry/

POULTRY POSTER

Poultry Poster

POULTRY SHOWMANSHIP Poultry Showmanship

CLOVERBUD POULTRY

Cloverbud Poultry

OTHER POULTRY

Show & Hobby (other fowl) - pen of one male & one or two females. Birds must have hatched before Jan. 1. Not eligible for State Fair Trip. Requirements:

Cloverbud Poultry Poster

- Poultry exhibited must be of this year's hatch (except advanced classes). All, except waterfowl and pigeons, must have health certificate.

- Breeding classes will be judged on breed characteristics using the American Standard of Perfection as a guide.

- White egg layers must be hybrid. Brown egg layers must be commercial purebred or hybrids: hybrids are preferred.

RABBITS

4 CLASS - SMALL BREEDS

- Rabbit Small Breed Purebred Senior Buck over 6 months of age Rabbit Small Breed Purebred Senior Doe over 6 months of age
- Rabbit Small Breed Purebred Junior Buck under 6 months of age
- Rabbit Small Breed Purebred Junior Doe under 6 months of age

Non-purebred not eligible for state fair

- Rabbit Small Breed Non-Purebred Senior Buck over 6 months of age
- Rabbit Small Breed Non-Purebred Senior Doe over 6 months of age
- Rabbit Small Breed Non-Purebred Junior Buck under 6 months of age
- Rabbit Small Breed Non-Purebred Junior Doe under 6 months of age

4 Class (small) rabbit breeds include Dutch, Florida White, Holland Lop, Jersey Wooly, Mini Lop, Mini Rex, Netherland Dwarf, Polish, Rex, American Fuzzy Lop, American Sable, Dwarf Hotot, English Angora, French Angora, Satin Angora, Belgian Hare, Britannia Petite, Standard Chinchilla, Harlequin, Havana, Himalayan, Lilac, Silver, Lion Head, Silver Marten, English Spot, Rhinelander, Thrianta and Tan.

6 CLASS - LARGE BREEDS

be judged according to ARBA standards.

after May 15 are not eligible for State Fair)

Fryers or meat pens may not be leased.

Cloverbud Rabbit

RABBIT SHOWMANSHIP

CAVIE (No State Fair Trip)

Cavie - Senior Sow

Cavie - Junior Sow

Cavie - Intermediate Sow

Rabbit Showmanship

Requirements:

RUNNING BREEDS

MARKET RABBIT

CLOVERBUD

RABBIT POSTER

Rabbit Poster

- Rabbit Large Breed Purebred Senior Buck over 8 months of age
- Rabbit Large Breed Purebred Senior Doe over 8 months of age
- Rabbit Large Breed Purebred Intermediate Buck 6-8 months of age
- Rabbit Large Breed Purebred Intermediate Doe 6-8 months of age

Rabbit - Large Breed - Non-Purebred Senior Buck over 8 months of age Rabbit - Large Breed - Non-Purebred Senior Doe over 8 months of age

Rabbit - Large Breed - Non-Purebred Intermediate Buck 6-8 months of age

Rabbit - Large Breed - Non-Purebred Intermediate Doe 6-8 months of age

Rabbit - Large Breed - Non-Purebred Junior Buck under 6 months of age

ish Giant, Hotot, English Lop, Palomino, Checkered Giant, French Lop and Silver Fox.

6 Class (large) rabbit breeds include New Zealand, Satin, American Giant Angora, Bevern, Califor-

nia, Champagne Dargent, American Chinchilla, Giant Chinchilla, Cinnamon, Crème Dargent, Flem-

- Each rabbit must be permanently tattooed in the left ear for identification purposes

All breeds recognized by the American Rabbit Breeders Association are eligible. Rabbits will

- Rabbits must be owned & ID affidavits submitted to Extension Office by May 15 (Jr. born

Rabbit - Large Breed - Non-Purebred Junior Doe under 6 months of age

- No crossbred breeding classes will be conducted at State Fair.

Rabbit - Running Breed - Senior Buck over 8 months of age

Rabbit - Running Breed - Senior Doe over 8 months of age

Rabbit - Running Breed - Junior Doe under 6 months of age

Requirements: Breeding Rabbit requirements apply to Running Breeds Running Breeds include Checkered Giant, English Spot, Rhinelander and Tan

Market Rabbit - Single fryer, 3-1/2 to 5-1/2 pounds, not over 70 days old

Cavie - Senior Boar (over 6 months of age and more than 32 oz)

Market Rabbit - Pen of three fryers, 3-1/2 to 5-1/2 pounds, not over 70 days old

Cavie - Intermediate Boar (up to 6 months of age or over 22 oz to and including 32 oz)

Cavie - Junior Boar (up to 4 months of age, minimum weight of 12 oz to and including 22 oz)

Cloverbud Rabbit Poster

Rabbit - Running Breed - Intermediate Buck 6-8 months of age Rabbit - Running Breed - Intermediate Doe 6-8 months of age Rabbit - Running Breed - Junior Buck under 6 months of age

- Rabbit Large Breed Purebred Junior Buck under 6 months of age
- Rabbit Large Breed Purebred Junior Doe under 6 months of age Non-purebred not eligible for state fair

2019

Requirements.

 Will be judged according to the ARBA rules for Standard of Breeds and will be judged after rabbit judging. There are no State Fair Trips awarded in Cavies. This is an exhibition class only.
 There will be no showmanship in this class.

SHEEP

BIRTH DATES

January Ewe Lamb February Ewe Lamb March Ewe Lamb Yearling Ewe

e Lamb Born in February of current year
 Born in March of current year
 Born on or after January 1 of previous year and must not show evidence of four permanent incisors.

Born in January of current year

Born on or after January 1 of current year

BREEDING EWE

Market Lamb

Use the following Classes, with the Divisions (breeds) and birth dates above, to indicate the age of your project animal(s):

Sheep - Ewe Lamb born on or after Jan. 1 of current year (not eligible for market auction) Sheep - Yearling Ewe

MARKET LAMB

Market Lamb Ewe

Market Lamb Wether

<u>Requirements:</u>

- Recommended minimum weight for State Fair is 105 pounds; recommended maximum weight is 170 pounds.

CLOVERBUD SHEEP Cloverbud Sheep

Cloverbud Sheep Poster

SHEEP SHOWMANSHIP

Jr. Sheep Showmanship 8th grade & below Sr. Sheep Showmanship 9th grade & above

SWINE

Market Gilts will be shown at State Fair.

(Note: Champion barrows and gilts will never compete and auction limitations will be in place.) BIRTH DATES:

January Gilt	Born in January of current year
February Gilt	Born in February of current year
March Gilt	Born in March of current year
Market Barrow	Born on or after January 1 of current year. Recommended farrow date
	of February 1 or after.
Market Gilt	Born on or after January 1 of current year. Recommended farrow date
	of February 1 or after.

Use the following Classes, with the Divisions (breeds) and birth dates above, to indicate the age of your project animal(s):

BREEDING GILTS

Swine - Gilt born on or after January 1 of current year (not eligible for market auction)

BARROW/MARKET GILT

Swine - Market Barrow

Swine - Market Gilt

- Born on or after Feb. 1 to be State Fair eligible. (If you are only interested in the market auction and sure you are not attending the State Fair, we encourage your hog to be born before Feb 1 and early enough to weigh approx. 240 lbs by sale day.) *Requirements*:

- Recommended minimum weight for State Fair is 220 pounds; maximum State Fair weight is 300. Market barrows and market gilts weighing less than 220 pounds will show in their own class "Super Lightweights" and those 301 pounds and over will show in their own class "Super Heavy-weights" and will be eligible for blue, red or white ribbons and are not eligible for champions. **ADVANCED SWINE**

Swine - Sow with litter two to five weeks old. Not eligible for State Fair.

<u>OTHER</u>

Swine - Pot Belly Pig (not eligible for state fair)

CLOVERBUD SWINE

Cloverbud Swine Poster

SWINE SHOWMANSHIP

Sr. Swine Showmanship – 9th grade & above Jr. Swine Showmanship – 8th grade & below

SCIENCE OF ANIMALS EDUCATIONAL EXHIBITS

This project area is modeled after the 2015 Poultry exhibits when the Avian Flu outbreak prevented the exhibition of live birds. It offers a chance to research animals and to present findings in creative ways. Exhibit suggestions can be found at the end of this section. Health Breeding

<u>i leann</u>	Dieeding
Health Exhibit - Beef	Breeding Exhibit - Beef
Health Exhibit - Dairy	Breeding Exhibit - Dairy
Health Exhibit – Goat - Dairy	Breeding Exhibit – Goat - Dairy
Health Exhibit – Goat - Meat	Breeding Exhibit - Goat - Meat
Health Exhibit - Poultry	Breeding Exhibit - Poultry
Health Exhibit - Rabbits	Breeding Exhibit - Rabbits
Health Exhibit – Sheep	Breeding Exhibit – Sheep
Health Exhibit – Swine	Breeding Exhibit – Swine
Production	Zoonotics Exhibit
Production Production Exhibit - Beef	Zoonotics Exhibit Zoonotics – Beef
Production Exhibit - Beef	Zoonotics – Beef
Production Exhibit - Beef Production Exhibit - Dairy	Zoonotics – Beef Zoonotics – Dairy
Production Exhibit - Beef Production Exhibit - Dairy Production Exhibit - Goat - Dairy	Zoonotics – Beef Zoonotics – Dairy Zoonotics – Goat - Dairy
Production Exhibit - Beef Production Exhibit - Dairy Production Exhibit - Goat - Dairy Production Exhibit - Goat - Meat	Zoonotics – Beef Zoonotics – Dairy Zoonotics – Goat - Dairy Zoonotics – Goat - Meat
Production Exhibit - Beef Production Exhibit - Dairy Production Exhibit - Goat - Dairy Production Exhibit - Goat - Meat Production Exhibit - Poultry	Zoonotics – Beef Zoonotics – Dairy Zoonotics – Goat - Dairy Zoonotics – Goat - Meat Zoonotics – Poultry

Other

Other Exhibit - Beef Other Exhibit - Dairy Other Exhibit - Goat - Dairy Other Exhibit - Goat - Meat

Exhibit Suggestions:

 Items constructed (such as feeding systems or show equipment) or science exhibits focusing on one of the four divisions listed above.

Other Exhibit - Poultry

Other Exhibit - Rabbits

Other Exhibit - Sheep

Other Exhibit - Swine

- These projects may be enhanced with 3-dimensional displays, posters or notebooks

- Zoonotics was a new category in 2018 and is of great interest at the state level. Exhibits in this area are strongly encouraged

State Fair trips will be available. Exhibits will be judged during Livestock Weekend and 4-H'ers may exhibit both an animal and a Science of Animal Educational Exhibit.

GENERAL 4-H PROJECTS

General Exhibits is a broad category that captures all other project areas other than demonstrations, club activities, and animal science. The following are the specific projects available for the entry of general exhibits:

* <u>AEROSPACE</u>

Aerospace - Grade 9+

Aerospace - Grade 6-8

Aerospace - Grade 3-5

<u>Requirements:</u>

- Flyable models should be ready for flight (do not include fuel); recovery system should be in place and operative.

- Members should be familiar with safety codes in 4-H Curriculum.

Exhibit Suggestions:

- Flyable models built from kit or your own design.
- Non-flyable models built from kit or your own design.
- Display of other equipment needed for aerospace project.
- A rocket launch

* BICYCLE

Bicycle - Grade 9+

Bicycle - Grade 6-8

Bicycle - Grade 3-5

Exhibit Suggestions:

- Display showing types of bikes, parts of a bike, maintenance, traffic rules, bicycling hazards, how to wear a helmet, equipment used to teach others about bike repair or first aid, etc.

- Notebook or picture story of a bike rodeo or other bike event you helped with, or research on some other aspect of bicycling that was presented to a class or service club.

* <u>CAT</u>

Cat - Grade 9+

- Cat Grade 6-8
- Cat Grade 3-5

Cat - Exhibit with Cat

<u>Requirements:</u>

- A cat may be entered with the exhibit. The exhibitor must maintain control of the cat at all times, and the cat must be taken home after conference judging. If selected, the cat does not go to the State Fair.

Exhibit Suggestions:

- Educational exhibits may include models, diagrams or pictures. Members must have a photograph of themselves with their cat shown on display or poster. Be prepared to answer questions about your cat and its care.

CHILD & FAMILY DEVELOPMENT

Child & Family Development - Grade 9+

Child & Family Development - Grade 6-8

Child & Family Development - Grade 3-5

Requirements:

- Exhibitors should be prepared to discuss, in conference judging, the age and other characteristics of the child for whom the exhibit is intended and how the exhibit contributes to the child's growth, development and well-being.

- If the exhibit is designed to be interactive with children the item is to be used with children before exhibiting and a photograph of this activity must accompany exhibit. Signs of use will not detract from the placing of the exhibit.

Exhibit Suggestions:

- Toy, game, puzzle, puppets, art/craft materials, etc., made from new or recycled/throw-away material.

- Babysitting kit/travel kit/rainy day kit, including at least one item made by exhibitor.

- Original book, story, poem, song, play, cookbook, audio or video tape and narrative, activity book, safety manual for children, file about children and/or families.

- Scrapbook, photographs, items, reports, video, etc., on family heritage with description of what was learned about self and family.

- A creatively developed program and/or item used for or with a person with a special need (gifted, developmentally delayed, physically impaired, etc.).

* <u>CITIZENSHIP</u>

Citizenship - Grade 9+

Citizenship - Grade 6-8

Citizenship - Grade 3-5

Exhibit Suggestions:

- Three-ring binder, report binder or 3-sided display reporting on community projects and/or citizenship activities which you or your club completed under your leadership. Include plans of action as well as the evaluation of each.

- A written narrative and/or visual communication presentation of 8 to 10 minutes, using photos, video and/or slides, to show how you worked with others in your community to solve problems.

✤ <u>CLOTHING AND TEXTILES</u> Grade 9+ Clothes You Make Grade 3-5 Clothes You Make

Grade 6-8 Clothes You Buy

Grade 9+ Non Garment Exhibit

Grade 6-8 Clothes You Make Grade 9+ Clothes You Buy Grade 3-5 Clothes You Buy Grade 6-8 Non Garment Exhibit

Grade 3-5 Non Garment Exhibit Grade 9+ Fashion Revue Clothes You Make Grade 6-8 Fashion Revue Clothes You Make

Grade 3-5 Fashion Revue Clothes You Make

Grade 9+ Fashion Revue Clothes You Buy Grade 6-8 Fashion Revue Clothes You Buy

Grade 3-5 Fashion Revue Clothes You Buy

Clothes or Non Garment You Make Requirements:

- Each garment must include an information tag listing: pattern company name and number, fiber content of fabric and care instructions, member name and club. Contact the Extension office for an information tag.

- Garments may have been worn before showing but should be cleaned before exhibiting.
- Items constructed should be appropriate for skill level and experience of exhibitor. Exhibit Suggestions:

Grades 3-5

- A simple constructed garment (i.e. shorts, pants, top, jumper/dress). Garment can, but is not required to include any of the following: collar, set-in sleeves, buttons/button holes, gathers, tucks, pleats, zipper, or waistband.

- A non-garment project such as a pillow top, tote bag, chef's apron, backpack, etc. Grades 6-8

- A constructed garment (i.e. blouse, shirt, skirt, pants, sweatshirt, jumper, etc.) and can include any of the following if appropriate to 4-H'er's skill level and experience: collar/lapel, set-in or ragan sleeves, cuffs/ribbing, buttons, zipper, waistband, pockets, etc.

- Creative sewing such as wearable art, costume, purse, or use of techniques such as knitting, cross-stitch, etc. that have been incorporated into the garment.

- A garment mended, repaired, or recycled along with a photo of the original garment and the steps taken to mend, repair, or recycle.

Grades 9+

- A constructed garment appropriate to 4-H'er's skill level and experience. 4-H'er can use new fabrics, techniques, tailoring, etc. expanding on the grades 6-8 suggestions. - Creative sewing appropriate to the skill level and experience.

Clothes You Buy Exhibit Requirements:

- The purchased garment or outfit **must** be accompanied by an 8-1/2"x 11" binder with, at minimum, the following information:

a) Colored photo of member wearing the garment. Label photo with name, county, and color of complexion, hair and eyes.

b) Cost of garment. Explanation of why garment was purchased and examples of ways it will be used in existing wardrobe and include inventory of wardrobe.

- Garments may have been worn before showing but should be cleaned and pressed before exhibiting.

- For intermediate (grades 6-8) and advanced (grades 9 & up), exhibits should include a 22" x 28" poster expanding on information in the notebook. Possible ideas include cost comparisons, cost per wearing, wardrobe building, accessorizing, fabric structure, care, etc. For beginners (grades 3-5), a poster is optional.

Clothes or Non Garment You Buy Exhibit suggestions:

- A purchased garment that fits into your wardrobe plan.

- A poster showing cost comparisons, wardrobe building, accessorizing, care, etc. (required for intermediate and advanced, optional for beginner)

Fashion Revue Clothes You Make or Buy Requirements

- Participants may model any clothing they have constructed, restyled or purchased as a part of their 4-H clothing project.

Note: At State Fair, clothing exhibitors can use the same garment to participate in both Fashion Revue and regular clothing in the same year.

Revue and regular crouning in the same	z year.
* <u>CLOVERBUDS</u>	
Cloverbud Project Made at Home or a	t a Meeting (up to 3 projects)
Cloverbud - Dairy	Cloverbud Beef

Cloverbud - Dairy	Cloverbud - Beef
Cloverbud - Goat	Cloverbud - Dog
Cloverbud - Poultry	Cloverbud - Rabbit
Cloverbud - Sheep	Cloverbud - Swine
Cloverbud Demonstration - Individual	Cloverbud - Horse
Classed and a factor interaction of a state	4 II Th. C (C1

- Cloverbuds is an introductory program to the 4-H. The focus of Cloverbud participation in the fair is on gaining experience preparing and presenting their projects individually. As such, participation in the fair is non-competitive, and Cloverbuds who successfully exhibit their projects will receive a ribbon and premium as specified in the Exhibit Rules.

- Cloverbuds are permitted to submit entries into a maximum of 3 projects.

- Cloverbuds may participate in club projects provided they regularly participate in club events/attend club meetings. A group project completed by your Cloverbud club (e.g., Cloverbud Club Banner, Cloverbud Poster, etc.).

Any one item made by the Cloverbud member at a Cloverbud 4-H Club meeting, which may include: 3 cut flowers in a vase, a potted plant, vegetable creature or creation, a nutritious food snack, a simple item you made for your home like a pillow, placemat, etc., rock creature, paper bag puppet, 4 interesting objects of nature, tree leaf collection, display of insects, simple craft item, or anything else you can think of.

- For more information on Cloverbud animal projects, please see the desired animal in the Animal Science section of this book

No State Fair trips in this division.

Requirements:

Cloverbud members have completed kindergarten or grades 1-2.

* <u>COMPUTER</u>

Computer - Grade 9+ Computer - Grade 6-8

Computer - Grade 3-5

Requirements: - Computers may be used in judging, but emphasis is on documentation, screen print and summary. 4-H'ers are responsible for providing and securing any hardware used for judging; hardware may not be left on display.

- Reports and written summaries should be bound in a booklet or placed in a folder.

Exhibit Suggestions:

- Display showing the parts of a computer and how they work, consumer choices involved when buying a computer, how computer software can be put to use. Include statement of purpose, written plan for use, and examples of use.

- Program/software developed by the 4-H member including a statement of objectives and discussion of program. Program/software to be original or adapted, by the member, from an existing program.

★ CONSUMER EDUCATION

Consumer Education - Grade 9+

Consumer Education - Grade 6-8 Consumer Education - Grade 3-5

Requirements:

- Exhibitor should be able to explain his/her choices and the reasons for those choices. Exhibit Suggestions:

- Label comparison showing different types of labels and/or models of same included.

- Consumer comparison comparing several models of the same item, showing feature, costs, etc., with best item selected and reasons why.

CRAFTS & FINE ARTS

Note: Members enrolled in Creative Arts can exhibit in both Fine Arts and Crafts. CRAFTS

Crafts - Grade 9+

Crafts - Grade 6-8

Crafts - Grade 3-5

Exhibit Suggestions:

- For a beginner, choose a project that teaches new techniques. For advanced, choose a project requiring masterful craftsmanship

- Basket making, tie dye, beading, ceramics, leather tooling, calligraphy, work from kits, etc. Requirements:

- Each exhibit will be evaluated on its individual merit as a craft/kit.

- Emphasis is on the creative process and the employment of design elements and principles. The craft/kit exhibit develops from someone else's ideas and can be exactly replicated or replicated with modifications.

- All art objects must be appropriately finished. Exhibits will be disqualified if not ready for hanging, displaying, etc. (i.e. wire or hooks on paintings, bases for 3 dimensional work, etc.)

FINE ARTS

Fine Arts - Grade 9+

Fine Arts - Grade 6-8

Fine Arts - Grade 3-5 Exhibit Suggestions:

- For a beginner, choose a project that teaches new techniques. For advanced, choose a project requiring mastery.

- Original work (no kits) in drawing, painting, sculpture, print process, textiles, pottery, etc. Requirements:

- Each exhibit will be evaluated on its individual merit as an original fine art.

- Emphasis is on the creative process and the employment of design elements and principles. The fine art exhibit should show proof that it is developed from the 4-H'ers own ideas and imagination

- All art objects must be appropriately finished. Exhibits will be disqualified if not ready for hanging, displaying, etc. (i.e. wire or hooks on paintings, bases for 3 dimensional work).

* CORN Corn - Grade 9+

Corn - Grade 6-8

Corn - Grade 3-5

Requirements:

- Crop must be grown on your farm in the previous growing season

- Include 3 x 5 index card listing the variety.

Exhibit Suggestions:

- A two quart exhibit of shelled corn (no ear corn) must be placed in a clear 2 qt. jar or 2 clear 1 qt jars.

- An educational display illustrating plant reproduction, soils, plant growth factors, plant characteristics, growing and using plants, plant growth and food production, examples of a plant disease, and the life cycle of that disease explaining causes and control.

- May display ear corn (3 stalks) not eligible for state fair

- 3" diameter sheaf of current year's crop with flag leaf on.

bluegrass, reed canary grass, bromegrass, tame mustard or millet.

Dog - Exhibit with Dog (dog does not go to State Fair)

* SMALL GRAINS & LEGUMES

Small Grains & Legumes - Grade 9+

Small Grains & Legumes - Grade 6-8

Small Grains & Legumes - Grade 3-5

Requirements:

* <u>DOG</u>

Requirements:

the State Fair.

- Crops must be grown on your farm during the previous or current growing season. - Include 3 x 5 index card listing the variety.

Note: The Dog Show is a different project and can be found in the Animal Science section.

Exhibit Suggestions:

Dog - Grade 9+

Dog - Grade 6-8

Dog - Grade 3-5

- A two quart exhibit of any soybean or small grain variety from previous crop year, must be placed in a clear 2 qt. jar or 2 clear 1 qt. jars.

growth factors, plant characteristics, growing and using plants, plant growth and food production, examples of a plant disease, and the life cycle of that disease explaining causes and control.

- 1 quart sample of alfalfa, sweet clover, medium red clover alsike, birdsfoot trefoil, timothy,

- A dog may be entered with the exibit. The exhibitor must maintain control of the dog at all

times, and the dog must be taken home after conference judging. If selected, the dog does not go to

- An educational display illustrating one of the following ideas: plant reproduction, soils, plant

Exhibit Suggestions:

Educational exhibits may include models, diagrams or pictures.
 Examples: dog diseases, breeding, training, etc.

ELECTRIC
 Electric - Grade 9+

Electric - Grade 6-8

Electric - Grade 3-5

<u>Requirements:</u>

- A wiring diagram or schematic must accompany all electric and electronic exhibits *Exhibit Suggestions:*

- Working electrical item constructed for home, yard or farm.

- Diagram of wiring in your home/farm showing switch locations, fuse boxes, wire size, capaci-

ties, fuse sizes, total bulk wattage, appliance wattage, number of circuits and type of wiring installation. - Electronic item built from kit, plan, or own design with an explanation of what it is and how it is used.

-Display ideas: Careers in electrical field, electrical experiment (may or may not have worked), educational display used in teaching others, etc.

*** ENGINEERING DESIGN**

 $See \ https://extension.umn.edu/4-h-stem-projects/4-h-engineering-design-project \ for \ more \ information$

* AQUATIC ROBOTICS

Aquatic Robotics - Grade 9+

Aquatic Robotics - Grade 6-8

Aquatic Robotics - Grade 3-5

Requirements:

- Design and build their own remote-operated vehicle (ROV)

- Use and adapt it to monitor water quality/Aquatic Invasive Species Education

- Work in teams of at least 3 youth, or individuals may exhibit

- Illustrate the community partnership (example: DNR, Water Resource or Lake Assoc.) *Exhibit Suggestions:*

- Display, binder, poster illustrating the process of doing the activity/project

- Exhibit of ROV

- Display showing their use in Aquatic Invasive Species Education

- Booklet showing their progression in Aquatic Invasive Species (AIS) Education as a team ENGINEERING DESIGN

Engineering Design - Grade 9+

Engineering Design - Grade 6-8

Engineering Design - Grade 3-5

<u>Requirement:</u>

- Include description of the problem/challenge being solved

- Include description of the Engineering Design process/steps undergone to solve problem Exhibit Suggestions:

-Display, binder, poster illustrating the process of doing the activity/project

-Exhibit of engineering design product

-Display, binder, poster, webpage exploring a related career

ENGINEERING DESIGN CHALLENGE LEVEL 1 & 2 (formerly Rube Goldberg)

Engineering Design Challenge Team Member (choose level):

Level 1 - grades 3 -8

Level 2 - grades 9 - 12

Each member (regardless of age) needs to register in one of these classes.

An Engineering Design Challenge machine is based on Rube Goldberg, an overly complex contraption designed to accomplish a simple task. The best machines use a variety of everyday items to create a series of chain-reaction steps to accomplish a simple task. In the project, youth not only employ physics and engineering, but humor and storytelling, to create their machine. This activity is a team event of at least 3 and no more than 10 members

<u>Requirements:</u>

- Please refer to the Engineering Design Challenge Level 1 and 2 Handbooks at

z.umn.edu/4hedc for complete details.

- Teams of at least 3 youth

- Minimum of 10 steps

- Machine must operate in 2 minutes or less

- Exhibit physical size limited to 6 ft x 6 ft x 6 ft

- Explain one thing/step on the machine that they use science content and skills to help solve a problem/challenge

- Need to keep a written record illustrating the process of doing the project. *Exhibit Suggestions:*

- Engineering Design Challenge machine itself

- Display, binder, poster illustrating the process of the doing the activity/project Note: In 2019, the State Engineering Design Challenge for Level 1 and 2 (formerly Rube Goldberg) will be held at a site other than the State Fair. However, challenge teams are invited to showcase their machine and project at the State Fair. Participants can also have other general projects judged.

ROBOTICS

Robotics - Grade 9+

Robotics - Grade 6-8

Robotics - Grade 3-5

Note: The goal of the 4-H robotics program is for the 4-H members to explore science, technology and engineering through designing and building a functioning robot. The robot can be either programmable or remote controlled. The robot can be created by an individual or a group. *Requirements:*

- Exhibits must be labeled with name, and county on all pieces of exhibit.

- Include a description of the robots ability to sense, follow a plan and complete an act

- Exhibits may have a one page report explaining the function, purpose and construction of the

robot. Exhibit Suggestions:

- A robot, a display, diagrams of programming, booklets, etc.

* ENTOMOLOGY

Entomology - Grade 9+ Entomology - Grade 6-8 Entomology - Grade 3-5

<u>Requirements:</u> Insect Collection exhibits:

A. Collections shall be contained in a glass topped case; approximately 19" x 16.5" x 3" to 24"x18"x3" (drawers available for purchase in varying sizes). Arrange so that the case may be displayed in a horizontal position. Place project label on lower right corner of glass top. Only one case per exhibitor is allowed.

B. Specimens must be collected. Purchased insects are not acceptable.

C. Exhibitors must be the collector of the specimens in the project.

D. Specimens must be properly pinned with insect pins. Small insects may need to be placed on cardboard points.

E. Specimens must be properly labeled.

1) The location, date, and collector must be included on the labels. County and state (and country, when applicable) are minimum location information that should be included. It is valuable to include nearest town or township where the specimen was collected, the type of habitat it was collected from (e.g. on elm tree; on lake shore; indoors.), and the common name of the insect.

2) All labels should be visible so they can be read. Use permanent ink marker or pencil to write labels. Labels produced by a computer printer are acceptable. Ballpoint ink or non-permanent markers are not acceptable.

F. For more specific information on pinning, labeling, other information, see Collecting and Preserving Insects, A MN 4-H Entomology Resource, https://extension.umn.edu/4-h-environment-earth-science-projects/4-h-entomology-project.

1) The location, date and collector must be included on the labels. County and state (and country, when applicable) are minimum location information that should be included. It is valuable to include nearest town or township where the specimen was collected, the type of habitat it was collected from (e.g. on elm tree; on lake shore; indoors) and the common name of the insect.

2) All labels should be visible so they can be read. Use permanent ink marker or pencil to write labels. Labels produced by a computer printer are acceptable. Ballpoint ink or non-permanent markers are not acceptable.

F. For more specific information on pinning, labeling, other information, see Collecting and Preserving Insects, A MN 4-H Entomology Resource, https://extension.umn.edu/4-h-environment-earth-science-projects/4-h-entomology-project.

Non-Collection Project exhibits:

A. Emphasis of project must relate to an aspect of entomology.

B. Project must demonstrate specific knowledge of insects. Be prepared to discuss references and sources (e.g. books, magazines, Internet, interviews with an expert, etc.).

C. Live projects (e.g. bee or ant colony) will be accepted if the project can be self-sustaining for up to 14 days without special care.

D. A written report or journal should accompany the project, introducing the subject, describing the process (materials and method), predicting an outcome, stating the results, and discussing any conclusions. Pictures, drawings, charts, tables or other figures may be used. *Exhibit Suggestions:*

1. General Insect Collection: must consist of a minimum of 50 species of adult insects representing at least 8 orders. Beginners 3-5th grades, only 25 specimens and no restriction on orders.

2. Specialty insect collection can include, but is not limited to a collection of a single order (e.g. Coleoptera or Lepidoptera), a collection of immature insects, a collection of insects from a particular habitat (e.g. aquatic, forest or prairie) or a collection of economic pests of a specific crop (e.g. insects attacking corn).

3. Non-Collection Project can include, but is not limited to, life history displays (e.g. insect life cycle), scientific investigation (e.g. insect habitats or effects of environmental factors on insects) or insects in current events.

* EXPLORING ANIMALS

Exploring Animals - Grades 9+

Exploring Animals - Grades 6-8

Exploring Animals - Grades 3-5

<u>Requirements:</u>

- This area is for 4-H'ers who wish to learn more about a given species. Animal ownership is not required.

- 4-H'ers enrolled in Exploring Animals, Beef, Dairy, Dairy Goat, Poultry, Rabbit, Sheep or Swine may exhibit in this category.

Exhibit Suggestions:

- An educational exhibit to show or explain something 4-H'er made, did or learned or may explore consumer issues, breeds or careers related to their selected animal.

- Display on environmental pollution describing the causes, effects on people and other living

- A display or journal of Minnesota plants, insects, animals, birds or fish. Include pictures or

Display showing erosion control practices such as minimum tillage, terraces, contour strips,

- Fish identification. Describe the habitat and food needs of selected Minnesota fish; develop a panel display explaining the life history of a fish; create a model or exhibit identifying the parts of a

- Fishing Knots. Identify how and where each knot is used; fishing equipment which is made

or repaired such as lures, fishing rods and reels, ice fishing rig, or other fishing equipment - Safety practices and techniques that are related to fishing or boating

Display showing features of soils such as color, structure, texture.

***** <u>EXPLORING THE ENVIRONMENT</u>

Exploring the Environment - Grade 9+

drawings and information on habits, foods, and shelter needs.

grassed waterways, field windbreaks, water control structures, etc.

- Examples of how water quality affects the fish eco-system

Exploring the Environment - Grade 6-8 Exploring the Environment - Grade 3-5

things, and methods to correct the situation.

Exhibit Suggestions:

* FISHING SPORTS

Exhibit Suggestions:

fish

Fishing Sports - Grade 9+ Fishing Sports - Grade 6-8

Fishing Sports - Grade 3-5

* FLOWER GARDENING

Flower Gardening - Grade 9+

Flower Gardening - Grade 6-8

Flower Gardening - Grade 3-5

Requirements:

- Outdoor living flowers and plants are to be exhibited in this area (Including outdoor fairy gardens)

- Label each container according to kind or variety

- Live plant material will be accepted if it can be maintained in a fresh condition with ease. If not, adaptation such as photographs in place of live material may be made - Flowers must be grown in the family garden.

Exhibit Suggestions.

- When exhibiting cut flowers, we suggest:

1. three stems of one variety of annual flower, or

- 2. one stem of a hardy perennial, or
- 3. one stem of summer flowering bulbs, or
- 4. one blossom of a tea rose, or
- 5. one stem of a hardy shrub rose.

- A collection of 4 different annual garden flowers, (1 stem or stalk of each)

- Flower bouquet or arrangement on any theme.

- Display of dried flowers with a card explaining the drying method.

- An exhibit on poster board, not to exceed 22 x 28". Include a plan of the garden drawn to scale, the correct variety name and pictures (or photographs) of the flowers grown. Be prepared to

discuss the process from soil preparation to blooming.

- Educational Exhibit showing the principles of propagation or reproduction, nutrition, culture and physiology (how a plant lives and grows)

*** FOODS AND NUTRITION**

FOOD AND NUTRITION

Food & Nutrition - Grade 9+ Food & Nutrition - Grade 6-8 Food & Nutrition - Grade 3-5 Food & Nutrition - Bread Food & Nutrition - Dairy Foods Food & Nutrition - Microwave Cooking Food & Nutrition - Meats

Requirements:

- Exhibit may be food items and/or displays.

- Exhibitors should be prepared to discuss with the judge references and information sources, nutritional values, methods, menu, costs, etc., as appropriate to that exhibit. - The exhibit may be a poster, mobile, three-dimensional display, scrapbook, balance beam,

charts, journals, pictures, slides, equipment, supplies, photographs, puppet play, skit, judging com-parison, taped interview, file of ideas, research study, etc.

 Pictures, food models, plaster, plastic, papier-mâché, etc., are preferable to perishable foods in an educational exhibit. Perishable foods should be used <u>only</u> if they add to or help explain the educational exhibit. If perishable food is a part of the exhibit, the food is to be brought just for judging.

- Exhibits containing perishable foods, which will be discarded, must include a colored photograph of the food. The photograph should be taken prior to the County Fair and attached to the display. This photograph and an $8 \times 10^{\circ}$ card listing nutrition information and the recipe will be displayed as the exhibit instead of the food. (This is optional for grades 3-5) Exhibit Suggestions:

Suggested exhibit amounts:

- 4 cookies or bars

- 4 muffins, biscuits, yeast rolls
- 4" square cake, unfrosted
- 1 angelfood cake
- 4 rounds lefse
- 1 loaf of bread, yeast or quick bread
- 6 pieces of candy made in microwave
- 4" square cake made in microwave

- One serving of a nutritious food (vegetable or fruit dish, snack, loaf of bread, dairy, etc.). Include 8-1/2 x 11 poster showing nutritional value, recipe, and a photo of the food

- Study of nutrients needed for yourself or someone else, using the dietary guidelines and MyPlate.

- Make a food or fitness plan for yourself or someone else and show how it relates to nutritional and energy needs. (Example: an athlete on a volleyball team, a teen who doesn't have a lot of time).

Adapt a recipe(s) to show healthier ingredient choices. - Study of how physical fitness and/or food choices are related to disease (ex.: cancer, heart

disease, osteoporosis, diabetes, etc.). - Study of labels from similar food items, comparing important nutrient content like fat, fiber

and sugar.

- Exhibit showing food and/or kitchen safety.

Nutrition/food science experiment. FOOD PRESERVATION

Food Preservation - Grade 9+

Food Preservation - Grade 6-8

Food Preservation - Grade 3-5

Requirements:

Exhibitor must be enrolled in Food & Nutrition project.

- All recipes, procedures, and times followed must be according to current USDA and/or National Center for Home Food Preservation recommendations. For information, see Extension publication "Safe Home Canning of Fruits, Vegetables, and Meats, HE-BU-0516" available from the Extension

- All food preservation exhibits must be labeled with a 2" x 3" label. Labels to include county, name, grade, product, hot pack or cold pack, processing method (boiling water bath or pressure canner), date, processing time, date processed & source of recipe. Pressure canned items indicated dial or weighted gauge and how many pounds of pressure used.

- Jars should be heat-tempered glass canning jars.

- All jars should be sealed. Leave screw bands on two piece jar lids. Jellies and jams should be covered with lids.

- Use pint jars for fruit, vegetables, and fish; one-half pint jars for jams and jellies; one quart jars for pickled products.

Jellies and jams must be processed in boiling water bath according to USDA and/or University of Minnesota food preservation publications, available through the Extension Office. Note: Paraffin is not acceptable.

- No artificial food coloring should be added to entries.

- Dried foods may be stored in glass jars, self-sealing plastic bags or airtight plastic bags. The quantity of dried foods should be: fruits and vegetables - 1/2 cup or more of each, herbs - 1/4 cup of each in whole leaf form, meat - 3 strips, i.e. venison or beef jerky. Preserved within the past year.

Exhibit suggestions:

Include one (1) jar or one (1) bag of product

- vegetables or fruits
 - jams, jellies, preserves, low-sugar spreads (no frozen)
- pickled products (fermented or added acid, including pickles, sauerkraut, relishes, salsa)
- meats, poultry and/or fish (fish must be in pint jars) - dried vegetables or dried fruits
- dried herbs
- beef or venison jerky

Food science experiment or educational display

FOOD REVIEW (judged prior to county fair)

Food Review - Grade 9+

Food Review - Grade 6-8

Food Review - Grade 3-5

Judging: The Food Review is conducted and judged prior to the County Fair. The Food Review will be held at 2 pm on Thursday, June 20th.

Exhibit suggestions:

The following Guidelines will help you prepare for the Food Review.

1. Select a tested recipe from a reliable cookbook, 4-H foods bulletin or other dependable source.

2. Practice preparing the favorite recipe until it can be done easily and a good project is achieved. Be able to tell how it is done, if asked.

3. Plan and design a menu for the family for a meal or snack including your selected recipe. Put the menu on an 8-1/2x4" card.

4. Plan the table coverings or mats, dishes, glassware, silver and centerpiece to use for serving the food. Set up the display including the recipe and menu. For members planning a snack, only the plate, glass and flatware.

5. Calculate the total cost of preparing and presenting the meal/snack, including the price per serving.

6. Bring a poster, photo, menu, and/or recipe to the fair for display purposes (there will not be food preparation at the fair)

* FOREST RESOURCES

Forest Resources - Grade 9+

Forest Resources - Grade 6-8

Forest Resources - Grade 3-5

Requirement:

- Exhibits should be mounted on cardboard or other sturdy material. Exhibit Suggestions:

- Collection of leaves or needles with twigs, identified with their common name. Common name should be printed near the identified leaf/needle.

- Photographic display of forest products -- include the name of the product/use to identify the photograph.

- Display showing tree growth; annual ring cross-sections; make a seed collection.

- Prepare a report with drawings about your favorite tree--include name of tree, drawings or pictures of tree, facts and uses of the tree, and other appropriate information

- Display showing layers of the forest; renewable versus non-renewable resources; forestry careers; leaf and twig identification; taxonomic keys; tree road maps.

Display showing forest succession; tree and forest measurements; fire's effect on the forest; how trees grow; forest types; harvesting methods; entomology of the forest; pathology of the forest.

- Display showing forest products, including maple syrup production; wood products; Christmas trees or other forest resources (recreation, wildlife, etc.).

- Display showing specialized woodland management, including shelterbelts/windbreaks and urban forestry.

- Include a 3 x 5 index card listing the varieties of fruit, name and club of exhibitor.

- Display showing a comparison of several varieties of the same fruit (labeled); display using a

- Educational display illustrating diseases (actual specimens) or insects (actual specimens) and

Attach specimens securely to a backboard and display in a glass-topped case of the same

model as used by the entomologists. (Approx. 19" x 16.5" x 3") Specimens should be approximately

2" x 2". Label each specimen using the label described on page seven of the Geology Manual. Size

is set on its edge. Member must have a knowledge of how specimens are identified as to rock or fos-

- Display of birthstones, a rock plate, or an egg carton collection (see geology bulletin), six silly

- Rocks, minerals, or fossils from within Minnesota or on a definite theme such as metamor-

Polished rock types used to make decorative items such as paperweights and jewelry; include

of label may be reduced to fit display case, if needed. Attach specimens so they will not fall if case

branch to illustrate proper pruning of fruit trees and explaining the process; illustrate the many uses

of fruits (fresh, jams, juices, cooking, baking, salads and recipes); illustrate the use of fruits as natu-

- Exhibitor should bring 6 items of one variety of fruit

* <u>FRUIT</u>

Fruit - Grade 9+

Fruit - Grade 6-8

Fruit - Grade 3-5 Requirements:

Exhibit Suggestions:

methods of control.

Exhibit Suggestions:

Geology - Grade 9+

Geology - Grade 6-8 Geology - Grade 3-5

an unpolished specimen of each rock type.

* <u>GEOLOGY</u>

Requirement.

sil type.

silicates.

ral dyes

- Educational exhibit showing the "science hows and whys" dealing with the principles of geology and natural earth sciences

* GLOBAL CONNECTIONS Global Connections - Grade 9+

Global Connections - Grade 6-8 Global Connections - Grade 3-5

Exhibit Suggestions.

- Poster or report explaining what you learned as a result of a cross-cultural home stay experience.

- Report or display on mission trip, school trip, pen pal, etc.

✤ HEALTH

Health - Grade 9+

Health - Grade 6-8 Health - Grade 3-5

Exhibit Suggestions:

- Report on a health issue (i.e. alcohol and chemical abuse, eating disorders, sexuality, sexually transmitted disease, pregnancy, stress, depression, etc.) of your choice

- Report on a community project that you conducted on a health issue. Include objectives, audience, timetable, program description, materials, community support and evaluation.

* HOME ENVIRONMENT

Home Environment - Grade 9+

Home Environment - Grade 6-8

Home Environment - Grade 3-5

Requirements:

- Members exhibiting in this project should be prepared to discuss and/or have written information to show how their exhibit applies to the home, how and where it is used or displayed, and all details of how it was made or selected. They should know about the subject matter of the specific exhibit, the materials used, how and why it was done, costs involved and alternatives considered.

- A photograph and report showing its place in the home environment must accompany exhibits that are items for the home

- Pictures and wall hangings that are exhibited should be finished and ready to hang

- Purchased kits are allowed to be used, but the 4-H'er should be well-versed and able to explain all details.

Exhibit Suggestions:

- Finished or refinished wood item, or reupholstered furniture.

- Repaired, restored or remodeled item for the home.

- Chart and/or plan for the care and maintenance of the inside or outside of the home including daily, weekly, monthly and yearly jobs

- An article remade or reclaimed for the home with a link to the past, including history of use. - Description, diagrams/photos, samples and cost of a redecorating or remodeling plan showing before and after.

* INDOOR GARDENING

Indoor Gardening - Grade 9+

Indoor Gardening - Grade 6-8

Indoor Gardening - Grade 3-5

Requirements.

- Indoor Living Flowers are to be exhibited in this area (including indoor fairy gardens)

· Include label with plant varieties

POTTED PLANTS:

Flowering plants should be in bloom.

- Foliage plants should be in vigorous condition.

- Plants should be grown in the exhibited container for at least one month prior to fair.

PLANTS IN HANGING CONTAINERS:

Container for the plant should not be more than 10" in depth or diameter.

- Maximum total length of hanger and plant should not exceed 4' - Evaluation will include appropriateness of plant for a hanging container, condition, arrange-

ment, hanger to container to plant relationship, and plants being well established. TERRARIUMS/ INDOOR FAIRY GARDENS:

The terrarium may not exceed 24" in any dimension.

- Terrarium should be planted four to six weeks ahead of exhibiting.

- Members must be able to identify all plant materials in their terrariums, know why they were selected for use (quality, container and design).

Exhibit Suggestions:

- Two or more varieties of house plants with common and botanical name.

- Terrarium or dish garden: consider terrarium material of general terrarium plant of native and woodland plants of Minnesota.

- Educational exhibit showing plant propagation, plant history, forcing bulbs, life cycle of a flowering plant, etc.

* LAWN AND LANDSCAPE DESIGN

Lawn & Landscape Design - Grade 9+

Lawn & Landscape Design - Grade 6-8

Lawn & Landscape Design - Grade 3-5

Requirements:

- Posters showing physiology of a tree are not eligible for State Fair - Evaluation will be based on design, neatness, plants used and story told

Exhibit Suggestions.

Landscape Plan (not to exceed 22" x 28") drawn to scale with plants and major areas of yard labeled; should show changes and future plans. Photographs showing "before and after" views are desirable

- Design a project meeting for this project area (in booklet form) including what you would teach, how you would teach it, goals of your meeting, activities you would include, and visual aids you would use.

* <u>NEEDLE ARTS</u>

Needle Arts - Grade 9+

Needle Arts - Grade 6-8 Needle Arts - Grade 3-5

Requirements:

- Each exhibit at State Fair must include a consumer information tag, if appropriate, with the following information: pattern company name and number, techniques, fiber content, cost and care instructions

- Participant is encouraged to bring instructions/pattern

- If item is framed, a wall hanging, or to be displayed on a wall, it should be finished and ready to hang.

Exhibit suggestions.

- Any item made by the member using the techniques of knitting, crocheting, embroidery and crewel, counted cross-stitch, needlepoint, hardanger, hand-quilting, weaving, applique, latchhook, tatting, other.

- Consumer Product Analysis: Comparison and evaluation of materials, supplies, or accessories used for a needle arts technique.

- Historical/Cultural Study: Story, poster or display about a needle arts heirloom from your family or local history museum. Exhibit must include information about how item should be preserved.

* PERFORMING ARTS

Performing Arts - Grade 9+

Performing Arts - Grade 6-8

Performing Arts - Grade 3-5

Performing Arts - Duet/Ensemble (not eligible for State Fair)

Exhibit Requirements:

- Exhibit can be either a performance or an exhibit that shows a member's involvement or interest in the performing arts.

- To be eligible for State Fair, the member must be able to discuss the process of selecting, planning, performing & reflection on their project work.

- If exhibit is an actual performance, the performance cannot last longer than 10 minutes. Exhibit Suggestions:

- Poster or display about your involvement or interest in the performing arts.

- A puppet and script made and created by member.
- Create and perform a short story, show, music selection, etc., and include a write-up about it. - A journal or scrapbook (with written statements) of current performing arts experiences
- An educational display of some aspect of music, drama, or performing.

* <u>PETS</u>

Pets - Grade 9+

Pets - Grade 6-8

Pets - Grade 3-5

Pets - Exhibit with Pet (pet not eligible to go to State Fair)

Note: This project is for pets not mentioned elsewhere. Please see the Cat and Dog projects for those respective animals. Please also note that this project is different from those listed in the Animal Science section.

Requirements

- PET MUST BE DOMESTICATED

- Animals that were raised as a part of another project may not be exhibited.

A pet may be entered with an exhibit in P-310-5. Pet must be in control at all times and be taken home after conference judging.

Exhibit Suggestions:

- Educational display explaining pet care, health, nutritional needs, etc.; exhibit must include a photograph of 4-H'er with their pet.

- Pet related exhibit, i.e. photo album, history of species display, animal care display.

lowed including: cropping, exposure correction, color saturation, contrast, sharpening, black and

Use any device capable of capturing a photographic image to be printed: digital or film camera, cell

phone, tablet or drone may be used. Drone operator must meet age requirements for use of a drone.

old photos copied from the historical society or library, family or individual portraits, etc.

nurse or firefighter, law enforcement office, or other interesting personality

room, IPhoto, Picasa, Gimp, Pick Monkey, Pixi, Microsoft Publisher, etc.

scapes, animals, seasons, action, nature, weather, close-ups, etc.

Exhibit a series of photos on how to make or do something

- Show a town's history or a family history. T his could include photos of historic buildings,

- Develop a documentary of another of yours or a friend's 4-H project or of your 4-H club's

- Document environmental issues such as the plight of pollinators, pollution, soil erosion, or

- Present a day in the life of - farm or city youth, a local professional person such as a school

- Display a series of 5 to 7 photos that illustrate some photographic element such as composi-

- Show a single image created in camera or a triptych (set of 3 photos intended to be used to-

Entries in this category must involve editing with computer software such as Photoshop, Light-

Use any device capable of capturing a photographic image to be printed: digital or film camera, cell

phone, tablet or drone. Drone operator must meet age requirements for use of a drone. A computer

Display a series of 3 to 7 photos of a common subject such as people, buildings, land-

*PHOTOGRAPHY

- Exhibit will focus on what makes a good photograph. ONLY overall image corrections are al-

* PHOTOGRAPHY - DIGITAL/FILM Elements of Photography:

Elements of Photography Grade 9+

Elements of Photography Grade 6-8

Elements of Photography Grade 3-5

the steps taken to improve the environment

2. Common Theme or Subject:

tion, lighting, shutter speeds depth of field, etc.

Photo Manipulation - Grades 9+

Photo Manipulation - Grades 6-8

Photo Manipulation - Grades 3-5

or tablet is required for photo manipulation.

gether) of several images created by moving the camera

3. Photographic Elements

white, sepia conversion.

Exhibit Suggestions:

1. Photo Story:

community service project

4. Panorama

<u>Equipment:</u>

Exhibit Ideas:

PHOTO MANIPULATION

Equipment:

- Enlargement or multiple 4 X 6" photos to show photographic style. Ideas include: Illustrate lighting technique, journalistic photography, documentary photography, commercial photography, portrait setup, collage, etc.

- Suggested Subject: Exhibitors are encouraged to choose the following issue categories for the subject of their photography:

- SAVE THE BEES! Focus on the plight of pollinators and the tremendous decline in numbers Include photographs of pollinators and related information and a short narrative about possible causes and possible solutions

- SAVE THE BUTTERFLIES!
- Show how to develop or expand a butterfly garden.
- Show plants that can be used for a butterfly garden
- Show how to develop a butterfly garden.

PHOTO MANIPULATION

PHOTO EXHIBITS IN THIS CATEGORY REQUIRES CREATIVE SOFTWARE EDITING. This includes such techniques as coloring, text additions, using layers or layouts.

Exhibits can show how photography can be used to make posters, calendars, brochures or advertising

Photo Manipulation - Grades 9+

Photo Manipulation - Grades 6-8 Photo Manipulation - Grades 3-5

Equipment:

Any electronic device capable of capturing a photographic image to be printed (i.e. digital or film camera, DSLR, underwater camera, time lapse camera, cellphone, tablet, digital DSLR) or drone with attached camera (operator must meet age requirements to use a drone)

Requirements:

- All photos exhibited must have been taken by the exhibitor during the current 4-H year (beginning October 2018). An exception would be an exhibit involving the creation of a photo during the current 4-H year using older photographs.

- Exhibitor's name, club, county and exhibit class and lot should be printed on the back of the exhibit.

NO PICTURE FRAME OR GLASS ALLOWED (for safety).
Allowed exhibits use 4 x 6", 5 x 7" or 8 x 10" photographs, mounted in a mat frame or foam board – neutral colors are best (white, tan, grey or black)

- Do not use construction paper or colored paper

Use 14 x 22" board for 5 or more photos. Cut a smaller board for 2 to 4 prints or a panorama
Multi photos exhibited should be matted or displayed on poster board or foam board using 4" X 6" photos.

When a photo has been edited or digitally manipulated the original photo MUST include an unaltered 4"X $\hat{6}$ " on the back of the exhibit.

- Exhibits should reflect the appropriate size for the item designed, e.g. the photos used for an ornament, a calendar, a poster or brochure would require different sized photographs.

- Software suggestions include: Photoshop, Picasa, Gimp, Pickmonkey, Pixi, Fotoflexer, Microsoft Publisher, Apple Pages, etc. (Non-affiliated website information can be found online) Exhibit ideas:

- Digitally enhanced photograph(s)

- Calendar, brochure, event poster, photobook, (No scrapbooks)

- Photo novelties. Display mugs, puzzles, blankets or other media on which photos have been printed.

- Illustrate software skills: Using multiple layer techniques, selective coloring, HDR, etc. -Slideshow-compilation of photo images-use titles, voice over, background selections, to make

a show, etc. For judging, exhibitors can bring their projects on 14" x 22" poster board, computer (DVD) or tablet

* PLANT AND SOIL SCIENCE

Plant & Soil Science - Grade 9+

Plant & Soil Science - Grade 6-8

Plant & Soil Science - Grade 3-5

Exhibit Suggestions:

- An educational display illustrating one of the following ideas: plant reproduction, soils, plant growth factors, plant characteristics, growing and using plants, plant growth and food production, examples of a plant disease, and the life cycle of that disease explaining causes and control.

* POTATOES

Potatoes - Grade 9+ Potatoes - Grade 6-8

Potatoes - Grade 3-5

Requirement:

- Ten potatoes (this year's crop) similar in size with variety identified on a 3 x 5 card. (Note: need 12 potatoes if exhibiting at the State Fair.)

Exhibit Suggestions.

- Educational display illustrating diseases and control, methods of mulching and reasons, causes and effects of sun scald.

* QUILTING

Quilting - Grade 9+

Quilting - Grade 6-8 Quilting - Grade 3-5

Requirement:

Each Item should include information listing: name of the quilt block pattern, the source of the pattern, fiber content of fabric & batting, and care instructions. Pieced quilt top and final binding must be done by the 4-H member. If not quilted or hand tied by the 4-H'er, state who tied or hand/machine quilted the final project. (Note: depending on skill level of 4-H'er, someone else may do the final quilting).

- Optional: A poster or brief booklet that shows the process used in constructing the quilting project. It may include pictures.

- Item may be either machine quilted, hand quilted, or hand tied. Exhibit Suggestions:

A quilted item, any finishing technique acceptable.

- Repair of an old quilt.

- A display showing the history of quilting, fabrics and patterns used in quilting, or a topic of your choice.

* <u>SAFETY</u> Safety - Grade 9+

Safety - Grade 6-8

Safety - Grade 3-5

Exhibit Suggestions:

- Explore a safety issue of your choice. Ideas include traffic safety, home safety, farm safety, community safety, fire prevention, and First Aid Kit. Include an item for display representative of project activity

- Prepare a First Aid Kit and be able to explain the reasons for the items you included. - Exhibit may be display, binder, poster, etc.

* SCRAPBOOKING

Scrapbooking - Grade 9+

Scrapbooking - Grade 6-8 Scrapbooking - Grade 3-5

Note: No State Fair trips are offered in these classes.

Exhibit Suggestions: - A book or display on scrapbooking

* <u>SELF-DETERMINED</u>

Self-Determined - Grade 9+

Self-Determined - Grade 6-8

Self-Determined - Grade 3-5

Requirement:

- This Division is intended for an exhibit that doesn't fit in any other project area. This is not a "catch-all" category, but rather intentional self-directed learning.

- A team may consist of not more than three (3) individuals from the same club or from up to 3 different clubs from the same county.

To be eligible for State Fair, the member(s) must be able to discuss the process of selection, planning and management of a self-determined learning experience.

Exhibit Suggestions:

- Poster, display, or notebook showing the process of doing the activity/project.

- Display of finished work

- Use this project area for Geospatial exhibits and Clowning exhibits

* SHOOTING SPORTS / WILDLIFE MANAGEMENT

Shooting Sports/Wildlife - Grade 9+

Shooting Sports/Wildlife - Grade 6-8 Shooting Sports/Wildlife - Grade 3-5

Requirements:

- Exhibit may not exceed 12" deep x 24" wide x 36" high, except that a gun, bow and arrow, or taxidermy item may be included in a display and will not be considered in the calculation of dimensions

- MN and 4-H regulations for handling and storing firearms must be followed.

- No explosive materials are allowed. Arrows must be secured in such a manner so as to prevent their points or edges from being a hazard. Only sporting firearms and bows will be exhibited, displayed or demonstrated.

Exhibit Suggestions:

- Safety techniques applied to shooting activities (e.g., range commands and range safety, eye and ear protection, cleaning a firearm, dressing for safety-first aid, survival skills, etc.).

- Shooting Skills (e.g., basic safety rules, basic parts and functions of each piece of equipment, care and maintenance, accessories, position, etc.).

- Display illustrating key field identification features of a group of game animals (e.g., distinguishing various species of puddle ducks, differences among five look-alike species of upland game birds, etc.).

- Leadership skills learned in your shooting sports club.

- History and nomenclature of trapping, hunting and firearms.

- Sportsmanship: Ethical behavior and responsibility, effects of values to wildlife of modern game laws and regulations.

Shop - Grade 9+

Shop - Grade 6-8

Shop - Grade 3-5 Requirements:

Article made of wood or metal.

- Display on the parts of an engine, etc.

Small Engines - Grade 9+

Small Engines - Grade 6-8

Small Engines - Grade 3-5

Tractor - Grade 9+ Tractor - Grade 6-8

Tractor - Grade 3-5

the highway, accident situations, etc.

- Exhibit must not take up more than 20 square feet of floor space.

- Wooden or metal article repaired, finished, or refinished.

Small engine that has been reconditioned or repaired.

- Fuel must be removed from exhibits for display.

- A device constructed by a member utilizing a small engine.

- A poster, video, display, notebook, representing your project learning.

- Display on properties, uses, or processing of wood.

- Attach a card to all exhibits describing construction materials, unusual joinery finishing techniques, and total cost.

- An educational display of some aspect of small engine use, care, reconditioning, etc.

- Check space requirements for large exhibits with staff. Large exhibits may be displayed out-

- Any constructed article, charts or devices to assist member with tractor project. Exhibit exam-

ples: safety on the farm, maintenance, hitches, PTO, instrument panel and controls, tractor safety on

Exhibit Suggestions:

* <u>SMALL ENGINES</u>

Exhibit Suggestions:

* <u>TRACTOR</u>

Requirements.

Exhibit suggestions:

doors.

- A mini garden planted in a tub, pail or large planter.

* <u>VETERINARY SCIENCE</u>

Veterinary Science - Grade 9+

Veterinary Science - Grade 6-8 Veterinary Science - Grade 3-5

Requirements:

- Exhibit may include models, diagrams, and/or actual articles.

Exhibit Suggestions:

- Diagram of your favorite animal with anatomy.

- Display or binder on diseases of animals, ringworm, heartworm, displaced abomasums, hip dysplasia scours etc.

* <u>VIDEO/FILMMAKING</u>

Video/Filmmaking Grade 9+

Video/Filmmaking Grade 6-8

Video/Filmmaking Grade 3-5

Video/Filmmaking - Production Team (2-3 members per team/can come from different schools and/or grades)

4-H Film Festival Individual

4-H Film Festival Production Team (2-3 members per team can come from different schools and/or grades)

Equipment:

Any electronic device capable of capturing a video image; video camera, digital camera, DSLR, time lapse camera or trail camera, cellphone, tablet, Go Pro or drone with attached camera (operator must meet age requirements to use a drone).

Requirements: All video/filmmaking exhibits must be made by the exhibitor OR By a production team of which the exhibitor must be a member

- The exhibitor's name, grade, and club must be clearly printed on all exhibit pieces- The video/filmmaking exhibit SHOULD NOT EXCEED 10 MINUTES

All video/film footage exhibited must have been made/created DURING THE CURRENT 4-H YEAR. When appropriate, (i.e. historical sequences) older video clips can be used, otherwise video content must have been taken in the current 4-H year

- Video/film must be presented on DVD, USB, flash drive or data CD

- Video/film needs to be in presentation form, including a title and credits

- It is encouraged that when developing a 4-H video/filmmaking exhibit, members will develop skills beyond the classroom

The video/film must be original material, portions from other sources must be documented and have a copyright release, including music. Any video/film exhibit, which appears to contain copyrighted material, including music, will not be publicly displayed unless the exhibitor has written permission from the producer to use the material in the video/film.

- A computer must be brought for viewing the video/film during the conference judging, otherwise other arrangements need to be made in advance with the 4-H staff

- Video/film must be playable on Windows, use file format including .WMV, .FLV and .MPEG, .AVI, .MOV, .AVCHD, .MPEG-1, .MEG-4, as well as a playable DVD.

Note: This is not a slideshow (see Manipulated Photography for slideshow)

Exhibit Ideas:

- Showcase various video/film techniques
- A selected subject. Include a short storyboard or outline
- A poster that illustrates how a video/film camera works, or how to care for video/film equipment, illustration of computer video/film creation, etc.

A video/film made by blending computer technology and traditional camera created video/film.

- A video/film using data from trail camera or time lapse camera (stop action video) or drone with attached camera (operator must meet age requirements to use a drone)

A video/film using Claymation or stop action

- Document environmental issues such as the plight of pollinators, pollution, soil erosion, or the steps taken to improve the environment

* WATER/WETLANDS

Water/Wetlands - Grade 9+

Water/Wetlands - Grade 6-8 Water/Wetlands - Grade 3-5

Exhibit Suggestions:

- Display showing the five unique physical properties of water; the hydrologic or water cycle; the quantities and uses made of water by families, municipalities, industries, animals and plants.

- Display on water quality or management – pollution, conservation, water quality standards, etc. ✤ WILDLIFE/BIOLOGY

Wildelife/Biology - Grade 9+ Wildelife/Biology - Grade 6-8

Wildelife/Biology - Grade 3-5

Exhibit Suggestions: - Display showing the life cycle of your favorite wild animal.

- Birdhouse, birdfeeder, or homemade bird book of local birds.

- An animal book of wild animals of Minnesota - describe habitat, food and shelter needs. - A wildlife management plan - show practices related to land use and forest management for wildlife

- Basic concepts of Wildlife Management (waterfowl wingboards, birdhouse trails, game food habits, game animal habitat requirements, history of game management, etc.).

* YOUTH LEADERSHIP

Youth Leadership - Grade 9+

Youth Leadership - Grade 6-8

Youth Leadership - Grade 3-5

<u>Purpose:</u>

- Youth Leadership is a project area that requires the member to discover their skills and then develop those skills and share them with others. This might happen individually or with a group. Exhibit Suggestions and Guidelines:

- Taking charge, leading a service project and sharing the steps from beginning to end would be one example of a youth leadership project. Some ways to present your work would be (but are not limited to): three sided display boards, scrapbooks and posters. Other ideas include:

- A written narrative of your leadership role in your club or county including: holding an elected office, committee work, camp counselor, part of event management, project organizer, ongoing yearly responsibilities in a planned club program and fund raising, etc.

- A lesson plan for an activity or a project meeting that you have planned and presented. Include teaching outline, objectives, information to be presented, techniques to be used, etc.

- Display, scrapbook, poster (but not limited to these) that documents you taking charge and leading a service project. Share the steps from beginning to end.

Have fun on the farm and stay healthy

Even healthy, well cared for animals can have germs that can make people sick.



Keep food and drinks out of animal areas This includes bottles, sippy cups, and pacifiers You don't want to get germs on then





Wash your hands with soap and water Wash hands after visiting the animals and before eating Don't just use hand sanitizer. It doesn't work against all germs

> Don't touch your mouth That's how germs get in your body and make you sick





Such as sturdy shoes and clothes you can get dirty When you get home, change your clothes and shoes and wash them

See you

soon!

Don't touch the farm equipment Farm equipment can be dangerous Stay with your group



If you are pregnant, under age 5, over age 65, or have a compromised immune system, you are at higher risk for more serious infections

Minnesota MDH Department of Health



July 17-21st, 2019 **Pennington County Fairgrounds Thief River Falls. MN**

> Free Admission at the Gate www.penningtoncountyfair.org

WEDNESDAY, JULY 17TH ~ Open Class Entries

9:00 A.M.	4-H Dog Show followed by Open Dog Show
9:30 A.M.	Dog Show - Rally
10:00 A.M 5:00 P.M.	Open Class Entries in Huck Olson Arena (To have
	your exhibit picked up at your home,
	call 681-3859, 681-2243 or 681-3199 or any depart- ment head)
11:00 A.M.	Open Class Dog Show and Agility
1:00 P.M Closing	Midway Open – A carnival ride bracelet can be
	purchased, which will provide an unlimited number
	of rides between noon and closing
12:30 - 11:00 P.M.	Bandshell Open
6:00 - 10:00 P.M.	Commercial Booths Open – Huck Olson Arena
7:00 P.M.	Parade
8:00 - 10:00 P.M.	Street Wizards Car Club Meet, Greet & Display on
	Fairgrounds after parade
Dusk	Fireworks

THURSDAY, JULY 18TH ~ 4-H Entries & Open Class Judging

9:00 A.M. - 3:00 P.M. 4-H Entries & Conference Judging 10:00 A.M. Open Class Judging 10:00 A.M. - 6:00 P.M. Livestock Entered 11:00 A.M. - 10:00 P.M. Commercial Booths Open – Huck Olson Arena 1:00 P.M. - Closing Midway Open 12:30 - 11:00 P.M. **Bandshell Open** 1:00 P.M. 4-H Horse Show Games & Performance 4:00 - 10:00 P.M. **Bingo – Curling Club Building Talent Show Bandshell** 5:30 P.M. 6:00 - 7:30 P.M. Shell Shock - Grandstand 8:00 - 10:00 P.M. Hairball – Grandstand

FRIDAY. JULY 19TH ~ "Senior Day"

9:00 A.M.	4-H and Open Class Swine Judging
	followed by 4-H and Open Class Sheep Judging fol-
	lowed by Llama/Alpaca and 4-H and Open Class Beef Judging
0.00 A M	5 5
9:30 A.M.	4-H Rabbit Judging followed by Open Class Rabbit
	Judging
11 A.M 5 P.M.	Dakota Laser Tag, West of Archery Bldg.
11:00 A.M 10:00 P.M.	Commercial Booths Open – Huck Olson Arena
12:00 Noon - Closing	Midway Open 🥒
12:30 - 11:00 P.M.	Bandshell Open
1:00 P.M.	Senior Citizen Program Pennington Co.
	Outstanding Senior Citizen Recognized in the Bus
	Garage
1:30 P.M.	4-H Poultry Judging followed by Open Class
4:00 - 10:00 P.M.	Bingo – Curling Club Building
5:00 - 6:30 P.M.	100 Proof Band – Grandstand
7:00 - 9:00 P.M.	Bullriding – Grandstand



FIREWORKS

Wednesday at Dusk Sponsored By TODD ARMSTRONG SHOWS PENNINGTON CO. FAIR BOARD View from the Fairgrounds

SATURDAY, JULY 20TH~ "Norwegian Day"

8:30 A.M.	Goat Judging - 4-H followed by Open Class
9:30 A.M.	Open Class Horse Show - Performance Class
9:30 A.M.	5K Run/Walk Registration
10:00 A.M.	5K Run/Walk Race
10:00 A.M 2:00 P.M.	Children & Family Library Activities
11:00 A.M.	4-H and Open Class Dairy Judging
	Kubb Tournament
10:00 - 1 P.M.	Norwegian Day Demonstrations – Bus Garage
10:30 A.M 12 Noon	Home Brewing and MN Craft Beer Tasting, North of
	Grandstand
11:00 A.M.	Pinewood Derby Registration
11:00 - 1 P.M.	Lunch Served by Sons of Norway
11:00 A.M 5 P.M.	Dakota Laser Tag
11:00 A.M 10:00 P.M.	Commercial Booths Open – Huck Olson Arena
11:30 A.M 4:00 P.M.	Home Brewing Demo & MN Craft Beer Tasting NW of the
	Grandstand
12 Noon	Pinewood Derby Race – Curling Club Building
12:00 Noon - 4:00 P.M.	Beard & Mustache Contest – Near Grandstand
12:00 Noon - Closing	Midway Open
12:30 - 11:00 P.M.	Bandshell Open
1:00 - 3:00 P.M.	Decorate a Potato - Huck Olson Arena
1:00 - 3:00 P.M.	Norwegian Music - Bud & Marlys Larsen, Hardanger Fiddle
	Bus Garage
2:00 - 10:00 P.M.	Bingo – Curling Club Building
5:00 - 6:30 P.M.	100 Proof Band – Grandstand
7:00 - 9:00 P.M.	Bullriding – Grandstand

SUNDAY, JULY 21ST~ "Family Day"

9:30 A.M.	Open Horse Show Games
11:00 A.M 6:00 P.M.	Commercial Booths Open – Huck Olson Arena
12:00 Noon - Closing	Midway Open
12:30 P.M.	Church Service
1:00 P.M.	4-H Fashion Revue - Bus Garage
	followed by 4-H Awards Program
	followed by Century Farms & Crowning of Emerging Leaders
1:00 P.M.	Pedal Pull in Front of Arena
1:30 - 5:00 P.M.	Gospel Music – Bandshell
5:30 - 9:30 P.M.	Bandshell Open
2:00 - 9:30 P.M.	Bingo – Curling Club Building
3:00 P.M.	4-H Market Animal/Chainsaw Sculptures Auction
3:30 P.M.	Power Wheels Demo Derby – Grandstand
4:30 P.M.	Demo Derby – St. Hilaire Lions –Grandstand
5:00 P.M.	Exhibits Released
5:30 - 9:30 P.M.	Bandshell Open

PARKING: \$3.00 per day or \$6.00 season pass. Handicapped parking reserved by the arena and grandstand. Cars will be parked by the Tennis Club. No free parking for exhibitors or workers.

EXHIBITORS: Livestock entries use West entrance (off Barzen Ave.) PUBLIC ENTRANCE: Use only West, North and East entrances to the fairgrounds.