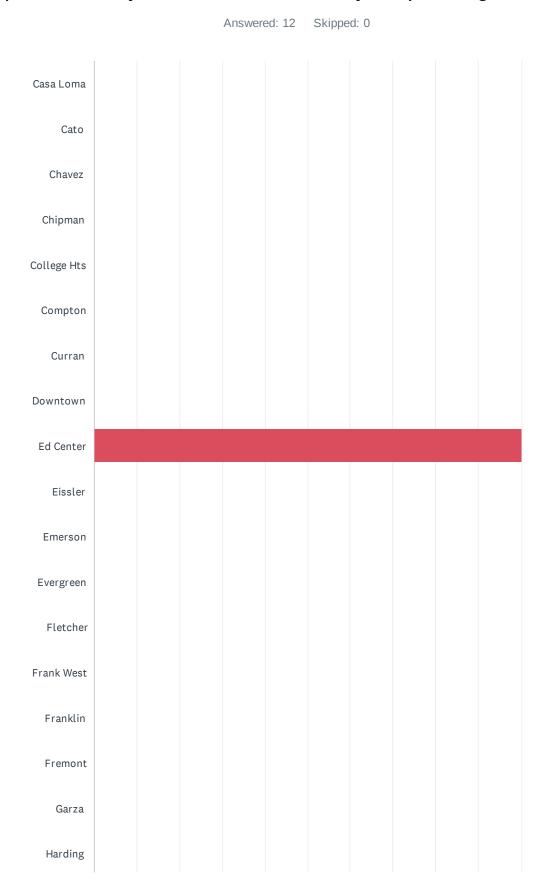
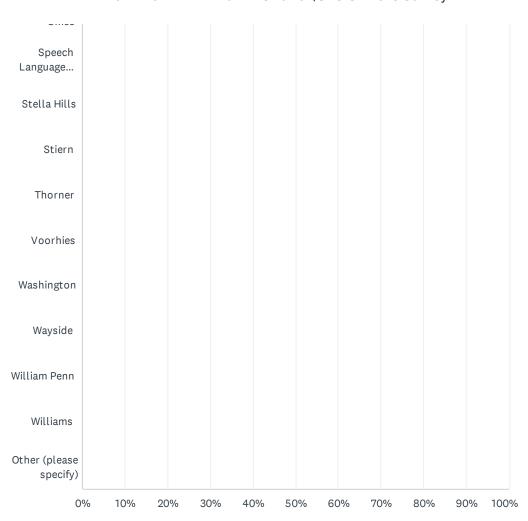
Q1 School Site (If you work at multiple sites choose your home site OR complete a survey for each site at which you spend significant time.)



	ı					
Harris						
Horace Mann						
Hort						
Jefferson						
Longfellow						
McKinley						
MLK						
Mt.Vernon						
Munsey						
Nichols						
Noble						
Nurses						
Owens Intermediate						
Owens Primary						
Pauly						
Pioneer						
Rafer Johnson						
Roosevelt						
Sequoia						
Sierra						
Special Ed Office						



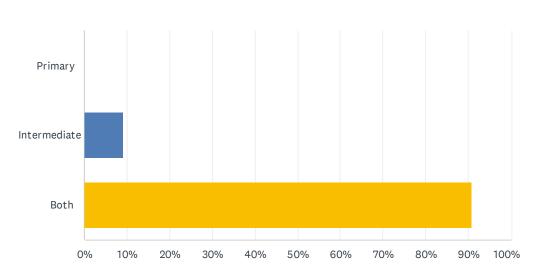
ANSWER CHOICES	RESPONSES	
Casa Loma	0.00%	0
Cato	0.00%	0
Chavez	0.00%	0
Chipman	0.00%	0
College Hts	0.00%	0
Compton	0.00%	0
Curran	0.00%	0
Downtown	0.00%	0
Ed Center	100.00%	12
Eissler	0.00%	0
Emerson	0.00%	0
Evergreen	0.00%	0
Fletcher	0.00%	0
Frank West	0.00%	0
Franklin	0.00%	0
Fremont	0.00%	0
Garza	0.00%	0
Harding	0.00%	0
Harris	0.00%	0
Horace Mann	0.00%	0
Hort	0.00%	0
Jefferson	0.00%	0
Longfellow	0.00%	0
McKinley	0.00%	0
MLK	0.00%	0
Mt.Vernon	0.00%	0
Munsey	0.00%	0
Nichols	0.00%	0
Noble	0.00%	0
Nurses	0.00%	0
Owens Intermediate	0.00%	0

Pauly	0.00%	0
Pioneer	0.00%	0
Rafer Johnson	0.00%	0
Roosevelt	0.00%	0
Sequoia	0.00%	0
Sierra	0.00%	0
Special Ed Office	0.00%	0
Speech Language Pathologist	0.00%	0
Stella Hills	0.00%	0
Stiern	0.00%	0
Thorner	0.00%	0
Voorhies	0.00%	0
Washington	0.00%	0
Wayside	0.00%	0
William Penn	0.00%	0
Williams	0.00%	0
Other (please specify)	0.00%	0
Total Respondents: 12		

#	OTHER (PLEASE SPECIFY)	DATE
	There are no responses.	

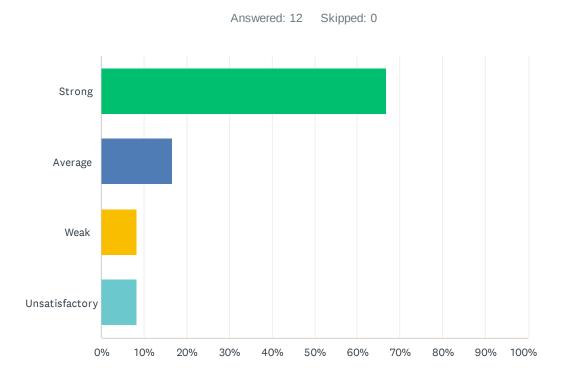
Q2 Instructional Grade Level or Support Services





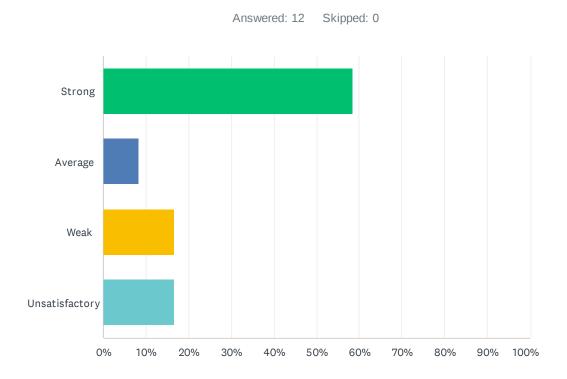
ANSWER CHOICES	RESPONSES	
Primary	0.00%	0
Intermediate	9.09%	1
Both	90.91%	10
TOTAL		11

Q3 Site administration is sensitive to the needs of students, staff, and the community.



ANSWER CHOICES	RESPONSES	
Strong	66.67%	8
Average	16.67%	2
Weak	8.33%	1
Unsatisfactory	8.33%	1
TOTAL		12

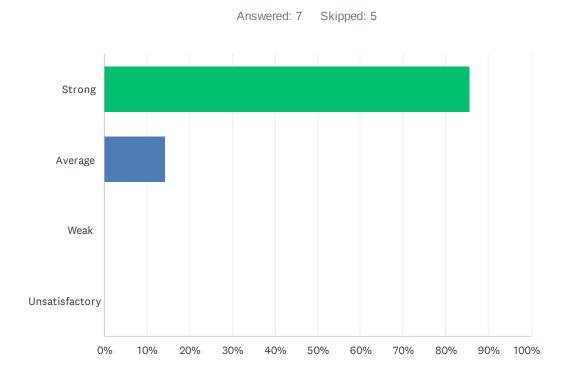
Q4 Site administration treats staff with respect; you feel like a valued member of a team.



Strong 58.33% 7 Average 8.33% 1 Weak 16.67% 2 Unsatisfactory 16.67% 2 TOTAL 12	ANSWER CHOICES	RESPONSES	
Weak 16.67% 2 Unsatisfactory 16.67% 2	Strong	58.33%	7
Unsatisfactory 16.67% 2	Average	8.33%	1
Orisalistaciony	Weak	16.67%	2
TOTAL 12	Unsatisfactory	16.67%	2
	TOTAL		12

#	COMMENT	DATE
	There are no responses.	

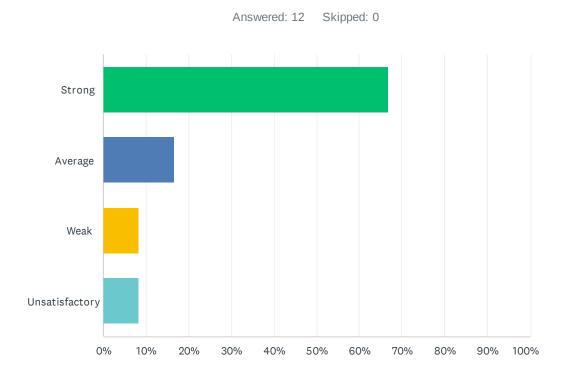
Q5 Site administration conducts classroom visits /ZOOM visits in the least disruptive manner and leaves timely feedback (within 24 hours).



ANSWER CHOICES	RESPONSES	
Strong	85.71%	6
Average	14.29%	1
Weak	0.00%	0
Unsatisfactory	0.00%	0
TOTAL		7

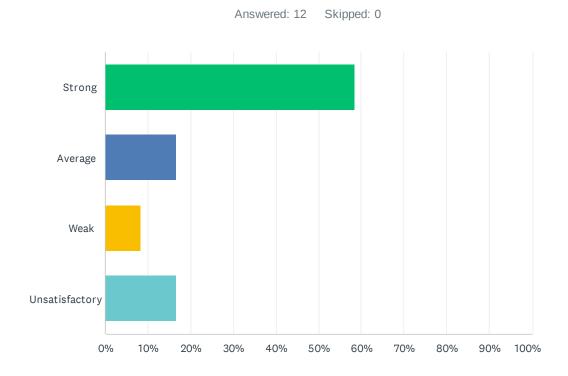
#	COMMENT:	DATE
1	Unsure	2/8/2022 7:56 PM
2	N/A	1/26/2022 11:31 PM
3	N/A	1/26/2022 12:52 PM

Q6 Site administration follows the contract and respects personal rights.



ANSWER CHOICES	RESPONSES	
Strong	66.67%	8
Average	16.67%	2
Weak	8.33%	1
Unsatisfactory	8.33%	1
TOTAL		12

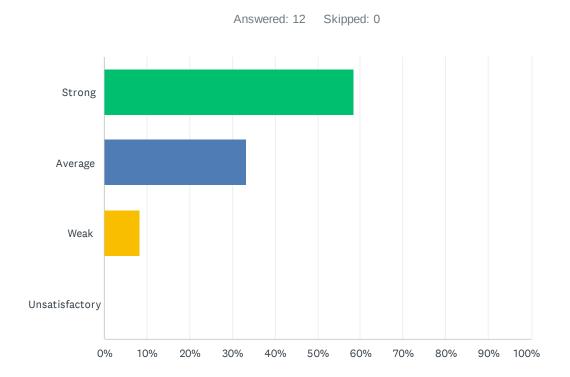
Q7 Administration utilizes staff according to their job description (ie. Coaches, APL's, Specialists & Staff).



ANSWER CHOICES	RESPONSES	
Strong	58.33%	7
Average	16.67%	2
Weak	8.33%	1
Unsatisfactory	16.67%	2
TOTAL		12

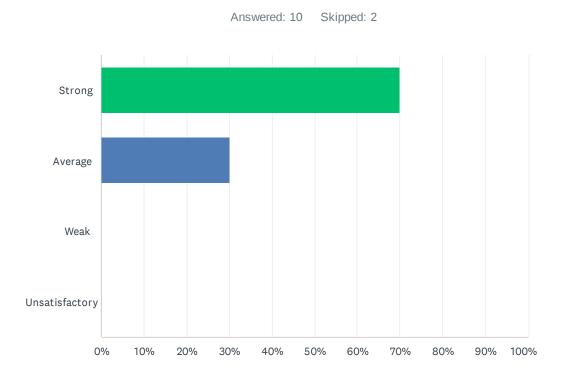
#	COMMENT	DATE
1	Subbing everyday is exhausting, stressful, and unhealthy practice being exposed to 25 different students and staff every. Single. Day.	1/26/2022 11:31 PM

Q8 Administration maintains open communication with staff, parents, and students.



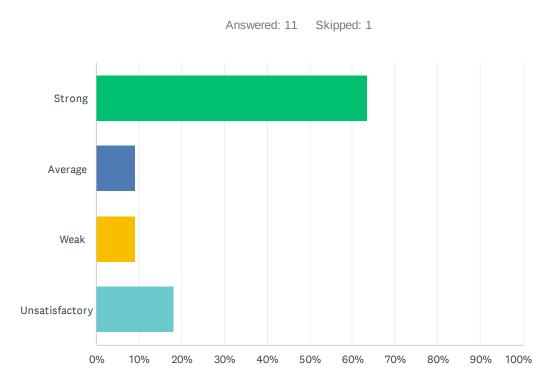
ANSWER CHOICES	RESPONSES	
Strong	58.33%	7
Average	33.33%	4
Weak	8.33%	1
Unsatisfactory	0.00%	0
TOTAL		12

Q9 Administration supports staff against attacks and criticism from parents.



ANSWER CHOICES	RESPONSES	
Strong	70.00%	7
Average	30.00%	3
Weak	0.00%	0
Unsatisfactory	0.00%	0
TOTAL		10

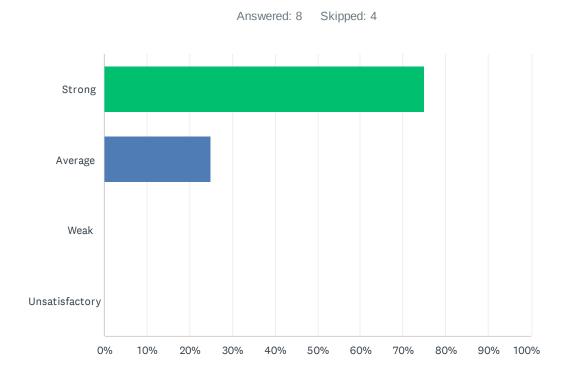
Q10 Site administration treats all teachers equally; there is no preferential treatment.



ANSWER CHOICES	RESPONSES	
Strong	63.64%	7
Average	9.09%	1
Weak	9.09%	1
Unsatisfactory	18.18%	2
TOTAL		11

#	COMMENT	DATE
	There are no responses.	

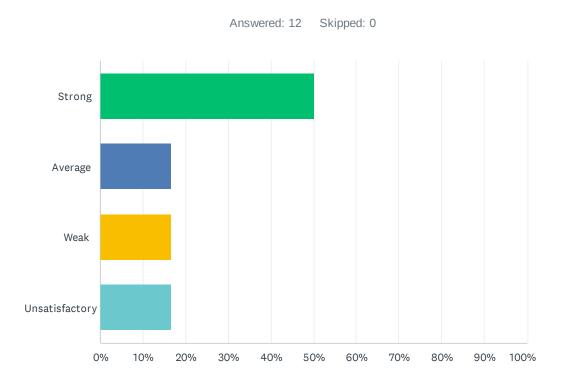
Q11 Administration supports classroom discipline procedures and follows District discipline guidelines.



ANSWER CHOICES	RESPONSES	
Strong	75.00%	6
Average	25.00%	2
Weak	0.00%	0
Unsatisfactory	0.00%	0
TOTAL		8

#	COMMENTS	DATE
1	N/A	2/8/2022 7:56 PM
2	N/A	1/26/2022 12:52 PM

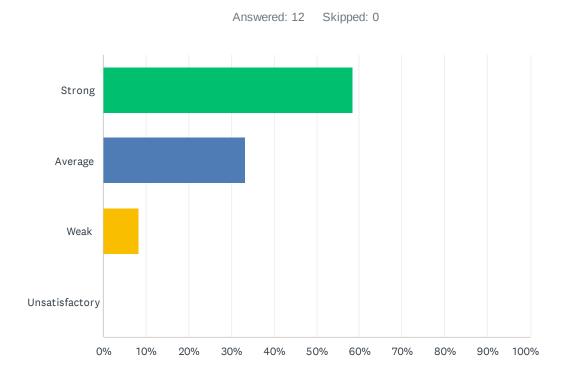
Q12 The administration has been supportive and minimized additional stress.



ANSWER CHOICES	RESPONSES	
Strong	50.00%	6
Average	16.67%	2
Weak	16.67%	2
Unsatisfactory	16.67%	2
TOTAL		12

#	COMMENT	DATE
	There are no responses.	

Q13 Administration has communicated expectations and information during the COVID pandemic.



ANSWER CHOICES	RESPONSES	
Strong	58.33%	7
Average	33.33%	4
Weak	8.33%	1
Unsatisfactory	0.00%	0
TOTAL		12

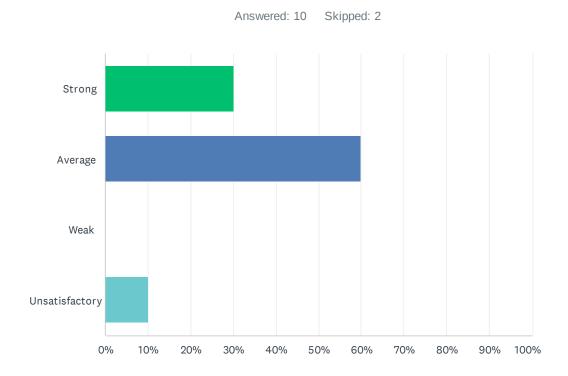
#	COMMENT	DATE
	There are no responses.	

Q14 Does your administrator impact the working conditions, positively or negatively, at your worksite?

Answered: 10 Skipped: 2

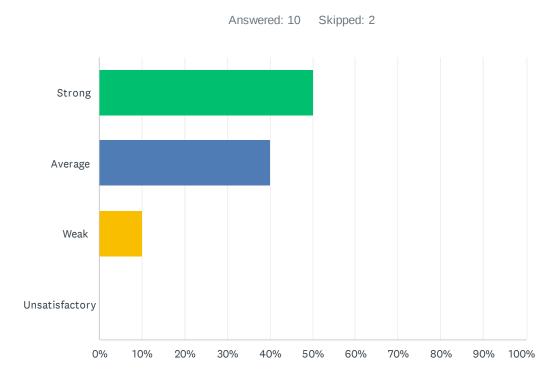
#	RESPONSES	DATE
1	Positive	3/21/2022 6:14 PM
2	Positive	3/21/2022 6:13 PM
3	positively	2/18/2022 7:29 PM
4	My administrator is very supportive.	2/18/2022 11:01 AM
5	Having more than one administrator causes the work environment to continually swing between positive and negative daily.	2/8/2022 8:49 PM
6	Negatively	2/8/2022 8:42 PM
7	Neutral. Often times more negatively than positively.	2/8/2022 7:56 PM
8	Negatively	1/28/2022 4:35 PM
9	Neutral	1/26/2022 11:31 PM
10	Positively	1/26/2022 12:52 PM

Q15 Site staff is involved in setting school policies and budgetary priorities.



ANSWER CHOICES	RESPONSES	
Strong	30.00%	3
Average	60.00%	6
Weak	0.00%	0
Unsatisfactory	10.00%	1
TOTAL		10

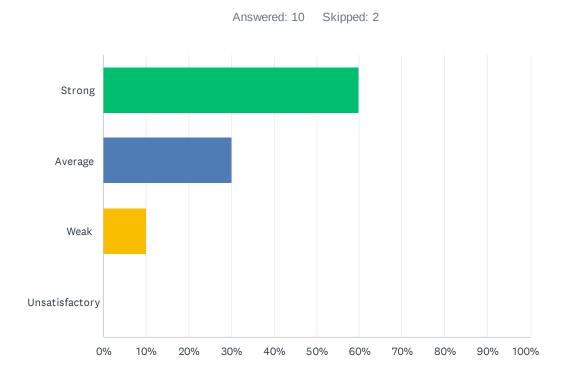
Q16 Site meetings are productive and not excessive.



ANSWER CHOICES	RESPONSES	
Strong	50.00%	5
Average	40.00%	4
Weak	10.00%	1
Unsatisfactory	0.00%	0
TOTAL		10

#	COMMENT	DATE
1	Due to subbing we haven't had a meeting in months.	1/26/2022 11:33 PM

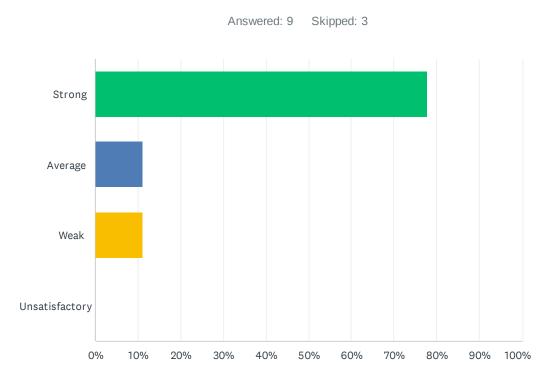
Q17 During Covid, meetings have not been excessive and have been productive.



ANSWER CHOICES	RESPONSES	
Strong	60.00%	6
Average	30.00%	3
Weak	10.00%	1
Unsatisfactory	0.00%	0
TOTAL		10

#	COMMENT	DATE
1	No meetings have occurred recently.	1/26/2022 11:33 PM

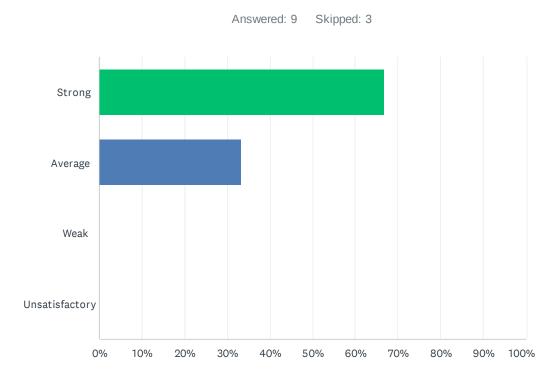
Q18 My site receives daily consecutive uninterrupted planning/preparation time. (30 minutes / 40 minutes)



ANSWER CHOICES	RESPONSES	
Strong	77.78%	7
Average	11.11%	1
Weak	11.11%	1
Unsatisfactory	0.00%	0
TOTAL		9

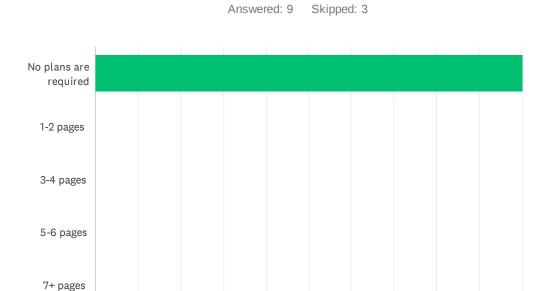
#	COMMENT	DATE
1	N/A	1/26/2022 11:33 PM

Q19 Staff is given time to input district required data (ie. Benchmarks, Dibels, CFAs, Report Cards, etc).



ANSWER CHOICES	RESPONSES	
Strong	66.67%	6
Average	33.33%	3
Weak	0.00%	0
Unsatisfactory	0.00%	0
TOTAL		9

Q20 Teachers are required to submit complete, but not excessively lengthy lesson plans.



0%

10%

20%

30%

40%

50%

60%

70%

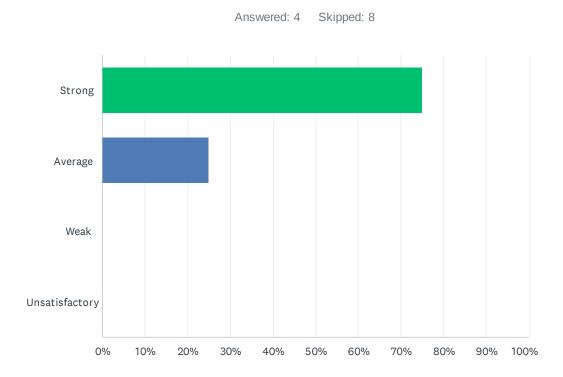
80%

ANSWER CHOICES	RESPONSES	
No plans are required	100.00%	9
1-2 pages	0.00%	0
3-4 pages	0.00%	0
5-6 pages	0.00%	0
7+ pages	0.00%	0
TOTAL		9

90% 100%

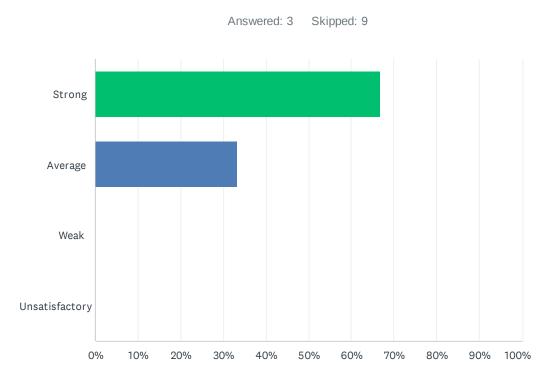
#	COMMENT	DATE
1	does not apply	2/18/2022 7:29 PM
2	N/A	1/26/2022 12:53 PM

Q21 The Special Education Department is assisting you with your questions, problems, and concerns.



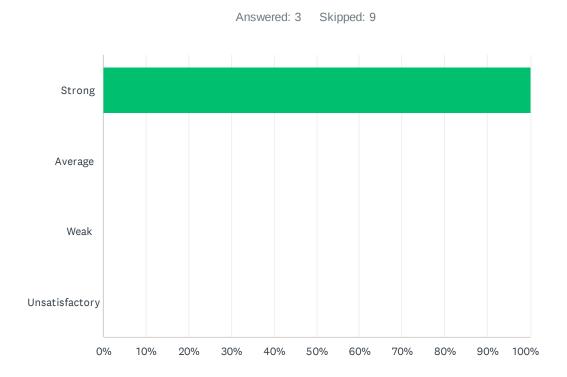
ANSWER CHOICES	RESPONSES	
Strong	75.00%	3
Average	25.00%	1
Weak	0.00%	0
Unsatisfactory	0.00%	0
TOTAL		4

Q22 Special Education class size is balanced within each program to ensure student safety and individualized instruction.



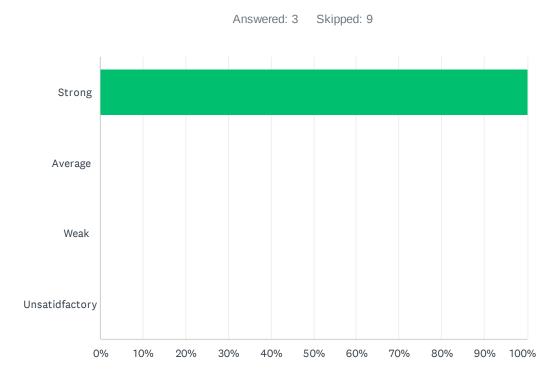
ANSWER CHOICES	RESPONSES	
Strong	66.67%	2
Average	33.33%	1
Weak	0.00%	0
Unsatisfactory	0.00%	0
TOTAL		3

Q23 Special education teachers have opportunities to participate in school-based, content area staff development.



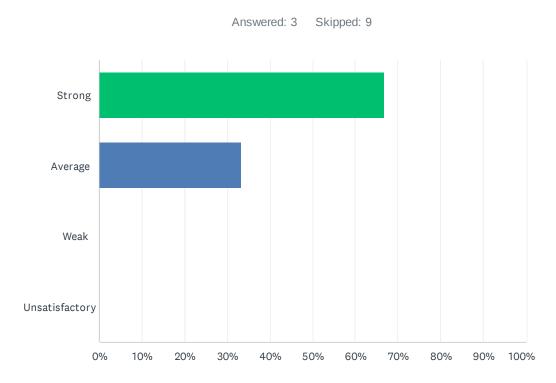
ANSWER CHOICES	RESPONSES	
Strong	100.00%	3
Average	0.00%	0
Weak	0.00%	0
Unsatisfactory	0.00%	0
TOTAL		3

Q24 Special education teachers have access to ALL instructional resources provided to general education teachers.



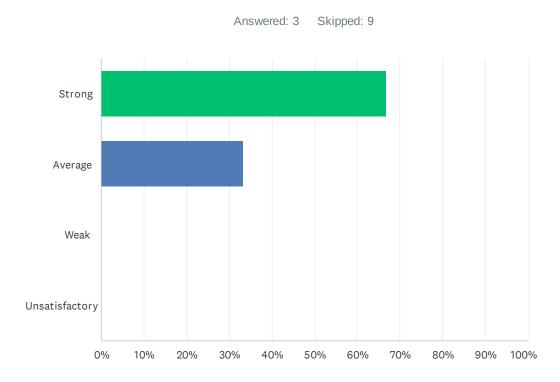
ANSWER CHOICES	RESPONSES	
Strong	100.00%	3
Average	0.00%	0
Weak	0.00%	0
Unsatidfactory	0.00%	0
TOTAL		3

Q25 Special education teachers are adequately trained in the administration of state assessments and District IEP's.



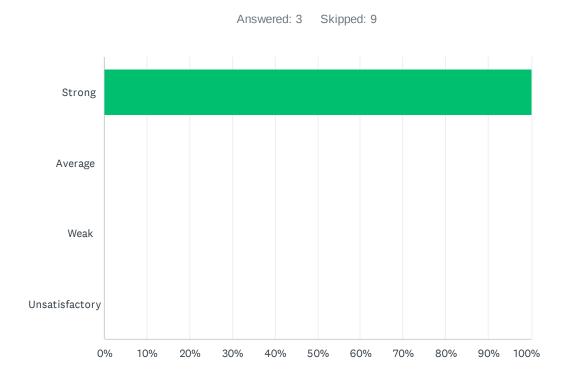
ANSWER CHOICES	RESPONSES	
Strong	66.67%	2
Average	33.33%	1
Weak	0.00%	0
Unsatisfactory	0.00%	0
TOTAL		3

Q26 The site principal is accessible to discuss special education issues.



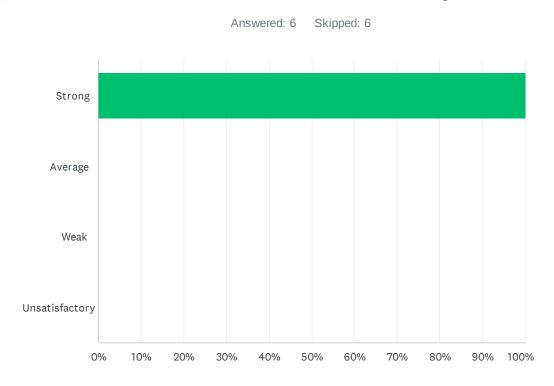
ANSWER CHOICES	RESPONSES	
Strong	66.67%	2
Average	33.33%	1
Weak	0.00%	0
Unsatisfactory	0.00%	0
TOTAL		3

Q27 The site principal promotes equal opportunities for all students to learn.



ANSWER CHOICES	RESPONSES	
Strong	100.00%	3
Average	0.00%	0
Weak	0.00%	0
Unsatisfactory	0.00%	0
TOTAL		3

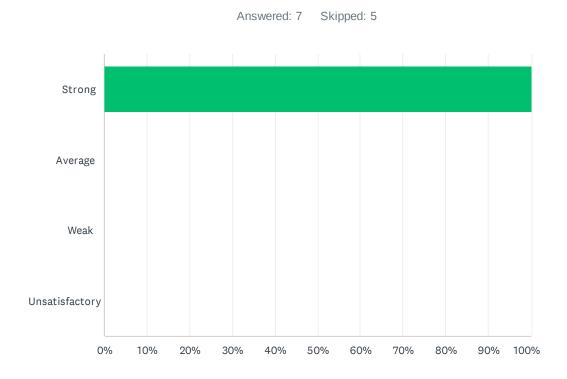
Q28 Staff and students feel safe while attending online classes.



ANSWER CHOICES	RESPONSES	
Strong	100.00%	6
Average	0.00%	0
Weak	0.00%	0
Unsatisfactory	0.00%	0
TOTAL		6

#	COMMENT	DATE
1	N/A	2/8/2022 7:58 PM

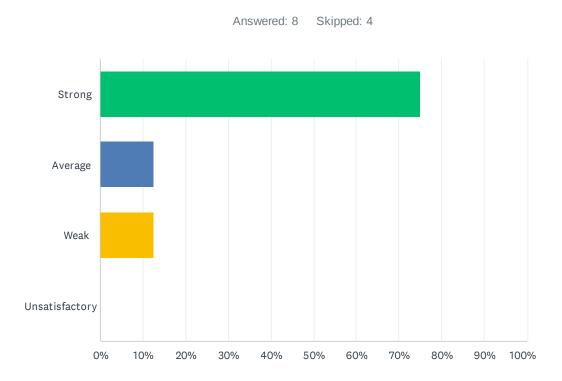
Q29 Administration has been helpful and supportive regarding student discipline during COVID.



ANSWER CHOICES	RESPONSES	
Strong	100.00%	7
Average	0.00%	0
Weak	0.00%	0
Unsatisfactory	0.00%	0
TOTAL		7

#	COMMENT	DATE
1	N/A	2/8/2022 7:58 PM

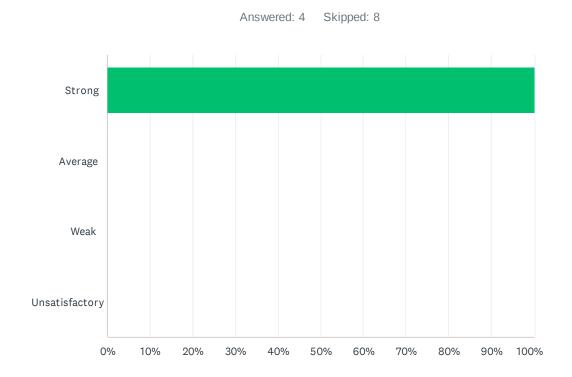
Q30 Teachers have been given or trained to use effective tools to improve online behavior.



Strong 75.00% 6 Average 12.50% 1 Weak 12.50% 1 Unsatisfactory 0.00% 0 TOTAL 8	ANSWER CHOICES	RESPONSES	
Weak 12.50% 1 Unsatisfactory 0.00% 0	Strong	75.00%	6
Unsatisfactory 0.00% 0	Average	12.50%	1
Orisalistaciony	Weak	12.50%	1
TOTAL 8	Unsatisfactory	0.00%	0
	TOTAL		8

#	COMMENT	DATE
	There are no responses.	

Q31 When ODR's (office disciplinary referral) are written, the teacher's word is valued and trusted.

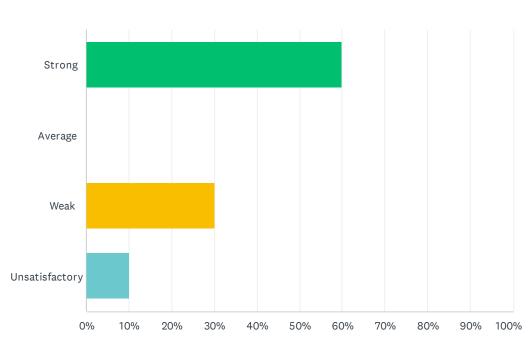


ANSWER CHOICES	RESPONSES	
Strong	100.00%	4
Average	0.00%	0
Weak	0.00%	0
Unsatisfactory	0.00%	0
TOTAL		4

#	COMMENT	DATE
1	na	2/18/2022 11:44 AM
2	N/A	2/8/2022 7:58 PM

Q32 My site has a positive atmosphere.

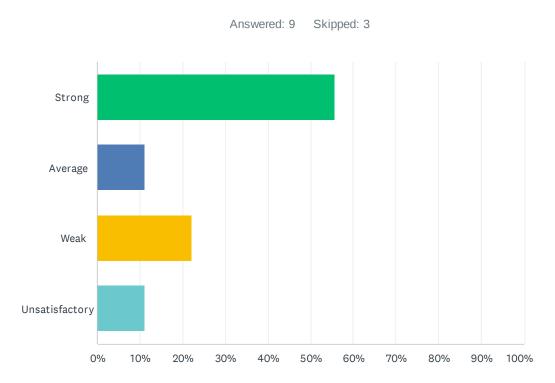




ANSWER CHOICES	RESPONSES	
Strong	60.00%	6
Average	0.00%	0
Weak	30.00%	3
Unsatisfactory	10.00%	1
TOTAL		10

#	COMMENT	DATE
1	Rapport and spirit are at a low point	1/26/2022 11:35 PM

Q33 I would recommend my site to other employees and prospective teachers.



Strong 55.56% 5 Average 11.11% 1 Weak 22.22% 2 Unsatisfactory 11.11% 1 TOTAL 9	ANSWER CHOICES	RESPONSES	
Weak 22.22% 2 Unsatisfactory 11.11% 1	Strong	55.56%	5
Unsatisfactory 11.11% 1	Average	11.11%	1
Orisalistaciory	Weak	22.22%	2
TOTAL 9	Unsatisfactory	11.11%	1
	TOTAL		9

#	COMMENT	DATE
	There are no responses.	