DOORS & MOLDING 2017 - revised

697 Rahway Ave. Union NJ 07083 Ph. 908-851-2894 F. 908-851-2895 www.canarycc.com

CLOSET

CABINETRY

About

Doors are constructed from exact match polyester wrapped mdf moldings and melamine center panels in Tafisa, Uniboard and American Laminates colors. In stock are 6 profiles and 43 different colors with matching accessory moldings. All corner joints are mortise and tenon joinery.

Ordering

All orders are placed online through our ordering site: **canary.allmoxy.com** Doors and drawer faces are a six day production time. Glass inserts carry a ten day production time. In stock moldings are available for same day shipment. Rush orders are available at an additional charge. All doors and drawer faces are custom made to your specifications, therefore are not returnable.

Shipping

We use the most economical shipping method for your order and add actual shipping charges to your order. Doors up to 60" can be boxed as well as moldings. Oversize doors up to 96" are palletized. We use FedEx ground for boxed shipments and chose the best carrier for pallet orders.

Warranty

Doors and moldings are warranted against manufacturing defects and delaminating for five years from delivery. Doors over 50" are not covered by any warping warranty. The warranty is limited to door or molding replacement only, therefore shipping, installation and related expenses are not covered.

Hinging

Hinge drilling is available in the Blum / Salice pattern. The hinge cup diameter is 35mm with a tab distance of 5mm. (note: If you are using face frame hinges, please let us know as the tab distance is 3mm)

Standard drilling is as follows:

Door height	hole locations
2 holes: 0" to 35.7"	79mm from top and bottom
3 holes: 35.75" to 50.15"	79mm / center / 79mm
4 holes: 50.19" to 70.75"	79mm / 463mm
5 holes: over 70.86"	79mm / 463mm / center

Glass inserts

Factory installed glass inserts are available in three options:

Clear tempered


Frosted tempered

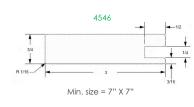
Mirror with safety backing

All inserts are 1/4" and are adhered in the frames in place of the 1/4" panel, fully captive in the frame.



DOOR & DRAWER FACE STYLES







4546 Large Shaker

4459 Small Shaker

AVAILABLE COLORS



		1		
SOLID COLORS —				
WHITE L-080	WHITE SMOOTHWOOD L-080	WHITE URBANIA L-080	IVORY L-204	
woodgrains				
SUMMER FLAME L-420	CANDLE LIGHT L-421	CHOCOLATE PEAR L-444	RUBY PLANK MAPLE L-478	RUSTIC CHERRY L-521
ALTO COLORS				
LATITUDE NORTH L-530	LATITUDE SOUTH L-531	LATITUDE WEST L-532	LATITUDE EAST L-533	NORTHWESTER L-534
SOUTHWESTER L-535	BREAKWATER L-537	RIVER ROCK L-538	SUMMER BREEZE L-540	WINTER CHERRY L-541

AUTUMN LEAVES L-542

BEACHWOOD L-550

BOARDWALK L-551

AVAILABLE COLORS



VIVA COLORS



Tête à Tête - M2001



Sunset Cruise - M2002



Casting at First Light - M2007



Weekend Getaway - M2003



After-Hours - M2010



Winter Fun - M2004



Stargazer - M2011



Sunday Brunch - M2005



Après-Ski - M2015



Tea for Two - M2006

URBANIA COLORS








DARK CHOCOLATE L-494













All 8' lengths. See availability chart as all profiles are not stocked in all colors.

Any color and profile can be special ordered; minimums apply.

AVAILABLE COLORS **Uniboard**[®]

SOLID COLORS			
WHITE	WHITE WOODPRINT	ANTIQUE WHITE	4766 Contemporary Cornice
RIVIERA OAK			
NIZZA K13	CANNES K15	CASSIS K17	4 U2*
WOODPRINT COLORS			3/4" 19,7 mm
SILVA H-50	ZAHARA H-S1	RIVA H-52	4794 Baseboard
EMBER H-53	SKYE H-54	MYSTIC H-55	4632 Batten
AURA COLORS			
CHILL H-56	SIRATA H-64	CANYON H-65	VINTAGE H-66




SOLID COLORS		WOODGRAINS (TAFIS	A*)	
AMLAM WHITE	ANTIQUE WHITE	SUMMER FLAME	CANDLE LIGHT	CHOCOLATE PEAR

REAL WOOD TEXTURE SOLID COLORS







FOLKSTONE RW TEXTURE

REAL WOOD TEXTURE (TAFISA'S ALTO *) -

LATITUDE NORTH	LATITUDE SOUTH	LATITUDE WEST	LATITUDE EAST	NORTHWESTER
SOUTHWESTER	BREAKWATER	RIVER ROCK	SUMMER BREEZE	WINTER CHERRY
				* Western USA

AUTUMN LEAVES

SPRING BLOSSOM

BEACHWOOD

BOARDWALK

AVAILABILITY CHART







AME. LAMINATES UNIBOARD 4300 4307 4459 4546 TAFISA TRADITIONAL DRAWER TRADITIONAL DOOR LARGE SHAKER SMALL SHAKER $\sim \geq$ • • • White TX • • • • White woodprint • • • White urbania SOLID COLORS White smooth • • Antique white e • • White RW Antique White RW Pumice RW • Folkstone RW

4S-	Candlelight	٠	•	•	٠	•	•
SAIN	Rustic cherry	•		•	•	٠	٠
DG	Summer flame	٠	•	٠	•	٠	٠
00	Ruby plank maple	٠		٠	٠	٠	٠
≥	Chocolate pear	•	•	•	•	•	٠

	Silva	•	•	•	•
Ż	Zahara	•	•	•	•
PRI	Riva	•	•	•	•
	Ember	•	•	•	•
DM-	Skye	•	•	•	•
	Mystic	•	•	•	•

$\mathbf{\mathbf{v}}$			
OAI	Nizza	•	•
RA	Cannes	•	•
IVIE	Cassis	•	•
<u>Ч</u>			

1			
	Chill	٠	•
RA	Strata	٠	٠
-AU	Canyon	٠	٠
	Vintage	٠	٠



4741

TRANSITIONAL



WP22 CONTEMPORARY CROWN





4766 CONTEMPORARY CORNICE



4632 BATTEN

 \square

•	•	•	•	•	•
•		•	٠		•
•		•	•		•
•		•	•		•
•	•	•		•	•
•		•	•		•
					÷
•		•	•		•
•		•	•		•

•	•	•	•	•
•	•	•	•	•
•	•	•	•	•
•	•	•	•	•
•	•	•	•	•

•	•	•	•
•	•	•	•
•	•	•	•
•	•	•	•
•	•	•	•
•	•	•	•

•	•	•	•
•	•	•	•
•	•	•	•

•	•
•	•
•	•
•	•

AVAILABILITY CHART

1	161	a.	1	1	







IIA		TAFISA	UNIBOARD	AME. LAMIN	4307 TRADITIONAL DRAWER	4300 TRADITIONAL	4459 SMALL SHAKER	4546 LARGE SHAKER	
	White chocolate	٠					٠	٠	
BAN	Milk chocolate	٠					٠	٠	
-URI	Dark chocolate	٠					٠	٠	

LAMINATES

	Latitude north	•	•		•	
	Latitude south	٠	•			
	Latitude west	•	•			
	Latitude east	•	•			
	Northwester	•	•			
	Southwester	•	•			
Õ	Breakwater	•	•			
AL ⁻	River rock	•	•			
	Summer breeze	•	•		•	•
	Winter cherry	•	•			
	Autumn leaves	•	•		•	•
	Beachwood	•	•			
	Boardwalk	•	•			
	Spring blossom	•	•		•	•

	Tête à Tête	•	•
	Sunset Cruise	•	•
	Weekend Getaway	•	•
	Winter Fun	•	•
A	Sunday Brunch	•	•
>	Tea for Two	•	•
	Casting at First Light	•	•
	After-Hours	•	•
	Stargazer	•	•
	Après-Ski	•	•

- AVIV



4741 TRANSITIONAL









4634 LARGE CORNICE



 \bigcirc

•	•	٠	٠	۰
•	•	٠	٠	٠
•	•	٠	•	٠

•		٠	•	٠
•		٠	•	۲
•		٠	•	٠
٠		٠	•	۲
٠		٠	•	۲
•		٠	•	٠
•		٠	•	٠
•		٠	•	٠
•	٠	٠	•	۲
٠		٠	•	۲
•	•	٠	•	٠
•		•	•	٠
•		٠	•	٠
•	٠	•	•	•

٠	•	۲	•
•	٠	٠	•
٠	•	۲	•
•	•	٠	٠
•	•	•	•
•	•	٠	•
٠	•	۲	•
٠	•	٠	•
•	٠	٠	•
•	•	٠	٠



697 Rahway Ave. Union NJ 07083 Ph. 908-851-2894 F. 908-851-2895 www.canarycc.com