
BEXAR COUNTY EMERGENCY SERVICES DISTRICT NO. 4

ANNUAL FINANCIAL REPORT

FISCAL YEAR ENDED SEPTEMBER 30, 2020



BEXAR COUNTY EMERGENCY SERVICES DISTRICT NO. 4 ANNUAL FINANCIAL REPORT FISCAL YEAR ENDED SEPTEMBER 30, 2020

DISTRICT OFFICIALS

PRESIDENT JOHN JACK HUBER

VICE PRESIDENT ARTHUR RASMUSSEN

TREASURER STEPHEN G. SURRATT

ASSISTANT TREASURER RON HAYGOOD


SECRETARY ROBIN ROBERTS

ACCOUNTANT JOHN J SCHAFER, CPA

ATTORNEY BURNS, ANDERSON, JURY & BRENNER, LLP

AUDITOR


MARGARET NIXON, CPA



BEXAR COUNTY EMERGENCY SERVICES DISTRICT NO. 4 ANNUAL FINANCIAL REPORT FOR THE YEAR ENDED SEPTEMBER 30, 2020

TABLE OF CONTENTS

Pa	AGE
TITLE PAGE DISTRICT OFFICIALS TABLE OF CONTENTS	i ii iii
	111
FINANCIAL SECTION	
INDEPENDENT AUDITOR'S REPORT	. 1
MANAGEMENT'S DISCUSSION AND ANALYSIS	3
BASIC FINANCIAL STATEMENTS	. 9
STATEMENT OF NET POSITION	10
STATEMENT OF ACTIVITIES	. 11
BALANCE SHEET - GOVERNMENTAL FUNDS	. 12
RECONCILIATION OF THE BALANCE SHEET TO THE STATEMENT OF NET POSITION	. 13
STATEMENT OF REVENUES, EXPENDITURES AND CHANGES IN FUND BALANCES GOVERNMENTAL FUNDS	. 14
RECONCILIATION OF THE STATEMENT OF REVENUES, EXPENDITURES AND CHANGES IN FUND BALANCE OF GOVERNMENT FUNDS TO THE STATEMENT OF ACTIVITIES	. 15
NOTES TO BASIC FINANCIAL STATEMENTS	16
REQUIRED SUPPLEMENTARY INFORMATION	. 27
SCHEDULE OF REVENUES, EXPENDITURES AND CHANGES IN FUND BALANCES – BUDGET AND ACTUAL - GENERAL FUND	. 28
SCHEDULE OF REVENUES, EXPENDITURES AND CHANGES IN FUND BALANCES – BUDGET AND ACTUAL - SPECIAL REVENUE FUND	. 29
NOTES TO SCHEDULE OF REVENUES, EXPENDITURES AND CHANGES IN FUND BALANCE – BUDGET AND ACTUAL	. 30
OTHER SUPPLEMENTARY INFORMATION	. 31
COMPARATIVE BALANCE SHEETS – GENERAL FUND	. 32
COMPARATIVE STATEMENTS OF REVENUES, EXPENDITURES AND CHANGES IN FUND BALANCE – GENERAL FUND	. 33
COMPARATIVE BALANCE SHEETS – SPECIAL REVENUE FUND	. 34
COMPARATIVE STATEMENTS OF REVENUES, EXPENDITURES AND CHANGES IN FUND BALANCE – SPECIAL REVENUE FUND	35



INDEPENDENT AUDITOR'S REPORT

District Commissioners
Bexar County Emergency Services District No. 4

Report on the Financial Statements

We have audited the accompanying financial statements of the governmental activities and the major fund of the Bexar County Emergency Services District No. 4, as of and for the year ended September 30, 2020, and the related notes to the financial statements, which collectively comprise the basic financial statements of the District's primary government as listed in the table of contents.

Management's Responsibility for the Financial Statements

The Bexar County Emergency Services District No. 4's management is responsible for the preparation and fair presentation of these financial statements in accordance with accounting principles generally accepted in the United States of America; this includes the design, implementation, and maintenance of internal control relevant to the preparation and fair presentation of financial statements that are free from material misstatement, whether due to fraud or error.

Auditor's Responsibility

Our responsibility is to express an opinion on these financial statements based on our audit. We conducted our audit in accordance with auditing standards generally accepted in the United States of America. Those standards require that we plan and perform the audit to obtain reasonable assurance about whether the financial statements are free from material misstatement.

An audit involves performing procedures to obtain evidence about the amounts and disclosures in the financial statements. The procedures selected depend on the auditor's judgment, including the assessment of the risks of material misstatement of the financial statements, whether due to fraud or error. In making those risk assessments, the auditor considers internal controls relevant to the entity's preparation and fair presentation of the financial statements in order to design audit procedures that are appropriate in the circumstances, but not for the purpose of expressing an opinion on the effectiveness of the entity's internal control. Accordingly, we express no such opinion. An audit also includes evaluating the appropriateness of accounting policies used and the reasonableness of significant accounting estimates made by management, as well as evaluating the overall presentation of the financial statements.

We believe that the audit evidence we have obtained is sufficient and appropriate to provide a basis for our audit opinions.

19318 Sherwood Trail Helotes, Texas 78023 Phone: 210-827-5353 mnixon@mnixoncpa.com

Opinions

In our opinion, the financial statements referred to above present fairly, in all material respects, the respective financial position of the governmental activities and the major fund of Bexar County Emergency Services District No. 4, as of September 30, 2020, and the respective changes in financial position and, where applicable, cash flows thereof for the year then ended in accordance with accounting principles generally accepted in the United States of America.

Other Matters

Required Supplementary Information

Accounting principles generally accepted in the United States of America require that management's discussion and analysis, and budgetary comparison information be presented to supplement the basic financial statements. Such information, although not a part of the basic financial statements, is required by the Governmental Accounting Standards Board, who considers it to be an essential part of financial reporting for placing the basic financial statements in an appropriate operational, economic, or historical context. We have applied certain limited procedures to the required supplementary information in accordance with auditing standards generally accepted in the United States of America, which consisted of inquiries of management about the methods of preparing the information and comparing the information for consistency with management's response to our inquiries, the basic financial statements, and other knowledge we obtained during our audit of the basic financial statements. We do not express an opinion or provide any assurance on the information because the limited procedures do not provide us with sufficient evidence to express an opinion or provide any assurance.

Other Information

Our audit was conducted for the purpose of forming opinions on the financial statements that collectively comprise Bexar County Emergency Services District No. 4 basic financial statements. The comparative statements section is presented for purposes of additional analysis and is not required to be part of the basic financial statements.

The comparative statements are the responsibility of management and were derived from and relate directly to the underlying accounting and other records used to prepare the basic financial statements. Such information has been subjected to the auditing procedures applied in the audit of the basic financial statements and certain additional procedures, including comparing and reconciling such information directly to the underlying accounting and other records used to prepare the basic financial statements or to the basic financial statements themselves, and other additional procedures in accordance with auditing standards generally accepted in the United States of America. In our opinion, the information is fairly stated, in all material respects, in relation to the financial statements taken as a whole.

The introductory and statistical sections have not been subjected to the auditing procedures applied in the audit of the basic financial statements and, accordingly, we do not express an opinion or provide any assurance on them.

Margaret Nixon, CPA

May 12, 2021

MANAGEMENT'S DISCUSSION AND ANALYSIS

This section of Bexar County Emergency Services District No. 4's annual financial report presents our discussion and analysis of the District's financial performance during the fiscal year ended September 30, 2020. Please read it in conjunction with the District's financial statements, which follow this section.

FINANCIAL HIGHLIGHTS

- The District's total net position was \$5,654,012 at September 30, 2020.
- During the year, the District's expenses were \$1,184,405 less than the \$2,627,949 generated in taxes and other revenues for governmental activities.
- The total cost of the District's programs increased by \$1,331,250 from last year, but no programs were eliminated this year.
- The general fund reported a fund balance this year of \$6,578,072.
- The District did not issue bonds during fiscal year ending September 30, 2020

OVERVIEW OF THE FINANCIAL STATEMENTS

This annual report consists of three parts—management's discussion and analysis (this section), the basic financial statements, and required supplementary information. The basic financial statements include two kinds of statements that present different views of the District:

- The first two statements are *government-wide financial statements* that provide both *long-term* and *short-term* information about the District's overall financial status.
- The remaining statements are *fund financial statements* that focus on *individual parts* of the government, reporting the District's operations in more detail than the government-wide statements.
- The governmental funds statements tell how general government services were financed in the short term as well as what remains for future spending.

The financial statements also include notes that explain some of the information in the financial statements and provide more detailed data. The statements are followed by a section of *required supplementary information* that further explains and supports the information in the financial statements. Figure A-1 shows how the required parts of this annual report are arranged and related to one another.

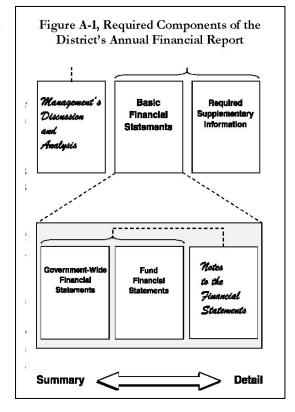


Figure A-2 summarizes the major features of the District's financial statements, including the portion of the District government they cover and the types of information they contain. The remainder of this overview section of management's discussion and analysis explains the structure and contents of each of the statements.

		Fund Statement
Type of Statements	Government-wide	Governmental Funds
Scope	Entire District's government (except fiduciary funds).	The activities of the District that are not proprietary or fiduciary.
Required financial statements	• Statement of net position. • Statement of activities.	 Balance Sheet. Statement of revenues, expenditures, and changes in fund balances.
Accounting basis and measurement focus	Accrual accounting and economic resources focus.	Modified accrual accounting and current financial resources focus.
Type of asset/liability information	All assets and liabilities, both financial and capital, short-term and long-term.	Only assets expected to be used-up and liabilities that become due during the year or soon thereafter, no capital assets included.
Type of inflow/outflow information	All revenues and expenses during year, regardless of when cash is received or paid.	Revenues for which cash is received during or soon after the end of the year; expenditures when goods or services have been received and payment is due during the year or soon thereafter.

Government-Wide Statements

The government-wide statements report information about the District as a whole using accounting methods similar to those used by private-sector companies. The statement of net position includes all of the government's assets, deferred outflows of resources, deferred inflows of resources, and liabilities as applicable. All of the current year's revenues and expenses are accounted for in the statement of activities regardless of when cash is received or paid.

The two government-wide statements report the District's net position and how they have changed. Net position—the difference between the District's assets, deferred outflows of resources, deferred inflows of resources and liabilities—is one way to measure the District's financial health or position.

- Over time, increases or decreases in the District's net position are an indicator of whether its financial health is improving or deteriorating, respectively.
- To assess the overall health of the District, one needs to consider additional nonfinancial factors such as changes in the District's tax base.
- The government-wide financial statements of the District include the *Governmental activities*. Most of the District's basic services are included here, such as Emergency Services and general administration. Property taxes finance most of these activities.

Fund Financial Statements

The District has the following kinds of funds:

• Governmental funds—All of the District's basic services are included in governmental funds, which focus on (1) how cash and other financial assets that can readily be converted to cash flow in and out and (2) the balances left at year-end that are available for spending. Consequently, the governmental fund statements provide a detailed short-term view that helps you determine whether there are more or fewer financial resources that can be spent in the near future to finance the District's programs. Because this information does not encompass the additional long-term focus of the government-wide statements, we provide additional information at the bottom of the governmental funds statement, or on the subsequent page, that explain the relationship (or differences) between them.

FINANCIAL ANALYSIS OF THE DISTRICT AS A WHOLE

Net position. The District's combined net position was \$5,654,012 at September 30, 2020. (See Table A-1). The \$1,971,410 of unrestricted net position represents resources available to fund the programs of the District next year.

Table A-1Bexar County Emergency Services District No. 4 Net Position (In thousands of dollar)

	Govern	Total Percentage	
	Activ	Change	
Assets	2020	2019	2020 - 2019
Current Assets			
Cash and Cash Equivalents	\$ 6,516.1	\$ 1,973.1	230.2%
Property Taxes Receivable	49.1	40.2	22.1%
Sales Taxes Receivable	328.6	40.2	100.0%
Prepaid Accounts	125.7	125.7	0.0%
Noncurrent Assets	123.7	123.7	100.0%
Land	713.9	713.9	0.0%
Construction in Progress	1,500.0	221.6	576.9%
Property and Equipment (net of accumulated depreciation)	1,343.1	1,429.2	-6.0%
TOTAL ASSETS	10,576.5	4,503.7	134.8%
Liabilities			
Current Liabilities			
Accounts Payable	389.8	-	100.0%
Payroll Liabilities	3.6	4.6	-21.7%
Accrued Interest Payable	28.9	-	100.0%
Note Payable on Fire Station- Current	400.4	-	100.0%
Noncurrent Liabilities			
Note Payable on Fire Station- Long Term	4,099.6		100.0%
TOTAL LIABILITIES	4,922.3	2,173.8	126.4%
Net Position			
Net Investment in Capital Assets	3,556.9	20.8	17000.5%
Restricted to LSVFD	125.7	125.7	0.0%
Unrestricted	1,971.6	2,022.7	-2.5%
TOTAL NET POSITION	5,654.2	2,169.2	160.7%
TOTAL LIABILITIES AND NET POSITION	\$10,576.5	\$ 2,173.8	386.5%

Changes in Net Position. The District's total revenues were \$2,627,949. All of the District's revenue comes from taxes and investment income. There was no state aid or grants during the fiscal year.

The total cost of all programs and services was 1,443,544.

Governmental Activities

• Assessed values increased; however and the property tax rate increased from 0.05406000 to 0.05699400 resulting in increased tax revenues of \$27,743.

Table A-2
Changes in District's Net Position
(In thousands of dollars)

	` 		nmental	I	Total Percentage Change
	2020			2019	2020 - 2019
General Revenues		_	·	_	
Total General Revenues	\$	2,588.8	\$	1,648.9	57.0%
Interest		39.1		22.3	75.3%
Total Revenues		2,627.9		1,671.2	57.2%
General Expenses					
General Administration		242.1		105.2	130.1%
Emergency Services		1,201.4		1,099.1	9.3%
Total Expenses		1,443.5		1,204.3	19.9%
Increase (Decrease) in Net Position	\$	1,184.4	\$	466.9	153.7%

Table A-3 presents the cost of each of the District's largest functions, as well as each function's net cost (total cost less fees generated by the activities). The net cost reflects what was funded by local tax dollars.

• The cost of all *governmental* activities this year was \$1,443,544 and was financed 100% through taxes.

Table A-3
Net Cost of Selected District Functions
(In Thousands of dollars)

		Cost of vices		Total Percentage Change
	2020	0 2019		2020 - 2019
General Expenses				
General Administration	\$ 242.1	\$	105.2	130.1%
Emergency Services	 1,201.4		1,099.1	9.3%
Total Expenses	\$ 1,443.5	\$	1,204.3	19.9%

FINANCIAL ANALYSIS OF THE DISTRICT'S FUNDS

Revenues from governmental fund types totaled \$2,618,885. The increase in local revenues is a result of higher ad valorem tax rate and property valuations as well as implemented sales tax revenue this fiscal year.

General Fund Budgetary Highlights

Actual expenditures were \$291,995 more than budget amounts. The most significant variances resulted from administrative, professional services and emergency services.

Revenues were \$1,052,270 more than final budgeted amount. The increase in revenues is due to management's conservative approach of estimating revenues.

CAPITAL ASSETS AND DEBT ADMINISTRATION

Capital Assets. At the end of 2020, the District had invested \$4,553,665 in capital assets. (see table A-4 below). This amount, less accumulated depreciation, results in a net capital asset value of \$3,556,938.

Table A-4Capital Assets
(In Thousands of dollars)

· ·		Govern Activ		ıl	Total Percentage Change
	2020		2019		2020 - 2019
Land	\$	713.9	\$	713.9	0.0%
Construction in Progress		1,500.0		221.6	576.9%
Buildings		1,237.1		1,237.1	0.0%
Capital Improvements		204.4		204.4	0.0%
Vehicles & Equipment		871.6		834.3	4.5%
Furniture		27.7		27.7	0.0%
Totals at historical cost	\$	4,554.7	\$	3,239.0	40.6%
Total accumulated depreciation		(996.7)		(874.3)	14.0%
Net Capital Assets	\$	3,558.0	\$	2,364.7	50.5%

Detailed information about the District's capital assets is presented in the notes to the financial statements.

Long Term Debt

During the current year, the District obtained a note to finance of the construction of fire station 132. As of September 30, 2020, the District had \$4.5 million outstanding as shown on Table A-5.

Table A-5 Long-term Debt (In thousands dollars)

	 Goveri Activ	ımenta vities	ıl	Total Percentage Change
	2020		2019	2020 - 2019
Fire Station Construction Loan	\$ (4,500.0)	\$		100.0%
Total Expenses	\$ (4,500.0)	\$	_	100.0%

ECONOMIC FACTORS AND NEXT YEAR'S BUDGETS AND RATES

- Property tax rate for the 2021 budget preparation has increased from 0.054060 to 0.056994 and property valuations have increased, thus revenue projections have increased.
- General operating fund spending increased in the 2021 budget from the 2020 actual expenditures of \$2,426,510 to \$7,833,500. This is a 222.83% increase primarily due to budgeted capital outlay.

These indicators were taken into account when adopting the general fund budget for 2021. Amounts available for appropriation in the general fund budget are \$5,193,500 a increase of 98.31% over the 2020 actual revenue of \$2,618,885. Property taxes will increase due to a higher tax rate, valuations and expected growth The District will adjust expenditures to finance programs the District currently offers.

If these estimates are realized, the District's budgetary general fund balance is expected to increase by the close of 2021 primarily due to increase in revenue.

CONTACTING THE DISTRICT'S FINANCIAL MANAGEMENT

This financial report is designed to provide District No. 4 citizens, taxpayers, customers, and investors and creditors with a general overview of the District's finances and to demonstrate the District's accountability for the money it receives. If you have questions about this report or need additional financial information, contact the District Administrator by phone at 830-755-4403 or by mail at 28036 Old Boerne Stage Road, Boerne, Texas 78006.

This page left blank intentionally.

BEXAR COUNTY EMERGENCY SERVICES DISTRICT NO. 4 ANNUAL FINANCIAL REPORT FOR YEAR ENDED SEPTEMBER 30, 2020

BASIC FINANCIAL STATEMENTS

The basic financial statements include integrated sets of financial statements as required by the Governmental Accounting Standards Board (GASB). The sets of statements include:

- Government wide financial statements
- Fund financial statements:
 - Governmental funds

In addition, the notes to the financial statements are included to provide information that is essential to a user's understanding of the basic financial statements.

BEXAR COUNTY EMERGENCY SERVICES DISTRICT NO. 4 STATEMENT OF NET POSITION SEPTEMBER 30, 2020

	Governmental Activities
ASSETS	
Current Assets	
Cash and Cash Equivalents	\$ 6,516,058
Property Taxes Receivable	49,093
Sales Taxes Receivable	328,591
Prepaid Accounts	125,664
Total Current Assets	7,019,406
Property and Equipment	
Land	713,893
Construction in Progress	1,499,952
Property and Equipment (net of accumulated depreciation)	1,343,093
Total Noncurrent Assets	3,556,938
TOTAL ASSETS	10,576,344
LIABILITIES AND NET POSITION	
Liabilities	
Current Liabilities	
Accounts Payable	389,830
Payroll Liabilities	3,589
Interest Payable	28,913
Note Payable on Fire Station- Current	400,376
Total Current Liabilities	822,708
Noncurrent Liabilities:	
Note Payable on Fire Station- Long Term	4,099,624
Total Noncurrent Liabilities	4,099,624
TOTAL LIABILITIES	4,922,332
Net Position	
Net Investment in Capital Assets	3,556,938
Restricted to LSVFD	125,664
Unrestricted	1,971,410
TOTAL NET POSITION	5,654,012
TOTAL LIABILITIES AND NET POSITION	\$ 10,576,344

BEXAR COUNTY EMERGENCY SERVICES DISTRICT NO. 4 STATEMENT OF ACTIVITIES FOR YEAR ENDED SEPTEMBER 30, 2020

			Program Revenues					Total overnmental Activities		
Functions and Programs	Expenses		Expenses			arges for rvices	Gran	rating its and ibutions	(Net Expenses) Revenue
Governmental Activities										
General Administration	\$	(242,138)	\$	-	\$	-	\$	(242,138)		
Emergency Services		(1,201,406)						(1,201,406)		
Total Governmental Activities	\$	(1,443,544)	\$	-	\$			(1,443,544)		
General Revenues										
Property Taxes								1,676,644		
Sales Taxes								912,201		
Interest Income								39,104		
Total General Revenues								2,627,949		
Change in Net Position								1,184,405		
Net Position at Beginning of Year								4,469,607		
Net Position at End of Year							\$	5,654,012		

BEXAR COUNTY EMERGENCY SERVICES DISTRICT NO. 4 BALANCE SHEET GOVERNMENTAL FUNDS SEPTEMBER 30, 2020

	General Fund	<u> </u>	Special Revenue Fund District 4 e & Rescue	Go	Total overnmental Funds
REVENUES					
Property Taxes Sales Taxes Interest and Other Income	\$ 1,668,101 912,201 38,583	\$	- - 520	\$	1,668,101 912,201 39,103
Total Revenues	 2,618,885		520		2,619,405
EXPENDITURES					
Emergency Services	1,081,730		173,218		1,254,948
Administrative	96,936		-		96,936
Professional Fees	46,181		-		46,181
Directors Fees	4,216		-		4,216
Lodging and Transportation	1,947		-		1,947
Capital Outlay	1,137,675		7,100		1,144,775
Debt Service	55.005				57.025
Interest	 57,825				57,825
Total Expenditures	 2,426,510		180,318		2,606,828
Revenues of Revenues Over (Under) Expenditures	 192,375		(179,798)		12,577
OTHER FINANCING SOURCES (USES)					
Loan Proceeds for Fire Station 132	4,500,000				4,500,000
Total Other Financing Sources (Uses)	4,500,000				4,500,000
Net Change in Fund Balance	4,692,375		(179,798)		4,512,577
Fund Balance at Beginning of Year	1,878,468		439,275		2,065,495
Transfer of Cash from D4FR	7,229		(7,229)		-
Prior Period Adjustment	_		(252,248)		
Fund Balance at End of Year	\$ 6,578,072	\$		\$	6,578,072

The accompanying notes are an integral part of these financial statements.

BEXAR COUNTY EMERGENCY SERVICES DISTRICT NO. 4 RECONCILIATION OF THE BALANCE SHEET TO THE STATEMENT OF NET POSITION GOVERNMENTAL FUNDS SEPTEMBER 30, 2020

TOTAL FUND BALANCE - GOVERNMENTAL FUND	\$ 6,578,072
Amounts reported for governmental activities in the Statement of Net Position are different because:	
Capital Assets used in governmental activities are not financial resources and, therefore, are not reported in the funds.	3,556,938
Long-term liabilities are not due and payable in the current period and therefore are not reported in the funds.	(4,500,000)
Interest Payable is not due and payable in the current period and therefore is not reported in the funds.	(28,913)
Property Taxes Receivable on the Statement of Net Position that do not provide current financial resources are reported as deferred revenue in the funds.	 47,915
TOTAL NET POSITION - GOVERNMENTAL ACTIVITIES	\$ 5,654,012

BEXAR COUNTY EMERGENCY SERVICES DISTRICT NO. 4 STATEMENT OF REVENUES, EXPENDITURES AND CHANGES IN FUND BALANCES FOR THE YEAR ENDED SEPTEMBER 30, 2020

	General	<u> </u>	Special Revenue Fund District 4	Go	Total vernmental
REVENUES	 Fund	Fir	e & Rescue		Funds
Property Taxes Sales Taxes Interest and Other Income	\$ 1,668,101 912,201 38,583	\$	- - 520	\$	1,668,101 912,201 39,103
Total Revenues	2,618,885		520		2,619,405
EXPENDITURES					
Emergency Services Administrative Professional Fees Directors Fees Lodging and Transportation Capital Outlay Debt Service Interest Total Expenditures Revenues of Revenues Over (Under) Expenditures	 1,081,730 96,936 46,181 4,216 1,947 1,137,675 57,825 2,426,510		173,218 - - - 7,100 - 180,318 (179,798)		1,254,948 96,936 46,181 4,216 1,947 1,144,775 57,825 2,606,828
OTHER FINANCING SOURCES (USES)					
Loan Proceeds for Fire Station 132	 4,500,000				4,500,000
Total Other Financing Sources (Uses)	 4,500,000				4,500,000
Net Change in Fund Balance	4,692,375		(179,798)		4,512,577
Fund Balance at Beginning of Year	1,878,468		439,275		2,065,495
Transfer of Cash from D4FR	7,229		(7,229)		-
Prior Period Adjustment			(252,248)		
Fund Balance at End of Year	\$ 6,578,072	\$		\$	6,578,072


The accompanying notes are an integral part of these financial statements.

BEXAR COUNTY EMERGENCY SERVICES DISTRICT NO. 4 RECONCILIATION OF THE STATEMENT OF REVENUES, EXPENDITURES AND CHANGES IN FUND BALANCE OF GOVERNMENT FUNDS TO THE STATEMENT OF ACTIVITIES FOR THE YEAR ENDED SEPTEMBER 30, 2020

NET CHANGE IN FUND BALANCES - GOVERNMENTAL FUNDS \$ 4,512,577 Amounts reported for governmental activities in the Statement of Activities are different because: Governmental funds report capital outlays as expenditures; however, in the statement of Activities the cost of those assets is allocated over their estimated useful lives and reported as depreciation expense. This is the amount by which capital outlay exceeded 1.192.196 depreciation. Revenues in the Statement of Activities that do not provide current financial resources are not reported as revenues in the funds. The change of property tax receivable reported in the statement of activities does not provide current financial resources and, therefore, is not reported as revenue in the governmental fund. 8,545 The issuance of long-term debt (e.g. notes payable and capital leases) provide current financial resources to governmental funds, while the repayment of the principal of longterm debt consumes the current financial resources of governmental funds. Neither transactions, however, has any effect on net position. This is the net effect of these differences in the treatment of long-term debt and related items. (4,500,000)Some expenses reported in the Statement of Activities do not require the use of current financial resources and, therefore, are not reported as expenditures in governmental funds. (28,913)

1,184,405

CHANGE IN NET POSITION - GOVERNMENTAL ACTIVITIES



NOTES TO BASIC FINANCIAL STATEMENTS

NOTE 1 – SUMMARY OF SIGNIFICANT ACCOUNTING POLICIES

The Bexar County Emergency Services District No. 4 is a political subdivision of the State of Texas and was created by the Bexar County Commissioners' Court after a Public Election on May 12, 2007. The District was created to provide emergency services and promote public safety, welfare, health and convenience of persons residing in the District.

The financial statements of the District have been prepared in conformity with generally accepted accounting principles (GAAP) as applied to government units. The Governmental Accounting Standards Board (GASB) is the accepted standard setting body for establishing governmental accounting and financial reporting principles. The more significant of the District's accounting policies are described below:

A. THE FINANCIAL REPORTING ENTITY

In evaluating how to define the government for financial purposes, management has considered all potential component units. The definition of the reporting entity is based primarily on the concept of financial accountability. A primary government is financially accountable for the organizations that make up its legal entity. It is also financially accountable for legally separate organizations if its officials appoint a voting majority of an organization's governing body and either it is able to impose its will on that organization or there is a potential for the organization to provide specific financial benefits to, or to impose specific financial burdens on, the primary government.

The District has one component unit, District 4 Fire and Rescue, a nonprofit fire department. The relationship between the Department and the District is such that it meets the criteria, as set forth in GASB Statement Nos. 14, 39, 61 and 80 for inclusion as blended component unit in the reporting entity.

District 4 Fire and Rescue (the "Department") is a local nonprofit fire department without powers of taxation, organized exclusively for the purpose of providing fire protection and emergency services to the area covered by the Bexar County Emergency Services District No. 4. Bexar County Emergency Services District No. 4 appoints its Board of Commissioners as the directors of the Department.

In January 6, 2020 District 4 Fire & Rescue Board voted to put the nonprofit into hiatus with future budget of zero dollars, no bank accounts, and title and ownership of all assets have been or are being transferred to the BCESD No. 4. The title for the District 4 Fire & Rescue Station 134 and property for the construction of a new fire station were transferred to the BCESD No. 4 in January 2020.

B. GOVERNMENT-WIDE AND FUND FINANCIAL STATEMENTS

The **government-wide financial statements** include the statement of net position and the statement of activities. Government-wide statements report information on all of the activities of the District. Governmental activities are supported mainly by property taxes.

The statement of activities reflects the degree to which the direct expenses of a given function or segment is offset by program revenues. Direct expenses are those that are clearly identifiable with a specific function. Program revenues include 1) charges to customers or applicants who purchase, use or directly benefit from goods, services or privileges provided by a given function and 2) grants and contributions that are restricted to meeting the operational or capital requirements of a particular function or segment. Taxes and other items not properly included in program revenues are reported as general revenues.

NOTE 1 – SUMMARY OF SIGNIFICANT ACCOUNTING POLICIES (Cont.)

B. GOVERNMENT-WIDE AND FUND FINANCIAL STATEMENTS (Cont.)

Separate **fund financial statements** are provided for governmental funds. The General Fund meets the criteria of a *major governmental fund*. The District has no other governmental funds.

C. MEASUREMENT FOCUS, BASIS OF ACCOUNTING, AND FINANCIAL STATEMENT PRESENTATION

The **government-wide financial statements** are reported using the economic resources measurement focus and the accrual basis of accounting. Revenues are recorded when earned and expenses are recorded when a liability is incurred, regardless of the timing of related cash flows. Revenue types, which have been accrued, are revenue from the investments, intergovernmental revenue and charges for services. Property taxes are recognized in the year for which they are levied. Grants are recognized as revenue when all applicable eligibility requirements imposed by the provider are met.

Revenues are classified as *program revenues* and *general revenues*. Program revenues include 1) charges to customers or applicants for goods, services, or privileges provided, 2) operating grants and contributions, and 3) capital grants and contributions. General revenues include all taxes, grants not restricted to specific programs and investment earnings.

Governmental fund level financial statements are reported using current financial resources measurement focus and the modified accrual basis of accounting. Revenues are recognized as soon as they are both measurable and available. Revenues are considered available when they are collectible within the current period or soon enough thereafter to pay liabilities of the current period. Measurable and available revenues include revenues expected to be received within 60 days after the fiscal year ends. Receivables which are measurable but not collectible within 60 days after the end of the fiscal period are reported as deferred revenue. Property taxes which were levied prior to September 30, 2019, and became due October 1, 2019 have been assessed to finance the budget of the fiscal year beginning October 1, 2019.

Expenditures generally are recorded when a fund liability is incurred.

The government reports the following major governmental fund:

The General Fund is the general operating fund of the District and is always classified as a major fund. The General Fund is used to account for all financial resources except those required to be accounted for in another fund. Major revenue sources include property taxes and investment of idle funds. Primary expenditures are for general administration, emergency services and management.

The Special Revenue Fund is a nonprofit corporation, District 4 Fire and Rescue. This corporation is considered a blended component unit.

The District has no other major governmental funds.

D. CASH AND CASH EQUIVALENTS

Cash and cash equivalents include cash deposits and investments with a maturity date within three (3) months of the date acquired by the District.

NOTE 1 – SUMMARY OF SIGNIFICANT ACCOUNTING POLICIES (Cont.)

E. INVESTMENTS

State statutes authorize the District to invest in (a) obligations of the United States or its agencies and instrumentalities; (b) direct obligations of the State of Texas or its agencies; (c) other obligations, the principal and interest of which are unconditionally guaranteed or insured by the State of Texas or the United States; (d) obligations of states, agencies, counties, cities, and other political subdivisions of any state having been rated as to investment quality by a nationally recognized investment rating firm and having received a rating of not less than A or its equivalent; (e) certificates of deposit by state and national banks domiciled in this state that are (i) guaranteed or insured by the Federal Deposit Insurance Corporation, or its successor; or, (ii) secured by obligations that are described by (a) - (d); or, (e). Statutes also allow investing in local government investment pools organized and rated in accordance with the Interlocal Cooperation Act, whose assets consist exclusively of the obligations of the United States or its agencies and instrumentalities and repurchase assessments involving those same obligations. The District has all its monies in interest bearing checking accounts, savings accounts, money market accounts or certificates of deposit.

The District reports investments at fair value based on the hierarchy established by generally accepted accounting principles. The fair value hierarchy, which has three levels, is based on the valuation inputs used to measure an asset's fair value: Level 1 inputs are quoted prices in active markets for identical assets; Level 2 inputs are significant other observable inputs; Level 3 inputs are significant unobservable inputs.

F. PROPERTY TAXES RECEIVABLE

Accounts receivable are reported net of allowances for uncollectible accounts. The allowance account represents management's estimate of uncollectible accounts based on historical trends. An allowance for uncollectible accounts has not been established as management believes all accounts to be collectible.

Property taxes are levied based on taxable value at January 1 and become due October 1 and past due after the following January 31. Accordingly, receivables and revenues for property taxes are reflected on the government-wide statement based on the full accrual method of accounting. Property tax receivables for prior year's levy are shown net of an allowance for uncollectible.

G. PREPAID ITEMS

Certain payments to vendors reflect costs applicable to future accounting periods and are recorded as prepaid items in both government-wide and fund financial statements. At September 30, 2020, prepaid amounts totaled \$125,664 disbursed to the service provider to be used as emergency funds.

H. CAPITAL ASSETS

Capital Assets, which include land, buildings, improvements, vehicles and equipment are reported in the government-wide financial statements. All acquisitions are recorded at cost, if purchased or at fair value at date of gift, if donated. Depreciation is computed using the straight-line method over the estimated useful lives of the assets. A salvage value of 10% of original cost is utilized for fire trucks and other vehicles. When assets are disposed of, their cost and accumulated depreciation are removed from the accounts and the resulting gains or losses are credited or charged to operations. Land and construction in progress and assets in progress are recorded at cost and it is not depreciated.

NOTE 1 – SUMMARY OF SIGNIFICANT ACCOUNTING POLICIES (Cont.)

H. CAPITAL ASSETS (Cont.)

Furniture and equipment is capitalized if cost is over \$5,000. Major improvements and renewals of real property are capitalized if cost is over \$25,000. Repairs and maintenance are charged against operations as incurred. Estimated useful lives are as follows:

Fire Stations (Buildings)

Fire Fighting Equipment

Fire Trucks

Vehicles light/medium

25 years

7-10 years

12.5 years

5 years

I. DEFERRED INFLOWS OF REVENUES

Deferred inflows of resources represent an acquisition of net position that applies to a future period and so will not be recognized as an inflow of resource (revenue) until that time. Unavailable revenue is reported only in the governmental funds balance sheet under a modified accrual basis of accounting. Unavailable revenues from property tax are deferred and recognized as inflow of resource in the period the amount becomes available.

Property tax revenues are recognized when they become both measurable and available in the fund statements. Available means when due, or past due, and receivable within the current period or expected to be collected soon enough thereafter to be used to pay liabilities of the current period. Property tax revenues not expected to be available for the current period are reflected as unavailable revenue.

J. LONG-TERM OBLIGATIONS

In the government- wide financial statements, long-term debt and other long-term obligations are reported as liabilities under governmental activities. Long term debt consists of a note payable and capital lease payable.

K. FUND BALANCE

Fund balances in governmental funds are classified as follows:

Nonspendable – Represents amounts that cannot be spent because they are either not in spendable form (such as inventory or prepaid items) or legally required to remain intact.

Restricted – Represents amounts that are constrained by external parties, constitutional provisions or enabling legislation.

Committed – Represents amounts that can be used only for the specific purposes determined by a formal action of the District's commissioners. The governing council is the highest level of decision-making authority for the government that can, by adoption of an ordinance prior to the end of the fiscal year, commit fund balance. Once adopted, the limitation imposed by the ordinance remains in place until a similar action is taken (the adoption of another ordinance) to remove or revise the limitation.

Assigned – Represents amounts which the District intends to use for a specific purpose but do not meet the criteria of restricted or committed. The District may make assignments and has chosen not to delegate that authority to any other individuals.

NOTE 1 -- SUMMARY OF SIGNIFICANT ACCOUNTING POLICIES (Cont.)

Unassigned – Represents the residual balance that may be spent on any other purpose of the District.

When an expenditure is incurred for a purpose in which multiple classifications are available, the District wishes restricted balances to be spent first, committed second, and assigned third.

L. NET POSITION

Net Position represent the difference between assets, deferred outflows of resources, deferred inflows of resources, and liabilities. Net position is reported as restricted when there are limitations imposed on their use either through the enabling legislation adopted by the District or through external restrictions imposed by creditors, grantors, or laws or regulations of other governments.

M. USE OF ESTIMATES

The preparation of financial statements in conformity with generally accepted accounting principles requires management to make estimates and assumptions that affect the reported amounts of assets and liabilities and disclosure of contingent assets and liabilities at the date of the financial statements and the reported amounts of revenues and expenses during the reporting period. Actual results could differ from those estimates.

NOTE 2 – CASH AND CASH INVESTMENTS

The District's funds are required to be deposited and invested under the terms of a depository contract. The depository bank deposits for safekeeping and trust with the District's agent bank approved pledge securities in an amount sufficient to protect District funds on a day-to-day basis during the period of the contract. The pledge of approved securities is waived only to the extent of the depository bank's dollar amount of Federal Deposit Insurance Corporation ("FDIC") insurance.

1. Cash

At September 30, 2020, the carrying amount of the District's deposits in the bank was \$7,369,997 and the bank balance was \$6,516,058. Deposits in the bank balances were covered by federal deposit insurance. Deposits in excess of FDIC were cover by pledge securities and standby letter of credit by corresponding depository institution. The District's depository had pledged securities with a market value of \$1,962,108 and par value of \$1,749,437 as collateral for the District's deposits and a standby letter of credit issued in the amount of \$5,000,000. All of the District's cash was fully collateralized.

2. Investments

The District is required by Government Code Chapter 2256, The Public Funds Investment Act, to adopt, implement, and publicize an investment policy. That policy must address the following areas: 1) safety of principal and liquidity, 2) portfolio diversification, 3) allowable investments, 4) acceptable risk levels, 5) expected rates of return, 6) maximum allowable stated maturity of portfolio investments, 7) maximum average dollar-weighted maturity allowed based on the stated maturity date for the portfolio, 8) investment staff quality and capabilities, and 9) bid solicitation preferences for certificates of deposit.

NOTE 2 -- CASH AND CASH INVESTMENTS (Cont.)

The Public Funds Investment Act ("Act") requires an annual audit of investment practices. Audit procedures in this area conducted as a part of the audit of the basic financial statements disclosed that in the areas of investment practices, management reports and establishment of appropriate policies, the District adhered to the requirements of the Act. Additionally, investment practices of the District were in accordance with local policies.

The Act determines the types of investments which are allowable for the District. These include, with certain restrictions, 1) obligations of the U.S. Treasury, U.S. agencies, and the State of Texas, 2) certificates of deposit, 3) certain municipal securities, 4) securities lending program, 5) repurchase agreements, 6) bankers acceptances, 7) mutual funds, 8) investment pools, 6) guaranteed investment contracts, and 10) commercial paper,

The District had no investments at September 30, 2020.

3. Analysis of Specific Deposit and Investment Risks

GASB Statement No. 40 requires a determination as to whether the District was exposed to the following specific investment risks at year end and if so, the reporting of certain related disclosures:

a. Credit Risk

Credit risk is the risk that an issuer or other counterparty to an investment will not fulfill its obligations. The ratings of securities by nationally recognized rating agencies are designed to give an indication of credit risk. At year end, the District was not significantly exposed to credit risk.

b. Custodial Credit Risk

Deposits are exposed to custodial credit risk if they are not covered by depository insurance and the deposits are uncollateralized, collateralized with securities held by the pledging financial institution, or collateralized with securities held by the pledging financial institution's trust department or agent but not in the District's name.

Investment securities are exposed to custodial credit risk if the securities are uninsured, are not registered in the name of the government, and are held by either the counterparty or the counterparty's trust department or agent but not in the District's name.

At year end, the District was not exposed to custodial credit risk.

c. Concentration of Credit Risk

The risk is the risk of loss attributed to the magnitude of a government's investment in a single issuer. At year end, the District was not exposed to a concentration of credit risk.

d. Interest Rate Risk

This is the risk that changes in interest rates will adversely affect the fair value of an investment. At yearend, the District was not exposed to interest rate risk.

e. Foreign Currency Risk

This is the risk that exchange rates will adversely affect the fair value of an investment. At year end, the District was not exposed to foreign currency risk.

NOTE 3 – AD VALOREM (PROPERTY) TAXES

Taxes were levied on and payable as of October 1. The District has contracted with the Bexar County Tax Assessor-Collector to collect taxes on its behalf. Current year taxes become delinquent February 1. Current year delinquent taxes not paid by July 1 are turned over to attorneys for collection action.

For tax year 2020, the assessed tax rate for the District was 0.05406 per \$100 on an assessed valuation of \$3,128,495,470 used to fund 2020 activities. Total tax levy for fiscal year 2020 was \$1,691,265. As of September 30, 2020, the delinquent current taxes for 2020 were \$47,915.

NOTE 4 – CAPITAL ASSETS

Capital asset activity for the year ended September 30, 2020 was as follows:

Governmental Activities	 Balance 10/1/2019	 Additions	posals/ ansfers	 Balance 9/30/2020
Land	\$ 713,892	\$ -	\$ -	\$ 713,892
Construction in Progress	221,609	1,278,343	-	1,499,952
Buildings	1,237,122	-	-	1,237,122
Capital Improvements	204,350	-	-	204,350
Vehicles & Equipment	834,323	36,311	-	870,634
Furniture	27,715	-	-	27,715
Less Accumulated Depreciation	 (874,270)	(122,457)		 (996,727)
Governmental Capital Assets, Depreciation				
Net of Accumulated	\$ 2,364,741	\$ 1,192,197	\$ _	\$ 3,556,938

NOTE 5 – LONG TERM DEBT

Long-term debt and obligations payable at September 30, 2020 comprise of the following:

	Beginning			Ending
Governmental Activities	Balance	Additions	Reductions	Balance
Notes Payable: Fire Station Construction Loan	-	(4,500,000)	-	(4,500,000)
Total Notes Payable:	-	(4,500,000)	-	(4,500,000)

NOTE 5 – LONG TERM DEBT (Cont.)

Notes Payable:

The Fire Station Construction Loan was originally financed in the amount of \$4,500,000 and interest rate of 2.57 percent to finance a building for a fire station with ten annual payments of \$516,026 totaling \$4,500,000 of which \$660,260 will constitute interest.

Future minimum payments under this note as of September 30, 2020 are as follows:

Fiscal Year Ending	
30-Sep-20	Total
2021	516,026
2022	516,026
2023	516,026
2024	516,026
2025	516,026
2026 - 2030	2,580,130
Total Long Term Note Payments	5,160,260
Less Amounts Representing Interest	(660,260)
Net Minimum Long Term Note Payments	\$ 4,500,000

NOTE 6- PRIOR PERIOD ADJUSTMENTS

The financials for the fiscal year ended September 30, 2020 have been restated to reflect the results of a prior period adjustment to record the Department's activities. The following table summarizes these adjustments to the beginning fund balance:

Governmental Activities

District 4 Fire and Rescue

	District 4 Fire & Rescu	
	Sepcial Revenue	
		Fund
Beginning Fund Balance as previously stated	\$	439,275
Understated Fund Balance- Result of Change in Reporting Entity		(252,248)
Restated Beginning Fund Balance/Net Position	\$	187,027

NOTE 7 – CONTINGENT LIABILITIES

Litigation

The District is not aware of any pending or threatened litigation.

NOTE 8 – CONCENTRATION OF EXPENDITURES

For fiscal year 2020, the District paid the Leon Springs Volunteer Fire Department (LSVFD) \$1,080,933 for emergency services to the District and represented 75% of the District's total expenditures. The District also maintains a \$125,664 fund available to LSVFD to use for emergency purposes.

NOTE 9 – SERVICE PROVIDERS

The District is currently engaged with the LSVFD to provide emergency services to the District. The District reimburses the Department for approved expenses related to services provided. Title and ownership of all assets purchased with funds provided by the District are to remain with the service provider until the existing contractual relationship is dissolved. Upon dissolution, title and ownership of all assets purchased with District funds will be transferred to the District. The most significant assets are three 2006 fire trucks purchased in 2008 with original cost of \$1,111,000 and approximate salvage book value of \$111,100.

District 4 Fire and Rescue (a nonprofit fire department) provides equipment and housing to firefighters in stations built within the boundaries of District 4 and to be operated by the Leon Springs Volunteer Fire Department. Upon dissolution, title and ownership of all assets purchased with District's funds will be transferred to the District. District 4 Fire and Rescue was also used to obtain debt for the construction of Fire Station; however, the City of San Antonio has granted BCESD No. 4 permission to obtain debt now and the board has voted to put the nonprofit into hiatus. the District 4 Fire & Rescue has a future budget of zero dollars, no bank accounts and all assets have been or are being transferred to the BCESD No. 4. The title for the District 4 Fire & Rescue Station 134 and property for the construction of a new fire station were transferred to the ESD 4 in January 2020.


NOTE 10 - RISK MANAGEMENT

The Bexar County Emergency Services District No. 4, is exposed to various risks of loss related to torts; theft of, damage to, and destruction of assets; errors and omissions; injuries to employees; and natural disasters. To cover this risk the District contracts with the Volunteer Firemen's Insurance Services (VFIS) of Texas to provide insurance coverage for Property/Casualty. VFIS is a multi-employer group that provides for a combination of modified self-insurance and stop-loss coverage. Contributions are set annually by VFIS. Liability by the District is generally limited to the contributed amounts. Annual contributions for the year ended September 30, 2020, were \$6,341.

In 2021, the District is planning to retain capital reserves between \$500,000 and \$750,000 to provide reserves for emergency services and vehicle replacements. The decision was made based on the following challenges the District is facing: 1) The ESD 4 truck fleet is aging and will require replacement over the next 5 years and 2) as a strategic reserve for protection from unexpected loss in property values and associated tax revenue due to a catastrophic loss from a natural disaster. These reserves will be invested in accordance with the District's investment policy.

NOTE 11 - SALES AND USE TAX

At an election held on November 5, 2019, voters within the District authorized the District to adopt, assess, levy and collect a sales and use tax at the rate not to exceed one and one half percent. On November 12, 2019, the Board set a local sales and use tax of one and one-half percent on all applicable sales and uses within the boundaries of the District, effective April 1, 2020. During the current fiscal year, the District collected \$912,201 in sales tax receipts; of this amount \$328,591 is reported as receivable.



REQUIRED SUPPLEMENTARY INFORMATION

Required supplementary information includes financial information and disclosures that are required by the GASB but are not considered a part of the basic financial statements. Such information includes:

• Budgetary Comparison Schedule – General Fund

BEXAR COUNTY EMERGENCY SERVICES DISTRICT NO. 4 REQUIRED SUPPLEMENTARY INFORMATION

SCHEDULE OF REVENUES, EXPENDITURES AND CHANGES IN FUND BALANCES - BUDGET AND ACTUAL

GENERAL FUND

FOR THE YEAR ENDED SEPTEMBER 30, 2020

	Budget Amounts				Variance Favorable	
	Original		Final	Actual	(Unfavorable)	
REVENUES					<u> </u>	
Property Taxes	\$	1,635,642	\$ 1,564,615	1,668,101	\$ 103,486	
Sales Taxes		0.000	• • • •	912,201	912,201	
Interest and Other Income		8,000	2,000	38,583	36,583	
TOTAL REVENUES		1,643,642	1,566,615	2,618,885	1,052,270	
EXPENDITURES						
Current:						
Emergency Services		1,819,230	2,008,015	1,081,730	926,285	
Administrative		65,600	64,500	96,936	(32,436)	
Professional Fees		26,000	56,000	46,181	9,819	
Directors Fees		8,500	6,000	4,216	1,784	
Lodging and Transportation		1,000	-	1,947	(1,947)	
Capital Outlay		-	-	1,137,675	(1,137,675)	
Debt Service						
Interest				57,825	(57,825)	
TOTAL EXPENDITURES		1,920,330	2,134,515	2,426,510	(291,995)	
Excess (Deficiency) of Revenues						
Over (Under) Expenditures		(276,688)	(567,900)	192,375	760,275	
OTHER FINANCING SOURCES (USES)						
Loan Proceeds for Fire Station 132		_	_	4,500,000	(4,500,000)	
Total Other Financing Sources (Uses)		-		4,500,000	(4,500,000)	
					<u> </u>	
Net Changge in Fund Balance		(276,688)	(567,900)	4,692,375	5,260,275	
Fund Balance - October 1		1,878,468	1,878,468	1,878,468		
Transfer of Cash from D4FR				7,229	7,229	
Fund Balance - September 30	\$	1,601,780	\$ 1,310,568	\$ 6,578,072	\$ 5,267,504	

BEXAR COUNTY EMERGENCY SERVICES DISTRICT NO. 4 REQUIRED SUPPLEMENTARY INFORMATION

SCHEDULE OF REVENUES, EXPENDITURES AND CHANGES IN FUND BALANCES - BUDGET AND ACTUAL

SPECIAL REVENUE FUND

FOR THE YEAR ENDED SEPTEMBER 30, 2020

	Budget Aı	nounts		Variance Favorable
	Original	Final	Actual	(Unfavorable)
REVENUES				
Interest			520	520
TOTAL REVENUES			520	520
EXPENDITURES				
Current:				
Emergency Services	43,400	43,400	173,218	(129,818)
Professional Fees	8,000	8,000	-	8,000
Administrative	8,000	8,000	-	
Fire Staion Upgrade	700,000	700,000		700,000
TOTAL EXPENDITURES	759,400	759,400	173,218	578,182
Excess (Deficiency) of Revenues				
Over (Under) Expenditures	(759,400)	(759,400)	(172,698)	586,702
OTHER FINANCING SOURCES (USES)				
Transfers In (Out)	759,000	759,000	-	759,000
Total Other Financing Sources (Uses)	759,000	759,000		759,000
Net Changge in Fund Balance	(400)	(400)	(172,698)	(172,298)
Fund Balance - October 1			439,275	439,275
Transfer of Cash from D4FR	-	-	(7,229)	(7,229)
Prior Period Adjustment			(252,248)	(252,248)
Fund Balance - September 30	\$ (400)	\$ (400)	\$ 7,100	\$ 259,748

BEXAR COUNTY EMERGENCY SERVICES DISTRICT NO. 4 NOTES TO SCHEDULE OF REVENUES, EXPENDITURES AND CHANGES IN FUND BALANCE BUDGET AND ACTUAL SEPTEMBER 30, 2020

Budgetary Information – The budget is prepared in accordance with accounting principles generally accepted in the United States of America. The District maintains strict budgetary controls. The objective of these controls is to ensure compliance with legal provisions embodied in the annual appropriated budget approved by the District's Board and as such is a good management control device.

Budgetary preparation and control is exercised at the department level. Actual expenditures may not legally exceed appropriations at the fund level. Actual expenditures did not exceed appropriations for the year ended September 30, 2020.



OTHER SUPPLEMENTARY INFORMATION

Other supplementary information includes financial statements and schedules not required by the GASB, nor a part of the basic financial statements, but are presented for purposes of additional analysis.

Such statements and schedule include:

- Comparative Balance Sheet General Fund
- Comparative Statements of Revenues, Expenditures and Changes in Fund Balances

BEXAR COUNTY EMERGENCY SERVICES DISTRICT NO. 4 COMPARATIVE BALANCE SHEETS - GENERAL FUND SEPTEMBER 30, 2020 AND 2019

	2020	2019
ASSETS		
Cash and Cash Equivalents	\$ 6,516,058	\$ 1,756,042
Property Taxes Receivable	49,093	40,242
Sales Taxes Receivable	328,591	40,243
Prepaid Accounts	125,664	125,664
Total Assets	7,019,406	1,921,948
LIABILITIES, DEFERRED INFLOWS OF RESOURCES AND FUND BALANCE		
Liabilities		
Accounts Payable	389,830	-
Payroll Liabilities	3,589	4,109
Total Liabilities	393,419	4,109
Deferred Inflows of Resources		
Unavailable Property Tax Revenue	47,915	39,371
Fund Balance		
Nonspendable	125,664	125,664
Unassigned	6,452,408	1,878,468
Total Fund Balance	6,578,072	1,878,468
TOTAL LIABILITIES, DEFERRED INFLOWS OF RESOURCES		
AND FUND BALANCE	\$ 7,019,406	\$ 1,921,948

BEXAR COUNTY EMERGENCY SERVICES DISTRICT NO. 4 COMPARATIVE STATEMENTS OF

REVENUES, EXPENDITURES, AND CHANGES IN FUND BALANCES - GENERAL FUND

FOR YEARS ENDED SEPTEMBER 30, 2020 AND 2019

	2020	2019
REVENUES		
Property Taxes Sales Taxes Interest and Other Income	\$ 1,668,101 912,201 38,583	\$ 1,645,121 - 21,334
Total Revenues	2,618,885	1,666,455
EXPENDITURES		
Emergency Services	1,081,730	998,697
Administrative	96,936	58,428
Professional Fees	46,181	33,021
Directors Fees	4,216	4,557
Lodging and Transportation	1,947	557
Capital Outlay	1,137,675	-
Debt Service	-	
Interest	57,825	- -
Total Expenditures	2,426,510	1,095,260
Revenues of Revenues Over (Under) Expenditures	192,375	(34,288)
OTHER FINANCING SOURCES (USES)		
Transfers In (Out)	-	(200,000)
Loan Proceeds for Fire Station 132	4,500,000	
Total Other Financing Sources (Uses)	4,500,000	(200,000)
Net Change in Fund Balance	4,692,375	(234,288)
Fund Balance at Beginning of Year	1,878,468	2,112,756
Transfer of Cash from D4FR	7,229	
Fund Balance at End of Year	\$ 6,578,072	\$ 1,878,468

BEXAR COUNTY EMERGENCY SERVICES DISTRICT NO. 4 COMPARATIVE BALANCE SHEET – SPECIAL REVENUE FUND DISTRICT 4 FIRE AND RESCUE FOR YEARS ENDED SEPTEMBER 30, 2020 AND 2019

	2020		2019		
ASSETS					
Cash and Cash Equivalents	\$	-	\$	217,027	
Total Assets				217,027	
LIABILITIES, DEFERRED INFLOWS OF RESOURCES AND FUND BALANCE					
Liabilities					
Accounts Payable				30,000	
Total Liabilities				30,000	
Fund Balance					
Nonspendable		-		-	
Unassigned				187,027	
Total Fund Balance				187,027	
TOTAL LIABILITIES, DEFERRED INFLOWS OF RESOURCES					
AND FUND BALANCE	\$	-	\$	217,027	

BEXAR COUNTY EMERGENCY SERVICES DISTRICT NO. 4 COMPARATIVE STATEMENTS OF REVENUES, EXPENDITURES, AND CHANGES IN FUND BALANCES - SPECIAL REVENUE FUND DISTRICT 4 FIRE AND RESCUE FOR YEARS ENDED SEPTEMBER 30, 2020 AND 2019

	2020	2019
REVENUES		
Interest and Other Income	520	989
Total Revenues	520	989
EXPENDITURES		
Emergency Services	173,218	100,355
Interest	-	106,897
Administrative	-	4,747
Professional Fees		6,950
Total Expenditures	173,218	218,949
Revenues of Revenues Over (Under) Expenditures	(172,698)	(217,960)
OTHER FINANCING SOURCES (USES)		
Transfers In (Out)	-	200,000
Total Other Financing Sources (Uses)		200,000
Net Change in Fund Balance	(179,798)	(17,960)
Fund Balance at Beginning of Year	439,275	(1,376,170)
Transfer of Cash from D4FR	(7,229)	1,833,405
Prior Period Adjustment	(252,248)	
Fund Balance at End of Year	\$ -	\$ 439,275

This page is left blank intentionally.