
# **POLS 381 (1): Internationl Political Economy**

Fall Semester 2019 | Taiyi Sun | Course CIP Code: 45.1001

### 19 | Students Enrolled 13 | Students Responded 68.42% | Response Rate



# Your Average Scores 5 Point Scale



#### Your Overall Mean Ratings 5 Point Scale

Ratings of Summative Questions	Raw	Adj.
D. Excellent Teacher	4.7	4.7
E. Excellent Course	4.4	4.5

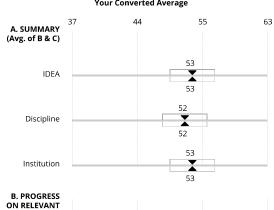
#### **Your Overall Converted Ratings**

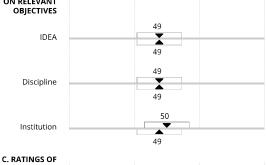
Ratings of Summative Questions	Raw	Adj.
D. Excellent Teacher		
IDEA	56	56
Discipline	55	55
Institution	56	56
E. Excellent Course		
IDEA	55	57
Discipline	54	54
Institution	55	56

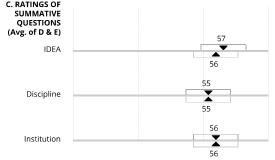
#### **Converted Average Buckets** Based on a Bell Curve

Lower Similar (Middle 40%) Higher (Next 20%)









12/18/2019, 5:17 PM 1 of 4

						Your (	Convert	ed Aver	age		
		Your Avera Point	ge (5 Scale)	% of Stude Rating		IDEA		Discip	oline	Institu	ution
Student Ratings of Learning on Relevant Objectives	Importance Rating	Raw	Adj.	1 or 2	4 or 5	Raw	Adj.	Raw	Adj.	Raw	Adj.
Gaining a basic understanding of the subject (e.g., factual knowledge, methods, principles, generalizations, theories)	Е	4.2	4.2	0	77	50	50	49	49	50	51
$\label{lem:periodic} Developing \ knowledge \ and \ understanding \ of \ diverse \ perspectives, \ global \ awareness, \ or \ other \ cultures$	М	3.9	4	0	69	49	50	47	47	49	50
Learning to apply course material (to improve thinking, problem solving, and decisions)	į	3.9	3.9	0	62	47	47	48	48	47	48
Developing specific skills, competencies, and points of view needed by professionals in the field most closely related to this course	М	3.9	3.9	8	69	46	46	48	48	47	48
Acquiring skills in working with others as a member of a team	М	4	4	0	77	52	52	55	55	51	53
Developing creative capacities (inventing; designing; writing; performing in art, music, drama, etc.)	М	2.6	2.6	54	31	34	34	39	39	33	35
Gaining a broader understanding and appreciation of intellectual/cultural activity (music, sci-	М	3.1	3.1	38	38	38	38	41	41	38	38

		Your Converted Average					
Course Description	Your Average	IDEA	Discipline	Institution			
Amount of coursework	3.2	47	49	49			
Difficulty of subject matter	3.8	59	59	59			

		Your Converted Average						
Student Description	Your Average	IDEA	Discipline	Institution				
As a rule, I put forth more effort than other students on academic work.	3.8	50	49	50				
I really wanted to take this course regardless of who taught it.	3.4	44	46	45				
When this course began I believed I could master its content.	4.1	54	54	55				
My background prepared me well for this course's requirements.	4.1	57	57	57				

# Formative

Teaching Essentials	Your Average	Students Rating	Suggested Action
Demonstrated the importance and significance of the subject matter	4.5	0% (1 or 2)	You employed the method with frequency typical of those teaching classes of
		85% (4 or 5)	similar size and level of student motivation.
Made it clear how each topic fit into the course	4.6	0% (1 or 2)	You employed the method more frequently than those teaching classes of
		100% (4 or 5)	similar size and level of student motivation.
Explained course material clearly and concisely	4.4	0% (1 or 2)	You employed the method more frequently than those teaching classes of
		100% (4 or 5)	similar size and level of student motivation.
Introduced stimulating ideas about the subject	4.2	0% (1 or 2)	You employed the method with frequency typical of those teaching classes of
		77% (4 or 5)	similar size and level of student motivation.
Inspired students to set and achieve goals which really challenged them	3.6	8% (1 or 2)	You employed the method with frequency typical of those teaching classes of
		62% (4 or 5)	similar size and level of student motivation.

	(	
Your Average	Students Rating	Suggested Action
4.2	0% (1 or 2)	You employed the method with frequency typical of those teaching classes of
	85% (4 or 5)	similar size and level of student motivation.
3.9	0% (1 or 2)	You employed the method with frequency typical of those teaching classes of
	69% (4 or 5)	similar size and level of student motivation.
4.5	0% (1 or 2)	You employed the method more frequently than those teaching classes of
	92% (4 or 5)	similar size and level of student motivation.
3.3	8% (1 or 2)	You employed the method less frequently than those teaching classes of simi-
	31% (4 or 5)	lar size and level of student motivation.
Your Average	Students Rating	Suggested Action
	Average 4.2 3.9 4.5 3.3	Average  4.2 0% (1 or 2) 85% (4 or 5)  3.9 0% (1 or 2) 69% (4 or 5)  4.5 0% (1 or 2) 92% (4 or 5)  3.3 8% (1 or 2) 31% (4 or 5)  Your Students Rating

Students Rating Suggested Action

Your Average

# Quantitative

**Active Learning** 

2 of 4

Describe the frequency of your instructor's teaching procedures.	Hardly Ever	Occasional ly	Sometime s	Frequently	Almost Always	N	DNA	SD	M
The Instructor:  Found ways to help students answer their own questions	0% (0)	0% (0)	15.38% (2)	69.23% (9)	15.38% (2)	13	0	0.55	4
Describe the frequency of your instructor's teaching procedures.	Hardly Ever	Occasional ly	Sometime s	Frequently	Almost Always	N	DNA	SD	M
The Instructor:  Related course material to real life situ-	0% (0)	0% (0)	7.69% (1)	38.46% (5)	53.85% (7)	13	0	0.63	4.46
ations  Created opportunities for students to	0% (0)	7.69% (1)	61.54% (8)	23.08% (3)	7.69% (1)	13	0	0.72	
apply course content outside the class- room		. ,							
Introduced stimulating ideas about the subject	0% (0)	0% (0)	23.08% (3)	38.46% (5)	38.46% (5)	13	0	0.77	4.15
Involved students in hands-on projects such as research, case studies, or real life activities	0% (0)	0% (0)	15.38% (2)	53.85% (7)	30.77% (4)	13	0	0.66	4.15
Inspired students to set and achieve goals which really challenged them	0% (0)	7.69% (1)	30.77% (4)	53.85% (7)	7.69% (1)	13	0	0.74	3.62
Asked students to share ideas and experiences with others whose backgrounds and viewpoints differ from their own	7.69% (1)	7.69% (1)	15.38% (2)	38.46% (5)	30.77% (4)	13	0	1.19	3.77
Asked students to help each other understand ideas or concepts	0% (0)	7.69% (1)	23.08% (3)	61.54% (8)	7.69% (1)	13	0	0.72	3.69
Gave projects, tests, or assignments that required original or creative thinking	0% (0)	0% (0)	15.38% (2)	53.85% (7)	30.77% (4)	13	0	0.66	4.15
Encouraged student-faculty interaction outside of class (e.g., office visits, phone calls, email)	0% (0)	7.69% (1)	23.08% (3)	38.46% (5)	30.77% (4)	13	0	0.92	3.92
Describe your progress on:	No Apparent Progress	Slight Progress	Moderate Progress		Exceptiona I Progress	N	DNA	SD	M
Gaining a basic understanding of the subject (e.g., factual knowledge, methods, principles, generalizations, theories)	0% (0)	0% (0)	23.08% (3)	38.46% (5)	38.46% (5)	13	0	0.77	4.15
Developing knowledge and understand- ing of diverse perspectives, global awareness, or other cultures	0% (0)	0% (0)	30.77% (4)	46.15% (6)	23.08% (3)	13	0	0.73	3.92
Learning to <i>apply</i> course material (to improve thinking, problem solving, and decisions)	0% (0)	0% (0)	38.46% (5)	30.77% (4)	30.77% (4)	13	0	0.83	3.92
Developing specific skills, competencies, and points of view needed by professionals in the field most closely related to this course	0% (0)	7.69% (1)	23.08% (3)	38.46% (5)	30.77% (4)	13	0	0.92	3.92
Acquiring skills in working with others as a member of a team	0% (0)	0% (0)	23.08% (3)	53.85% (7)	23.08% (3)	13	0	0.68	4
Developing creative capacities (invent- ing; designing; writing; performing in art, music, drama, etc.)	30.77% (4)	23.08% (3)	15.38% (2)	15.38% (2)	15.38% (2)	13	0	1.44	2.62
Gaining a broader understanding and appreciation of intellectual/cultural activity (music, science, literature, etc.)	15.38% (2)	23.08% (3)	23.08% (3)	15.38% (2)	23.08% (3)	13	0	1.38	3.08
Developing skill in expressing myself orally or in writing	0% (0)	23.08% (3)	23.08% (3)	23.08% (3)	30.77% (4)	13	0	1.15	3.62
Learning how to find, evaluate, and use resources to explore a topic in depth	0% (0)	7.69% (1)	30.77% (4)	23.08% (3)	38.46% (5)	13	0	1	3.92
Developing ethical reasoning and/or ethical decision making	7.69% (1)	30.77% (4)	23.08% (3)	7.69% (1)	30.77% (4)	13	0	1.37	3.23
Learning to analyze and critically evaluate ideas, arguments, and points of view	0% (0)	7.69% (1)	30.77% (4)	23.08% (3)	38.46% (5)	13	0	1	3.92
Learning to apply knowledge and skills to benefit others or serve the public good	0% (0)	23.08% (3)	15.38% (2)	30.77% (4)	30.77% (4)	13	0	1.14	3.69
Learning appropriate methods for col- lecting, analyzing, and interpreting nu- merical information	0% (0)	7.69% (1)	30.77% (4)	30.77% (4)	30.77% (4)	13	0	0.95	3.85
The Course: On the next two items, compare this course with others you have taken at this institution.	Much Less than Most Courses	Less than Most Courses	About Average	More than Most Courses	Much More than Most Courses	N	DNA	SD	M
Amount of coursework	0% (0)	16.67% (2)	58.33% (7)	16.67% (2)	8.33% (1)	12	0	0.8	3.17
Difficulty of subject matter	0% (0)	0% (0)	25% (3)	66.67% (8)	8.33% (1)	12	0	0.55	3.83

3 of 4

As a rule, I put forth more effort than         %(0)         133(0)         1667(0)         1667(0)         1667(0)         1667(0)         1667(0)         1667(0)         1667(0)         1667(0)         1667(0)         1667(0)         1667(0)         1667(0)         183(0)         183(0)         184(0)										
When this course began I believed I could master its content.         0% (0)         25% (3)         41.67% (5)         33.33% (4)         12         0         0.76         4.08           My background prepared me well for this course's requirements.         0% (0)         0% (0)         25% (3)         41.67% (5)         33.33% (4)         12         0         0.76         4.08           Overall, I rate this instructor an excelent teacher.         0% (0)         0% (0)         8.33% (1)         16.67% (2)         75% (9)         12         0         0.62         4.67		0% (0)	8.33% (1)	16.67% (2)	58.33% (7)	16.67% (2)	12	0	0.8	3.83
My background prepared me well for this course's requirements.         0% (0)         0% (0)         25% (3)         41.67% (5)         33.33% (4)         12         0         0.76         4.08           Overall, I rate this instructor an excellent teacher.         0% (0)         0% (0)         8.33% (1)         16.67% (2)         75% (9)         12         0         0.62         4.67		0% (0)	25% (3)	16.67% (2)	50% (6)	8.33% (1)	12	0	0.95	3.42
Overall, I rate this instructor an excellent teacher.         0% (0)         0% (0)         8.33% (1)         16.67% (2)         75% (9)		0% (0)	0% (0)	25% (3)	41.67% (5)	33.33% (4)	12	0	0.76	4.08
lent teacher.		0% (0)	0% (0)	25% (3)	41.67% (5)	33.33% (4)	12	0	0.76	4.08
Overall, I rate this course as excellent.         0% (0)         0% (0)         8.33% (1)         41.67% (5)         50% (6)         12         0         0.64         4.42		0% (0)	0% (0)	8.33% (1)	16.67% (2)	75% (9)	12	0	0.62	4.67
	Overall, I rate this course as excellent.	0% (0)	0% (0)	8.33% (1)	41.67% (5)	50% (6)	12	0	0.64	4.42

## Qualitative

### Comments -

- I have always viewed reading assignments as having the purpose of supporting and enhancing what was already taught in class. The readings in this class posed two challenges in that I myself have difficulties in learning from solely reading the information and that most classes worked to build off of what was discussed in the readings prior, not vice versa. These worsened my overall experience in the class and my ability to gain the most possible from the information provided.
- Dr. Tsun is one of the best professors I've had at CNU

4 of 4