FOR LEASE - TEEL CROSSING - NEC & NWC MAIN ST & TEEL PWY, FRISCO, TX



Contact: Vaughn Miller 214-390-3444 vaughn@vcmdevelopment.com



25 Highland Park Village Suite 100 Dallas, TX 75205 www.VCMRE.com



TEEL CROSSING PHASE III NWC MAIN ST & TEEL PKWY FRISCO, TX

DEV

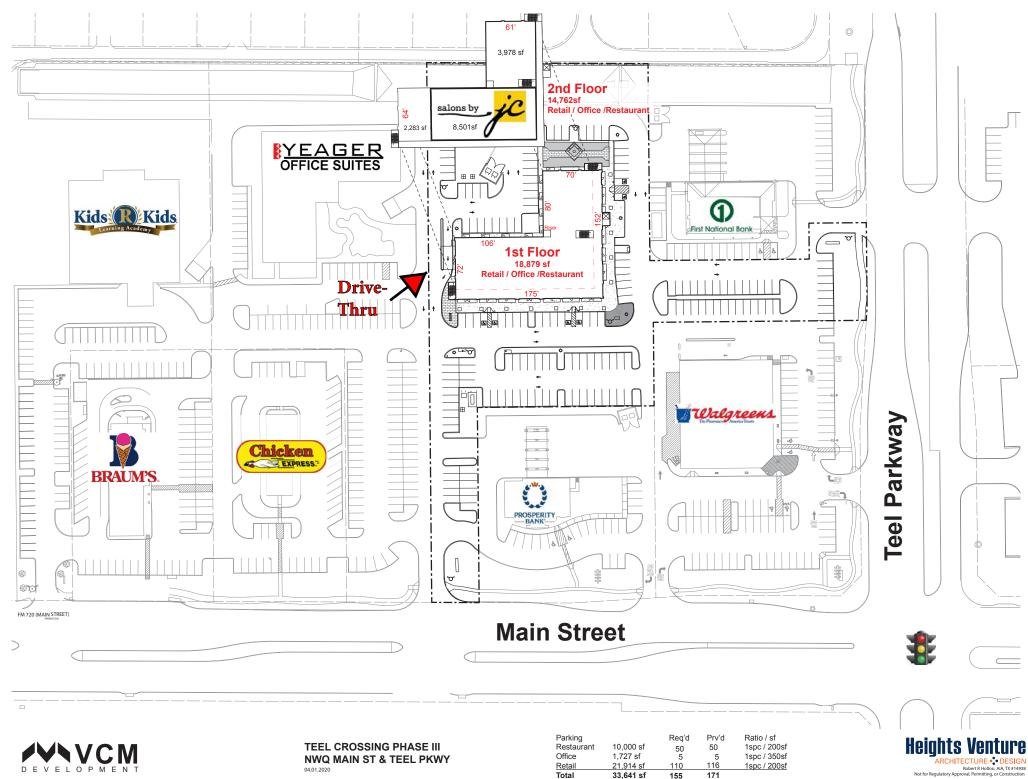
YEAGER OFFICE SUITES

Thru

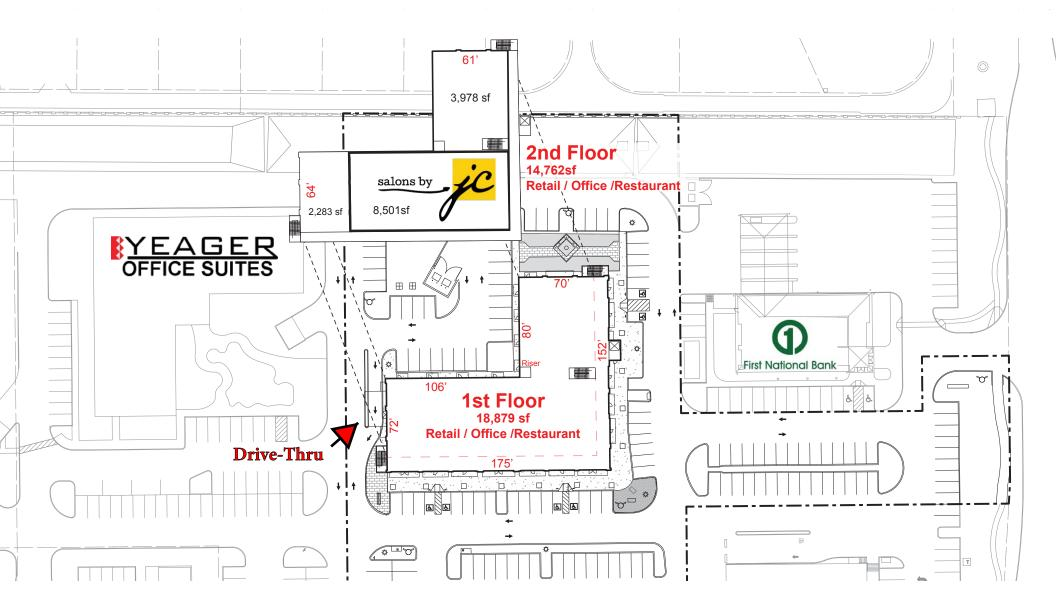
MAIN ST

## TEEL CROSSING PHASE III NWC MAIN ST & TEEL PKWY FRISCO, TX





Total 33,641 sf 155 171



# TEEL CROSSING SHOPPING CENTER PHASE III NWC MAIN ST & TEEL PKWY, FRISO, TX



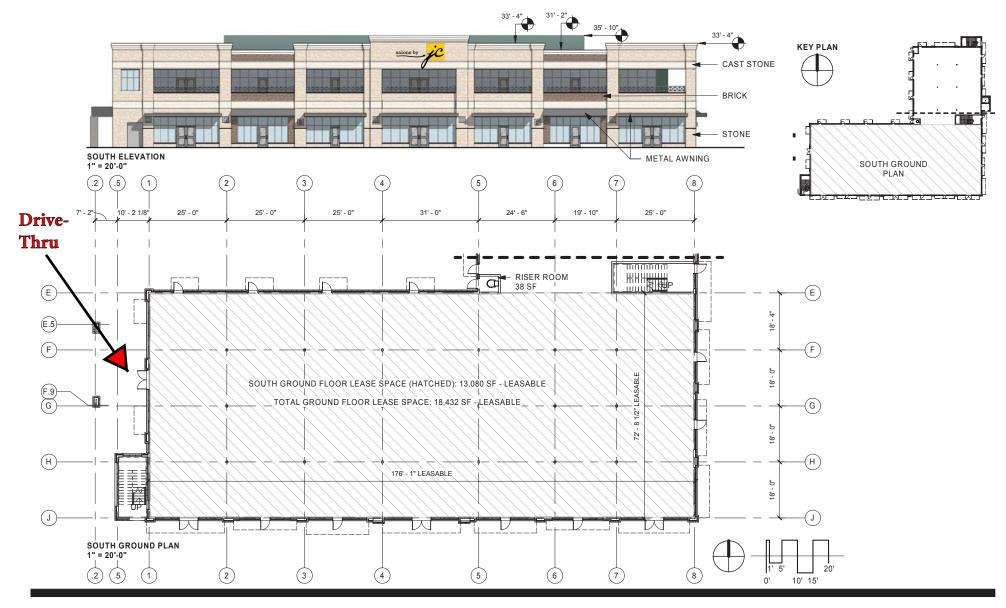
SOUTH ELEVATION FACING MAIN STREET



EAST ELEVATION FACING TEEL PKWY



#### FACING MAIN STREET



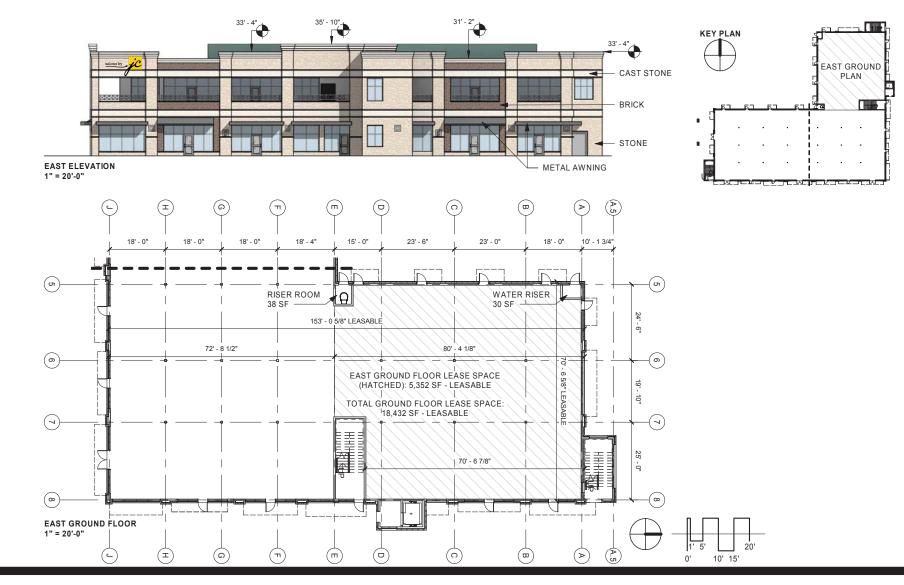
### **TEEL CROSSING SHOPPING CENTER III**

Heights Venture ARCHITECTURE - DESIGN Not for regulatory approval, permitting, or construction Robert Holton, AIA TX #14938

NW CORNER OF MAIN STREET & TEEL PARKWAY FRISCO, TX 75033 LEASING PLAN - SOUTH GROUND FLOOR 04/01/20



#### FACING TEEL PKWY



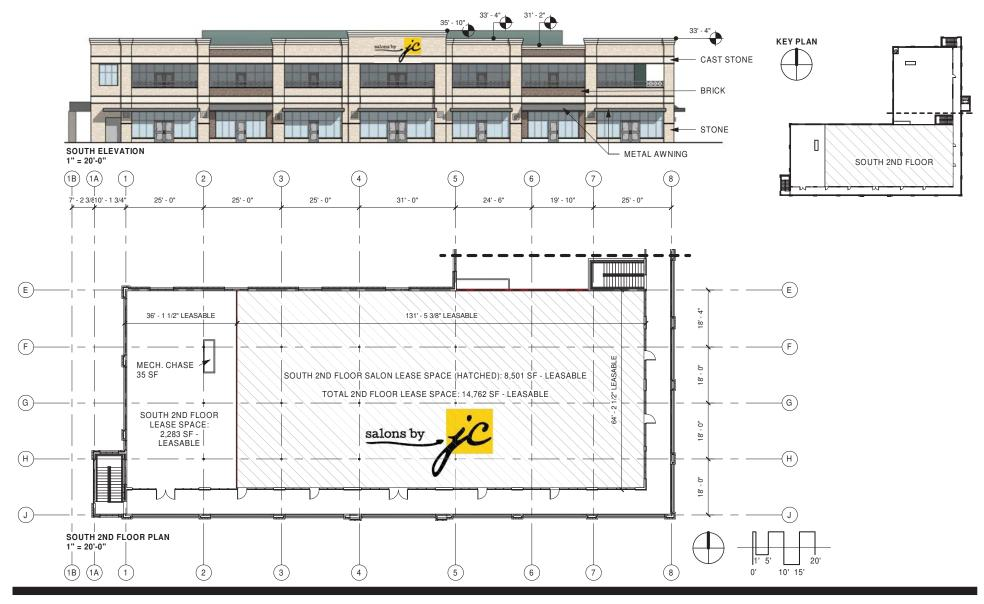
## **TEEL CROSSING SHOPPING CENTER III**

Heights Venture ARCHITECTURE : DESIGN Not for regulatory approval, permitting, or construction Robert Holton, AIA TX #14938

NW CORNER OF MAIN STREET & TEEL PARKWAY FRISCO, TX 75033 LEASING PLAN - EAST GROUND FLOOR 04/01/20



#### FACING MAIN STREET



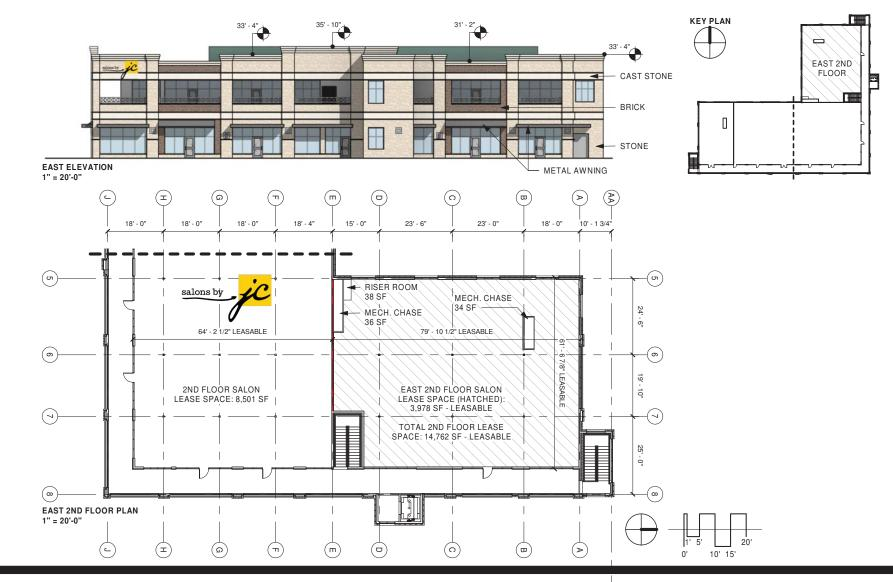
## **TEEL CROSSING SHOPPING CENTER III**

Heights Venture ARCHITECTURE . DESIGN Not for regulatory approval, permitting, or construction Robert Holton, AIA TX #14938

NW CORNER OF MAIN STREET & TEEL PARKWAY FRISCO, TX 75033 LEASING PLAN - SOUTH 2ND FLOOR 07/13/20



#### FACING TEEL PKWY

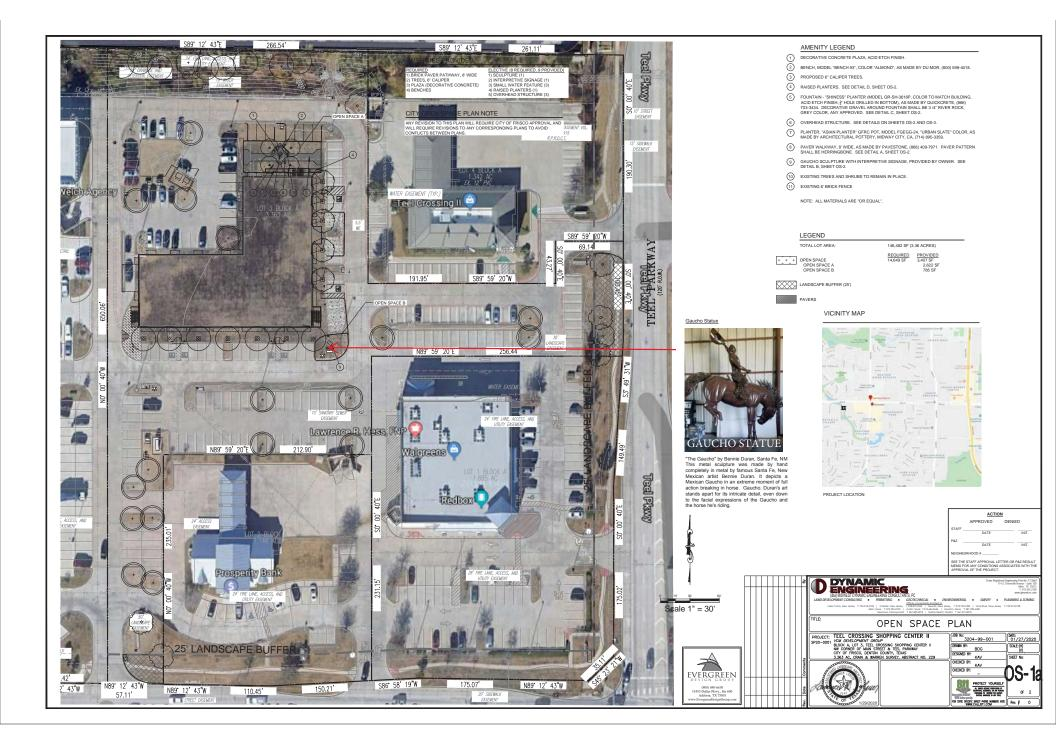


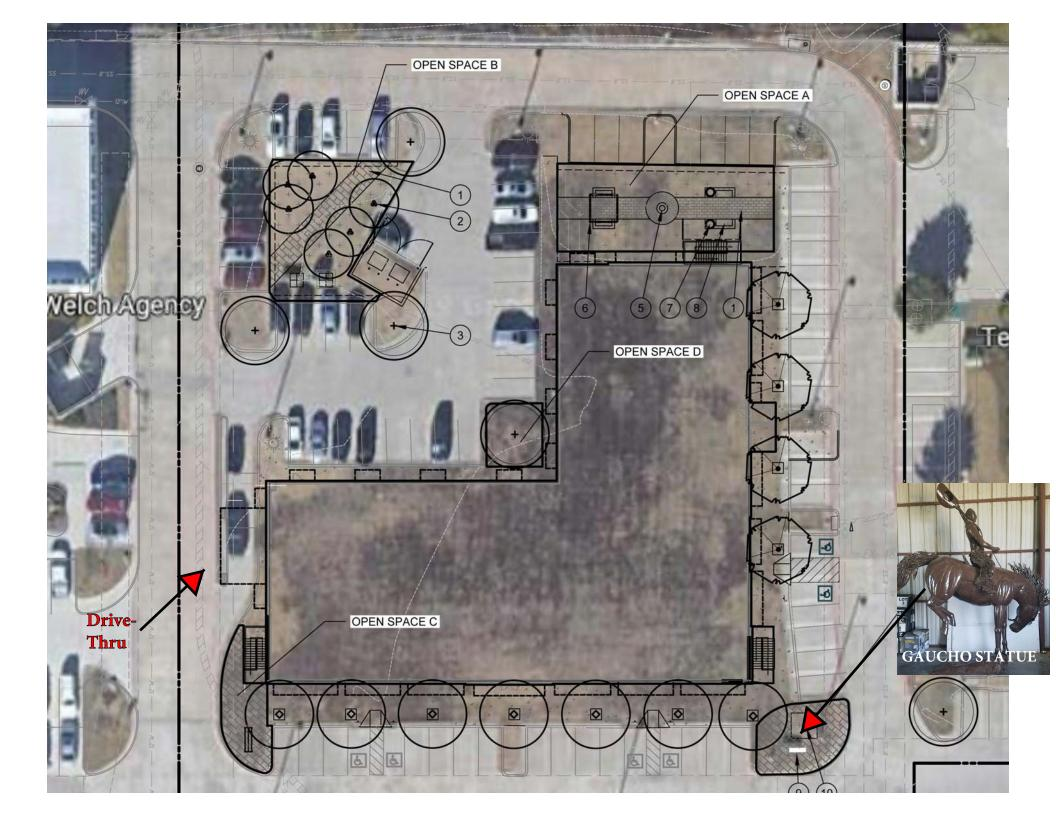
## TEEL CROSSING SHOPPING CENTER III

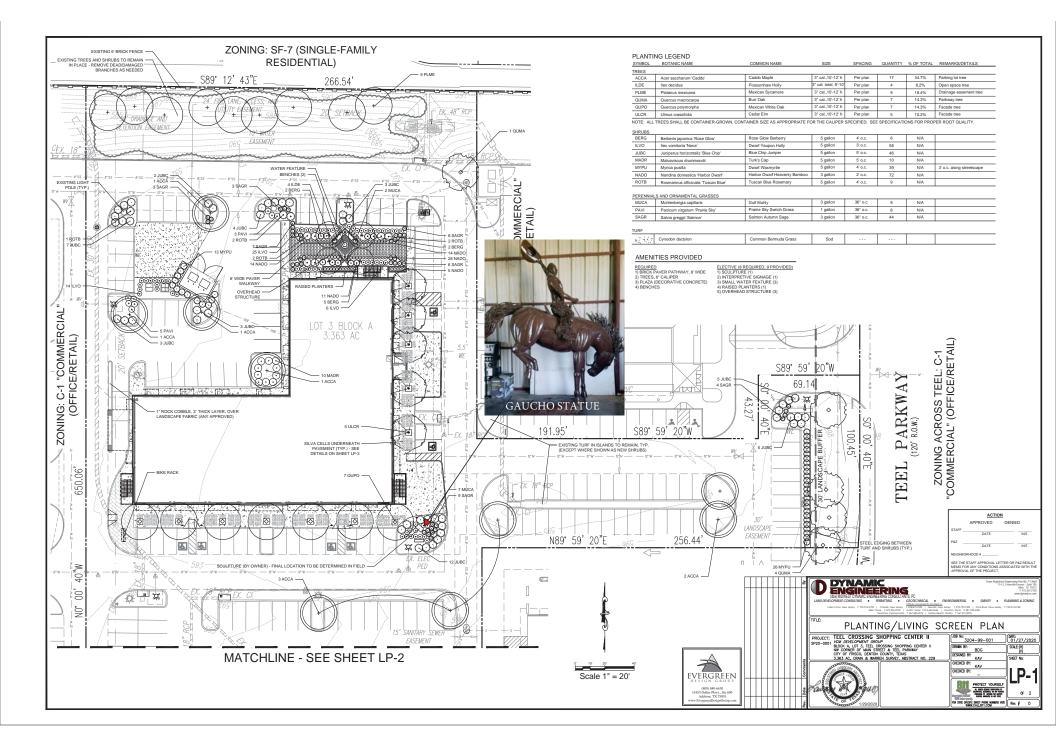


NW CORNER OF MAIN STREET & TEEL PARKWAY FRISCO, TX 75033 LEASING PLAN - EAST 2ND FLOOR 07/13/20












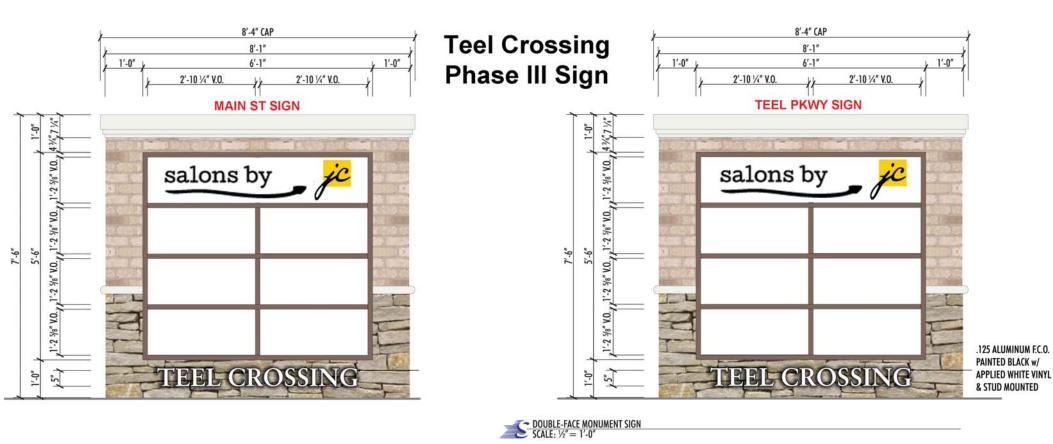
LIFE-SIZE GAUCHO STATUE

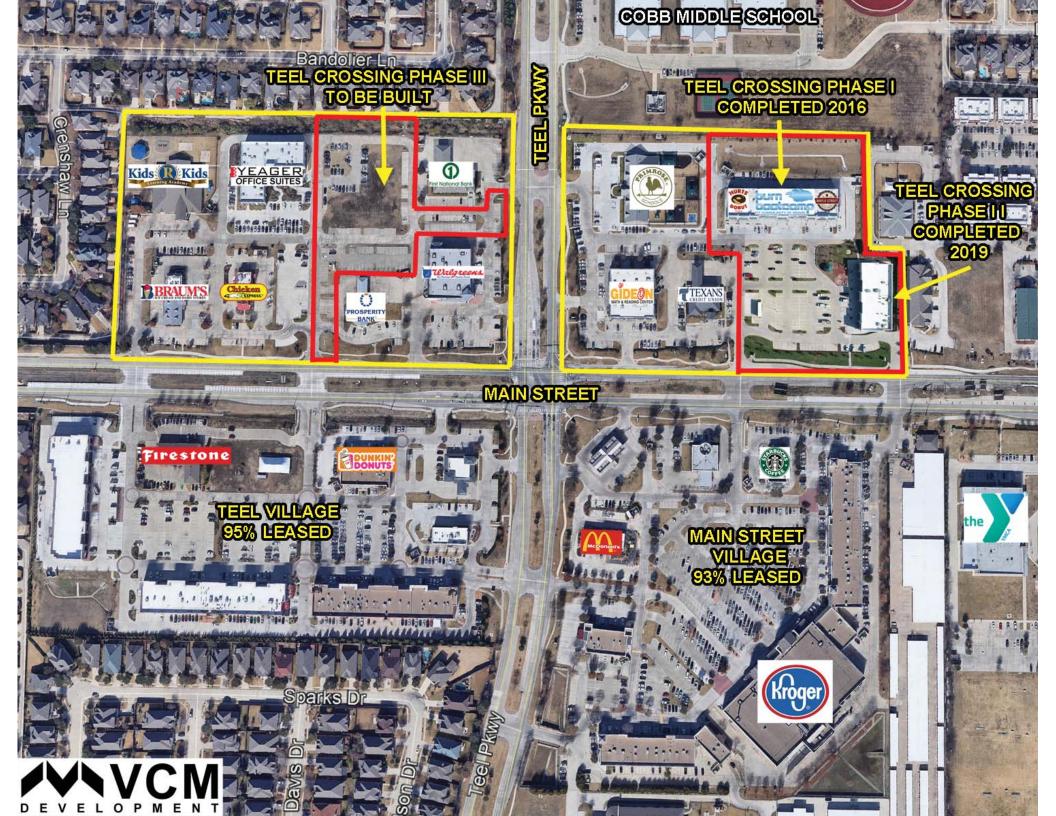
#### **Descriptive Signage:**

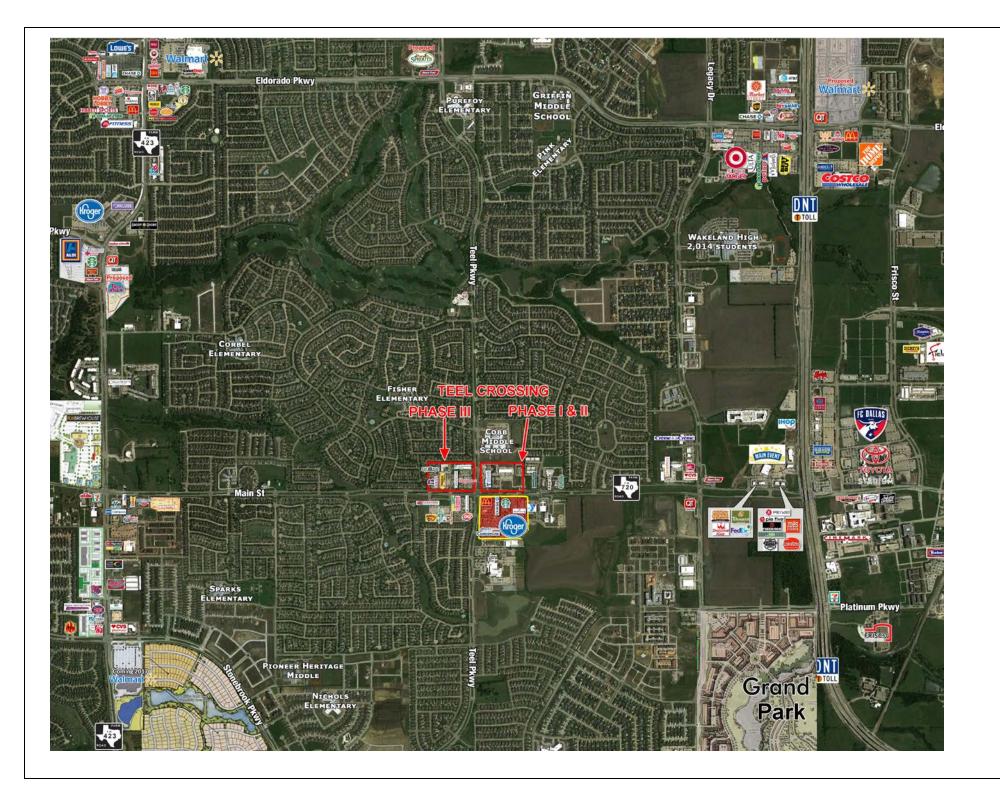
#### "The Gaucho" by Bennie Duran, Santa Fe, NM

This metal sculpture was made by hand completely in metal by famous Santa Fe, New Mexican artist Bennie Duran. It depicts a Mexican Gaucho in an extreme moment of full action breaking in a horse. Gauchos were the nomadic and colourful horseman and cowhand of the Argentine and Uruguayan Pampas (grasslands), who flourished from the mid-18th to the mid-19th century and has remained a folk hero similar to the cowboy in western North America. Duran's art stands apart for its intricate detail, even down to the facial expressions of the Gaucho and the horse he's riding.









# FISHER TEEL CROSSING ELEMENTARY PHASE III COBB







MIDDLE

SCHOOL





3288 Main St, Frisco, Texas, 75033 Rings: 1, 2, 3 mile radii Prepared by Esri

Latitude: 33.15325

Longitude: -96.86177

		LO	ngitude: Joioor//
	1 mile	2 miles	3 miles
Census 2010 Summary			
Population	10,360	25,973	65,152
Households	3,149	7,827	20,749
Families	2,824	6,961	17,261
Average Household Size	3.28	3.30	3.13
Owner Occupied Housing Units	2,939	7,196	17,367
Renter Occupied Housing Units	210	631	3,382
Median Age	34.0	33.4	33.1
2019 Summary			
Population	15,997	47,025	107,915
Households	4,727	14,097	33,982
Families	4,228	12,307	27,741
Average Household Size	3.38	3.32	3.17
Owner Occupied Housing Units	3,834	11,339	26,528
Renter Occupied Housing Units	892	2,757	7,454
Median Age	34.2	33.6	33.7
Median Household Income	\$157,695	\$152,790	\$128,567
Average Household Income	\$185,446	\$181,282	\$155,945
2024 Summary			
Population	18,433	57,016	129,312
Households	5,413	17,396	40,945
Families	4,831	14,839	32,935
Average Household Size	3.40	3.27	3.15
Owner Occupied Housing Units	4,068	12,927	30,545
Renter Occupied Housing Units	1,345	4,469	10,400
Median Age	33.4	33.1	33.1
Median Household Income	\$166,428	\$159,713	\$139,469
Average Household Income	\$203,059	\$195,581	\$170,483
Trends: 2019-2024 Annual Rate			
Population	2.88%	3.93%	3.68%
Households	2.75%	4.30%	3.80%
Families	2.70%	3.81%	3.49%
Owner Households	1.19%	2.66%	2.86%
Median Household Income	1.08%	0.89%	1.64%



3288 Main St, Frisco, Texas, 75033 Rings: 1, 2, 3 mile radii Prepared by Esri

Latitude: 33.15325 Longitude: -96.86177

					20119100	
	1 mile		2 miles		3 miles	
2019 Households by Income	Number	Percent	Number	Percent	Number	Percent
<\$15,000	52	1.1%	120	0.9%	641	1.9%
\$15,000 - \$24,999	53	1.1%	169	1.2%	835	2.5%
\$25,000 - \$34,999	57	1.2%	333	2.4%	1,232	3.6%
\$35,000 - \$49,999	228	4.8%	538	3.8%	2,009	5.9%
\$50,000 - \$74,999	255	5.4%	866	6.1%	2,952	8.7%
\$75,000 - \$99,999	300	6.3%	1,247	8.8%	3,766	11.1%
\$100,000 - \$149,999	1,207	25.5%	3,561	25.3%	8,263	24.3%
\$150,000 - \$199,999	1,004	21.2%	2,709	19.2%	6,327	18.6%
\$200,000+	1,572	33.3%	4,553	32.3%	7,956	23.4%
Median Household Income	\$157,695		\$152,790		\$128,567	
Average Household Income	\$185,446		\$181,282		\$155,945	
Per Capita Income	\$55,476		\$54,284		\$49,096	
2024 Households by Income	Number	Percent	Number	Percent	Number	Percent
<\$15,000	54	1.0%	167	1.0%	688	1.7%
\$15,000 - \$24,999	53	1.0%	204	1.2%	830	2.0%
\$25,000 - \$34,999	56	1.0%	349	2.0%	1,233	3.0%
\$35,000 - \$49,999	213	3.9%	607	3.5%	2,082	5.1%
\$50,000 - \$74,999	249	4.6%	998	5.7%	3,291	8.0%
\$75,000 - \$99,999	282	5.2%	1,325	7.6%	4,019	9.8%
\$100,000 - \$149,999	1,298	24.0%	4,134	23.8%	9,803	23.9%
\$150,000 - \$199,999	1,203	22.2%	3,536	20.3%	8,427	20.6%
\$200,000+	2,004	37.0%	6,078	34.9%	10,572	25.8%
Median Household Income	\$166,428		\$159,713		\$139,469	
Average Household Income	\$203,059		\$195,581		\$170,483	
Per Capita Income	\$60,464		\$59,612		\$53,965	



3288 Main St, Frisco, Texas, 75033 Rings: 1, 2, 3 mile radii Prepared by Esri

Latitude: 33.15325 Longitude: -96.86177

	1 mile	1 mile		2 miles		3 miles	
2010 Population by Age	Number	Percent	Number	Percent	Number	Percent	
Age 0 - 4	1,099	10.6%	2,925	11.3%	6,864	10.5%	
Age 5 - 9	1,418	13.7%	3,516	13.5%	7,744	11.9%	
Age 10 - 14	1,044	10.1%	2,558	9.8%	6,024	9.2%	
Age 15 - 19	522	5.0%	1,335	5.1%	3,637	5.6%	
Age 20 - 24	159	1.5%	401	1.5%	1,777	2.7%	
Age 25 - 34	1,094	10.6%	2,936	11.3%	8,709	13.4%	
Age 35 - 44	2,672	25.8%	6,721	25.9%	15,098	23.2%	
Age 45 - 54	1,364	13.2%	3,182	12.3%	7,901	12.1%	
Age 55 - 64	594	5.7%	1,409	5.4%	4,132	6.3%	
Age 65 - 74	273	2.6%	644	2.5%	2,242	3.4%	
Age 75 - 84	79	0.8%	221	0.9%	758	1.2%	
Age 85+	41	0.4%	125	0.5%	268	0.4%	
2019 Population by Age	Number	Percent	Number	Percent	Number	Percent	
Age 0 - 4	1,473	9.2%	4,471	9.5%	9,786	9.1%	
Age 5 - 9	1,934	12.1%	5,611	11.9%	11,570	10.7%	
Age 10 - 14	1,780	11.1%	5,019	10.7%	10,667	9.9%	
Age 15 - 19	993	6.2%	2,935	6.2%	7,090	6.6%	
Age 20 - 24	469	2.9%	1,357	2.9%	4,178	3.9%	
Age 25 - 34	1,495	9.3%	4,985	10.6%	12,643	11.7%	
Age 35 - 44	3,382	21.1%	10,049	21.4%	21,115	19.6%	
Age 45 - 54	2,347	14.7%	6,503	13.8%	14,943	13.8%	
Age 55 - 64	1,204	7.5%	3,420	7.3%	8,479	7.9%	
Age 65 - 74	660	4.1%	1,846	3.9%	5,103	4.7%	
Age 75 - 84	198	1.2%	601	1.3%	1,805	1.7%	
Age 85+	62	0.4%	226	0.5%	536	0.5%	
2024 Population by Age	Number	Percent	Number	Percent	Number	Percent	
Age 0 - 4	1,721	9.3%	5,404	9.5%	11,829	9.1%	
Age 5 - 9	2,159	11.7%	6,501	11.4%	13,422	10.4%	
Age 10 - 14	1,968	10.7%	5,738	10.1%	12,258	9.5%	
Age 15 - 19	1,293	7.0%	3,857	6.8%	8,904	6.9%	
Age 20 - 24	550	3.0%	1,743	3.1%	4,994	3.9%	
Age 25 - 34	1,920	10.4%	6,942	12.2%	17,274	13.4%	
Age 35 - 44	3,700	20.1%	11,591	20.3%	24,159	18.7%	
Age 45 - 54	2,630	14.3%	7,596	13.3%	17,041	13.2%	
Age 55 - 64	1,345	7.3%	4,106	7.2%	9,992	7.7%	
Age 65 - 74	800	4.3%	2,368	4.2%	6,186	4.8%	
Age 75 - 84	279	1.5%	897	1.6%	2,591	2.0%	
Age 85+	68	0.4%	273	0.5%	664	0.5%	
-							



3288 Main St, Frisco, Texas, 75033 Rings: 1, 2, 3 mile radii Prepared by Esri

Latitude: 33.15325 Longitude: -96.86177

					Longitude: 50.00177		
	1 mile		2 miles		3 miles		
2010 Race and Ethnicity	Number	Percent	Number	Percent	Number	Percent	
White Alone	8,572	82.7%	21,002	80.9%	49,465	75.9%	
Black Alone	559	5.4%	1,664	6.4%	5,500	8.4%	
American Indian Alone	38	0.4%	94	0.4%	339	0.5%	
Asian Alone	760	7.3%	2,108	8.1%	4,852	7.4%	
Pacific Islander Alone	5	0.0%	7	0.0%	27	0.0%	
Some Other Race Alone	126	1.2%	353	1.4%	2,963	4.5%	
Two or More Races	301	2.9%	744	2.9%	2,006	3.1%	
Hispanic Origin (Any Race)	846	8.2%	2,211	8.5%	9,226	14.2%	
2019 Race and Ethnicity	Number	Percent	Number	Percent	Number	Percent	
White Alone	11,597	72.5%	33,442	71.1%	73,227	67.9%	
Black Alone	1,157	7.2%	4,230	9.0%	11,673	10.8%	
American Indian Alone	44	0.3%	138	0.3%	492	0.5%	
Asian Alone	2,491	15.6%	6,766	14.4%	13,279	12.3%	
Pacific Islander Alone	6	0.0%	12	0.0%	56	0.1%	
Some Other Race Alone	206	1.3%	926	2.0%	5,382	5.0%	
Two or More Races	496	3.1%	1,511	3.2%	3,807	3.5%	
Hispanic Origin (Any Race)	1,373	8.6%	4,871	10.4%	17,162	15.9%	
2024 Race and Ethnicity	Number	Percent	Number	Percent	Number	Percent	
White Alone	12,559	68.1%	38,155	66.9%	82,628	63.9%	
Black Alone	1,618	8.8%	6,295	11.0%	16,557	12.8%	
American Indian Alone	48	0.3%	153	0.3%	557	0.4%	
Asian Alone	3,354	18.2%	9,283	16.3%	17,933	13.9%	
Pacific Islander Alone	6	0.0%	13	0.0%	68	0.1%	
Some Other Race Alone	254	1.4%	1,233	2.2%	6,827	5.3%	
Two or More Races	594	3.2%	1,884	3.3%	4,742	3.7%	
Hispanic Origin (Any Race)	1,693	9.2%	6,525	11.4%	22,082	17.1%	

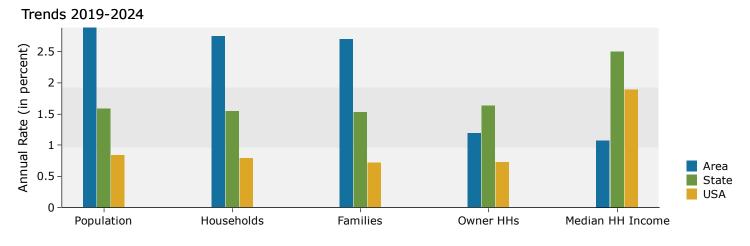


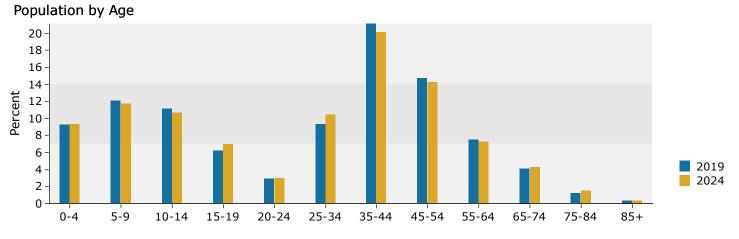
3288 Main St, Frisco, Texas, 75033 Rings: 1, 2, 3 mile radii

## Prepared by Esri

Latitude: 33.15325 Longitude: -96.86177

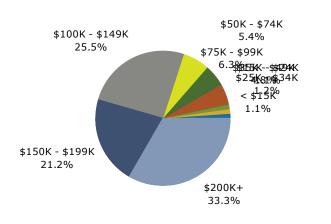
#### 1 mile



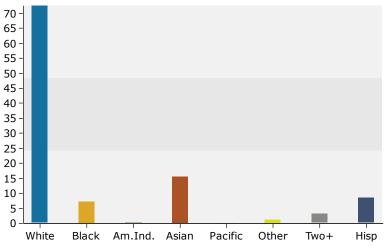


Percent

2019 Household Income



#### 2019 Population by Race

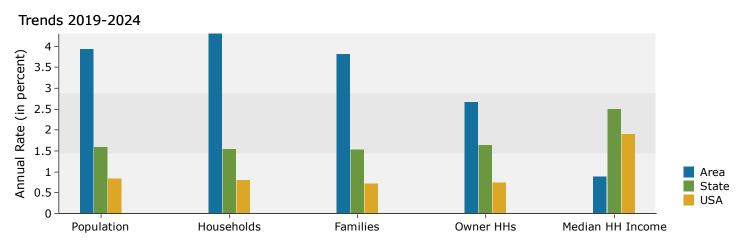


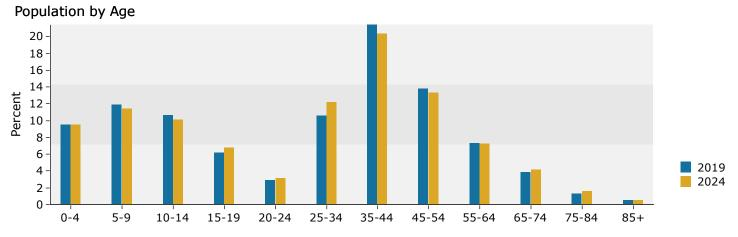


3288 Main St, Frisco, Texas, 75033 Rings: 1, 2, 3 mile radii

Longitude: -96.86177

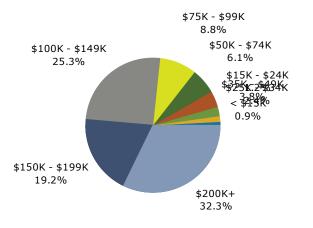
2 miles



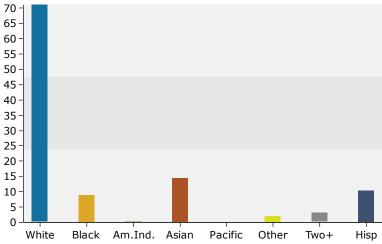


Percent

2019 Household Income



#### 2019 Population by Race

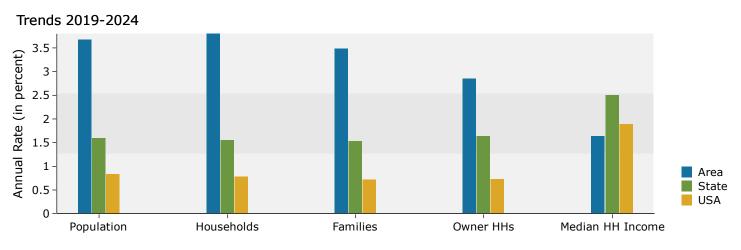


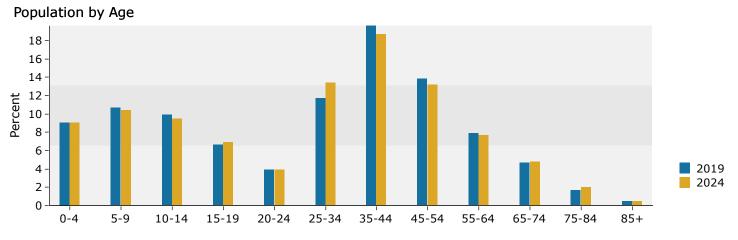


3288 Main St, Frisco, Texas, 75033 Rings: 1, 2, 3 mile radii

Longitude: -96.86177

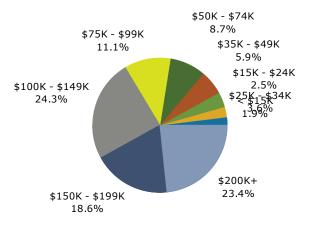
3 miles



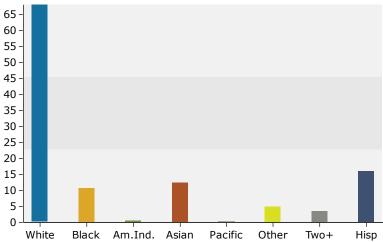


Percent

2019 Household Income



#### 2019 Population by Race



		about brokerage services to prospective buyers, tenants, sellers BROKERAGE SERV	
Before working with a real estate broker, you a broker depend on whom the broker repres- eller or landlord (owner) or a prospective should know that the broker who lists the p owner's agent. A broker who acts as a sub cooperation with the listing broker. A broker represents the buyer. A broker may act as parties if the parties consent in writing. A bro property, preparing a contract or lease, or representing you. A broker is obligated by law IF THE BROKER REPRESENTS THE 00 The broker becomes the owner's agent by et the owner, usually through a written listing a as a subagent by accepting an offer of subagy subagent may work in a different real ests subagent can assist the buyer but does not rep the interests of the owner first. The buyer sh arything the buyer would not want the owne agent must disclose to the owner any mate agent. IF THE BROKER REPRESENTS THE BU The broker becomes the buyer's agent by a represent the buyer, usually through a agroement. A buyer's agent must disclose to the is because a buyer's agent must disclose to the is known to the agent. IF THE BROKER ACTS AS AN INTERM A broker may act as an intermediary betw complies with The Texas Real Estate License the withen consent of each party to the	ents. If you are a prospective buyer or tenant (buyer), you coperty for sale or lease is the agent represents the owner in r who acts as a buyer's agent an intermediary between the ker can assist you in locating a obtaining financing without to treat you honestly. <b>VNER:</b> thering into an agreement with greement, or by agreeing to act ency from the listing broker. A te office. A listing broker or sent the buyer and must place ould not tell the owner's agent r to know because an owner's aid information known to the <b>VYER:</b> entering into an agreement to written buyer representation ner, but does not represent the owner should not d not want the buyet ok now buyer any material information <b>EDIARY:</b> even the parties if the broker e Act. The broker must obtain	<ul> <li>we pay the broker and, in conspicuous bold or underlined print, set broker's obligations as an intermediary. The broker is required to party honestly and fairly and to comply with The Texas Real Esta Act. A broker who acts as an intermediary in a transaction: <ul> <li>(1) shall treat all parties honestly;</li> <li>(2) may not disclose that the owner will accept a price let asking price unless authorized in writing to do so by the cut (3) may not disclose that the buyer will pay a price great price submitted in a written offer unless authorized in writing to do so by the cut (3) may not disclose that the buyer will pay a price great price submitted in a written offer unless authorized in writing to do so by the cut (4) may not disclose any confidential information information that a party specifically instructs the broker not to disclose unless authorized in writing to dis information or required to do so by The Texas Real Esta Act or a court order or if the information materially rele condition of the property.</li> </ul> With the parties' consent, a broker acting as an intermediary be parties may appoint a person who is licensed under The Texas Real Esta Act and associated with the broker to communicate with and instructions of the other party. If you choose to have a broker represent you, you should er written agreement with the broker tha clearly establishes the obligations and your obligations. The agreement should state ho whom the broker will be paid. You have the right to choose the does not necessarily establish that the broker represent you. If you questions regarding the duties and responsibilities of the broker, y resolve those questions before proceeding. </li> </ul>	
	u acknowledge receipt of th	is information about brokerage services for t	
Real Estate Broker Company	Date	Buyer, Seller, Tenant or Landlord	Date
Vaughn Miller	Jan 2017		
Real Estate Licensee	Date	Buyer, Seller, Tenant or Landlord	Date
Texas Real Estate Brokers and Salesmen are li	censed and regulated by the Te	Buyer, Seller, Tenant or Landlord xas Real Estate Commission (TREC). If you have D. Box 12188, Austin, Texas 78711-2188 or call 5	a question or a