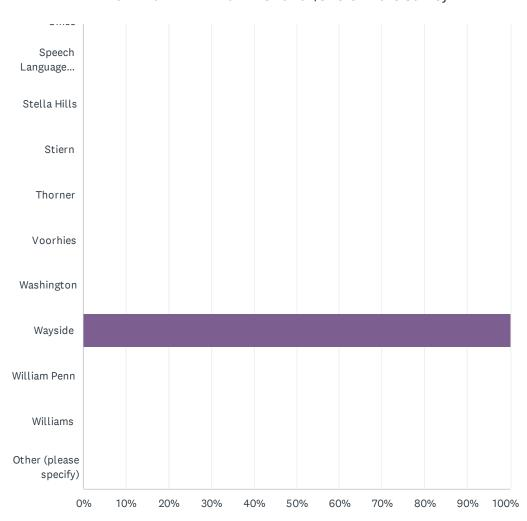
Q1 School Site (If you work at multiple sites choose your home site OR complete a survey for each site at which you spend significant time.)

Answered:	9	Skipped: 0)
-----------	---	------------	---

Casa Loma						
Cato						
Chavez						
Chipman						
College Hts						
Compton						
Curran						
Downtown						
Ed Center						
Eissler						
Emerson						
Evergreen						
Fletcher						
Frank West						
Franklin						
Fremont						
Garza						
Harding						

	ı					
Harris						
Horace Mann						
Hort						
Jefferson						
Longfellow						
McKinley						
MLK						
Mt.Vernon						
Munsey						
Nichols						
Noble						
Nurses						
Owens Intermediate						
Owens Primary						
Pauly						
Pioneer						
Rafer Johnson						
Roosevelt						
Sequoia						
Sierra						
Special Ed Office						



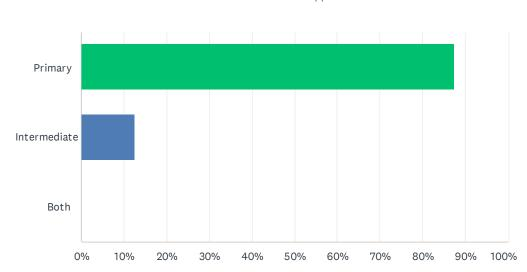
ANSWER CHOICES	RESPONSES	
Casa Loma	0.00%	0
Cato	0.00%	0
Chavez	0.00%	0
Chipman	0.00%	0
College Hts	0.00%	0
Compton	0.00%	0
Curran	0.00%	0
Downtown	0.00%	0
Ed Center	0.00%	0
Eissler	0.00%	0
Emerson	0.00%	0
Evergreen	0.00%	0
Fletcher	0.00%	0
Frank West	0.00%	0
Franklin	0.00%	0
Fremont	0.00%	0
Garza	0.00%	0
Harding	0.00%	0
Harris	0.00%	0
Horace Mann	0.00%	0
Hort	0.00%	0
Jefferson	0.00%	0
Longfellow	0.00%	0
McKinley	0.00%	0
MLK	0.00%	0
Mt.Vernon	0.00%	0
Munsey	0.00%	0
Nichols	0.00%	0
Noble	0.00%	0
Nurses	0.00%	0
Owens Intermediate	0.00%	0
Owens Primary	0.00%	0

Pauly	0.00%	0
Pioneer	0.00%	0
Rafer Johnson	0.00%	0
Roosevelt	0.00%	0
Sequoia	0.00%	0
Sierra	0.00%	0
Special Ed Office	0.00%	0
Speech Language Pathologist	0.00%	0
Stella Hills	0.00%	0
Stiem	0.00%	0
Thorner	0.00%	0
Voorhies	0.00%	0
Washington	0.00%	0
Wayside	100.00%	9
William Penn	0.00%	0
Williams	0.00%	0
Other (please specify)	0.00%	0
Total Respondents: 9		

#	OTHER (PLEASE SPECIFY)	DATE
	There are no responses.	

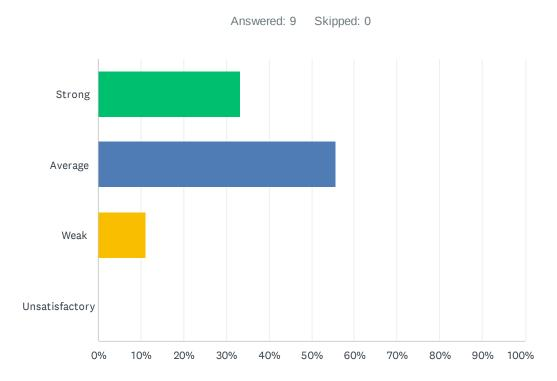
Q2 Instructional Grade Level or Support Services





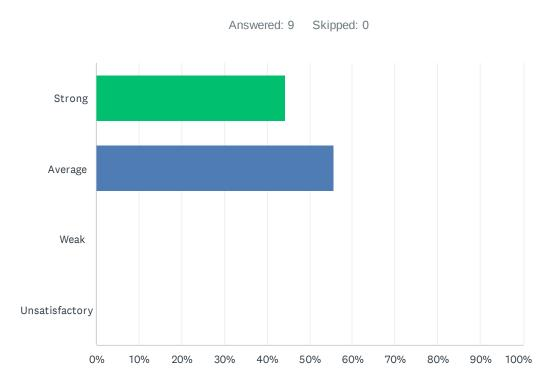
ANSWER CHOICES	RESPONSES	
Primary	87.50%	7
Intermediate	12.50%	1
Both	0.00%	0
TOTAL		8

Q3 Site administration is sensitive to the needs of students, staff, and the community.



ANSWER CHOICES	RESPONSES	
Strong	33.33%	3
Average	55.56%	5
Weak	11.11%	1
Unsatisfactory	0.00%	0
TOTAL		9

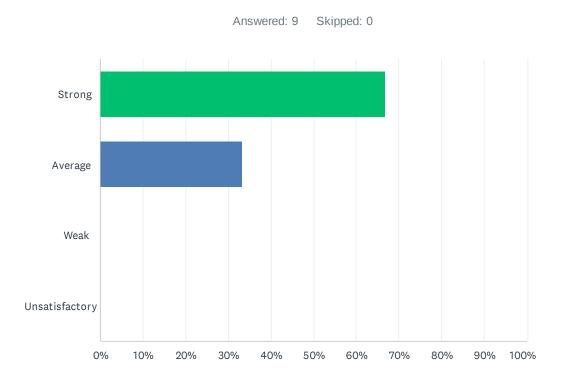
Q4 Site administration treats staff with respect; you feel like a valued member of a team.



ANSWER CHOICES	RESPONSES	
Strong	44.44%	4
Average	55.56%	5
Weak	0.00%	0
Unsatisfactory	0.00%	0
TOTAL		9

#	COMMENT	DATE
	There are no responses.	

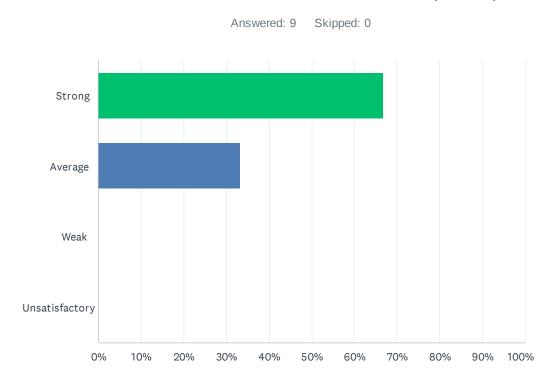
Q5 Site administration conducts classroom visits /ZOOM visits in the least disruptive manner and leaves timely feedback (within 24 hours).



RESPONSES	
66.67%	6
33.33%	3
0.00%	0
0.00%	0
	9
	66.67% 33.33% 0.00%

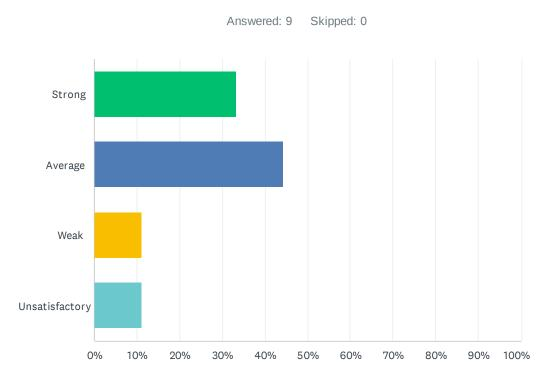
#	COMMENT:	DATE
	There are no responses.	

Q6 Site administration follows the contract and respects personal rights.



ANSWER CHOICES	RESPONSES	
Strong	66.67%	6
Average	33.33%	3
Weak	0.00%	0
Unsatisfactory	0.00%	0
TOTAL		9

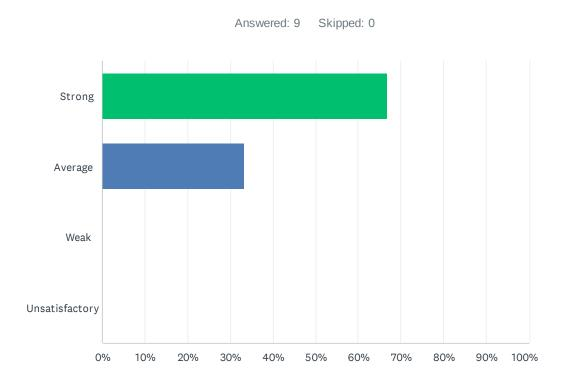
Q7 Administration utilizes staff according to their job description (ie. Coaches, APL's, Specialists & Staff).



ANSWER CHOICES	RESPONSES	
Strong	33.33%	3
Average	44.44%	4
Weak	11.11%	1
Unsatisfactory	11.11%	1
TOTAL		9

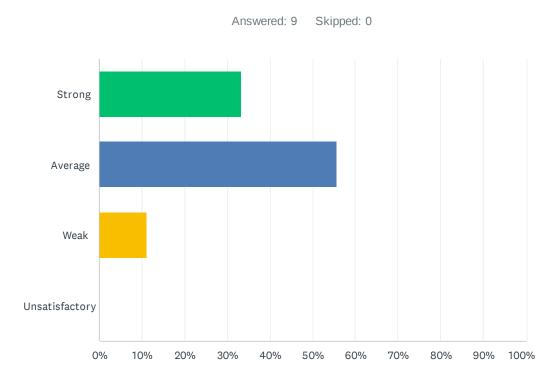
#	COMMENT	DATE
1	They sub a lot more this school year.	2/22/2022 9:04 PM

Q8 Administration maintains open communication with staff, parents, and students.



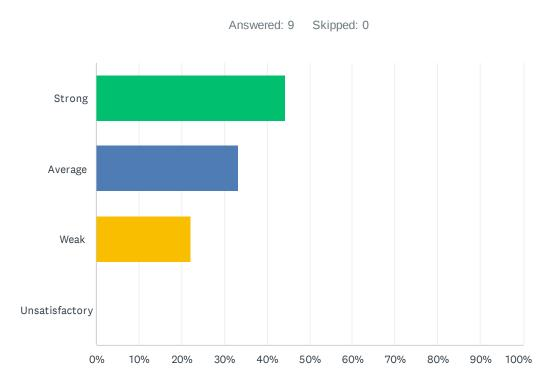
ANSWER CHOICES	RESPONSES	
Strong	66.67%	6
Average	33.33%	3
Weak	0.00%	0
Unsatisfactory	0.00%	0
TOTAL		9

Q9 Administration supports staff against attacks and criticism from parents.



ANSWER CHOICES	RESPONSES	
Strong	33.33%	3
Average	55.56%	5
Weak	11.11%	1
Unsatisfactory	0.00%	0
TOTAL		9

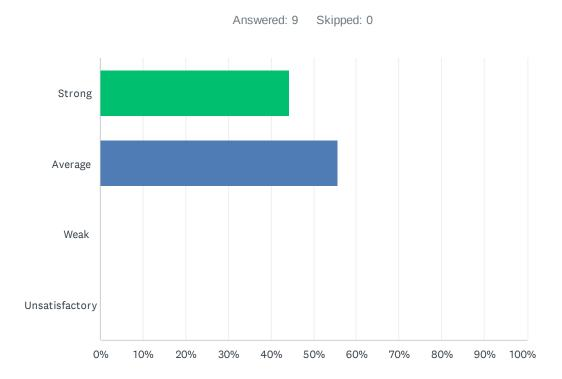
Q10 Site administration treats all teachers equally; there is no preferential treatment.



ANSWER CHOICES	RESPONSES	
Strong	44.44%	4
Average	33.33%	3
Weak	22.22%	2
Unsatisfactory	0.00%	0
TOTAL		9

#	COMMENT	DATE
1	I think there are some teachers who talk down to their students, and it seems like it does not get addressed. Even though complaints are made.	2/22/2022 9:04 PM

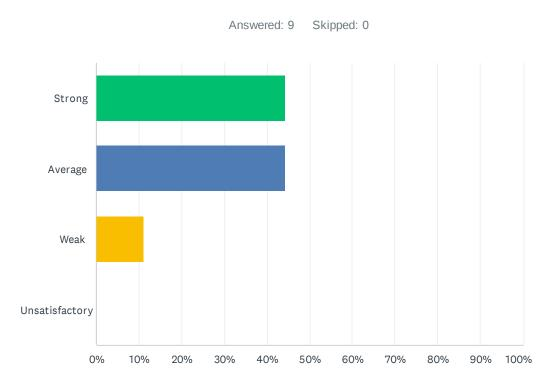
Q11 Administration supports classroom discipline procedures and follows District discipline guidelines.



RESPONSES	
44.44%	4
55.56%	5
0.00%	0
0.00%	0
	9
	55.56% 0.00%

#	COMMENTS	DATE
	There are no responses.	

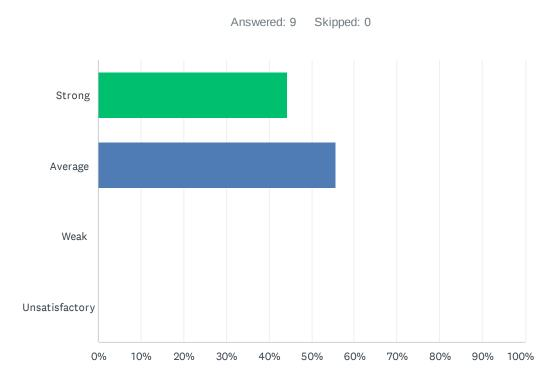
Q12 The administration has been supportive and minimized additional stress.



ANSWER CHOICES	RESPONSES	
Strong	44.44%	4
Average	44.44%	4
Weak	11.11%	1
Unsatisfactory	0.00%	0
TOTAL		9

#	COMMENT	DATE
1	He would rather farm out a class then step up and have the VP or himself take the class.	1/26/2022 8:15 PM

Q13 Administration has communicated expectations and information during the COVID pandemic.



ANSWER CHOICES	RESPONSES	
Strong	44.44%	4
Average	55.56%	5
Weak	0.00%	0
Unsatisfactory	0.00%	0
TOTAL		9

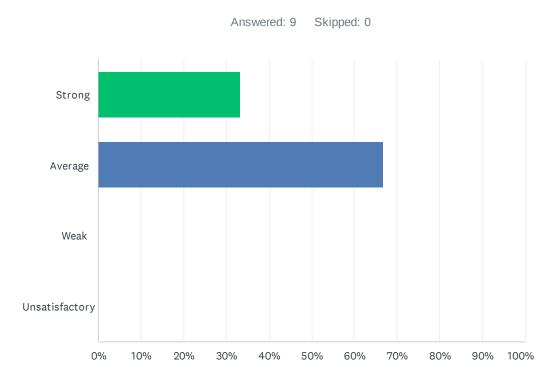
#	COMMENT	DATE
	There are no responses.	

Q14 Does your administrator impact the working conditions, positively or negatively, at your worksite?

Answered: 4 Skipped: 5

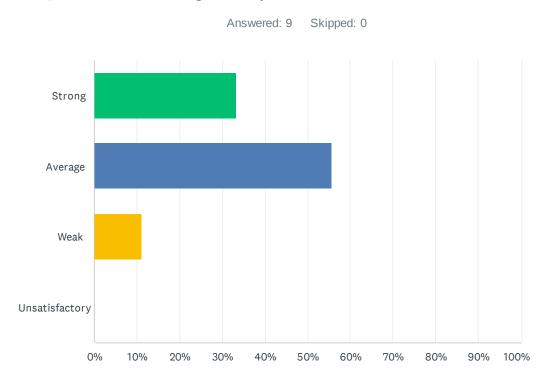
#	RESPONSES	DATE
1	Positively so. He is very encouraging and supportive.	2/22/2022 9:04 PM
2	Positively	2/9/2022 6:09 AM
3	The administrator at Wayside has always been professional and addresses the work conditions in a positive way at all times.	2/8/2022 9:25 PM
4	Neither.	1/26/2022 8:15 PM

Q15 Site staff is involved in setting school policies and budgetary priorities.



ANSWER CHOICES	RESPONSES	
Strong	33.33%	3
Average	66.67%	6
Weak	0.00%	0
Unsatisfactory	0.00%	0
TOTAL		9

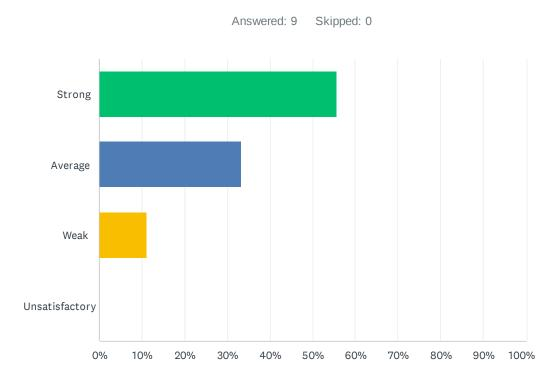
Q16 Site meetings are productive and not excessive.



ANSWER CHOICES	RESPONSES	
Strong	33.33%	3
Average	55.56%	5
Weak	11.11%	1
Unsatisfactory	0.00%	0
TOTAL		9

#	COMMENT	DATE
	There are no responses.	

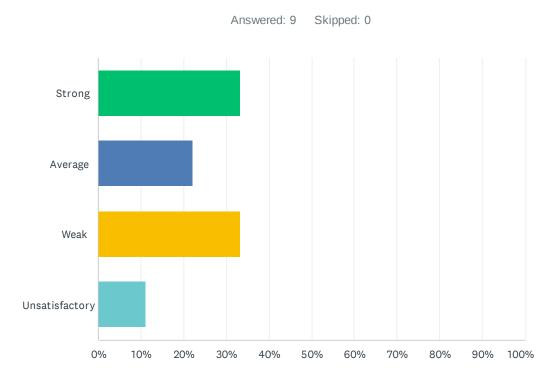
Q17 During Covid, meetings have not been excessive and have been productive.



Strong 55.56% 5 Average 33.33% 3 Weak 11.11% 1 Unsatisfactory 0.00% 0	ANSWER CHOICES	RESPONSES	
Weak 11.11% 1	Strong	55.56%	5
0.0004	Average	33.33%	3
Unsatisfactory 0.00% 0	Weak	11.11%	1
	Unsatisfactory	0.00%	0
TOTAL 9	TOTAL		9

#	COMMENT	DATE
	There are no responses.	

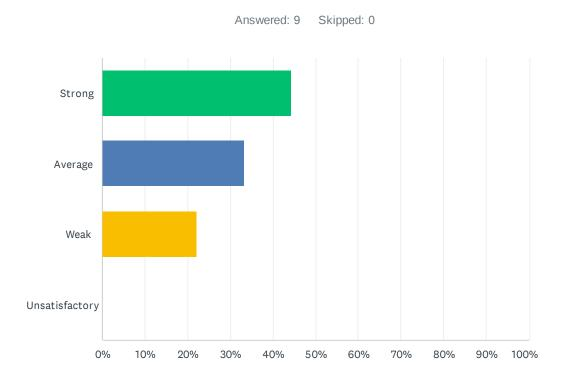
Q18 My site receives daily consecutive uninterrupted planning/preparation time. (30 minutes / 40 minutes)



ANSWER CHOICES	RESPONSES	
Strong	33.33%	3
Average	22.22%	2
Weak	33.33%	3
Unsatisfactory	11.11%	1
TOTAL		9

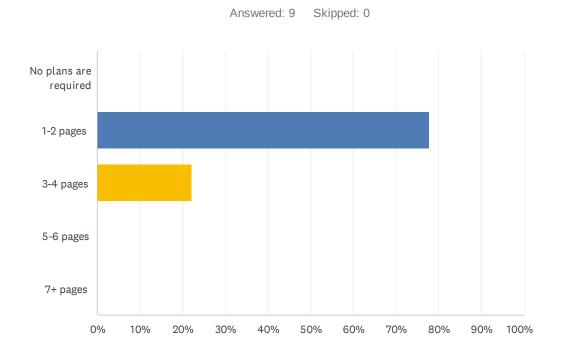
#	COMMENT	DATE
1	Planning time is now taken with ISP students daily.	2/22/2022 9:05 PM
2	I do not yet have enough support staff for consistent planning time.	2/18/2022 1:54 PM
3	We do unless we have a student on zoom.	2/9/2022 6:10 AM

Q19 Staff is given time to input district required data (ie. Benchmarks, Dibels, CFAs, Report Cards, etc).



ANSWER CHOICES	RESPONSES	
Strong	44.44%	4
Average	33.33%	3
Weak	22.22%	2
Unsatisfactory	0.00%	0
TOTAL		9

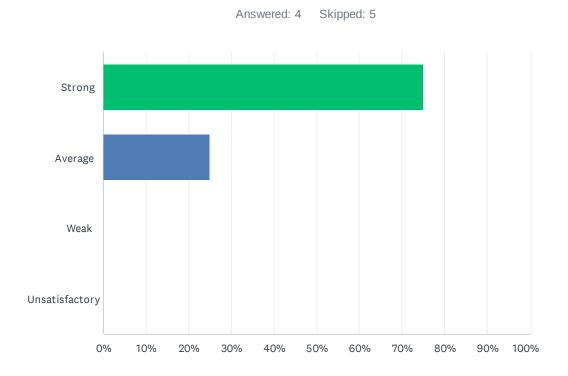
Q20 Teachers are required to submit complete, but not excessively lengthy lesson plans.



ANSWER CHOICES	RESPONSES	
No plans are required	0.00%	0
1-2 pages	77.78%	7
3-4 pages	22.22%	2
5-6 pages	0.00%	0
7+ pages	0.00%	0
TOTAL		9

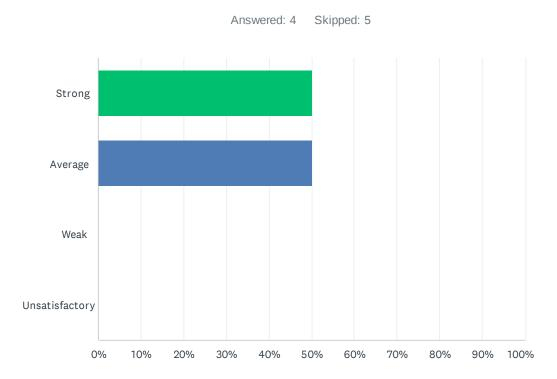
#	COMMENT	DATE
	There are no responses.	

Q21 The Special Education Department is assisting you with your questions, problems, and concerns.



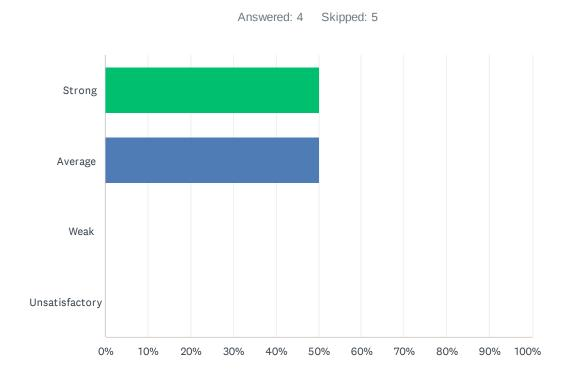
ANSWER CHOICES	RESPONSES	
Strong	75.00%	3
Average	25.00%	1
Weak	0.00%	0
Unsatisfactory	0.00%	0
TOTAL		4

Q22 Special Education class size is balanced within each program to ensure student safety and individualized instruction.



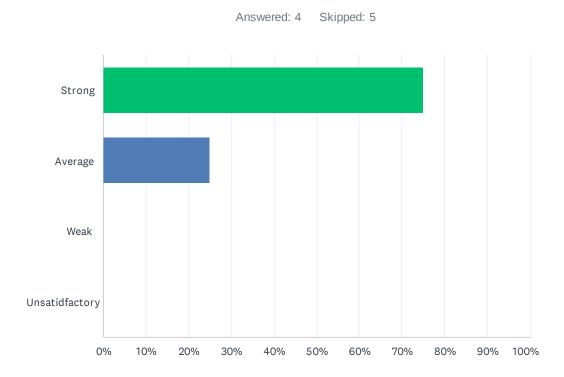
ANSWER CHOICES	RESPONSES	
Strong	50.00%	2
Average	50.00%	2
Weak	0.00%	0
Unsatisfactory	0.00%	0
TOTAL		4

Q23 Special education teachers have opportunities to participate in school-based, content area staff development.



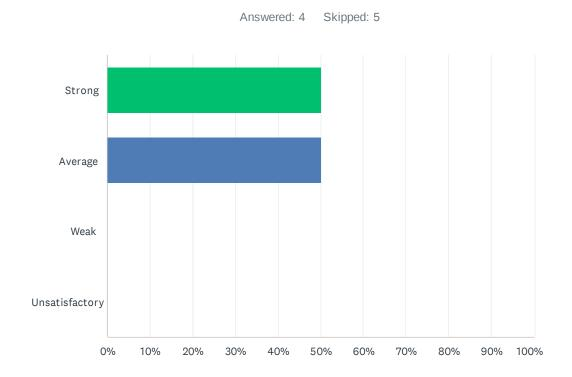
ANSWER CHOICES	RESPONSES	
Strong	50.00%	2
Average	50.00%	2
Weak	0.00%	0
Unsatisfactory	0.00%	0
TOTAL		4

Q24 Special education teachers have access to ALL instructional resources provided to general education teachers.



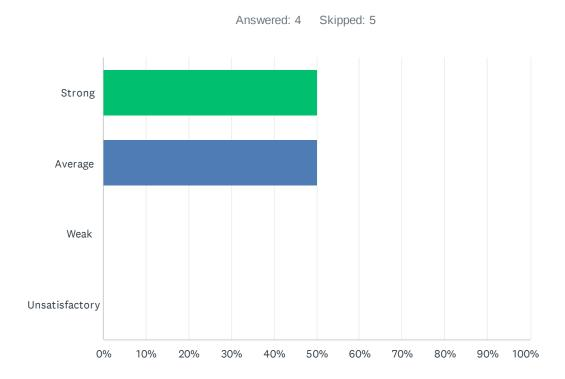
ANSWER CHOICES	RESPONSES	
Strong	75.00%	3
Average	25.00%	1
Weak	0.00%	0
Unsatidfactory	0.00%	0
TOTAL		4

Q25 Special education teachers are adequately trained in the administration of state assessments and District IEP's.



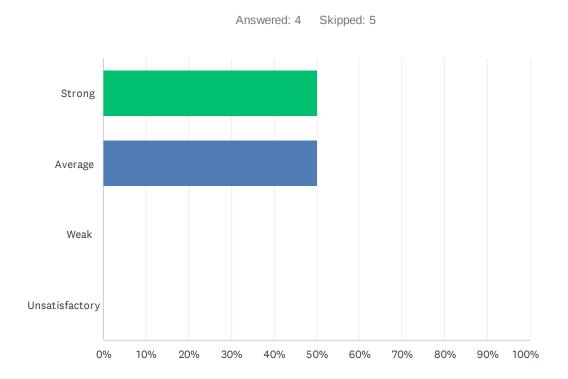
ANSWER CHOICES	RESPONSES	
Strong	50.00%	2
Average	50.00%	2
Weak	0.00%	0
Unsatisfactory	0.00%	0
TOTAL		4

Q26 The site principal is accessible to discuss special education issues.



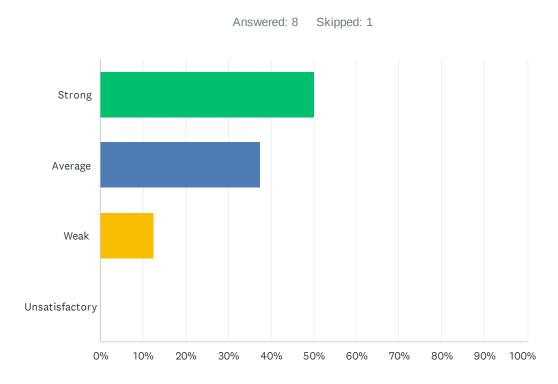
ANSWER CHOICES	RESPONSES	
Strong	50.00%	2
Average	50.00%	2
Weak	0.00%	0
Unsatisfactory	0.00%	0
TOTAL		4

Q27 The site principal promotes equal opportunities for all students to learn.



ANSWER CHOICES	RESPONSES	
Strong	50.00%	2
Average	50.00%	2
Weak	0.00%	0
Unsatisfactory	0.00%	0
TOTAL		4

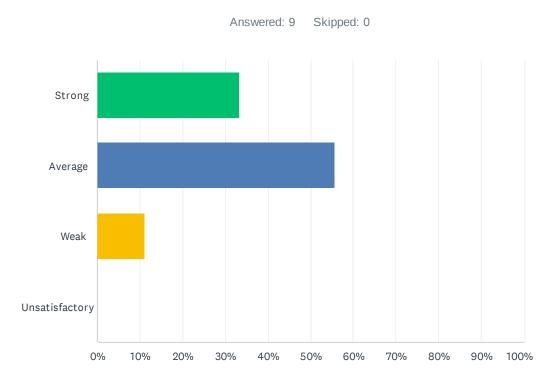
Q28 Staff and students feel safe while attending online classes.



ANSWER CHOICES	RESPONSES	
Strong	50.00%	4
Average	37.50%	3
Weak	12.50%	1
Unsatisfactory	0.00%	0
TOTAL		8

#	COMMENT	DATE
	There are no responses.	

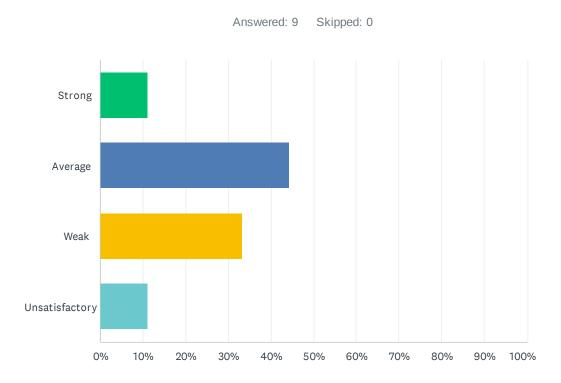
Q29 Administration has been helpful and supportive regarding student discipline during COVID.



ANSWER CHOICES	RESPONSES	
Strong	33.33%	3
Average	55.56%	5
Weak	11.11%	1
Unsatisfactory	0.00%	0
TOTAL		9

#	COMMENT	DATE
1	Supportive yesnot always the most helpful.	2/22/2022 9:08 PM

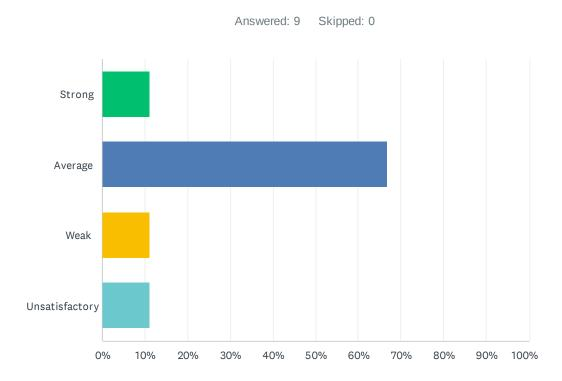
Q30 Teachers have been given or trained to use effective tools to improve online behavior.



ANSWER CHOICES	RESPONSES	
Strong	11.11%	1
Average	44.44%	4
Weak	33.33%	3
Unsatisfactory	11.11%	1
TOTAL		9

#	COMMENT	DATE
	There are no responses.	

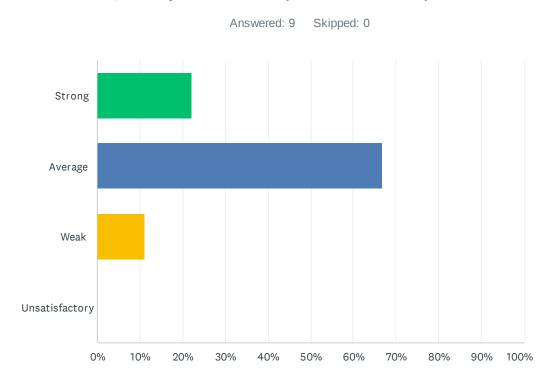
Q31 When ODR's (office disciplinary referral) are written, the teacher's word is valued and trusted.



ANSWER CHOICES	RESPONSES	
Strong	11.11%	1
Average	66.67%	6
Weak	11.11%	1
Unsatisfactory	11.11%	1
TOTAL		9

#	COMMENT	DATE
	There are no responses.	

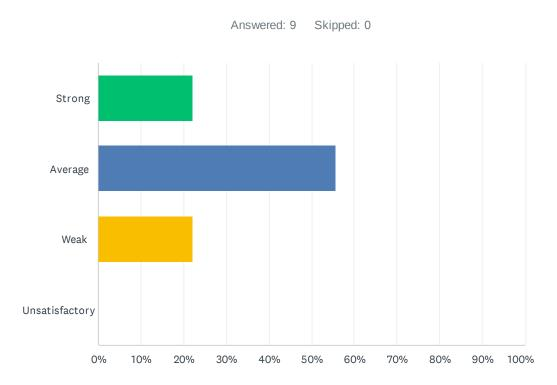
Q32 My site has a positive atmosphere.



ANSWER CHOICES	RESPONSES	
Strong	22.22%	2
Average	66.67%	6
Weak	11.11%	1
Unsatisfactory	0.00%	0
TOTAL		9

#	COMMENT	DATE
	There are no responses.	

Q33 I would recommend my site to other employees and prospective teachers.



ANSWER CHOICES	RESPONSES	
Strong	22.22%	2
Average	55.56%	5
Weak	22.22%	2
Unsatisfactory	0.00%	0
TOTAL		9

#	COMMENT	DATE
	There are no responses.	