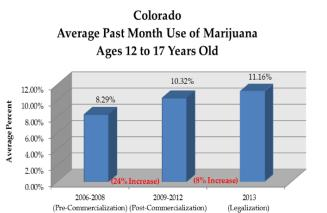
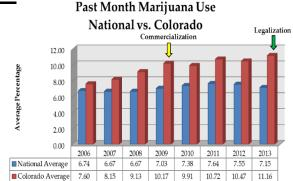
Lessons From Colorado

Youth Marijuana Use:

Colorado past month marijuana use by youth (ages 12 to 17) is higher than the national average.

• Colorado past month marijuana use for youth in 2013 was 11.16%, whereas the national past month marijuana use for youth was 7.15%.





Youth (Ages 12 to 17 Years Old)

SOURCE: SAMHSA.gov, National Survey on Drug Use and Health, 2006-2013

After commercialization of medical marijuana, use of marijuana increased among youth (ages 12 to 17) and jumped again post marijuana legalization.

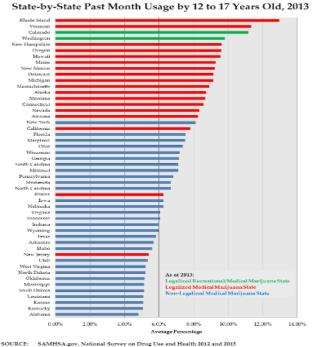
• Between pre-commercialization and post-commercialization of medical marijuana, there was a 24 % increase in youth (ages 12 to 17 years old) monthly marijuana use. There was an 8 % increase in just one year after legalization of recreational marijuana in 2013

Drug-related suspensions and expulsions have increased in Colorado since legalization.

• There was a 40 % increase in drug-related suspensions and expulsions in Colorado from school year 2008/2009 to 2013/2014.

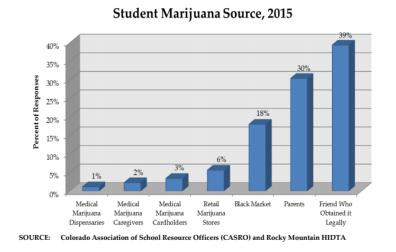
Youth in medical marijuana states use marijuana more frequently than those who live in non-medical marijuana states.

• The top ten states for the highest rate of current marijuana use were all medical marijuana states whereas the bottom ten were all non-medical-marijuana states.



Youth gain access to marijuana from a variety of sources.

• 39 % of students reported they received their marijuana from friends who obtain it legally, 30 % reported getting it from their parents, 18 % reported from the black market,6 % reported from retail marijuana stores, 3 % reported from medical marijuana cardholders, 2 % reported from medical marijuana caregivers, and 1 % reported from medical marijuana dispensaries



61

SOURCE: SAMHSA.gov, National Survey on Drug Use and Health 2012 and 2013

Adult Marijuana Use

The percentage of Colorado college age adults (ages 18 to 25 years old) that use marijuana is higher than the national average.

• In college age adults in Colorado the past month marijuana use was 29.05 %, compared to the national average of 18.91 %.

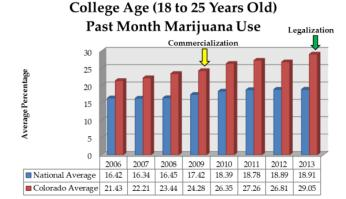
The percentage of Colorado adults ages 26 years old and over that use marijuana is higher than the national average.

• In 2013, 10.13 % of adults ages 26 years old and over were considered current marijuana users compared to 5.45 % nationally.

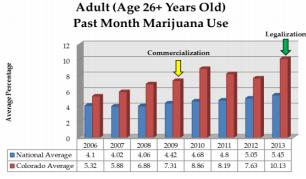
Emergency Room Marijuana and Hospital Marijuana-Related Admissions

Marijuana-related <u>emergency room visits</u> have increased since the legalization of recreational marijuana in Colorado.

• In 2014 there were 18, 255 marijuana related <u>emergency room</u> <u>visits</u>, compared to 14, 148 in 2013.



SOURCE: SAMHSA.gov, National Survey on Drug Use and Health, 2006 - 2013

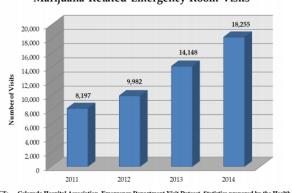


SOURCE: SAMHSA.gov, National Survey on Drug Use and Health, 2006-2013

• In 2014, when retail marijuana businesses began operating, there was a 29 % increase in the number of marijuana related <u>emergency room visits</u> in only one year.

Marijuana-related hospitalizations have increased since the legalization of recreational marijuana in Colorado.

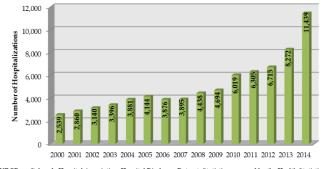
- In 2014 there were 11, 439 hospitalizations related to marijuana, compared to 8, 272 in 2013.
- In 2014, when retail marijuana businesses began operating, there was a 38 % increase in the number of marijuana related <u>hospitalizations</u> in only one year.



Marijuana-Related Emergency Room Visits

SOURCE: Colorado Hospital Association, Emergency Department Visit Dataset. Statistics prepared by the Health Statistics and Evaluation Branch, Colorado Department of Public Health and Environment

Hospitalizations Related to Marijuana

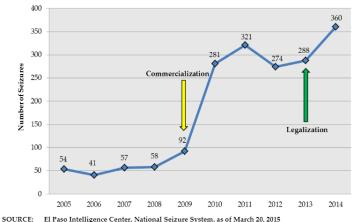


SOURCE: Colorado Hospital Association, Hospital Discharge Dataset. Statistics prepared by the Health Statistics and Evaluation Branch, Colorado Department of Public Health and Environment

Diversion of Colorado Marijuana:

The years following the commercialization of medical marijuana in 2009 saw an increase in the number of Colorado marijuana interdiction seizures. This number jumped again after the recreational legalization of marijuana.

 During 2009 – 2012, when <u>medical marijuana was commercialized</u>, the yearly average number interdiction seizures of Colorado marijuana increased 365 % from 52 to 242 per year. During 2013 – 2014, when recreational marijuana was legalized, the yearly average interdiction seizures of Colorado marijuana increased another 34 % from 242 to 324.



Colorado Marijuana Interdiction Seizures

Impaired Driving

Colorado marijuana-related traffic deaths increased after retail marijuana businesses began operating.

- In 2014, when retail marijuana businesses began operating, there was a 32 % increase in marijuana-related traffic deaths in just one year.
- Colorado marijuana-related traffic deaths increased 92 % • from 2010 - 2014. During the same time period all traffic deaths only increased 8 % respectively.

The number of Colorado marijuana-related traffic deaths, where the driver tested positive for marijuana, has increased since the legalization of recreational marijuana.

- In 2009, Colorado marijuana-related traffic deaths involving operators testing positive for marijuana represented 10 % of all traffic fatalities. By 2014, that number nearly doubled to 19.26 %.
- The average number of marijuana-related traffic deaths increased 41 % in the two years recreational marijuana was legalized (2013-2014) compared to the medical marijuana commercialization years (2009-2012), which was 48 % higher than precommercialization years (2006-2008).

The total average number of pounds of Colorado marijuana seized from 2005 -2008 compared to 2009 -2014 increased 33 percent from 2,763 pounds to 3,671 pounds.

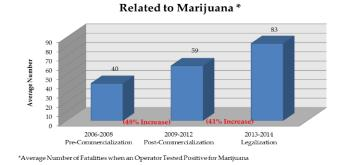
There are many different locations to which Colorado marijuana is being sent.

Of the 360 seizures in 2014, there were 36 different states destined to receive marijuana from Colorado. The most common destinations identified were Kansas, Missouri, Illinois, Oklahoma and Florida.

Marijuana-Related Traffic Deaths*			
Crash Year	Total Statewide Fatalities	Fatalities with Operators Testing Positive for Marijuana	Percentage Tota Fatalities (Marijuana)
2006	535	37	6.92%
2007	554	39	7.04%
2008	548	43	7.85%
2009	465	47	10.10%
2010	450	49	10.89%
2011	447	63	14.09%
2012	472	78	16.53%
2013	481	71	14.76%
2014	488	94	19.26%

*Fatalities Involving Operators Testing Positive for Marijuana

SOURCE: National Highway Traffic Safety Administration, Fatality Analysis Reporting System (FARS), 2006 2013 and CDOT/RMHIDTA 2014



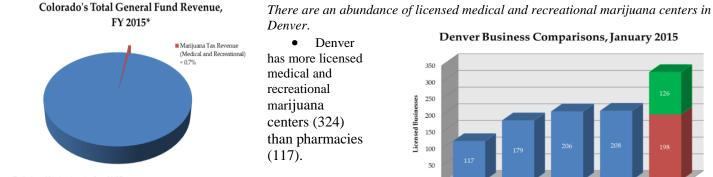
Average Number of Traffic Deaths

SOURCE: National Highway Traffic Safety Administration, Fatality Analysis Reporting System (FARS), 2006-2013 and CDOT/RMHIDTA 201/

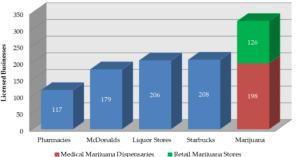
Colorado Marijuana Facts

The Colorado marijuana tax revenue makes up a miniscule percent of the Colorado total general fund.

Total marijuana tax revenue (medical and recreational) for FY2015 comprises 7/10 of 1 percent (0.7%) of Colorado's total general fund revenue.



Denver Business Comparisons, January 2015



*Preliminary Numbers based on June 2015 Forecast

SOURCE: Colorado Office of State Planning and Budgeting, June 2015 Forecast (eleven months of data)

rado Department of Revenue; Starbucks Coffee Company, Corporate Office Headquarters; McDonalds Corporation, Corporate Office Headquarter