Biometric Authentication using Finger Nail Identification using MLPNN

Amanpreet Kaur, Er. Yogesh Garg M. Tech (Scholar), Head of Department

Department of computer science, GurukulVidyapeeth Institute of Engineering and Technology

Abstract- Biometric Verification is the most central of these three components (matching, templates and enrollment). It's a procedure of confirming the personality of hardware or character of clients. Biometric verification is generally utilized as of late. Features of the human body like gait, face, voice, eyes, etc. are used to identify and recognize them personally. These can also be used as pass codes. Biometrics is the advanced version of passwords. The applications are in transient biometric fingernail system is security, authentication based, MNC Company and banking sectors due to the possibility of exploitation. Fingernail is a biometric that enhances performance, accuracy and speed of authentication. The hardest part of the nail is called nail plate which is above the epidermis. Biometric system using finger nail plates of five fingers of same person for personal identification which results in producing the low resolution of nail plate's images. The finger nail plates have its unique characteristics. It is difficult to forge which has its unique characteristics.In research work, has implemented a Kernel PCA method to extract the unique features in the texture format and selection by unique feature using evolutionary method which is Genetic Algorithm. Selection of the features is fitness function. In fitness function is calculate the fit value which is binary value (0,1) format. It validates the selection of the valuable or noise free features. In this phase three operators used are :- (i) Selection of the extracted Features (ii) Divide the extracted feature with f-value (iii) In case feature not divide in particular phase then implement a Modification phase. In modification phase used to changes the selection process. After that has implemented artificial Intelligence algorithm (MLNN) Multilayer neural Network. In proposed algorithm generates the two sections are :- (i) Training State and (ii) Testing State. Evaluate the performance metrics with improve the Accuracy rate and reduce the Error rates. In this proposed work will used the dataset is D01, D11, D30 means 1day, 1 week and 30 days or 1 month transient fingernail images and simulation tool used MATLAB 2016a. The comparative analysis with various methods are SIFT+SVM, Wavelets, PCA and Other algorithms. To evaluate the accuracy rate and compared with the existing algorithms.

Keywords- Biometric Verification/ identification, Authentication System, Feature Extraction Process and Selection, Artificial Intelligence.

I. INTRODUCTION

Biometric recognition frameworks offer exceptional favorable positions when contrasted with customary recognition

frameworks, like savvy cards or passwords. By utilizing a biometric acknowledgment framework, the subject does not have to conveyor recall any id or secret key, and there is less danger of misfortune or revelation of the acknowledgment token [2].Biometric verification has been developed in notoriety as an approach to give individual recognizable proof. The Individual's recognizable proof is critically noteworthy in numerous applications and the rise in Master-card fraud and id fraud in the last few years demonstrates this is problem of real worry in more extensive society. Singular passwords, stick ID or even token based course of action all need lacked that confine their immaterialness in a broadly arranged humanity. The biometric is utilized to recognize the personality of an info test when contrasted with a layout, utilized as a part of cases to distinguish particular individuals by specific attributes. This means to improve security as numerous distinctive examples are required, e.g., security labels and codes and test measurements [3].

Presently, Biometrics authentication is a developer and a disputable area in which normal autonomies groups express concern over security and character problems. Nowadays, biometric authentication laws and guidelines are in use and biometric manufacturing measures are being tried [4].

Table 1. Characteristics of Biometrics [2]

Universality	Each individual should have the biometric characteristic	
Collect ability	Ease of data capturing, measuring and processing	
Uniqueness	Each person should have the feature, but distinct from others	
Performance	Security, speed, accuracy and robustness.	
Durability	The biometric trait shall be constant for a definite period of time	
Acceptability	ity Accepted by the user population without any objection	
Circumvention	Ease of use of a substitute, i.e. act of cheating	

Fingernail is a biometric that enhances performance, accuracy and speed of authentication. The hardest part of the nail is called nail plate which is above the epidermis. Biometric system using finger nail plates of five fingers of same person for personal identification which results in producing the low resolution of nail plate's images. The finger nail plates have its unique characteristics. It is difficult to forge which has its unique characteristics. Instead of using internal part of the nail

organ, finger nail plate for human identification has been used based on the appearance and shape texture descriptors [6].

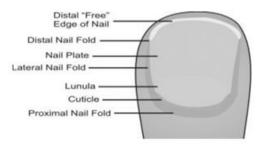


Fig.1: Fingernail Image

II. RELATED WORK

Gupta et al. (2005) in paper "Human nail growth pattern and medicolegal aspect" [7] described that among the body tissues nails are known to oppose deterioration and crumbling. All things considered, embraced on the nails example and development are displayed. The thought originated from the ink check connected amid the racial voting. In 153 cases the development rate in various fingers was recorded and factually investigated. The outcomes are organized. It is conceivable that the character of the individual can be built up by developing design, uncommon imprints and history of trimming the nails and so forth. Amid the investigation, it was watched that cutting of the nails empowers the development. On the off chance that permitted to develop the development is impeded proportionately. Cook et al. (2007) in paper "The prevalence of mixed DNA profiles in fingernail samples taken from individuals in the general population" [8] described thatbehind this investigation was to evaluate foundation levels of outside DNA under the fingernails of people from the overall public with a specific end goal to give information that may decide if DNA exchange happened amid or preceding the ambush. Goudelis et al. (2008) in paper "Emerging biometric modalities: a survey" [9] describes various human parts, individual features and signalling approaches have currently been defined and used for biometric systems like fingers, hands, eyes, ears, teeth, veins and signatures, etc. The constantly increasing no. of biometric methods has raised inorder to complete the dissimilar types of demands in the bazaar (market). All approaches explain a no. of benefits compared to the others as individual approaches have been made to sub-serve dissimilar types of requirements. Moreover, there is still no technique able to fully verify the recent security requires. Grieve et al. (2010) in paper "3D force prediction using fingernail imaging with automated calibration." [10] describes the system for three dimensional prediction using finger nail imaging, in which human finger nails video images are used to identify the simple and shear forces that define when the finger is an interaction with a flatsurface. An automatic temporary used a magnetic device whose floors have been changed to implement forces to the human finger-pad. They predict the accuracy with root mean square error of 0.3 N simple force, 6 present of the complete range of 10 N and a shear force error 0.3 N and 3 percent of the complete range of \pm 2.5 N. Matte et al. (2012) in paper

ISSN: 2393-9028 (PRINT) | ISSN: 2348-2281 (ONLINE)

"Prevalence and persistence of foreign DNA beneath fingernails" [11] defined the fingernail scrapings and clippings are routinely analyzed for the nearness of remote DNA profiles in scientific casework where the case history recommends their evidentiary pertinence. Keeping in mind the end goal to better comprehend the essentials of these discoveries, casework comes about because of the Focal point of Legal Sciences (CFS) were broke down and a few controlled examinations were led. In an investigation of casework information (n = 265), 33% of fingernail tests contained a remote wellspring of DNA, 63% of which were distinguished at least 5 STR loci. In an examining of fingernails from the overall public (n = 178), 19% contained an outside wellspring of DNA, 35% of which were recognized at least 5 STR loci. In an examination including conscious scratching of another individual (n = 30), 33% of people had an outside DNA profile underneath their fingernails from which the individual they scratched couldn't be avoided as the source; however when inspecting happened 6 h after the scratching occasion, just 7% held the outside DNA[12].

III. RESEARCH METHODOLOGY

In this section explained the proposal work using an optimized SVM approach to identify the finger nail system . In this phase elaborate the proposed flow chart with few steps like;

- 1. Input Image
- 2. Pre-processing
- 3. Interference
- 4. Feature extraction and
- Identification
- 6. Performance

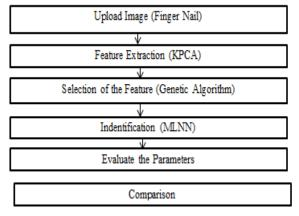


Fig.2: Proposed Flow Chart

In existing work using SVM (support Vector Machine) method to identify the fingernails and accuracy rate value is 90.23% and proposed method achieved the accuracy rate is 98% with MLNN.

Step 1: Image Acquisition

The characterisation of the features having motion of the recovering the image from the resource as a law of device on the basis of constructed resource that it inclined to finish the size required for shorter time period. Performance image are acquired in management of image that is dependent on

primary stage in processing alignment of the fact in absence of image where preparation is imaginable. The image is searched and are used for creation of the command in less branch to have stable device. database that has been linked through the temporary biometric nail database . Finger nail data set are collected in 1 week , 2 week and the 30 days fingerprint nails. Uploading actual picture and then displaying in the axes portion.

Step 2: Pre-processing

In this stage, specific picture is transformed to black and white picture. The intervention is selected and then extracted the intervention in black and white picture. Distribution method is used for the detection of the area regions in actual picture. The local based approach may be terminated by the stage or may ends to desired phase. Starting phase is simple than ensuing and middle in terminating negative value. For instance, area in which less chance of the distributing finger nail. Each matter is measured and then area have high segmentation of the image, where common detection velocity is enhanced. The stage where each stage contains edge point so surface is passed through subsequent phase. The stop selection surface is declared by every phase and location is known as finger nail image.

Step 3: Feature Extraction

Extraction of features search specific characteristics in an image which are unique, unchangeable to predicting conditions and static during geometrical alterations. Technique for the separation of features of an image that is used for assessment of dependent coordination between various perceptions of an element that is built.New alphabets is used for extraction of features in specific form images. The extracted features may be unchangeable to scale of image and mainly unchanged during illumination.

Step 4: Identification

A particular nail is used for the identification that is higher during contraction with accuracy of system. Detection and organization is performed during machine learning classifier approach when fingerprint nail utilizing structure to structure linking and counting of fingerprint nail characteristics that is removed by feature conversion approach.

Step 5: Performance Parameters

Evaluate the performance parameters like accuracy based on the optimized MLNN and proposed algorithm and Compared with existing one (SVM and PCA).

IV. RESULT DISCUSSION

This section gives data about the innovation utilized in usage of proposed work, dataset depiction to ID the exploration technique and approve the consequences of the proposed strategy in confirmation of biometric fingernails framework utilizing pictures. NTNU's dataset downloaded from the visual figuring bunch site. NTNU's dataset is made out of 3-divergent arrangements of information. Each of the three

ISSN: 2393-9028 (PRINT) | ISSN: 2348-2281 (ONLINE)

datasets have pursued the comparable picture securing strategy. The preparation state is finished utilizing the picture tests gathered, of the underlying day. For, Testing area the examples gathered following 7 and 27 days are utilized. Since fingernail bed data is utilized as a Chief Segment Investigation, a client with developed finger nail plate following 27 days is likewise verified. In this area demonstrates that the development of the finger nail plate doesn't influence the biometric validation framework.

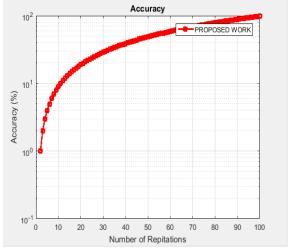


Fig.3: Accuracy with (gene-MLNN)

The above figure describe about the 98.4% and describe the performancemetrics like as accuracy rate. Accuracy is the method of the closest estimated value of the real quantity. It is essential measuring to evaluate the efficiency of the system. Accuracy of various component extracting the computation like as kernel PCA using multilayer neural network method as classifier. The extraction of component using different computations and precion rate using multilayer propagation neural network.

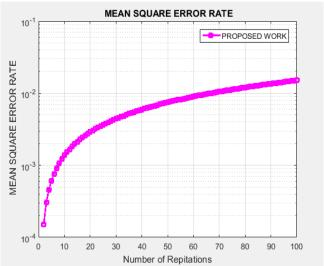


Fig.4: Mean Square Error Rate with Proposed Work (gene-MLNN)

The above figure describes the mean square rate that is used for measurement of the difference between values in fingernail prediction through biometric technology that is exactly acquired.

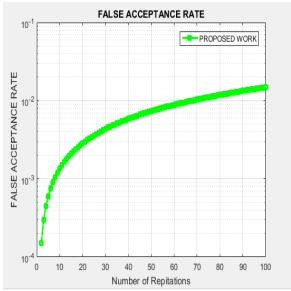


Fig.5: FAR with (gene-MLNN)

The above figure describe False approval rate where the performance metrics from difference experimental result is evaluated. Such demonstration , where false approval rate is alertness of fake area instead of fake approval rate.

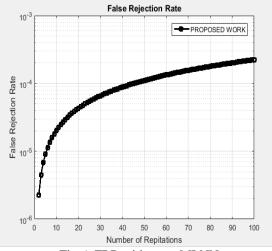


Fig.6: FRR with gene-MLNN

The above figure describe the fake refusal rate is known as actual positive rate, probability of detection rate in some branches. The measurement of the extensive positive value which are efficiently differentiated in that capability, for instance, the level of incapacitated persons who are correctly differentiated as partaking the state.

ISSN: 2393-9028 (PRINT) | ISSN: 2348-2281 (ONLINE)

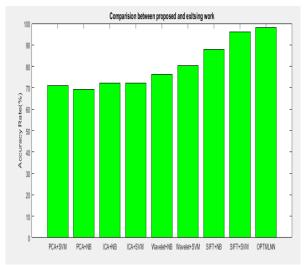


Fig.7: Comparison between proposed (gene-MLNN) and various existing methods

The above figure 7 shows the Comparison between Proposed work using OPTMLNN value is 98.7%. Existing algorithm used for comparison with Accuracy rate value is SVM+SIFT, NB+SVM, ICA+NB, ICA+SVM, W+NB and W+SVM.

Table 2. Performance Parameters (Proposed Work)

Proposed Parameters (Gene-MLNN)	V a l u e	
A c c u r a c y	98.7%	
False Acceptance Rate	0.002176	
False Rejection Rate 0 . 0 1		
Means Square Error	0.0021809	

Table 3: Comparison

Parameters	Accuracy Rate (%)
PCA+SVM [13]	7 0 . 9 ~ 7 1 %
P C A + N B [14]	6 9 . 1 %
I C A + N B [1 3]	7 2 . 3 %
ICA+SVM [17]	7 2 . 2 %
Wavelet+NB [14]	7 6 . 3 2 %
Wavelet+SVM [15]	8 0 . 3 %
SIFT+NB [16]	8 8 %
SIFT+SVM [13]	9 6 . 1 %
Gene-MLNN	9 8 . 7 %

Table 2 described that the comparison between proposed method and existing methods such as ICA and SIFT both are

feature extraction methods to extract the features like Key points and Components based. SVM, NB and KPCA+MLNN method all are classification methods to identify the fingernail images and improve the accuracy rate with 98.7% and existing accuracy rate value is 96.1%.

CONCLUSION AND FUTURE SCOPE

In this research conclusion, described that the transient biometric fingernail system using Novel method. The security system mainly comprised of validation, dispensation, and answerability. The more important between these triad elements is validation that we also called authentication through this we can verify the identification of any equipment or user. Various methods of equipment or identity of users. Biometric authentication is widely used recently. A biometric system is a way of recognizing the pattern that works on accumulating biometric data from any individual, then extracting certain features from that accumulated data after that comparing these features against the data set that is already stored in our data set base. Biometric systems are gaining much more importance now days for identifying a person by computing their physical or behavioral features. Biometrics recognizes an individual for his personal features despite of what the person usually carries for identification or authorization like smart cards.In research work has implemented a Kernel PCA method to extract the unique features in the texture format and selection by unique feature using evolutionary method which is Genetic Algorithm. Selection of the features is fitness function. In fitness function is calculate the fit value which is binary value (0,1) format. It validates the selection of the valuable or noise free features. In this phase three operators used are :- (i) Selection of the extracted Features (ii) Divide the extracted feature with fvalue (iii) In case feature not divide in particular phase then implement a Modification phase. After that has implemented artificial Intelligence algorithm (MLNN) Multi-layer neural Network. In proposed algorithm generates the two sections are :- (i) Training State and (ii) Testing State. In training section, to create the knowledge domain and testing phase to analyze the finger nail features and evaluate the performance metrics with improve the Accuracy rate and reduce the Error rates.

In future ,it may be researched that overcome the issue to use the supplementary example element feature extraction method that may reduce the influence of finger nail plate and using fingernail as likely biometric identification. Generally, organization of each method can be demonstrated. In addition, biometric security mechanism is usually recognized for the exact level superiority and accuracy.

VI. REFERENCES

- [1]. Bhattacharyya D., Ranjan R., Alisherov F., & Choi M. (2009) "Biometric authentication: A review." International Journal of uand e-Service, Science and Technology, vol.2, Issue 3, pp. 13-
- [2]. Wayman J., Jain A., Maltoni D., &Maio D. (2005) "An introduction to biometric authentication systems." In Biometric Systems, pp. 1-20. Springer London.

ISSN: 2393-9028 (PRINT) | ISSN: 2348-2281 (ONLINE)

- [3]. Jaiswal S., Bhadauria S. S., &Jadon R. S. (2011) "Biometric: case study." International Journal of Global Research in Computer Science (UGC Approved Journal), vol. 2, Issue 10, pp. 19-48.
- [4]. Bolle R. M., Connell J. H., Pankanti S., Ratha N. K., & Senior A. W. (2013) "Guide to biometrics." Springer Science & Business Media.
- [5]. Mishra A. (2010) "Multimodal biometrics it is: need for future systems." International journal of computer applications, vol. 3, Issue 4, pp. 28-33.
- [6]. Uludag U., Pankanti S., Prabhakar S., & Jain A. K. (2004) "Biometric cryptosystems: issues and challenges." Proceedings of the IEEE, vol. 92, Issue 6, pp. 948-960.
- [7]. Gupta G. R., Dhruw V. K., Athawal B. K., Siddiqui P., Agrawal H. K., and Chandra H. (2005) "Human nail growth pattern and medicolegal aspect", JIAFM, vol. 27, Issue 2, pp. 0971-0973.
- [8]. Goudelis G., Tefas A., and Pitas I. (2008) "Emerging biometric modalities: a survey", Journal on Multimodal User Interfaces, vol. 2, Issue 3, pp. 217-235.
- [9]. Kang, N. (2017). Multi-Layer Neural Networks with Sigmoid Function-Deep Learning for Rookies. Retrieved March, 26, 2018
- [10]. Grieve T., Lincoln L., Sun Y., Hollerbach J. M., & Mascaro S. A. (2010) "3D force prediction using fingernail imaging with automated calibration.", In Haptics Symposium, vol. 2, Issue 4, pp. 113-120.
- [11]. Hornik K., Stinchcombe M., & White H. (1990) "Universal approximation of an unknown mapping and its derivatives using multilayer feedforward networks." Neural networks, vol. 3, Issue 5, pp.551-560.
- [12]. Kumuda N. S., and Dinesh M. S (2017) "Multimodal Frame Work For Fusing Fingernails And Fingerprints Pattern", International Journal of Engineering Applied Sciences and Technology, vol. 2, Issue 4, pp. 246-251.
- [13].Li Y., Xu L. Q., Morphett J., & Jacobs R. (2003) "An integrated algorithm of incremental and robust pca." In Image Processing. ICIP 2003. Proceedings. International Conference on vol. 1, pp.
- [14].Montana D. J., & Davis L. (1989) "Training Feedforward Neural Networks Using Genetic Algorithms." In IJCAI, vol. 89, pp. 762-767.
- [15]. Nawi N. M., Khan A., & Rehman M. Z. (2013) "A new backpropagation neural network optimized with cuckoo search algorithm." In International Conference on Computational Science and Its Applications, pp. 413-426. Springer, Berlin, Heidelberg.
- [16]. Sapkal S., & Deshmukh and R. R. (2013) "Scale Invariant Feature Transform Based Multimodal Biometric System with Face and Finger: A Review." International Journal of Computer Science and Information Security, vol. 11, Issue 7, pp.14.
- [17]. Barbosa, I. B., Theoharis, T., and Abdallah, A. E. (2016)," On the use of fingernail images as transient biometric identifiers", Machine Vision and Applications, vol 27, Issue 1,pp. 65-76.