### **Township Trustees of Schools**

TOWNSHIP 38 NORTH, RANGE 12 EAST www.lyonstto.net

BOARD OF SCHOOL TRUSTEES Michael S. Thiessen, President Michael Dickman, Trustee Nicholas A. Kantas, Trustee 22 Calendar Ave. STE D LaGrange, IL 60525 Phone 708-352-4480 Fax 708-352-4417

### **NOTICE**

### NOTICE OF A SPECIAL MEETING OF THE BOARD OF TRUSTEES OF THE LYONS TOWNSHIP SCHOOL TREASURER'S OFFICE

June 22, 2020 – 6:00 P.M.

The Board of Township Trustees of Schools, Range 38 North, Range 12 East, Illinois (Lyons Township) have called a special meeting on June 22, 2020 at 6:00 P.M.

Pursuant to Governor Pritzker's Executive Order 2020-07, the special meeting will be a virtual meeting.

### **Microsoft Teams Virtual Meeting Information**

**Click Here to Join Meeting** 

To Join Meeting via Phone, Dial +1-872-810-3297,

and enter Conference ID: 127 166 693#

### **AGENDA**

- 1. Call to Order & Roll Call
- 2. Pledge of Allegiance
- 3. Public Comments
- 4. Review/Approval of Minutes

Board of School Trustees review and approval of the Lyons Township School Treasurer's minutes of:

- May 18, 2020 TTO Open Meeting
- May 18, 2020 TTO Closed Meeting

### 5. Treasurer's Report

### 6. Review the Lyons Township Treasurer's Financial Reports

Board of School Trustees discussion and review of the Lyons Township School Treasurer's financial statements for the following months as presented:

- April 2020
- May 2020

### 7. Review School Districts Official Records

Board of School Trustees discussion and review of the Lyons Township Schools and Coop's financial records for:

• April 2020

### **NEW BUSINESS:**

- 8. Approval of Lyons Township School Treasurer's Surety Bond FY2021
- 9. Approval of Cyber Liability Insurance Policy FY2021
- 10. Review/Approval of Payables List

Board of School Trustees approval and ratification for the payment of expenses is requested for the Lyons Township School Treasurer's payables in the amount of

- June 22, 2020 \$ 57,241.61
  - > Total \$ 57,241.61
- 11. <u>Approval of Resolution 2020-04: Resolution Designating Temporary PTO Flex Time</u>
  <u>for the Township Trustees of Schools, Township 28 North, Range 12 East, County of Cook, State of Illinois</u>

### **OLD BUSINESS:**

- 12. Pro-Rata Receivables FY2019
- 13. Cook County Tax Distribution FY2021
- 14. District 204 Litigation Update
- 15. Motion to suspend the Regular Meeting for the purpose of entering closed session

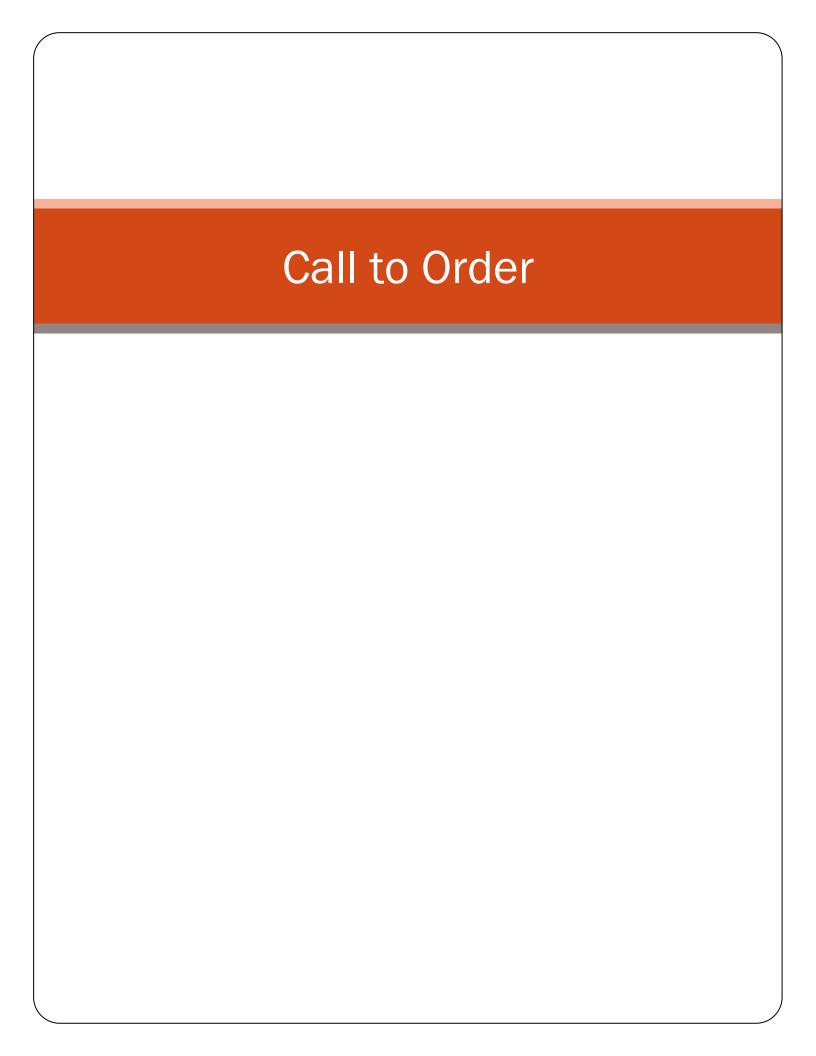
- *Illinois Open Meetings Act*, (5 *ILCS 120/2* (c)(11), "Litigation, when an action against, affecting or on behalf of the particular public body has been filed and is pending before a court or administrative tribunal, or when the public body finds that an action is probable or imminent, in which case the basis for the finding shall be recorded and entered into the minutes of the closed meeting."
- *Illinois Open Meetings Act*, (5 *ILCS 120/2* (c)(1), "Discussion on the appointment, employment, compensation, discipline, performance or dismissal of specific employees of the public body."

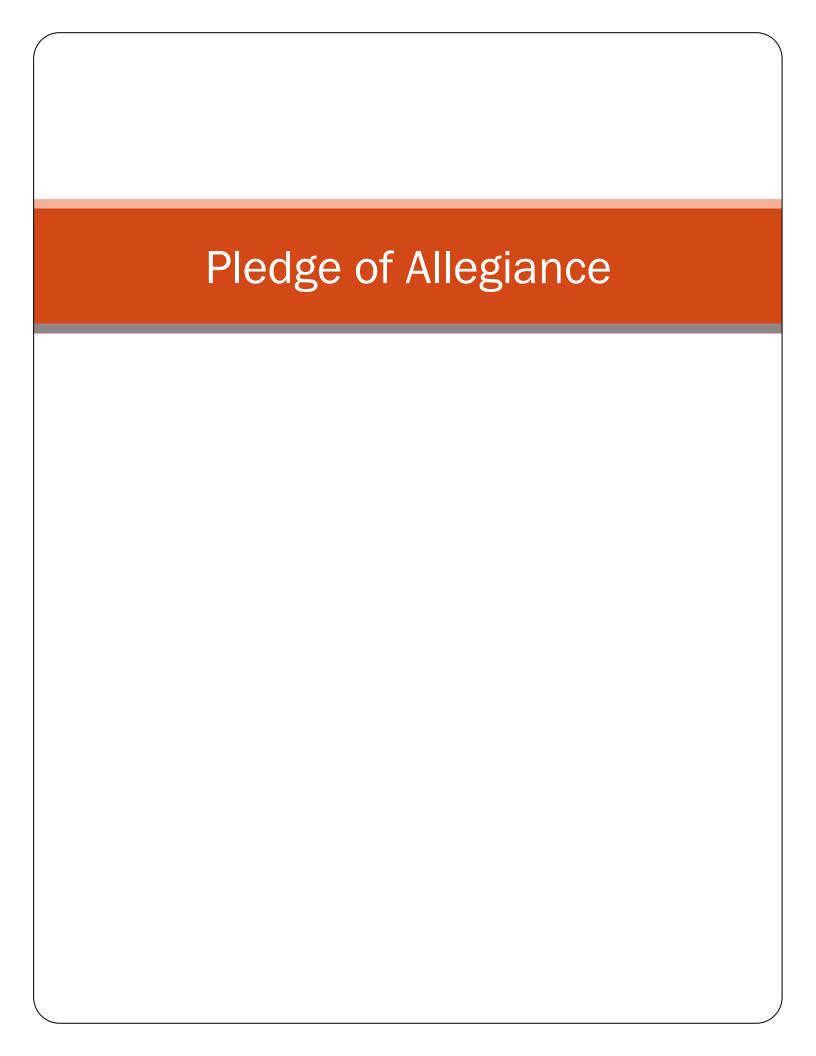
### 16. Motion to reconvene the Regular Meeting of the Board of Trustees

### 17. Action as a result of Closed Session

• FY2021 – LTTO Employee Compensation

### 18. Adjournment

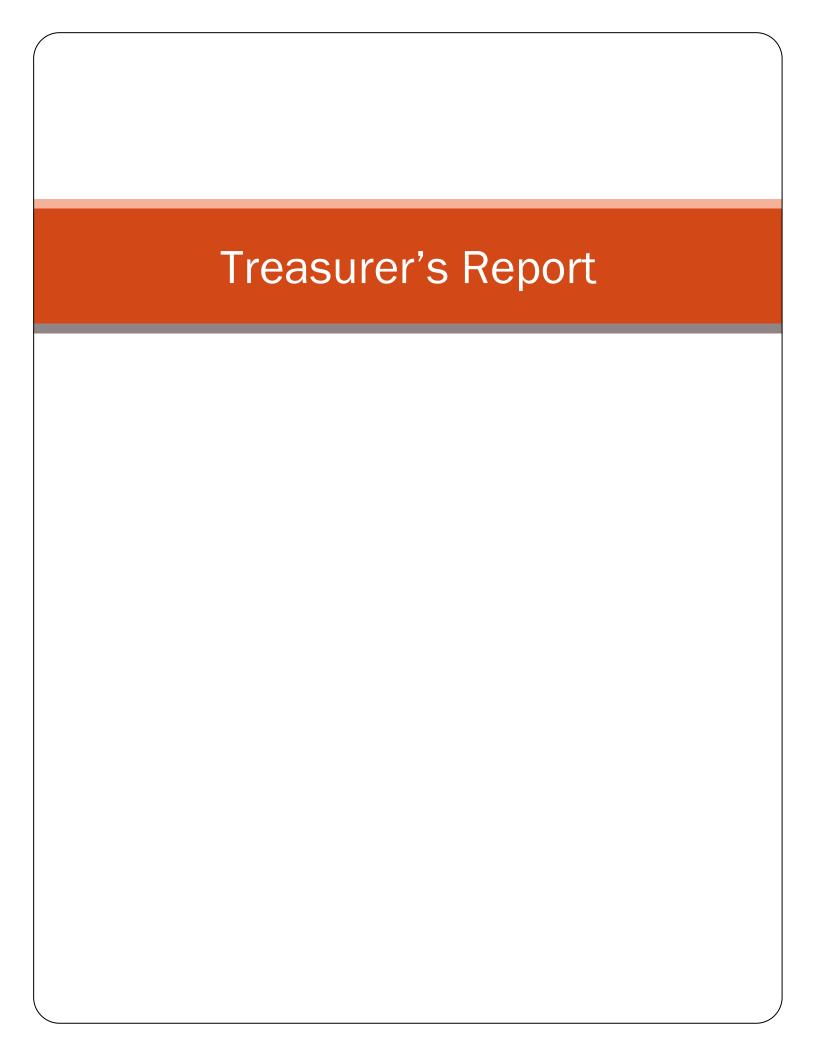






## Review/Approval of Minutes

May 18, 2020 – TTO Open Meeting May 18, 2020 – TTO Closed Meeting



# Review the Lyons Township Treasurer's Financial Reports

- April 2020
- May 2020

### Account Level Operating Statement For the Period 04/01/2020 through 04/30/2020

Fiscal Year: 2019-2020

	<u>04/01/2020 - 04/30/202</u>	<u>0</u>	<u>Bu</u>	dget Bu	Budget Balance		
All Funds							
REVENUE							
LineDesc		MTD	YTD	Budget	BudgetBalance	Percent	
10.4.1940.0000.000.4001	PRORATA - CURRENT YEAR	\$0.00	(\$11,500.00)	(\$1,678,186.00)	(\$1,666,686.00)	0.7%	
10.4.1940.0000.000.4002	PRORATA - IMMEDIATE PRIOR YEAR	\$2,434.45	(\$595,327.31)	(\$354,104.00)	\$241,223.31	168.1%	
10.4.1940.0000.000.4003	PRORATA - PRIOR YEARS	\$0.00	\$0.00	(\$386,985.00)	(\$386,985.00)	0.0%	
10.4.1950.0000.000.0000	REFUND OF PRIOR YEARS' EXPENDITURES	\$0.00	(\$2,675.72)	\$0.00	\$2,675.72	0.0%	
	REVENUE	\$2,434.45	(\$609,503.03)	(\$2,419,275.00)	(\$1,809,771.97)	25.2%	
EXPENDITURE							
LineDesc		MTD	YTD	Budget	BudgetBalance	Percent	
10.5.2520.1000.000.5001	SALARIES - TREASURER	\$11,666.66	\$116,666.60	\$140,000.00	\$23,333.40	83.3%	
10.5.2520.1000.000.5001	SALARIES - OFFICE MANAGER	\$6,000.00	\$60,000.00	\$72,000.00	\$12,000.00	83.3%	
10.5.2520.1000.000.5004	SALARIES - PAYROLL	\$5,250.00	\$52,500.00	\$63,000.00	\$10,500.00	83.3%	
10.5.2520.1000.000.5008	SALARIES - PT RECORDS	\$3,333.34	\$33,150.22	\$40,500.00	\$7,349.78	81.9%	
10.5.2520.1000.000.5011	MANAGEMENT SALARIES - DIR OF FINANCE AND	\$9,236.64	\$86,011.44	\$110,000.00	\$23,988.56	78.2%	
10.5.2520.1000.000.5012	OPERATIONS SALARIES - ACCOUNTANT	\$5,694.14	\$36,726.07	\$60,000.00	\$23,273.93	61.2%	
10.5.2520.1000.000.5013	SALARIES - SR ACCOUNTANT	\$0.00	\$3,171.84	\$0.00	(\$3,171.84)	0.0%	
10.5.2520.1000.000.5015	SALARIES - PT BUSINESS SERVICES	\$312.00	\$11,964.20	\$27,500.00	\$15,535.80	43.5%	
10.5.2520.2120.000.0000	BENEFITS - IMRF	\$3,241.22	\$30,702.20	\$35,500.00	\$4,797.80	86.5%	
10.5.2520.2130.000.0000	FICA	\$3,418.82	\$30,920.81	\$33,500.00	\$2,579.19	92.3%	
10.5.2520.2140.000.0000	MEDICARE	\$799.56	\$7,746.89	\$8,000.00	\$253.11	96.8%	
10.5.2520.2210.000.0000	LIFE INSURANCE	\$90.10	\$875.50	\$1,100.00	\$224.50	79.6%	
10.5.2520.2220.000.0000	MEDICAL INSURANCE	\$6,748.64	\$74,969.07	\$93,000.00	\$18,030.93	80.6%	
10.5.2520.2230.000.0000	DENTAL INSURANCE	\$381.32	\$3,612.44	\$7,000.00	\$3,387.56	51.6%	
10.5.2520.2341.000.0000	VISION INSURANCE	\$62.02	\$652.79	\$1,100.00	\$447.21	59.3%	
10.5.2520.3100.000.0000	CPA SERVICES	\$4,030.00	\$44,248.75	\$85,500.00	\$41,251.25	51.8%	
10.5.2520.3100.000.0019	PROGRAMMING & TRAINING	\$0.00	\$0.00	\$4,000.00	\$4,000.00	0.0%	
10.5.2520.3100.000.0023	PROF. & TECH. SERVICES - IT	\$2,810.50	\$7,529.50	\$9,000.00	\$1,470.50	83.7%	
10.5.2520.3110.000.0000	EMPLOYEE ASSISTANCE SERVICES	\$0.00	\$1,875.00	\$2,500.00	\$625.00	75.0%	
10.5.2520.3160.000.0000	ANNUAL I.V. LICENSE	\$0.00	\$126,228.00	\$123,000.00	(\$3,228.00)	102.6%	
10.5.2520.3160.000.0027 10.5.2520.3170.000.0000	SOFTWARE	\$566.85	\$1,868.75	\$10,000.00	\$8,131.25	18.7%	
10.5.2520.3170.000.0000	AUDIT/FINANCIAL SERVICES LEGAL SERVICES	\$0.00 \$7,908.75	\$20,600.00 \$22,279.63	\$22,000.00 \$26,000.00	\$1,400.00 \$3,720.37	93.6% 85.7%	
10.5.2520.3180.000.0000	DISTRICT 204 - LITIGATION	\$171,861.99	\$704,742.93	\$500,000.00	(\$204,742.93)	140.9%	
10.5.2520.3190.000.0000	OTHER PROFESSIONAL AND	\$0.00	\$1,528.90	\$750.00	(\$778.90)	203.9%	
10.5.2520.3200.000.0000	TECHNICAL SERVICES PROPERTY SERVICES	\$49.16	\$491.60	\$600.00	\$108.40	81.9%	
10.5.2520.3200.000.0002	PROPERTY APPRAISAL	\$0.00	\$75.00	\$0.00	(\$75.00)	0.0%	
10.5.2520.3210.000.0000	SANITATION SERVICES	\$70.00	\$700.00	\$840.00	\$140.00	83.3%	
10.5.2520.3220.000.0000	CLEANING SERVICES	\$425.00	\$4,250.00	\$5,100.00	\$850.00	83.3%	
10.5.2520.3250.000.0000	RENTALS	\$4,600.00	\$42,066.00	\$54,000.00	\$11,934.00	77.9%	
10.5.2520.3250.000.0003	COPIER & PRINTER LEASE	\$0.00	\$12,051.95	\$14,000.00	\$1,948.05	86.1%	
10.5.2520.3250.000.0004	ENVELOPE INSERTER LEASE	\$501.00	\$2,004.00	\$2,004.00	\$0.00	100.0%	
10.5.2520.3320.000.0000	TRAVEL	\$0.00	\$145.86	\$1,600.00	\$1,454.14	9.1%	
10.5.2520.3330.000.0000	MEETING EXPENSE	\$0.00	\$600.65	\$1,000.00	\$399.35	60.1%	
10.5.2520.3400.000.0000	TELEPHONE SERVICE	\$541.99	\$5,986.24	\$3,000.00	(\$2,986.24)	199.5%	
10.5.2520.3400.000.0005	POSTAGE	\$220.00	\$709.30	\$500.00	(\$209.30)	141.9%	
10.5.2520.3400.000.0006	DELIVERY SERVICES	\$0.00	\$0.00	\$80.00	\$80.00	0.0%	
10.5.2520.3400.000.0008	INTERNET	\$178.35 \$0.00	\$1,922.51	\$9,000.00	\$7,077.49	21.4%	
10.5.2520.3600.000.0000 10.5.2520.3800.000.0011	PRINTING AND BINDING RETIREE/COBRA BENEFITS	\$0.00 \$37.46	\$20,304.10 \$8,674.06	\$19,000.00 \$7,500.00	(\$1,304.10) (\$1,174.06)	106.9% 115.7%	
10.5.2520.3800.000.0011	COMMERCIAL PACKAGE	\$0.00	\$9,046.00	\$9,000.00	(\$46.00)	100.5%	
10.5.2520.3800.000.0013	WORKERS COMPENSATION	\$0.00	\$3,320.00	\$3,200.00	(\$120.00)	100.5%	
10.5.2520.3800.000.0014	PUBLIC OFFICIALS LIABILITY	\$0.00	\$3,320.00	\$15,000.00	\$15,000.00	0.0%	
10.5.2520.3800.000.0017	CYBER LIABILITY	\$0.00	\$0.00	\$1,900.00	\$1,900.00	0.0%	
10.5.2520.3800.000.2009	ILLINOIS DEPT OF EMPLOYMENT SECURITY	\$0.00	\$2,268.00	\$14,000.00	\$11,732.00	16.2%	
10.5.2520.4100.000.0000	OFFICE SUPPLIES	\$1,723.62	\$6,405.47	\$10,000.00	\$3,594.53	64.1%	
10.5.2520.4100.000.0018	PAPER	\$0.00	\$567.00	\$600.00	\$33.00	94.5%	

Printed: 06/05/2020 3:09:18 PM Report: rptGLAccountOperatingStatement 2020.1.12 Page: 1

### Account Level Operating Statement For the Period 04/01/2020 through 04/30/2020

Fiscal Year: 2019-2020

	04/01/2020 - 04/30/	2020	Buc	lget Budg	Budget Balance	
10.5.2520.4100.000.0024	ENVELOPES	\$0.00	\$1,607.00	\$1,100.00	(\$507.00)	146.1%
10.5.2520.4400.000.0000	PERIODICALS	\$21.49	\$563.89	\$600.00	\$36.11	94.0%
10.5.2520.4900.000.0020	CHECKS	\$0.00	\$652.05	\$1,700.00	\$1,047.95	38.4%
10.5.2520.5500.000.0000	CAPITALIZED EQUIPMENT	\$0.00	\$5,816.64	\$4,500.00	(\$1,316.64)	129.3%
10.5.2520.6400.000.0000	DUES AND FEES	\$0.00	\$2,474.25	\$2,000.00	(\$474.25)	123.7%
	EXPENDITURE	\$251,780.62	\$1,613,273.10	\$1,656,774.00	\$43,500.90	97.4%
Net (Revenue)/Expense		\$254,215.07	\$1,003,770.07	(\$762,501.00)	(\$1,766,271.07)	131.6%

Printed: 06/05/2020 3:09:18 PM Report: rptGLAccountOperatingStatement 2020.1.12 Page: 2

### Account Level Operating Statement For the Period 04/01/2020 through 04/30/2020

Fiscal Year: 2019-2020

04/01/2020 - 04/30/2020

<u>Budget</u>

**Budget Balance** 

**End of Report** 

Printed: 06/05/2020 3:09:18 PM Report: rptGLAccountOperatingStatement 2020.1.12 Page: 3

### Account Level Operating Statement For the Period 05/01/2020 through 05/31/2020

Fiscal Year: 2019-2020

	05/01/2020 - 05/31/202	<u>0</u>	<u>Bu</u>	dget Bu	<b>Budget Balance</b>		
10	EDUCATION						
REVENUE							
LineDesc		MTD	YTD	Budget	BudgetBalance	Percent	
10.4.1940.0000.000.4001	PRORATA - CURRENT YEAR	(\$472,698.02)	(\$484,198.02)	(\$1,678,186.00)	(\$1,193,987.98)	28.9%	
10.4.1940.0000.000.4002	PRORATA - IMMEDIATE PRIOR YEAR	\$0.00	(\$595,327.31)	(\$354,104.00)	\$241,223.31	168.1%	
10.4.1940.0000.000.4003	PRORATA - PRIOR YEARS	\$0.00	\$0.00	(\$386,985.00)	(\$386,985.00)	0.0%	
10.4.1950.0000.000.0000	REFUND OF PRIOR YEARS' EXPENDITURES	\$0.00	(\$2,675.72)	\$0.00	\$2,675.72	0.0%	
	REVENUE	(\$472,698.02)	(\$1,082,201.05)	(\$2,419,275.00)	(\$1,337,073.95)	44.7%	
EXPENDITURE							
LineDesc		MTD	YTD	Budget	BudgetBalance	Percent	
10.5.2520.1000.000.5001	SALARIES - TREASURER	\$11,666.66	\$128,333.26	\$140,000.00	\$11,666.74	91.7%	
10.5.2520.1000.000.5002	SALARIES - OFFICE MANAGER	\$6,000.00	\$66,000.00	\$72,000.00	\$6,000.00	91.7%	
10.5.2520.1000.000.5004	SALARIES - PAYROLL	\$5,250.00	\$57,750.00	\$63,000.00	\$5,250.00	91.7%	
10.5.2520.1000.000.5008	SALARIES - PT RECORDS	\$3,333.34	\$36,483.56	\$40,500.00	\$4,016.44	90.1%	
10.5.2520.1000.000.5011	MANAGEMENT SALARIES - DIR OF FINANCE AND OPERATIONS	\$9,236.64	\$95,248.08	\$110,000.00	\$14,751.92	86.6%	
10.5.2520.1000.000.5012	SALARIES - ACCOUNTANT	\$5,694.14	\$42,420.21	\$60,000.00	\$17,579.79	70.7%	
10.5.2520.1000.000.5013	SALARIES - SR ACCOUNTANT	\$0.00	\$3,171.84	\$0.00	(\$3,171.84)	0.0%	
10.5.2520.1000.000.5015	SALARIES - PT BUSINESS SERVICES	\$0.00	\$11,964.20	\$27,500.00	\$15,535.80	43.5%	
10.5.2520.2120.000.0000	BENEFITS - IMRF	\$3,382.96	\$34,085.16	\$35,500.00	\$1,414.84	96.0%	
10.5.2520.2130.000.0000	FICA	\$3,399.48	\$34,320.29	\$33,500.00	(\$820.29)	102.4%	
10.5.2520.2140.000.0000	MEDICARE	\$795.04	\$8,541.93	\$8,000.00	(\$541.93)	106.8%	
10.5.2520.2210.000.0000	LIFE INSURANCE	\$0.00	\$875.50	\$1,100.00	\$224.50	79.6%	
10.5.2520.2220.000.0000	MEDICAL INSURANCE	\$6,748.64	\$81,717.71	\$93,000.00	\$11,282.29	87.9%	
10.5.2520.2230.000.0000	DENTAL INSURANCE	\$0.00	\$3,612.44	\$7,000.00	\$3,387.56	51.6%	
10.5.2520.2341.000.0000	VISION INSURANCE	\$0.00	\$652.79	\$1,100.00	\$447.21	59.3%	
10.5.2520.3100.000.0000 10.5.2520.3100.000.0019	CPA SERVICES PROGRAMMING & TRAINING	\$3,916.25 \$0.00	\$48,165.00 \$0.00	\$85,500.00 \$4,000.00	\$37,335.00 \$4,000.00	56.3% 0.0%	
10.5.2520.3100.000.0019	PROF. & TECH. SERVICES - IT	\$3,152.50	\$10,682.00	\$9,000.00	(\$1,682.00)	118.7%	
10.5.2520.3110.000.0000	EMPLOYEE ASSISTANCE SERVICES	\$625.00	\$2,500.00	\$2,500.00	\$0.00	100.0%	
10.5.2520.3160.000.0000	ANNUAL I.V. LICENSE	\$0.00	\$126,228.00	\$123,000.00	(\$3,228.00)	102.6%	
10.5.2520.3160.000.0027	SOFTWARE	\$118.00	\$1,986.75	\$10,000.00	\$8,013.25	19.9%	
10.5.2520.3170.000.0000	AUDIT/FINANCIAL SERVICES	\$750.00	\$21,350.00	\$22,000.00	\$650.00	97.0%	
10.5.2520.3180.000.0000	LEGAL SERVICES	\$0.00	\$22,279.63	\$26,000.00	\$3,720.37	85.7%	
10.5.2520.3180.000.0001	DISTRICT 204 - LITIGATION	\$0.00	\$704,742.93	\$500,000.00	(\$204,742.93)	140.9%	
10.5.2520.3190.000.0000	OTHER PROFESSIONAL AND TECHNICAL SERVICES PROPERTY SERVICES	\$0.00	\$1,528.90	\$750.00	(\$778.90)	203.9%	
10.5.2520.3200.000.0000 10.5.2520.3200.000.0002	PROPERTY SERVICES PROPERTY APPRAISAL	\$0.00 \$0.00	\$491.60 \$75.00	\$600.00 \$0.00	\$108.40 (\$75.00)	81.9% 0.0%	
10.5.2520.3200.000.0002	SANITATION SERVICES	\$70.00	\$770.00	\$840.00	\$70.00	91.7%	
10.5.2520.3220.000.0000	CLEANING SERVICES	\$425.00	\$4,675.00	\$5,100.00	\$425.00	91.7%	
10.5.2520.3250.000.0000	RENTALS	\$4,600.00	\$46,666.00	\$54,000.00	\$7,334.00	86.4%	
10.5.2520.3250.000.0003	COPIER & PRINTER LEASE	\$968.00	\$13,019.95	\$14,000.00	\$980.05	93.0%	
10.5.2520.3250.000.0004	ENVELOPE INSERTER LEASE	\$0.00	\$2,004.00	\$2,004.00	\$0.00	100.0%	
10.5.2520.3320.000.0000	TRAVEL	\$0.00	\$145.86	\$1,600.00	\$1,454.14	9.1%	
10.5.2520.3330.000.0000	MEETING EXPENSE	\$0.00	\$600.65	\$1,000.00	\$399.35	60.1%	
10.5.2520.3400.000.0000	TELEPHONE SERVICE	\$567.37	\$6,553.61	\$3,000.00	(\$3,553.61)	218.5%	
10.5.2520.3400.000.0005	POSTAGE	\$0.00	\$709.30	\$500.00	(\$209.30)	141.9%	
10.5.2520.3400.000.0006	DELIVERY SERVICES	\$0.00	\$0.00	\$80.00	\$80.00	0.0%	
10.5.2520.3400.000.0008	INTERNET PRINTING AND BINDING	\$178.35	\$2,100.86	\$9,000.00	\$6,899.14	23.3%	
10.5.2520.3600.000.0000 10.5.2520.3800.000.0011	RETIREE/COBRA BENEFITS	\$0.00 (\$90.07)	\$20,304.10 \$8,583.99	\$19,000.00 \$7,500.00	(\$1,304.10) (\$1,083.99)	106.9% 114.5%	
10.5.2520.3800.000.0011	COMMERCIAL PACKAGE	\$0.00	\$9,046.00	\$9,000.00	(\$46.00)	100.5%	
10.5.2520.3800.000.0014	WORKERS COMPENSATION	\$47.00	\$3,367.00	\$3,200.00	(\$167.00)	105.2%	
10.5.2520.3800.000.0016	PUBLIC OFFICIALS LIABILITY	\$0.00	\$0.00	\$15,000.00	\$15,000.00	0.0%	
10.5.2520.3800.000.0017	CYBER LIABILITY	\$0.00	\$0.00	\$1,900.00	\$1,900.00	0.0%	
10.5.2520.3800.000.2009	ILLINOIS DEPT OF EMPLOYMENT	\$0.00	\$2,268.00	\$14,000.00	\$11,732.00	16.2%	
10.5.2520.4100.000.0000	SECURITY OFFICE SUPPLIES	\$245.90	\$6,651.37	\$10,000.00	\$3,348.63	66.5%	
10.5.2520.4100.000.0018	PAPER	\$0.00	\$567.00	\$600.00	\$33.00	94.5%	

Printed: 06/10/2020 8:33:03 AM Report: rptGLAccountOperatingStatement 2020.1.12 Page: 1

### Account Level Operating Statement For the Period 05/01/2020 through 05/31/2020

Fiscal Year: 2019-2020

	05/01/2020 - 05/31/	2020	<u>Buc</u>	<u>lget</u> <u>Budg</u>	et Balance	
10.5.2520.4100.000.0024	ENVELOPES	\$0.00	\$1,607.00	\$1,100.00	(\$507.00)	146.1%
10.5.2520.4400.000.0000	PERIODICALS	\$0.00	\$563.89	\$600.00	\$36.11	94.0%
10.5.2520.4900.000.0020	CHECKS	\$0.00	\$652.05	\$1,700.00	\$1,047.95	38.4%
10.5.2520.5500.000.0000	CAPITALIZED EQUIPMENT	\$0.00	\$5,816.64	\$4,500.00	(\$1,316.64)	129.3%
10.5.2520.6400.000.0000	DUES AND FEES	\$500.00	\$2,974.25	\$2,000.00	(\$974.25)	148.7%
	EXPENDITURE	\$71,580.20	\$1,684,853.30	\$1,656,774.00	(\$28,079.30)	101.7%
Net (Revenue)/Expense		(\$401,117.82)	\$602,652.25	(\$762,501.00)	(\$1,365,153.25)	79.0%

Printed: 06/10/2020 8:33:03 AM Report: rptGLAccountOperatingStatement 2020.1.12 Page: 2

### Account Level Operating Statement For the Period 05/01/2020 through 05/31/2020

Fiscal Year: 2019-2020

05/01/2020 - 05/31/2020

<u>Budget</u>

**Budget Balance** 

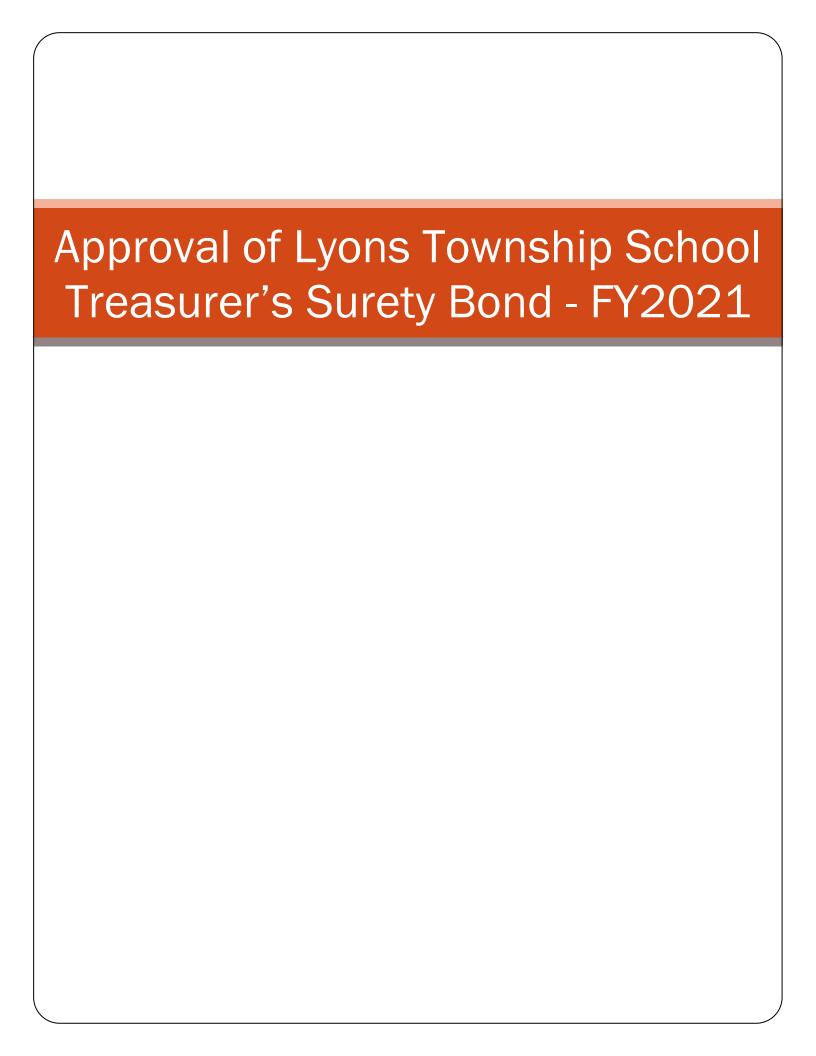
End of Report

Printed: 06/10/2020 8:33:03 AM Report: rptGLAccountOperatingStatement 2020.1.12 Page: 3

# **Review School Districts** Official Records April 2020

### Lyons Township School Treasurer's Office District Operations Report April 2020

District	Beginning FY20 Fund Balance	Beginning FY20 fund balance adjustments	Revenues	Revenues Beg. Balance + Revenues		Ending FY20 Fund Balance	% of Total Ending Fund Balance
995	254,607.96		-43.54	254,564.42	21,767.41	232,797.01	0.08%
222	004 400 40		202 444 24	4.050.000.40	4 0 47 000 07	0.040.50	2.222/
999	884,162.42		366,444.04	1,250,606.46	1,247,392.87	3,213.59	0.00%
101	9,473,738.08		19,435,927.52	28,909,665.60	15,953,187.65	12,956,477.95	4.71%
101	9,473,730.00		19,433,921.32	20,909,003.00	13,933,107.03	12,930,477.93	4.7 1 70
102	9,734,285.90		42,780,647.00	52,514,932.90	33,489,917.79	19,025,015.11	6.92%
	, - ,		, , , , , , , , , , , , , , , , , , , ,	, , , , , , , , , , , , , , , , , , , ,	,,-	, ,	
103	12,399,392.72		34,974,911.24	47,374,303.96	29,518,894.79	17,855,409.17	6.49%
104	12,397,473.91		30,093,895.53	42,491,369.44	25,303,384.80	17,187,984.64	6.25%
405	45.074.007.00		05.055.070.45	11 000 507 51	04 547 000 70	00.040.000.70	7.000/
105	15,974,267.09		25,855,270.45	41,829,537.54	21,517,208.76	20,312,328.78	7.38%
106	12,791,029.55		14,556,042.51	27,347,072.06	11,323,789.51	16,023,282.55	5.82%
100	12,731,023.00		14,000,042.01	21,041,012.00	11,020,700.01	10,020,202.00	3.02 /u
106.5	2,180,203.74		8,507,249.81	10,687,453.55 9,384,544.02		1,302,909.53	0.47%
	, ,			, ,	, ,		
106.7	9,360.47		0.00	9,360.47	9,360.47	0.00	0.00%
107	13,974,230.20		15,974,343.19	29,948,573.39	13,586,723.16	16,361,850.23	5.95%
400	0.050.477.00		0.007.070.40	40,000,040,00	5 050 400 00	7,000,554,00	0.040/
108	6,052,177.93		6,267,870.13	12,320,048.06	5,059,493.98	7,260,554.08	2.64%
109	30,879,643.59		42,928,341.42	73,807,985.01	33,314,850.51	40,493,134.50	14.72%
103	30,073,043.33		72,020,041.42	70,007,300.01	33,314,030.31	70,730,107.00	14.7270
204	41,472,893.85		80,418,598.59	121,891,492.44	62,154,590.52	59,736,901.92	21.71%
	, , , , , , , , , ,				, , ,	, ,	
2045	3,661,488.31		23,630,424.83	27,291,913.14	18,592,502.57	8,699,410.57	3.16%
217	30,337,937.52		37,834,331.64	68,172,269.16	30,498,183.14	37,674,086.02	13.69%
TOTAL	198,552,285.54	0.00	383,624,254.36	586,101,147.60	310,975,791.95	275,125,355.65	100.00%



### **Township Trustees of Schools**

TOWNSHIP 38 NORTH, RANGE 12 EAST www.lyonstto.net

BOARD OF SCHOOL TRUSTEES Michael S. Thiessen, President Michael Dickman, Trustee Nicholas A. Kantas, Trustee 22 Calendar Ave. STE D LaGrange, IL 60525 Phone 708-352-4480 Fax 708-352-4417

**DATE:** June 18, 2020

**TO:** Board of School Trustees

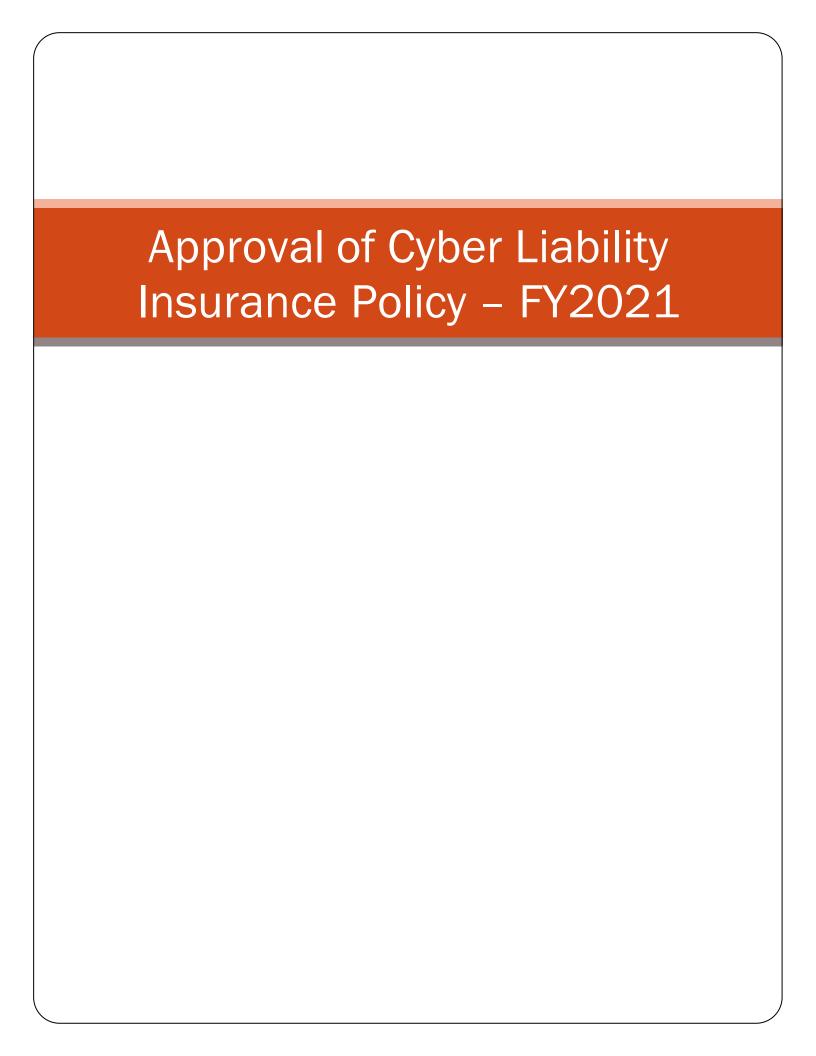
FROM: Kenneth T. Getty, MBA, CSBO

SUBJECT: Lyons Township School Treasurer's Surety Bond - FY2021

The Treasurer's surety bond is up for annual renewal. This bond, required by law, protects the Treasurer's office in the event of financial wrongdoing or dishonesty on the part of the Treasurer. The annual premium is \$15,000. There is no cost increase over the current year.

### Recommended Motion:

"I move to approve the renewal of the Treasurer's bond for fiscal year 2021".



### **Township Trustees of Schools**

TOWNSHIP 38 NORTH, RANGE 12 EAST www.lyonstto.net

BOARD OF SCHOOL TRUSTEES Michael S. Thiessen, President Michael Dickman, Trustee Nicholas A. Kantas, Trustee 22 Calendar Ave. STE D LaGrange, IL 60525 Phone 708-352-4480 Fax 708-352-4417

**DATE:** June 18, 2020

**TO:** Board of School Trustees

FROM: Kenneth T. Getty, MBA, CSBO

**SUBJECT:** Cyber Liability Insurance Policy - FY2021

Cyber liability coverage protects the LTTO and its Member Districts if there is an unauthorized release of private/confidential information; copyright/trademark violation allegations and computer security compromises. The coverage provides defense costs in the event of state or Federal regulatory proceeding in the event of privacy law violations and expert resources and monetary reimbursement for the expenses related handling of these types of incidents.

The premium for the policy for FY2021 is \$1,403.00. There is a \$472.00 premium decrease from the current fiscal year (FY2020: \$1,875.00).

### Recommended Motion:

"I move to approve the renewal of the cyber liability insurance policy for fiscal year 2021".

# Review/Approval of Payables List

- June 22, 2020- \$ 57,241.61
- ➤ Total Amount \$ 57,241.61

### LYONS TOWNSHIP TRUSTEE OF SCHOOLS VOUCHER

Voucher No: 1101 Voucher Date: 06/22/2020 Prepared By: Brigid Murphy

Printed: 06/19/2020 02:20:09 PM

LYONS TOWNSHIP TRUSTEE OF SCHOOLS is hereby authorized to draw warrants against LYONS TOWNSHIP TRUSTEE OF SCHOOLS funds for the sum of \$57,241.61 on account of obligations incurred for value received in services and for materials as shown below for period July 1, 2019 to June 30, 2020 (period cannot overlap fiscal year end.)

I certify that this claim is just and correct, and the services and/or materials herein represented have been received during the period listed above. All items are properly coded and not in excess of the budget.



Michael Dickman Trustee

Nicholas A. Kantas

Trustee

LYONS TOWNSHIP TRUSTEE OF SCHOOLS

Fund		Amount
10	EDUCATION	\$57,241.61

\$57,241.61

**Created By:** 1715.kgetty **Posted By:** 1715.kgetty **Date:** 06/19/2020 09:40:24 Page: 1

Voucher Detail Listing					Voucher Batch N	umber: 1101	06/22/2020
Fiscal Year: 2019-2020							
Vendor Remit Name Description	Vendor #	QTY	PO No.	Invoice Invoice Date	Account		Amount
ACCURATE OFFICE SUPPLY CO.	1000018						
Check Group:							
OFFICE SUPPLIES			1 0	225830 6/19/2020	10.5.2520.4100.000.0000 OFFICE SUPPLIES		\$2,020.23
				(	Check #: 0		
						PO/InvoiceTotal:	\$2,020.23
						Vendor Total:	\$2,020.23
ADT SECURITY SERVICES Check Group:	1000021						<b>*</b> -,**
06/03/20 - 07/02/20			1 0	767829825 6/22/2020	10.5.2520.3200.000.0000 PROPERTY SERVICES		\$49.16
				(	Check #: 0		
						PO/InvoiceTotal:	\$49.16
						Vendor Total:	\$49.16
BLUE CROSS AND BLUE SHIELD OF IL							
Check Group:							
M-June 2020			1 0	Acct#245480-Jun e 202			\$6,206.29
				6/22/2020	HEALTH INSURANCE PAYABLE	-ER	
D-June 2020			1 0	Acct#245480-Jun e 202	10.5.2520.2230.000.0000		\$381.32
B. 1				6/22/2020	DENTAL INSURANCE		
D-June 2020			1 0	Acct#245480-Jun e 202	10.5.2520.3800.000.0011		\$35.50
				6/22/2020	RETIREE/COBRA BENEFITS		
M-July 2020			1 0	Acct245480-July 2020	10.2.0481.0000.000.9944		\$6,206.29
				6/22/2020	HEALTH INSURANCE PAYABLE	-ER	
D-July 2020			1 0	Acct245480-July 2020	10.5.2520.2230.000.0000		\$381.32
				6/22/2020	DENTAL INSURANCE		
D-July 2020			1 0	Acct245480-July 2020	10.5.2520.3800.000.0011		\$35.50
Printed: 06/19/2020 2:20:12 PM Reno	ort: rot Δ P\/ ouche			6/22/2020	RETIREE/COBRA BENEFITS		Page:

Voucher Detail Listing					Voucher Batch N	lumber: 1101	06/22/2020
Fiscal Year: 2019-2020							
Vendor Remit Name Description	Vendor #	QTY	PO No.	Invoice Invoice Date	Account		Amount
					Check #: 0	_	
						PO/InvoiceTotal:	\$13,246.22
						Vendor Total:	\$13,246.22
COMCAST Check Group:	1000050						
06/16/20-07/15/20			1 0	87712018801611 24	10.5.2520.3400.000.0008		\$178.35
				6/22/2020	INTERNET		
					Check #: 0		
						PO/InvoiceTotal:	\$178.35
						Vendor Total:	\$178.35
Companion Life Insurance Company							
Check Group:							
V-June 2020			1 0	124481 6/22/2020	10.5.2520.2341.000.0000 VISION INSURANCE		\$62.02
V-June 2020			1 0	124481	10.5.2520.3800.000.0011		\$7.57
				6/22/2020	RETIREE/COBRA BENEFITS		
L-June 2020			1 0	124481 6/22/2020	10.5.2520.2210.000.0000 LIFE INSURANCE		\$90.10
L-June 2020			1 0	124481 6/22/2020	10.5.2520.3800.000.0011 RETIREE/COBRA BENEFITS		\$70.89
V-July 2020			1 0	138898 6/22/2020	10.5.2520.2341.000.0000 VISION INSURANCE		\$62.02
V-July 2020			1 0	138898 6/22/2020	10.5.2520.3800.000.0011 RETIREE/COBRA BENEFITS		\$7.57
L-July 2020			1 0	138898 6/22/2020	10.5.2520.2210.000.0000 LIFE INSURANCE		\$90.10
L-July 2020			1 0	138898 6/22/2020	10.5.2520.3800.000.0011 RETIREE/COBRA BENEFITS		\$70.89
					Check #: 0		
				·	Ondok II. U		

Voucher Detail Listing					Voucher Batch N	lumber: 1101	06/22/2020
Fiscal Year: 2019-2020							
Vendor Remit Name Description	Vendor#	QTY	PO No.	Invoice Invoice Date	Account		Amount
						PO/InvoiceTotal:	\$461.16
						Vendor Total:	\$461.16
De Lage Landen Financial Services, Inc.							
Check Group:							
05/15/2020-06/14/2020			1 0	68148001 6/22/2020	10.5.2520.3250.000.0003 COPIER & PRINTER LEASE		\$968.00
					Check #: 0		
						PO/InvoiceTotal:	\$968.00
						Vendor Total:	\$968.00
DEL GALDO LAW GROUP, LLC							
Check Group:							
April 2020			1 0	24400 6/22/2020	10.5.2520.3180.000.0000 LEGAL SERVICES		\$601.25
May 2020			1 0	24536 6/22/2020	10.5.2520.3180.000.0000 LEGAL SERVICES		\$2,728.75
					Check #: 0		
						PO/InvoiceTotal:	\$3,330.00
						Vendor Total:	\$3,330.00
FIRST COMMUNICATIONS							
Check Group:							
June 2020			1 0	119766533 6/22/2020	10.5.2520.3400.000.0000 TELEPHONE SERVICE		\$421.67
					Check #: 0		
						PO/InvoiceTotal:	\$421.67
						Vendor Total:	\$421.67
FIRST NATIONAL BANK OF LAGRANGE	1000078						ψ·Ξ·.οι
Check Group:							
MEETING EXPENSE			1 0	04/16/20-05/15/2 6/22/2020	20 10.5.2520.3330.000.0000 MEETING EXPENSE		\$100.00

Voucher Detail Listing						Voucher Batch N	umber: 1101	06/22/2020
Fiscal Year: 2019-2020								
Vendor Remit Name Description	Vendor #	QTY		PO No.	Invoice Invoice Date	Account		Amount
OFFICE SUPPLIES			1	0	04/16/20-05/15/20 6/22/2020	10.5.2520.4100.000.0000 OFFICE SUPPLIES		\$65.60
COMPUTER MONITORS/DOCKING STATI	IONS		1	0	04/16/20-05/15/20 6/22/2020	10.5.2520.4100.000.0000 OFFICE SUPPLIES		\$2,385.62
MEETING EXPENSE			1	0	05/16/20-6/15/20 6/22/2020	10.5.2520.3330.000.0000 MEETING EXPENSE		\$121.92
STANDING DESK/HEADSETS/LAPTOP BA	ATTERY		1	0	05/16/20-6/15/20 6/22/2020	10.5.2520.4100.000.0000 OFFICE SUPPLIES		\$3,008.55
ADOBE PRO LICENSE			1	0	05/16/20-6/15/20 6/22/2020	10.5.2520.3160.000.0027 SOFTWARE		\$178.88
					C	Check #: 0		
							PO/InvoiceTotal:	\$5,860.57
							Vendor Total:	\$5,860.57
HINCKLEY SPRINGS Check Group:	1000092							
May 2020			1	0	14650680053020 6/22/2020	10.5.2520.4100.000.0000 OFFICE SUPPLIES		\$16.00
					C	Check #: 0		
							PO/InvoiceTotal:	\$16.00
							Vendor Total:	\$16.00
KELLY BRADSHAW	1000114							
Check Group: 05/01/2020-05/31/2020			1	0	100	10.5.2520.3100.000.0000		\$4,485.00
03/01/2020-03/31/2020			•	O	6/22/2020	CPA SERVICES		ψ+,+03.00
06/01/2020 - 06/18/2020			1	0	101	10.5.2520.3100.000.0000		\$2,242.50
					6/22/2020	CPA SERVICES		
					C	Check #: 0	_	
							PO/InvoiceTotal:	\$6,727.50
							Vendor Total:	\$6,727.50

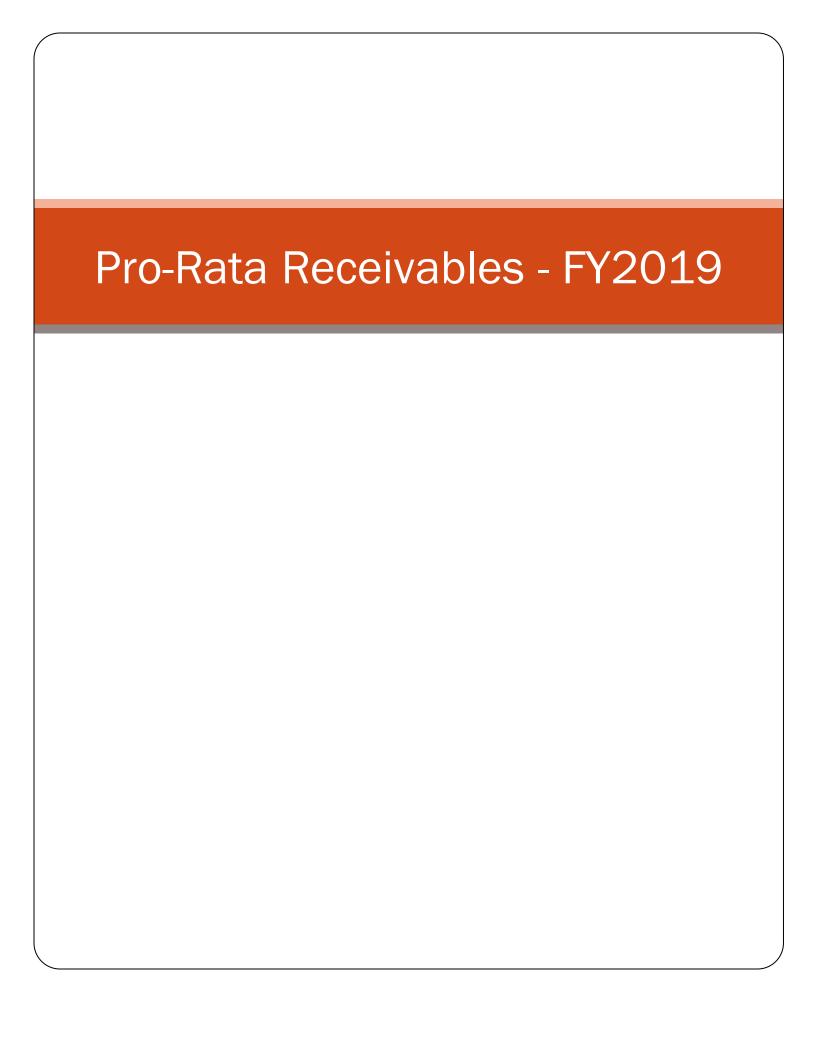
Voucher Detail Listing						Voucher Batch N	lumber: 1101	06/22/2020
Fiscal Year: 2019-2020								
Vendor Remit Name Description	Vendor#	QTY		PO No.	Invoice Invoice Date	Account		Amount
Check Group:								
FY21 Public Official Bond			1	0	Bond#404228444 6/22/2020	10.5.2520.3800.000.0016 PUBLIC OFFICIALS LIABILITY		\$15,000.00
					(	Check #: 0		
							PO/InvoiceTotal:	\$15,000.00
							Vendor Total:	\$15,000.00
ProxIT, Inc.								
Check Group:								
VOIP Telephone Services			1	0	21278 6/22/2020	10.5.2520.3400.000.0000 TELEPHONE SERVICE		\$169.00
Microsoft Licenses			1	0	21278 6/22/2020	10.5.2520.3160.000.0027 SOFTWARE		\$96.75
IT Support - June 2020			1	0	21278 6/22/2020	10.5.2520.3100.000.0023 PROF. & TECH. SERVICES - IT		\$884.00
					(	Check #: 0		
							PO/InvoiceTotal:	\$1,149.75
							Vendor Total:	\$1,149.75
RRP HOLDINGS, LLC								
Check Group:								
July 2020 Rent			1	0	July 2020 6/22/2020	10.5.2520.3250.000.0000 RENTALS		\$4,600.00
July 2020 Garbage			1	0	July 2020 6/22/2020	10.5.2520.3210.000.0000 SANITATION SERVICES		\$70.00
Parking FY2021			8	0	July 2020 6/22/2020	10.5.2520.3250.000.0000 RENTALS		\$1,920.00
					(	Check #: 0		
							PO/InvoiceTotal:	\$6,590.00
							Vendor Total:	\$6,590.00
Vision 96, LLC								¥ - /
Check Group:								

Voucher Detail Listing						Voucher Batch N	lumber: 1101	06/22/2020
Fiscal Year: 2019-2020								
Vendor Remit Name Description	Vendor #	QTY		PO No.	Invoice Invoice Date	Account		Amount
Microsoft-May 2020			1	0	3950	10.5.2520.3160.000.0027		\$112.00
					6/22/2020	SOFTWARE		
VOIP-May 2020			1	0	3950	10.5.2520.3400.000.0000		\$134.00
					6/22/2020	TELEPHONE SERVICE		
IT Services-May 2020			1	0	3950	10.5.2520.3100.000.0023		\$552.00
					6/22/2020	PROF. & TECH. SERVICES - IT		
						Check #: 0	_	
							PO/InvoiceTotal:	\$798.00
							Vendor Total:	\$798.00
WIPE N' KLEEN								
Check Group:								
June 2020			1	0	248161	10.5.2520.3220.000.0000		\$425.00
					6/22/2020	CLEANING SERVICES		
						Check #: 0	_	
							PO/InvoiceTotal:	\$425.00
							Vendor Total:	\$425.00
							Grand Total:	\$57,241.61

End of Report

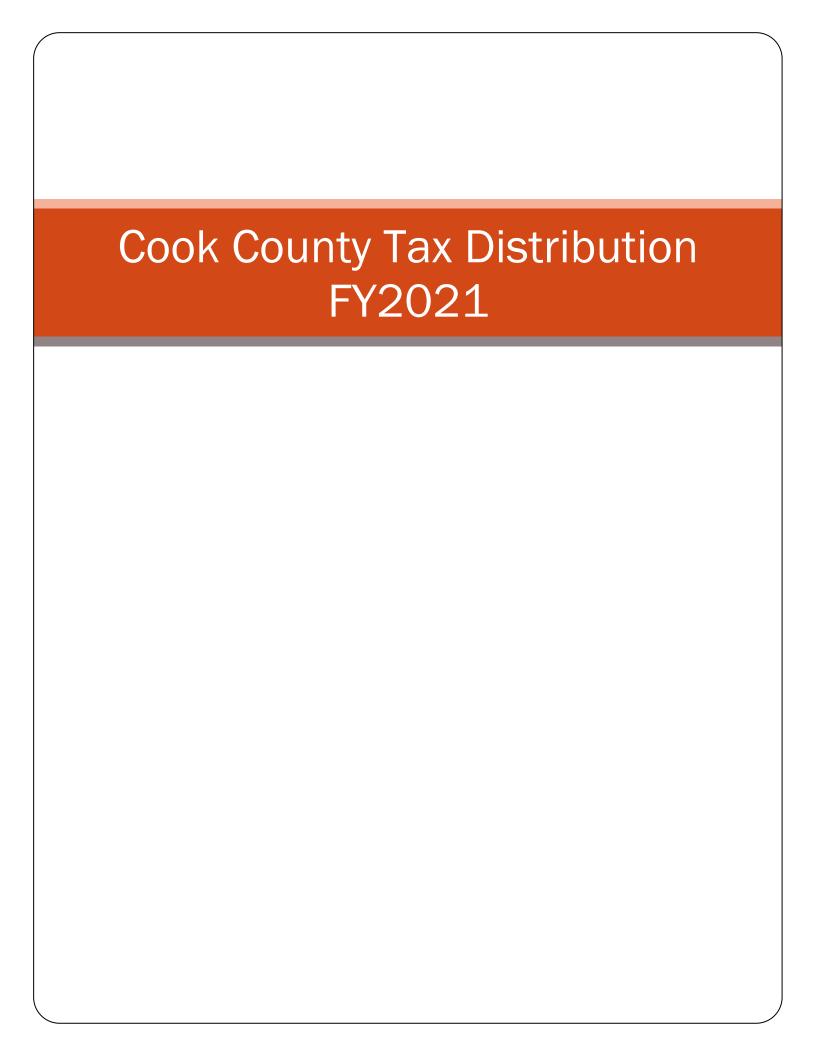
 Printed:
 06/19/2020
 2:20:12 PM
 Report:
 rptAPVoucherDetail
 2020.1.12
 Page:
 6

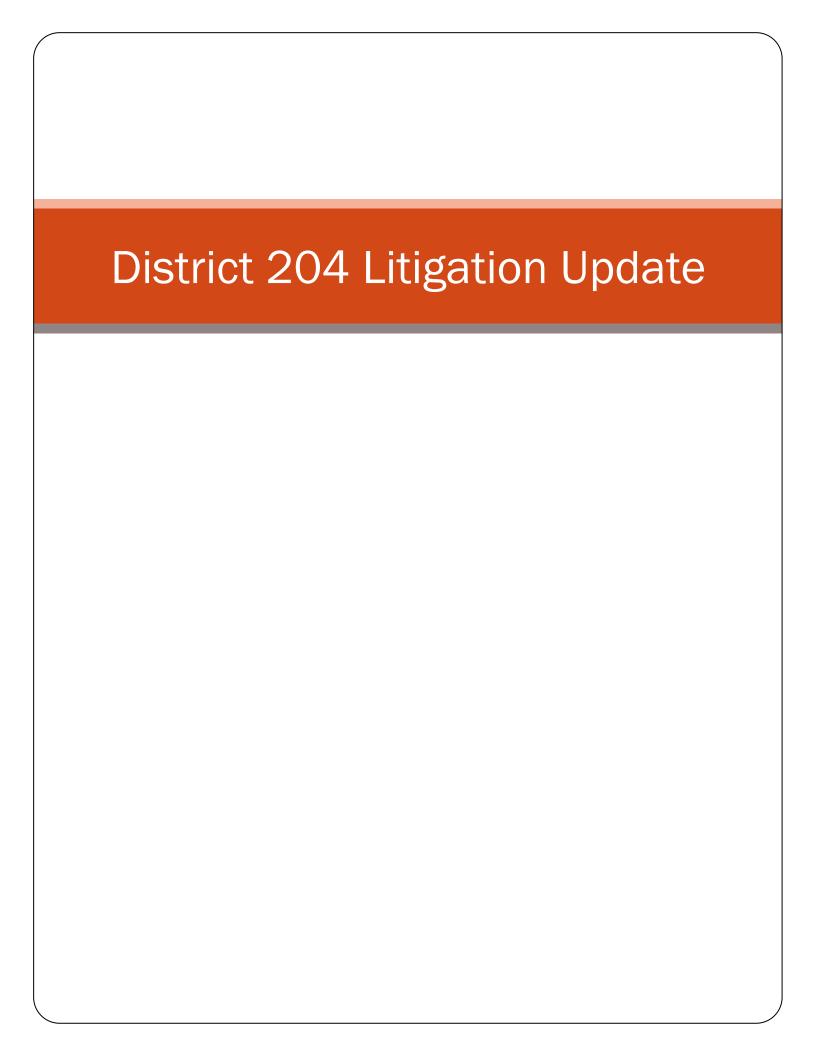
# Resolution 2020-04: Resolution Designating **Temporary PTO Flex Time**



Pro Rata Receivables - FY2019									
DIST	In	terest Earned		BILLED	PAID	DATE	RECEIVED		Balance Due
995	\$	4,781.32	\$	815.07	X	5/9/2019	815.07	\$	0.00
999	\$	10,281.48	\$	30,750.48	X	5/9/2019	30,750.48	\$	0.00
101	\$	259,375.28	\$	76,509.97	X	6/3/2020	76,509.97	\$	0.00
102	\$	315,981.59	\$	175,512.66	X	5/20/2020	175,512.66	\$	0.00
103	\$	302,012.85	\$	149,853.86	X	5/26/2020	149,853.86	\$	0.00
104	\$	292,747.28	\$	131,951.23	X	5/11/2020	131,951.23	\$	0.00
105	\$	400,260.47	\$	105,284.37	X	5/13/2020	105,284.37	\$	0.00
106	\$	294,488.38	\$	57,507.99				\$	57,507.99
1065	\$	7,272.47	\$	45,890.88	X	5/22/2020	45,890.88	\$	0.00
1067	\$	98.59	\$	0.40	X	5/22/2020	0.40	\$	0.00
107	\$	335,668.83	\$	62,777.94				\$	62,777.94
108	\$	136,288.09	\$	27,950.95	X	5/14/2020	27,950.95	\$	0.00
109	\$	624,640.19	\$	161,620.59	X	5/19/2020	161,620.59	\$	0.00
204	\$	1,066,551.37	\$	324,941.14				\$	324,941.14
2045	\$	153,692.62	\$	99,774.91				\$	99,774.91
217	\$	660,859.24	\$	174,631.11				\$	174,631.11
Total				1,625,773.56			906,140.46		719,633.12

District 204 - Balance Due Prior Years (FY2000 - FY2018)										
Prior Years	Interest Earned	Billed	Paid	Outstanding						
FY18 Due	\$ 703,167.16	\$ 321,265.01	\$ 201,501.04	\$ 119,763.97						
FY17 Due	\$ 570,510.55	\$ 354,103.75	\$ 218,150.11	\$ 135,953.64						
FY16 Due	\$ 542,596.93	\$ 322,352.21	\$ 208,061.00	\$ 114,291.21						
FY15 Due	\$ 713,546.75	\$ 395,094.69	\$ 236,482.00	\$ 158,612.69						
FY14 Due	\$ 289,410.96	\$ 252,053.43	\$ 242,321.00	\$ 9,732.43						
FY13 Due	\$ 490,722.55	\$ 253,899.62	\$ 149,551.00	\$ 104,348.62						
FY12 Due	\$ 745,253.00	\$ 253,929.98	\$ -	\$ 253,929.98						
FY11 Due	\$ 831,824.00	\$ 216,348.13	\$ -	\$ 216,348.13						
FY10 Due	\$ 765,437.00	\$ 215,973.48	\$ -	\$ 215,973.48						
FY09 Due	\$ 1,055,866.00	\$ 289,560.14	\$ -	\$ 289,560.14						
FY08 Due	\$ 1,423,223.55	\$ 245,176.53	\$ -	\$ 245,176.53						
FY07 Due	\$ 2,364,773.32	\$ 190,327.88	\$ -	\$ 190,327.88						
FY06 Due	\$ 1,447,139.00	\$ 200,679.65	\$ -	\$ 200,679.65						
FY05 Due	\$ 1,446,115.55	\$ 180,684.00	\$ -	\$ 180,684.00						
FY04 Due	\$ 1,601,109.00	\$ 179,345.00	\$ -	\$ 179,345.00						
FY03 Due	\$ 1,243,050.00	\$ 171,264.87	\$ -	\$ 171,264.87						
FY02 Due	\$ 2,017,663.00	\$ 186,502.00	\$ 17,948.00	\$ 168,554.00						
FY01 Due	\$ 1,882,704.00	\$ 178,897.00	\$ 40,498.00	\$ 138,399.00						
FY00 Due	\$ 1,602,157.00	\$ 173,031.75	\$ 98,815.75	\$ 74,216.00						
	\$ 21,736,269.32	\$ 4,580,489.12	\$ 1,413,327.90	\$ 3,167,161.22						





## **Closed Session**

Motion to suspend the Special Board Meeting for the purpose of entering Closed Session.

- *Illinois Open Meetings Act*, (5 *ILCS 120/2* (c)(11), "Litigation, when an action against, affecting or on behalf of the particular public body has been filed and is pending before a court or administrative tribunal, or when the public body finds that an action is probable or imminent, in which case the basis for the finding shall be recorded and entered into the minutes of the closed meeting."
- *Illinois Open Meetings Act, (5 ILCS 120/2 (c)(1),* "Discussion on the appointment, employment, compensation, discipline, performance or dismissal specific employees of public body."

# Motion to reconvene the Special Meeting of the Board of Trustees

Time: \_\_\_\_\_

