
#### BEXAR COUNTY EMERGENCY SERVICES DISTRICT NO. 4

#### ANNUAL FINANCIAL REPORT

FISCAL YEAR ENDED SEPTEMBER 30, 2022





#### BEXAR COUNTY EMERGENCY SERVICES DISTRICT NO. 4 ANNUAL FINANCIAL REPORT FISCAL YEAR ENDED SEPTEMBER 30, 2022

#### DISTRICT OFFICIALS

PRESIDENT JOHN JACK HUBER

VICE PRESIDENT ARTHUR RASMUSSEN

TREASURER STEPHEN G. SURRATT


ASSISTANT TREASURER RON HAYGOOD

SECRETARY KEN LOPEZ-MADDOX

ACCOUNTANT JOHN J SCHAFER, CPA

ATTORNEY BURNS, ANDERSON, JURY & BRENNER, LLP


AUDITOR MARGARET NIXON, CPA



#### BEXAR COUNTY EMERGENCY SERVICES DISTRICT NO. 4 ANNUAL FINANCIAL REPORT FOR THE YEAR ENDED SEPTEMBER 30, 2022

#### TABLE OF CONTENTS

PA	<b>AGE</b>
TITLE PAGE DISTRICT OFFICIALS TABLE OF CONTENTS	i ii iii
FINANCIAL SECTION	
INDEPENDENT AUDITOR'S REPORT	. 1
MANAGEMENT'S DISCUSSION AND ANALYSIS	. 3
BASIC FINANCIAL STATEMENTS	. 9
STATEMENT OF NET POSITION	10
STATEMENT OF ACTIVITIES	. 11
BALANCE SHEET - GOVERNMENTAL FUNDS	12
RECONCILIATION OF THE BALANCE SHEET TO THE STATEMENT OF NET POSITION	13
STATEMENT OF REVENUES, EXPENDITURES AND CHANGES IN FUND BALANCES GOVERNMENTAL FUNDS	. 14
RECONCILIATION OF THE STATEMENT OF REVENUES, EXPENDITURES AND CHANGES IN FUND BALANCE OF GOVERNMENT FUNDS TO THE STATEMENT OF ACTIVITIES	. 15
NOTES TO BASIC FINANCIAL STATEMENTS	. 16
REQUIRED SUPPLEMENTARY INFORMATION	26
SCHEDULE OF REVENUES, EXPENDITURES AND CHANGES IN FUND BALANCES – BUDGET AND ACTUAL - GENERAL FUND	27
NOTES TO SCHEDULE OF REVENUES, EXPENDITURES AND CHANGES IN FUND BALANCE – BUDGET AND ACTUAL	. 28
OTHER SUPPLEMENTARY INFORMATION	29
COMPARATIVE BALANCE SHEETS – GENERAL FUND	30
COMPARATIVE STATEMENTS OF REVENUES, EXPENDITURES AND CHANGES IN FUND BALANCE – GENERAL FUND	. 31





#### INDEPENDENT AUDITOR'S REPORT

District Commissioners Bexar County Emergency Services District No. 4

Report on the Financial Statements

#### **Opinions**

We have audited the accompanying financial statements of the governmental activities and the major fund of the Bexar County Emergency Services District No. 4, as of and for the year ended September 30, 2022, and the related notes to the financial statements, which collectively comprise the District's basic financial statements as listed in the table of contents.

In our opinion, the financial statements referred to above present fairly, in all material respects, the respective financial position of the governmental activities and each major fund of Bexar County Emergency Services District No. 4, as of September 30, 2022, and the respective changes in financial position thereof for the year then ended in accordance with accounting principles generally accepted in the United States of America.

#### **Basis of Opinions**

We conducted our audit in accordance with auditing standards generally accepted in the United States of America. Our responsibilities under those standards are further described in the Auditors Responsibilities for the Audit of the Financial Statements section of our report. We are required to be independent of Bexar County Emergency Services District No. 4, and to meet our other ethical responsibilities, in accordance with the relevant ethical requirements relating to our audit. We believe that the audit evidence we have obtained is sufficient and appropriate to provide a basis for our audit opinions.

#### Responsibilities of Management for the Financial Statements

Management is responsible for the preparation and fair presentation of these financial statements in accordance with accounting principles generally accepted in the United States of America, and for the design, implementation, and maintenance of internal control relevant to the preparation and fair presentation of financial statements that are free from material misstatement, whether due to fraud or error.

In preparing the financial statements, management is required to evaluate weather these are conditions or events, considered in the aggregate, that raise substantial doubt about Bexar County Emergency Services District No. 4's ability to continue as a going concern for twelve months beyond the financial statement date, including any currently known information that may raise substantial doubt shortly thereafter.

#### Auditor's Responsibilities for the Audit of the Financial Statements

Our objectives are to obtain reasonable assurance about whether the financial statements as a whole are free from material misstatement, whether due to fraud or error, and to issue an auditor's report that includes our opinion. Reasonable assurance is a high level of assurance but is not absolute assurance and therefore is not a guarantee that an audit conducted in accordance with generally accepted auditing standards will always detect a material misstatement when it exists. The risk of not detecting a material misstatement resulting from fraud is higher than for one resulting from error, as fraud may involve collusion, forgery, intentional omissions,

misrepresentations, or the override of internal control. Misstatements are considered material if there is a substantial likelihood that, individually or in the aggregate, they would influence the judgment made by a reasonable user based on the financial statements.

In performing an audit in accordance with generally accepted auditing standards, we:

- Exercise professional judgment and maintain professional skepticism throughout the audit.
- Identify and assess the risks of material misstatement of the financial statements, whether due to fraud or error, and design and perform audit procedures responsive to those risk. Such procedures include examining, on a test basis, evidence regarding the amounts and disclosures in the financial statements.
- Obtain an understanding of internal control relevant to the audit in order to design audit procedures that are appropriate in the circumstances, but not for the purpose of expressing an opinion on the effectiveness of Bexar County Emergency Services District No. 4's internal control. Accordingly, no such opinion is expressed.
- Evaluate the appropriateness of accounting policies used and the reasonableness of significant accounting estimates made by management, as well as evaluate the overall presentation of the financial statements.
- Conclude whether, in our judgment, there are conditions or events, considered in the aggregate, that raise substantial doubt about the District's ability to continue as a going concern for a reasonable period of time.

We are required to communicate with those charged with governance regarding, among other matters, the planned scope and timing of the audit, significant audit findings, and certain internal control-related matters that we identified during the audit.

#### Required Supplementary Information

Accounting principles generally accepted in the United States of America require that management's discussion and analysis, budgetary comparison information, schedule of changes in the net pension liability and related ratios, be presented to supplement the basic financial statements. Such, information is the responsibility of management and, although not a part of the basic financial statements, is required by the Governmental Accounting Standards Board, who considers it to be an essential part of financial reporting for placing the basic financial statements in an appropriate operational, economic, or historical context. We have applied certain limited procedures to the required supplementary information in accordance with the auditing standards generally accepted in the United States of America, which consisted of inquiries of management about the methods of preparing the information and comparing the information for consistency with management's responses to our inquiries, the basic financial statements, and our knowledge we obtained during our audit of the basic financial statements. We do not express any` opinion or provide and assurance on the information because the limited procedures do not provide us with sufficient evidence to express an opinion or provide any assurance.

Margaret Nixon, CPA

San Antonio, Texas

May 25, 2023

#### MANAGEMENT'S DISCUSSION AND ANALYSIS

This section of Bexar County Emergency Services District No. 4's annual financial report presents our discussion and analysis of the District's financial performance during the fiscal year ended September 30, 2022. Read it in conjunction with the District's financial statements, which follow this section.

#### FINANCIAL HIGHLIGHTS

- The District's total net position was \$10,959,762 at September 30, 2022.
- During the year, the District's expenses were \$2,427,521 less than the \$5,347,722 generated in taxes and other revenues for governmental activities.
- The total cost of the District's programs increased by \$1,386,615 from last year, with one program added this year.
- The general fund reported a fund balance this year of \$5,449,179.
- The District did not issue bonds during fiscal year ending September 30, 2022

#### OVERVIEW OF THE FINANCIAL STATEMENTS.

This annual report consists of three parts—management's discussion and analysis (this section), the basic financial statements, and required supplementary information. The basic financial statements include two kinds of statements that present different views of the District:

- The first two statements are *government-wide financial statements* that provide both *long-term* and *short-term* information about the District's overall financial status.
- The remaining statements are *fund financial statements* that focus on *individual parts* of the government, reporting the District's operations in more detail than the government-wide statements.
- *The governmental funds* statements tell how *general government* services were financed in the *short term* as well as what remains for future spending.

The financial statements also include notes that explain some of the information in the financial statements and provide more detailed data. The statements are followed by a section of *required supplementary information* that further explains and supports the information in the financial statements. Figure A-1 shows how the required parts of this annual report are arranged and related to one another.

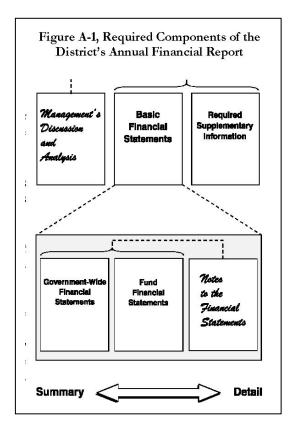


Figure A-2 summarizes the major features of the District's financial statements, including the portion of the District government they cover and the types of information they contain. The remainder of this overview section of management's discussion and analysis explains the structure and contents of each of the statements.

Figure A-2. M	Figure A-2. Major Features of the District's Government-wide and Fund Financial Statements								
		Fund Statement							
Type of Statements	Government-wide	Governmental Funds							
Scope	Entire District's government (except fiduciary funds).	The activities of the District that are not proprietary or fiduciary.							
Required financial	• Statement of Net Position.	• Balance Sheet.							
statements	Statement of activities.	• Statement of revenues, expenditures, and changes in fund balances.							
Accounting basis and measurement focus	Accrual accounting and economic resources focus.	Modified accrual accounting and current financial resources focus.							
Type of asset/liability	All assets and liabilities, both	Only assets expected to be used-up and liabilities							
information	financial and capital, short-term and long-term.	that become due during the year or soon thereafter, no capital assets included.							
Type of inflow/outflow information	All revenues and expenses during year, regardless of when cash is received or paid.	Revenues for which cash is received during or soon after the end of the year; expenditures when goods or services have been received and payment is due during the year or soon thereafter.							

#### **Government-Wide Statements**

The government-wide statements report information about the District as a whole using accounting methods similar to those used by private-sector companies. The statement of net position includes all of the government's assets, deferred outflows of resources, deferred inflows of resources, and liabilities as applicable. All of the current year's revenues and expenses are accounted for in the statement of activities regardless of when cash is received or paid.

The two government-wide statements report the District's net position and how they have changed. Net position—the difference between the District's assets, deferred outflows of resources, deferred inflows of resources and liabilities—is one way to measure the District's financial health or position.

- Over time, increases or decreases in the District's net position are an indicator of whether its financial health is improving or deteriorating, respectively.
- To assess the overall health of the District, one needs to consider additional nonfinancial factors such as changes in the District's tax base.

The government-wide financial statements of the District include the *Governmental activities*. Most of the District's basic services are included here, such as Emergency Services and general administration. Property and Sales taxes finance most of these activities.

#### **Fund Financial Statements**

The District has the following kinds of funds:

• Governmental funds—All of the District's basic services are included in governmental funds, which focus on (1) how cash and other financial assets that can readily be converted to cash flow in and out and (2) the balances left at year-end that are available for spending. Consequently, the governmental fund statements provide a detailed short-term view that helps you determine whether there are more or fewer financial resources that can be spent in the near future to finance the District's programs. Because this information does not encompass the additional long-term focus of the government-wide statements, we provide additional information at the bottom of the governmental funds statement, or on the subsequent page, that explain the relationship (or differences) between them.

#### FINANCIAL ANALYSIS OF THE DISTRICT AS A WHOLE

**Net position.** The District's combined net position was \$10,959,762 at September 30, 2022. (See Table A-1). The \$5,353,080 of unrestricted net position represents resources available to fund next year programs.

**Table A-1**Bexar County Emergency Services District No. 4 Net Position (Amounts in thousands)

			Total
	Govern	Percentage	
	Acti	Change	
	2022	2021	2022 - 2021
Assets			
Current Assets			
Cash and Cash Equivalents	\$ 5,274.2	\$ 6,024.9	-12.5%
Property Taxes Receivable	51.9	47.9	8.4%
Sales Taxes Receivable	504.4	456.40	10.5%
Prepaid Accounts	120.1	121.8	-1.4%
Noncurrent Assets			100.0%
Land	713.9	713.9	0.0%
Construction in Progress	5,973.8	3,949.0	51.3%
Property and Equipment (net of accumulated depreci	1,487.8	1,444.6	3.0%
TOTAL ASSETS	14,126.1	12,758.5	10.7%
Liabilities			
Current Liabilities			
Accounts Payable	450.8	95.2	373.5%
Payroll Liabilities	2.6	5.0	-48.0%
Accrued Interest Payable	24.0	26.3	-8.7%
Note Payable on Fire Station- Current	419.5	410.7	2.1%
Noncurrent Liabilities			
Note Payable on Fire Station- Long Term	2,269.5	3,689.0	-38.5%
TOTAL LIABILITIES	3,166.4	4,226.2	-25.1%
Net Position			
Net Investment in Capital Assets	5,486.6	6,107.5	-10.2%
Restricted to LSVFD	120.1	121.8	-1.4%
Unrestricted	5,353.0	2,303.0	132.4%
TOTAL NET POSITION	10,959.7	8,532.3	28.4%
TOTAL LIABILITIES AND NET POSITION	\$ 14,126.1	\$ 12,758.5	10.7%

**Changes in Net Position**. The District's total revenues were \$5,347,722. The District revenues come from property taxes, sales taxes, charges for services, and interest income. There was no state aid or grants during the fiscal year. The total cost of all programs and services was \$2,920,201.

#### **Governmental Activities**

Assessed values increased and the property tax rate decreased from \$0.054795 to \$0.0530 per \$100; however, property tax revenues resulted in an increase of \$218,787. Sales tax revenues also increased.

Table A-2
Changes in District's Net Position
(Amounts in thousands)

(.2.10.1111)		,		Total	
		Govern	ntal	Percentage	
		Activ	ities	3	Change
	2022 2021				2022 - 2021
General Revenues					
Property Taxes	\$	2,011.3	\$	1,792.5	12.2%
Sales Taxes		2,959.6		2,414.6	22.6%
Interest Income		13.9		7.7	80.5%
Program Revenues					
Charges for Services		362.9			
Total Revenues		5,347.7		4,214.8	26.9%
General Expenses					
General Administration		168.9		284.6	-40.7%
Emergency Services		2,751.3		1,251.0	119.9%
Total Expenses		2,920.2		1,535.6	90.2%
Increase (Decrease) in Net Position	\$	2,427.5	\$	2,679.2	-9.4%

Table A-3 reflect the cost of each of the District's largest functions, as well as each function's net cost (total cost less fees generated by the activities).

• The net cost reflects what was funded by local tax dollars. The cost of all governmental activities this year was \$2,920.201 and was financed primarily through property taxes and sales taxes.

Table A-3
Net Cost of Selected District Functions
(Amounts in thousands)

,	Net C	Cost o	of	Total Percentage
	Serv	Change		
	2022	2022 - 2021		
General Expenses	 			
General Administration	\$ 168.9	\$	284.6	-40.7%
Emergency Services	2,388.4		1,251.0	90.9%
Total Expenses	\$ 2,557.3	\$	1,535.6	66.5%

#### FINANCIAL ANALYSIS OF THE DISTRICT'S FUNDS

Revenues from governmental fund types totaled \$5,346,622 representing an increase of 104% in local revenues due to higher property valuations as well as increased sales tax revenues this fiscal year.

#### **General Fund Budgetary Highlights**

The District did not revise the budget and actual expenditures were \$2,238,800 more than budget amounts. The most significant variances resulted capital outlays primarily due to delays in construction and advanced payment made to the loan.

Revenues were \$1,294,195 more than final budgeted amount. The increase in revenues is due to management's conservative approach of estimating revenues and higher sales tax revenue than expected.

#### CAPITAL ASSETS AND DEBT ADMINISTRATION

**Capital Assets**. At the end of 2022, the District had invested \$9,443,013 in capital assets. (see table A-4 below). This amount, less accumulated depreciation, results in a net capital asset value of \$8,175,521.

**Table A-4**Capital Assets
(In Thousands of dollars)

Total

$ \begin{array}{c ccccccccccccccccccccccccccccccccccc$					Total	
Land         \$ 713.9         \$ 713.9         \$ 713.9         \$ 51.3%           Construction in Progress         5,973.8         3,949.0         51.3%           Buildings         1,237.1         1,237.1         0.0%           Capital Improvements         225.5         225.5         0.0%           Vehicles & Equipment         1,265.0         1,069.6         18.3%           Furniture         27.7         27.7         0.0%           Totals at historical cost         \$ 9,443.0         \$ 7,222.8         30.7%           Total accumulated depreciation         (1,267.5)         (1,115.3)         13.6%		Govern	ıtal	Percentage		
Land       \$ 713.9       \$ 713.9       0.0%         Construction in Progress       5,973.8       3,949.0       51.3%         Buildings       1,237.1       1,237.1       0.0%         Capital Improvements       225.5       225.5       0.0%         Vehicles & Equipment       1,265.0       1,069.6       18.3%         Furniture       27.7       27.7       0.0%         Totals at historical cost       \$ 9,443.0       \$ 7,222.8       30.7%         Total accumulated depreciation       (1,267.5)       (1,115.3)       13.6%		Activ	3	Change		
Construction in Progress       5,973.8       3,949.0       51.3%         Buildings       1,237.1       1,237.1       0.0%         Capital Improvements       225.5       225.5       0.0%         Vehicles & Equipment       1,265.0       1,069.6       18.3%         Furniture       27.7       27.7       0.0%         Totals at historical cost       \$ 9,443.0       \$ 7,222.8       30.7%         Total accumulated depreciation       (1,267.5)       (1,115.3)       13.6%		2022		2021	2022 - 2021	
Buildings       1,237.1       1,237.1       0.0%         Capital Improvements       225.5       225.5       0.0%         Vehicles & Equipment       1,265.0       1,069.6       18.3%         Furniture       27.7       27.7       0.0%         Totals at historical cost       \$ 9,443.0       \$ 7,222.8       30.7%         Total accumulated depreciation       (1,267.5)       (1,115.3)       13.6%	Land	\$ 713.9	\$	713.9	0.0%	
Capital Improvements         225.5         225.5         0.0%           Vehicles & Equipment         1,265.0         1,069.6         18.3%           Furniture         27.7         27.7         0.0%           Totals at historical cost         \$ 9,443.0         \$ 7,222.8         30.7%           Total accumulated depreciation         (1,267.5)         (1,115.3)         13.6%	Construction in Progress	5,973.8		3,949.0	51.3%	
Vehicles & Equipment       1,265.0       1,069.6       18.3%         Furniture       27.7       27.7       0.0%         Totals at historical cost       \$ 9,443.0       \$ 7,222.8       30.7%         Total accumulated depreciation       (1,267.5)       (1,115.3)       13.6%	Buildings	1,237.1		1,237.1	0.0%	
Furniture         27.7         27.7         0.0%           Totals at historical cost         \$ 9,443.0         \$ 7,222.8         30.7%           Total accumulated depreciation         (1,267.5)         (1,115.3)         13.6%	Capital Improvements	225.5		225.5	0.0%	
Totals at historical cost       \$ 9,443.0       \$ 7,222.8       30.7%         Total accumulated depreciation       (1,267.5)       (1,115.3)       13.6%	Vehicles & Equipment	1,265.0		1,069.6	18.3%	
Total accumulated depreciation (1,267.5) (1,115.3) 13.6%	Furniture	27.7		27.7	0.0%	
• — — — — — — — — — — — — — — — — — — —	Totals at historical cost	\$ 9,443.0	\$	7,222.8	30.7%	
Net Capital Assets \$ 8,175.5 \$ 6,107.5 33.9%	Total accumulated depreciation	(1,267.5)		(1,115.3)	13.6%	
	Net Capital Assets	\$ 8,175.5	\$	6,107.5	33.9%	

Detailed information about the District's capital assets is presented in the notes to the financial statements.

#### **Long Term Debt**

Last year, the District obtained a note to finance the construction of fire station 132. As of September 30, 2022, the District had \$2,688,958 outstanding as shown on Table A-5.

Table A-5
Long-term Debt
(Amounts in thousands)

Total

		Governmental Activities					
	2022		2022 - 2021				
Fire Station Construction Loan	\$ (2,689.0)	\$ (4,099.6)	-34.4%				
Total Expenses	\$ (2,689.0)	\$ (4,099.6)	-34.4%				

#### ECONOMIC FACTORS AND NEXT YEAR'S BUDGETS AND RATES

The property tax rate for the 2023 budget preparation has decreased from \$0.054790 to \$0.051595 per \$100 and property valuations and growth increasing.

General operating fund spending increased in the 2023 budget from the 2022 actual expenditures of \$6,401,227 to \$5,515,481. This is a -13.84% decrease primarily due to completion of capital project.

The above indicators were taken into account when adopting the general fund budget for 2023. Amounts available for appropriation in the general fund budget are \$5,165,481 a decrease of -3.39% over the 2022 actual revenue of \$5,346,622.

#### CONTACTING THE DISTRICT'S FINANCIAL MANAGEMENT

This financial report is designed to provide District No. 4 citizens, taxpayers, customers, and investors and creditors with a general overview of the District's finances and to demonstrate the District's accountability for the money it receives. If you have questions about this report or need additional financial information, contact the District Administrator by Phone at 830-755-4403 or by mail at 28036 Old Boerne Stage Road, Boerne, Texas 78006. The District's web site is <a href="http://www.bexarcountyesd4.org">http://www.bexarcountyesd4.org</a>

This page left blank intentionally.

#### BEXAR COUNTY EMERGENCY SERVICES DISTRICT NO. 4 ANNUAL FINANCIAL REPORT FOR YEAR ENDED SEPTEMBER 30, 2022

#### **BASIC FINANCIAL STATEMENTS**

The basic financial statements include integrated sets of financial statements as required by the Governmental Accounting Standards Board (GASB). The sets of statements include:

- Government wide financial statements
- Fund financial statements:
  - Governmental funds

In addition, the notes to the financial statements are included to provide information that is essential to a user's understanding of the basic financial statements.

#### BEXAR COUNTY EMERGENCY SERVICES DISTRICT NO. 4 STATEMENT OF NET POSITION SEPTEMBER 30, 2022

	vernmental Activities
ASSETS	 
Current Assets	
Cash and Cash Equivalents	\$ 5,274,194
Property Taxes Receivable	51,853
Sales Taxes Receivable	504,389
Prepaid Accounts	 120,121
Total Current Assets	 5,950,557
Property and Equipment	
Land	713,893
Construction in Progress	5,973,835
Property and Equipment (net of accumulated depreciation)	 1,487,791
Total Noncurrent Assets	 8,175,519
TOTAL ASSETS	 14,126,076
LIABILITIES AND NET POSITION	
Liabilities:	
Current Liabilities	
Accounts Payable	450,784
Payroll Liabilities	2,550
Interest Payable	24,022
Note Payable on Fire Station- Current  Total Current Liabilities	419,457 896,813
	070,013
Noncurrent Liabilities:	
Note Payable on Fire Station- Long Term  Total Noncurrent Liabilities	 2,269,501
	 2,269,501
TOTAL LIABILITIES	 3,166,314
Net Position	
Net Investment in Capital Assets	5,486,561
Restricted to LSVFD	120,121
Unrestricted	5,353,080
TOTAL NET POSITION	 10,959,762
TOTAL LIABILITIES AND NET POSITION	\$ 14,126,076

The accompanying notes are an integral part of these financial statements.

### BEXAR COUNTY EMERGENCY SERVICES DISTRICT NO. 4 STATEMENT OF ACTIVITIES FOR YEAR ENDED SEPTEMBER 30, 2022

					Go	Total vernmental
		Program Revenues				Activities
Functions and Programs	Expenses	Charges for Services	Grai	erating nts and ibutions		Net Expenses) Revenue
	 пирепосо				-	
Governmental Activities General Administration	\$ (168,902)		\$	-	\$	(168,902)
Emergency Services	 (2,751,299)	 362,928				(2,388,371)
<b>Total Governmental Activities</b>	\$ (2,920,201)	\$ 362,928	\$	-		(2,557,273)
General Revenues						
Property Taxes						2,011,323
Sales Taxes Interest Income						2,959,552 13,919
						· · · · · · · · · · · · · · · · · · ·
Total General Revenues						4,984,794
Change in Net Position						2,427,521
Net Position at Beginning of Year						8,532,241
Net Position at End of Year					\$	10,959,762

# BEXAR COUNTY EMERGENCY SERVICES DISTRICT NO. 4 BALANCE SHEET GOVERNMENTAL FUNDS SEPTEMBER 30, 2022

							Total
	General Debt Service			Governmental			
		Fund		F	und		Funds
ASSETS							
Cash and Cash Equivalents	\$	4,988,609	,	\$	285,585	\$	5,274,194
Property Taxes Receivable		51,853			-		51,853
Sales Taxes Receivable		504,389			-		504,389
Prepaid Accounts		120,121			-		120,121
Total Assets		5,664,972			285,585		5,950,557
LIABILITIES, DEFERRED INFLOWS OF RESOURCES AND FUND BALANCE							
Liabilities		450.704					450.704
Accounts Payable		450,784			-		450,784
Payroll Liabilities		2,550			<u>-</u>		2,550
Total Liabilities		453,334			-		453,334
Deferred Inflows of Resources							
Unavailable Property Tax Revenue		48,044			-		48,044
Fund Balance							
Nonspendable		120,121			-		120,121
Restricted - Capital Projects					285,585		285,585
Unassigned		5,043,473			-		5,043,473
Total Fund Balance		5,163,594	#		285,585		5,449,179
TOTAL LIABILITIES, DEFERRED INFLOWS OF							
RESOURCES AND FUND BALANCE	\$	5,664,972	(	\$	285,585	\$	5,950,557

The accompanying notes are an integral part of these financial statements.

# BEXAR COUNTY EMERGENCY SERVICES DISTRICT NO. 4 RECONCILIATION OF THE BALANCE SHEET TO THE STATEMENT OF NET POSITION GOVERNMENTAL FUNDS SEPTEMBER 30, 2022

TOTAL FUND BALANCE - GOVERNMENTAL FUND	\$ 5,449,179
Amounts reported for governmental activities in the Statement of Net Position are different because:	
Capital Assets used in governmental activities are not financial resources and, therefore, are not reported in the funds.	8,175,519
Long-term liabilities are not due and payable in the current period and therefore are not reported in the funds.	(2,688,958)
Interest Payable is not due and payable in the current period and therefore is not reported in the funds.	(24,022)
Property Taxes Receivable on the Statement of Net Position that do not provide	
current financial resources are reported as deferred revenue in the funds.	 48,044

\$ 10,959,762

TOTAL NET POSITION - GOVERNMENTAL ACTIVITIES

#### BEXAR COUNTY EMERGENCY SERVICES DISTRICT NO. 4 STATEMENT OF REVENUES, EXPENDITURES AND CHANGES IN FUND BALANCES FOR THE YEAR ENDED SEPTEMBER 30, 2022

DEVENTUE	General Fund		D	ebt Service Fund	Total Governmental Funds		
REVENUES							
Property Taxes	\$	2,010,224	\$	-	\$	2,010,224	
Sales Taxes		2,959,552		-		2,959,552	
Charges for Services		362,927		-		362,927	
Interest Income		13,919		-		13,919	
Total Revenues		5,346,622				5,346,622	
EXPENDITURES							
Emergency Services		2,599,093		-		2,599,093	
Administrative		137,215		-		137,215	
Professional Fees		21,366		-		21,366	
Directors Fees		6,125		-		6,125	
Membership Fees		1,850		-		1,850	
Building Maintenance		1,500		-		1,500	
Lodging and Transportation		847		-		847	
Capital Outlays		2,220,249		-		2,220,249	
Debt Service:							
Principal				1,315,537		1,315,537	
Interest				97,445		97,445	
Total Expenditures		4,988,245		1,412,982		6,401,227	
Excess of Revenues Over (Under) Expenditures		358,377		(1,412,982)		(1,054,605)	
Fund Balance at Beginning of Year		6,503,784		-		6,503,784	
Fund Balance at End of Year	\$	6,862,161	\$	(1,412,982)	\$	5,449,179	

# BEXAR COUNTY EMERGENCY SERVICES DISTRICT NO. 4 RECONCILIATION OF THE STATEMENT OF REVENUES, EXPENDITURES AND CHANGES IN FUND BALANCE OF GOVERNMENT FUNDS TO THE STATEMENT OF ACTIVITIES FOR THE YEAR ENDED SEPTEMBER 30, 2022

NET CHANGE IN FUND BALANCES - GOVERNMENTAL FUNDS

Amounts reported for governmental activities in the Statement of Activities are different because:

Governmental funds report capital outlays as expenditures; however, in the statement of Activites the cost of those assets is allocated over their estimated useful lives and reported as depreciation expense. This is the amount by which capital outlay exceeded depreciation.

2,220,249

\$ (1,054,605)

Revenues in the Statement of Activities that do not provide current financial resources are not reported as revenues in the funds. The change of property tax receivable reported in the statement of activities does not provide current financial resources and, therefore, is not reported as revenue in the governmental fund.

1,100

The issuance of long-term debt (e.g. notes payable and capital leases) provide current financial resources to governmental funds, while the repayment of the principal of long-term debt consumes the current financial resources of governmental funds. Neither transactions, however, has any effect on net position. This is the net effect of these differences in the treatment of long-term debt and related items.


1,412,982

Some expenses reported in the Statement of Activities do not require the use of current financial resources and, therefore, are not reported as expenditures in governmental funds.

(152,205)

CHANGE IN NET POSITION - GOVERNMENTAL ACTIVITIES

\$ 2,427,521



#### NOTES TO BASIC FINANCIAL STATEMENTS

#### NOTE 1 – SUMMARY OF SIGNIFICANT ACCOUNTING POLICIES

The Bexar County Emergency Services District No. 4 is a political subdivision of the State of Texas and was created by the Bexar County Commissioners' Court after a Public Election on May 12, 2007. The District was created to provide emergency services and promote public safety, welfare, health and convenience of persons residing in the District.

The financial statements of the District have been prepared in conformity with generally accepted accounting principles (GAAP) as applied to government units. The Governmental Accounting Standards Board (GASB) is the accepted standard setting body for establishing governmental accounting and financial reporting principles. The more significant of the District's accounting policies are described below:

#### A. THE FINANCIAL REPORTING ENTITY

In evaluating how to define the government for financial purposes, management has considered all potential component units. The definition of the reporting entity is based primarily on the concept of financial accountability. A primary government is financially accountable for the organizations that make up its legal entity. It is also financially accountable for legally separate organizations if its officials appoint a voting majority of an organization's governing body and either it is able to impose its will on that organization or there is a potential for the organization to provide specific financial benefits to, or to impose specific financial burdens on, the primary government. Blended component units, although legally separate entities are, in substance, part of the government's operations; thus, data from these units are to be combined with data of the primary government. Each discretely presented component unit, on the other hand, is reported in a separate column in the government-wide financial statements to emphasize it is legally separate from the government.

The District has one component unit, District 4 Fire and Rescue, a nonprofit fire department. The relationship between the Department and the District is such that it meets the criteria as set forth in GASB Statement Nos. 14, 39, 61 and 80 for inclusion as blended component unit in the reporting entity.

District 4 Fire and Rescue (the "Department") is a local nonprofit fire department without powers of taxation, organized exclusively for the purpose of providing fire protection and emergency services to the area covered by the Bexar County Emergency Services District No. 4. Bexar County Emergency Services District No. 4 appoints its Board of Commissioners as the directors of the Department.

In January 6, 2022 District 4 Fire & Rescue Board voted to put the nonprofit into hiatus with future budget of zero dollars, no bank accounts, and no assets. The Department meets annually, and a tax return is filed to maintain the legal standing of the nonprofit fire departments. The Department Board has no current plan to reactivate the Department.

#### B. GOVERNMENT-WIDE AND FUND FINANCIAL STATEMENTS

The **government-wide financial statements** include the statement of net position and the statement of activities. Government-wide statements report information on all of the activities of the District. Governmental activities are supported mainly by property taxes and charges for services.

#### NOTE 1 – SUMMARY OF SIGNIFICANT ACCOUNTING POLICIES (Cont.)

#### B. GOVERNMENT-WIDE AND FUND FINANCIAL STATEMENTS (Cont.)

The statement of activities reflects the degree to which the direct expenses of a given function or segment is offset by program revenues. Direct expenses are those that are clearly identifiable with a specific function. Program revenues include 1) charges to customers or applicants who purchase, use or directly benefit from goods, services or privileges provided by a given function and 2) grants and contributions that are restricted to meeting the operational or capital requirements of a particular function or segment. Taxes and other items not properly included in program revenues are reported as general revenues.

Separate **fund financial statements** are provided for governmental funds. The General Fund and Debt Service meet the criteria of a *major governmental fund*.

### C. MEASUREMENT FOCUS, BASIS OF ACCOUNTING, AND FINANCIAL STATEMENT PRESENTATION

The **government-wide financial statements** are reported using the economic resources measurement focus and the accrual basis of accounting. Revenues are recorded when earned and expenses are recorded when a liability is incurred, regardless of the timing of related cash flows. Revenue types, which have been accrued, are revenue from the investments, intergovernmental revenue and charges for services. Property taxes are recognized in the year for which they are levied. Grants are recognized as revenue when all applicable eligibility requirements imposed by the provider are met.

Revenues are classified as *program revenues* and *general revenues*. Program revenues include 1) charges to customers or applicants for goods, services, or privileges provided, 2) operating grants and contributions, and 3) capital grants and contributions. General revenues include all taxes, grants not restricted to specific programs and investment earnings.

Governmental fund level financial statements are reported using current financial resources measurement focus and the modified accrual basis of accounting. Revenues are recognized as soon as they are both measurable and available. Revenues are considered available when they are collectible within the current period or soon enough thereafter to pay liabilities of the current period. Measurable and available revenues include revenues expected to be received within 60 days after the fiscal year ends. Receivables which are measurable but not collectible within 60 days after the end of the fiscal period are reported as deferred revenue. Property taxes which were levied prior to September 30, 2021, and became due October 1, 2021 have been assessed to finance the budget of the fiscal year beginning October 1, 2021.

Expenditures generally are recorded when a fund liability is incurred.

The government reports the following major governmental fund:

**The General Fund** is the general operating fund of the District and is always classified as a major fund. The General Fund is used to account for all financial resources except those required to be accounted for in another fund. Major revenue sources include property taxes and investment of idle funds. Primary expenditures are for general administration, emergency services and management.

**The Debt Service Fund** is used to account for resources and expenditures relating to principal and interest payments on outstanding debt.

#### NOTE 1 – SUMMARY OF SIGNIFICANT ACCOUNTING POLICIES (Cont.)

#### D. CASH AND CASH EQUIVALENTS

Cash and cash equivalents include cash deposits and investments with a maturity date within three (3) months of the date acquired by the District.

#### E. INVESTMENTS

State statutes authorize the District to invest in (a) obligations of the United States or its agencies and instrumentalities; (b) direct obligations of the State of Texas or its agencies; (c) other obligations, the principal and interest of which are unconditionally guaranteed or insured by the State of Texas or the United States; (d) obligations of states, agencies, counties, cities, and other political subdivisions of any state having been rated as to investment quality by a nationally recognized investment rating firm and having received a rating of not less than A or its equivalent; (e) certificates of deposit by state and national banks domiciled in this state that are (i) guaranteed or insured by the Federal Deposit Insurance Corporation, or its successor; or, (ii) secured by obligations that are described by (a) - (d); or, (e). Statutes also allow investing in local government investment pools organized and rated in accordance with the Interlocal Cooperation Act, whose assets consist exclusively of the obligations of the United States or its agencies and instrumentalities and repurchase assessments involving those same obligations. The District has all its monies in interest bearing checking accounts, savings accounts, money market accounts or certificates of deposit. Earnings from these investments are added to each account monthly or quarterly.

The District reports investments at fair value based on the hierarchy established by generally accepted accounting principles. The fair value hierarchy, which has three levels, is based on the valuation inputs used to measure an asset's fair value: Level 1 inputs are quoted prices in active markets for identical assets; Level 2 inputs are significant other observable inputs; Level 3 inputs are significant unobservable inputs.

#### F. PROPERTY TAXES RECEIVABLE

Accounts receivable are reported net of allowances for uncollectible accounts. The allowance account represents management's estimate of uncollectible accounts based on historical trends. An allowance for uncollectible accounts has not been established as management believes all accounts to be collectible.

Property taxes are levied based on taxable value at January 1 and become due October 1 and past due after the following January 31. Accordingly, receivables and revenues for property taxes are reflected on the government-wide statement based on the full accrual method of accounting. Property tax receivables for prior year's levy are shown net of an allowance for uncollectible.

#### G. PREPAID ITEMS

Certain payments to vendors reflect costs applicable to future accounting periods and are recorded as prepaid items in both government-wide and fund financial statements. At September 30, 2022, prepaid amounts totaled \$120,121 disbursed to the service provider to be used as emergency funds.

#### NOTE 1 – SUMMARY OF SIGNIFICANT ACCOUNTING POLICIES (Cont.)

#### H. CAPITAL ASSETS

Capital Assets, which include land, buildings, improvements, vehicles and equipment are reported in the government-wide financial statements. All acquisitions are recorded at cost, if purchased or at fair value at date of gift, if donated. Depreciation is computed using the straight-line method over the estimated useful lives of the assets. A salvage value of 10% of original cost is utilized for fire trucks and other vehicles. When assets are disposed of, their cost and accumulated depreciation are removed from the accounts and the resulting gains or losses are credited or charged to operations. Land and construction in progress are recorded at cost and it is not depreciated.

Furniture and equipment is capitalized if cost is over \$5,000. Major improvements and renewals of real property are capitalized if cost is over \$25,000. Repairs and maintenance are charged against operations as incurred. Estimated useful lives are as follows:

Fire Stations (Buildings)

Fire Fighting Equipment

Fire Trucks

Vehicles light/medium

25 years

7-10 years

12.5 years

5 years

#### I. DEFERRED INFLOWS OF REVENUES

Deferred inflows of resources represent an acquisition of net position that applies to a future period and so will not be recognized as an inflow of resource (revenue) until that time. Unavailable revenue is reported only in the governmental funds balance sheet under a modified accrual basis of accounting. Unavailable revenues from property tax are deferred and recognized as inflow of resource in the period the amount becomes available.

Property tax revenues are recognized when they become both measurable and available in the fund statements. Available means when due, or past due, and receivable within the current period or expected to be collected soon enough thereafter to be used to pay liabilities of the current period. Property tax revenues not expected to be available for the current period are reflected as unavailable revenue.

#### J. LONG-TERM OBLIGATIONS

In the government- wide financial statements, long-term debt and other long-term obligations are reported as liabilities under governmental activities. Long term debt consists of a note payable and capital lease payable.

#### K. FUND BALANCE

Fund balances in governmental funds are classified as follows:

Nonspendable – Represents amounts that cannot be spent because they are either not in spendable form (such as inventory or prepaid items) or legally required to remain intact.

Restricted – Represents amounts that are constrained by external parties, constitutional provisions or enabling legislation.

#### NOTE 1 -- SUMMARY OF SIGNIFICANT ACCOUNTING POLICIES (Cont.)

Committed – Represents amounts that can be used only for the specific purposes determined by a formal action of the District's commissioners. The governing council is the highest level of decision-making authority for the government that can, by adoption of an ordinance prior to the end of the fiscal year, commit fund balance. Once adopted, the limitation imposed by the ordinance remains in place until a similar action is taken (the adoption of another ordinance) to remove or revise the limitation.

Assigned – Represents amounts which the District intends to use for a specific purpose but do not meet the criteria of restricted or committed. The District may make assignments and has chosen not to delegate that authority to any other individuals.

Unassigned – Represents the residual balance that may be spent on any other purpose of the District.

When an expenditure is incurred for a purpose in which multiple classifications are available, the District wishes restricted balances to be spent first, committed second, and assigned third.

#### L. NET POSITION

Net Position represent the difference between assets, deferred outflows of resources, deferred inflows of resources, and liabilities. Net position is reported as restricted when there are limitations imposed on their use either through the enabling legislation adopted by the District or through external restrictions imposed by creditors, grantors, or laws or regulations of other governments.

#### M. USE OF ESTIMATES

The preparation of financial statements in conformity with generally accepted accounting principles requires management to make estimates and assumptions that affect the reported amounts of assets and liabilities and disclosure of contingent assets and liabilities at the date of the financial statements and the reported amounts of revenues and expenses during the reporting period. Actual results could differ from those estimates.

#### NOTE 2 – CASH AND CASH INVESTMENTS

The District's funds are required to be deposited and invested under the terms of a depository contract. The depository bank deposits for safekeeping and trust with the District's agent bank approved pledge securities in an amount sufficient to protect District funds on a day-to-day basis during the period of the contract. The pledge of approved securities is waived only to the extent of the depository bank's dollar amount of Federal Deposit Insurance Corporation ("FDIC") insurance.

#### 1. Cash

At September 30, 2022, the carrying amount of the District's deposits in the bank was \$\$5,274,194 and the bank balance was \$4,769,651. Deposits in the bank balances were covered by federal deposit insurance. Deposits in excess of FDIC were covered by pledged securities and standby letter of credit by corresponding depository institution. All of the District's cash was fully collateralized.

#### NOTE 2 -- CASH AND CASH INVESTMENTS (Cont.)

#### 2. Investments

The District is required by Government Code Chapter 2256, The Public Funds Investment Act, to adopt, implement, and publicize an investment policy. That policy must address the following areas: 1) safety of principal and liquidity, 2) portfolio diversification, 3) allowable investments, 4) acceptable risk levels, 5) expected rates of return, 6) maximum allowable stated maturity of portfolio investments, 7) maximum average dollar-weighted maturity allowed based on the stated maturity date for the portfolio, 8) investment staff quality and capabilities, and 9) bid solicitation preferences for certificates of deposit.

The Public Funds Investment Act ("Act") requires an annual audit of investment practices. Audit procedures in this area conducted as a part of the audit of the basic financial statements disclosed that in the areas of investment practices, management reports and establishment of appropriate policies, the District adhered to the requirements of the Act. Additionally, investment practices of the District were in accordance with local policies.

The Act determines the types of investments which are allowable for the District. These include, with certain restrictions, 1) obligations of the U.S. Treasury, U.S. agencies, and the State of Texas, 2) certificates of deposit, 3) certain municipal securities, 4) securities lending program, 5) repurchase agreements, 6) bankers acceptances, 7) mutual funds, 8) investment pools, 9) guaranteed investment contracts, and 10) commercial paper,

The District had no investments at September 30, 2022.

#### 3. Analysis of Specific Deposit and Investment Risks

GASB Statement No. 40 requires a determination as to whether the District was exposed to the following specific investment risks at year end and if so, the reporting of certain related disclosures is required:

#### a. Credit Risk

Credit risk is the risk that an issuer or other counter-party to an investment will not fulfill its obligations. The ratings of securities by nationally recognized rating agencies are designed to give an indication of credit risk. At year end, the District was not significantly exposed to credit risk.

#### b. Custodial Credit Risk

Deposits are exposed to custodial credit risk if they are not covered by depository insurance and the deposits are uncollateralized, collateralized with securities held by the pledging financial institution, or collateralized with securities held by the pledging financial institution's trust department or agent but not in the District's name. Investment securities are exposed to custodial credit risk if the securities are uninsured, are not registered in the name of the government, and are held by either the counterparty or the counterparty's trust department or agent but not in the District's name. At year end, the District was not exposed to custodial credit risk.

#### c. Concentration of Credit Risk

The risk is the risk of loss attributed to the magnitude of a government's investment in a single issuer. At year end, the District was not exposed to a concentration of credit risk.

#### NOTE 2 -- CASH AND CASH INVESTMENTS (Cont.)

#### d. Interest Rate Risk

This is the risk that changes in interest rates will adversely affect the fair value of an investment. At year-end, the District was not exposed to interest rate risk.

#### e. Foreign Currency Risk

This is the risk that exchange rates will adversely affect the fair value of an investment. At year end, the District was not exposed to foreign currency risk.

#### NOTE 3 – AD VALOREM (PROPERTY) TAXES

Taxes were levied on and payable as of October 1. The District has contracted with the Bexar County Tax Assessor-Collector to collect taxes on its behalf. Current year taxes become delinquent February 1. Current year delinquent taxes not paid by July 1 are turned over to attorneys for collection action.

For tax year 2022, the assessed tax rate for the District was \$0.054795 per \$100 on an assessed valuation of \$3,661,758,027 used to fund 2022 activities. Total tax levy for fiscal year 2022 was \$2,006,460. As of September 30, 2022, the delinquent current taxes for 2022 were \$48,044.

#### **NOTE 4 – CAPITAL ASSETS**

Capital asset activity for the year ended September 30, 2022 was as follows:

Governmental Activities	Balance 10/1/2021		Additions		Disposals/ Transfers		Balance 9/30/2022	
Land	\$	713,893	\$	-	\$	-	\$	713,893
Construction in Progress		3,948,983		2,024,853		-		5,973,836
Buildings		1,237,122		-		-		1,237,122
Capital Improvements		225,459		-		-		225,459
Vehicles & Equipment		1,069,591		195,395		-		1,264,986
Furniture		27,715		-		-		27,715
Less Accumulated Depreciation		(1,115,287)		(152,205)		-		(1,267,492)
Governmental Capital Assets, Depreci	ation							
Net of Accumulated	\$	6,107,476	\$	2,068,043	\$	-	\$	8,175,519

#### **NOTE 5 – LONG TERM DEBT**

Long-term debt and obligations payable at September 30, 2022 comprise of the following:

Governmental Activities	Beginning Balance		litions	F	Reductions	Ending Balance	
Notes Payable: Fire Station Construction Loan	\$ 4,099,624	\$	-	\$	(1,410,666)	\$	2,688,958
Total Notes Payable:	\$ 4,099,624	\$	-	\$	(1,410,666)	\$	2,688,958

#### Notes Payable:

In 2022, the Fire Station obtained a construction loan from PNC Bank in the amount of \$4,500,000 and interest rate of 2.57% percent to finance a building for a fire station with ten annual payments averaging \$484,275 totaling \$4,985,107 of which \$481,107 will constitute interest. The District made an advanced payment of \$1,000,000 this year.

Future minimum payments under this note as of September 30, 2022 are as follows:

Fiscal	Year	Ending
--------	------	--------

30-Sep-22	Total
2023	\$ 489,576
2024	484,774
2025	484,632
2026	484,485
2027	484,335
2028	 477,850
<b>Total Long Term Note Payments</b>	2,905,652
Less Amounts Representing Interest	(216,694)
Net Minimum Long Term Note Payments	\$ 2,688,958

#### **NOTE 6 – CONTINGENT LIABILITIES**

#### Litigation

The District is not aware of any pending or threatened litigation.

#### **NOTE 7 – SERVICE PROVIDERS**

The District is currently engaged with the LSVFD to provide emergency services to the District. The District reimburses the Department for approved expenses related to services provided. The District provides fire and capital equipment for use by LSVFD and in-turn LSVFD provides manpower and conducts day-to-day emergency services within the District. District maintains title and ownership of all assets purchased with funds provided by the District and the Service Provider provides maintenance and uses the equipment until the existing contractual relationship is dissolved. Vehicle and large equipment purchased will be accomplished by the District with the equipment provided to the Service Provider.

For fiscal year 2022, the District paid the Leon Springs Volunteer Fire Department (LSVFD) \$2,599,093 for emergency services. The District also maintains a \$120,121 fund available to LSVFD to use for emergency purposes.


#### **NOTE 8 – RISK MANAGEMENT**

The Bexar County Emergency Services District No. 4, is exposed to various risks of loss related to torts; theft of, damage to, and destruction of assets; errors and omissions; injuries to employees; and natural disasters. To cover this risk the District contracts with the Volunteer Firemen's Insurance Services (VFIS) of Texas to provide insurance coverage for Property/Casualty. VFIS is a multi-employer group that provides for a combination of modified self-insurance and stop-loss coverage. Contributions are set annually by VFIS. Liability by the District is generally limited to the contributed amounts. Annual contributions for the year ended September 30, 2022, were \$7,416.

In 2023, the District is planning to retain capital reserves between \$500,000 and \$1,500,000 to provide reserves for emergency services and vehicle replacements. The decision was made based on the following challenges the District is facing: 1) The ESD 4 truck fleet is steadily being upgraded and new trucks have been ordered, however the new vehicles have a two-year lead time, hence reserves are available for paying for the order truck or immediately purchasing a used truck if needed, and 2) as a strategic reserve for protection from unexpected loss in property values and associated tax revenue due to a catastrophic loss from a natural disaster. These reserves will be invested in accordance with the District's investment policy.

#### NOTE 9 - SALES AND USE TAX

At an election held on November 5, 2021, voters within the District authorized the District to adopt, assess, levy and collect a sales and use tax at the rate not to exceed one and one half percent. On November 12, 2021, the Board set a local sales and use tax of one and one-half percent on all applicable sales and uses within the boundaries of the District, effective April 1, 2022. During the current fiscal year, the District collected \$2,959,552 in sales tax receipts; of this amount \$504,389.36 is reported as receivable.



#### REQUIRED SUPPLEMENTARY INFORMATION

Required supplementary information includes financial information and disclosures that are required by the GASB but are not considered a part of the basic financial statements. Such information includes:

• Budgetary Comparison Schedule – General Fund

# BEXAR COUNTY EMERGENCY SERVICES DISTRICT NO. 4 REQUIRED SUPPLEMENTARY INFORMATION SCHEDULE OF REVENUES, EXPENDITURES AND CHANGES IN FUND BALANCES BUDGET AND ACTUAL


#### GENERAL FUND FOR THE YEAR ENDED SEPTEMBER 30, 2022

	Budget Amounts				Variance Favorable	
		Original	Final	Actual	(U	nfavorable)
REVENUES			_			
Property Taxes	\$	1,785,000	\$ 1,785,000	2,010,224	\$	225,224
Sales Taxes		1,900,000	1,900,000	2,959,552		1,059,552
Charges for Services		362,927	362,927	362,927		-
Interest Income		4,500	 4,500	 13,919		9,419
TOTAL REVENUES		4,052,427	4,052,427	5,346,622		1,294,195
EXPENDITURES						
Current:						
Emergency Services		2,629,000	2,629,000	2,599,093		29,907
Administrative		83,927	83,927	137,215		(53,288)
Professional Fees		23,500	23,500	21,366		2,134
Directors Fees		5,000	5,000	6,125		(1,125)
Membership Fees		4,000	4,000	1,850		2,150
Building Maintenance		100,000	100,000	1,500		98,500
Lodging and Transportation		6,000	6,000	847		5,153
Capital Outlays		800,000	800,000	2,220,249		(1,420,249)
Debt Service:						
Principal		511,000	511,000	1,315,537		(804,537)
Interest		-	 -	97,445		(97,445)
TOTAL EXPENDITURES		4,162,427	 4,162,427	 6,401,227		(2,238,800)
Excess (Deficiency) of Revenues						
Over (Under) Expenditures		(110,000)	(110,000)	(1,054,605)		(944,605)
over (ender) Espendicures		(110,000)	 (110,000)	 (2,001,000)		(2 ) 1,5000)
Net Change in Fund Balance		(110,000)	(110,000)	(1,054,605)		(944,605)
Fund Balance - October 1		6,503,784	 6,503,784	 6,503,784		
Fund Balance - September 30	\$	6,393,784	\$ 6,393,784	\$ 5,449,179	\$	(944,605)

# BEXAR COUNTY EMERGENCY SERVICES DISTRICT NO. 4 NOTES TO SCHEDULE OF REVENUES, EXPENDITURES AND CHANGES IN FUND BALANCE BUDGET AND ACTUAL SEPTEMBER 30, 2022

**Budgetary Information** – The budget is prepared in accordance with accounting principles generally accepted in the United States of America. The District maintains strict budgetary controls. The objective of these controls is to ensure compliance with legal provisions embodied in the annual appropriated budget approved by the District's Board and as such is a good management control device. The following are the funds with have legally adopted annual budgets: General Fund and Debt Service Fund.

Budgetary preparation and control is exercised at the department level. Actual expenditures may not legally exceed appropriations at the fund level. Actual expenditures did not exceed appropriations for the year ended September 30, 2022.



#### OTHER SUPPLEMENTARY INFORMATION

Other supplementary information includes financial statements and schedules not required by the GASB, nor a part of the basic financial statements, but are presented for purposes of additional analysis.

Such statements and schedule include:

- Comparative Balance Sheet General Fund
- Comparative Statements of Revenues, Expenditures and Changes in Fund Balances

#### BEXAR COUNTY EMERGENCY SERVICES DISTRICT NO. 4 COMPARATIVE BALANCE SHEETS - GENERAL FUND SEPTEMBER 30, 2022 AND 2021

	2022	2021
ASSETS		
Cash and Cash Equivalents	\$ 5,274,194	\$ 6,024,859
Property Taxes Receivable	51,853	47,862
Sales Taxes Receivable	504,389	456,427
Prepaid Accounts	120,121	121,775
Total Assets	5,950,557	6,650,923
LIABILITIES, DEFERRED INFLOWS OF RESOURCES AND FUND BALANCE		
Liabilities		
Accounts Payable	450,784	95,224
Payroll Liabilities	2,550	4,970
Total Liabilities	453,334	100,194
Deferred Inflows of Resources		
Unavailable Property Tax Revenue	48,044	46,945
Fund Balance		
Nonspendable	120,121	121,775
Restricted - Capital Projects	285,585	3,665,272
Unassigned	5,043,473	2,716,737
Total Fund Balance	5,449,179	6,503,784
TOTAL LIABILITIES, DEFERRED INFLOWS OF RESOURCES		
AND FUND BALANCE	\$ 5,950,557	\$ 6,650,923

#### BEXAR COUNTY EMERGENCY SERVICES DISTRICT NO. 4 COMPARATIVE STATEMENTS OF REVENUES, EXPENDITURES, AND CHANGES IN FUND BALANCES -GENERAL FUND

#### FOR YEARS ENDED SEPTEMBER 30, 2022 AND 2021

	 2022	2021
REVENUES	 _	
Property Taxes	\$ 2,010,224	\$1,668,101
Sales Taxes	2,959,552	912,201.00
Charges for Services	362,927	-
Interest Income	13,919	38,583
Total Revenues	 5,346,622	2,618,885
EXPENDITURES		
Emergency Services	2,599,093	1,250,236
Administrative	137,215	129,781
Professional Fees	21,366	27,319
Directors Fees	6,125	5,665
Building Maintenance	1,500	-
Membership Fees	1,850	-
Lodging and Transportation	847	3,232
Capital Outlays	2,220,249	2,362,389
Debt Service:		
Principal	1,315,537	511,495
Interest	97,445	
Total Expenditures	6,401,227	4,290,117
Excess of Revenues Over (Under) Expenditures	(1,054,605)	(74,290)
Fund Balance at Beginning of Year	 6,503,782	6,578,072
Fund Balance at End of Year	\$ 5,449,177	\$6,503,782

