AZ ONE CUP PLUS INSPECTION & REPAIR


In the event you have issues with your Heat Plate closing and not reopening (lifting off plate) it is best to turn off power so as not to overheat unit.


Next open top panel and take several pictures and email to

TECH@BUCKEYECOFFEE.COM and we will help diagnose issue and get a fix.

1. LOOK FOR ANY LOOSE WIRES OR PARTS THAT MAY HAVE COME LOOSE. CHECK THESE RELAYS TO ENSURE THEY ARE SNAPPED INTO PLACE

2. THE BLACK RECTANGLE PLASTIC PART SEEN HERE IS THE CAPACITOR. CHECK THAT WIRING IS NOT LOOSE AND THAT NOTHING IS TOUCHING CONNECTIONS. WIRES MAY BE SOLDERED ONTO ELECTRIC BOARD





3. WHEN MOTOR PUSHES
THE HEAT PLATE UNTO
CUPS TO SEAL THE
LATCH SEEN HERE
PRESSES DOWN ON A
MICRO-SWITCH TO BEGIN
TIMER. IF LATCH IS NOT
POSITIONED PROPERLY
IT MAY NOT PRESS




AZ ONE CUP PLUS INSPECTION & REPAIR

4. ALSO CHECK WIRING TO MICRO-SWITCH TO ENSURE IT IS NOT LOOSE

YOU MAY NEED GET TO MICRO-SWITCH FROM BACK SIDE OF UNIT





5. TAKE PICTURES OF THESE PARTS AS WELL AS AN OVERVIEW OF ENTIRE INSIDES OF UNIT AND EMAIL TO: TECH@BUCKEYECOFFEE. COM

