Secretary's Innovation Group

REFORMING DISABILITY

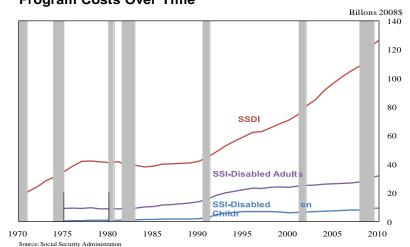
By The Secretaries' Innovation Group

Updated March 2015

Principal Authors: Eloise Anderson, Chair, Secretaries' Innovation Group and Secretary, WI Dept. Children and Families

> Jason Turner, Secretaries' Innovation Group Richard Burkhauser, Cornell University

Disability program expenditures are rising at an uncontrollable pace. Social Security Administration data indicates the inflation-adjusted cost of the disability insurance program for workers, SSDI—Social Security Disability Insurance —has exploded since 1990. The Social Security Trustees report predicts that unless policy reforms are enacted, SSDI will be *insolvent by 2016*. Insolvency just over 40 months from now demands fundamental reform, not tinkering. Meanwhile the cost of the sister program SSI - Supplemental Security Income - for disabled adults and children with disabilities, has also increased. Together, these programs are engulfing ever more numbers into lives of permanent dependency, all with no evidence there is some national health epidemic.



SSDI and SSI-Disabled Adults and Children Program Costs Over Time Program Costs Over Time

The main reason that growth in disability has become unsustainable is that those who have health-related work limitations, in general, are working less and enrolling more in disability programs (lesser additional reasons are an aging population and the increase in the share of women entering the labor force covered by SSDI). As the table below shows, the proportion of people with some work limitations who are employed has been declining.

Work and Disability Receipt Among the Population Reporting Work Limitation

Year	Across Years Similar Percent reporting work limitations	<i>Work is DOWN</i> Employed more than 200 hours per year	Disability dependency is UP Proportion work limited adults receiving disability benefits
1981	7.3%	35.2%	32.6%
2010	7.8%	22.6%	51.4%

Source: Burkhauser and Daly using Current Population Survey data

This workplace decline has occurred in spite of the 1990 passage of the Americans with Disabilities Act, which mandates, among other things, that people with disability be provided accommodation to increase workplace access. Instead, program changes have made it easier for individuals to qualify for disability assistance at the same time states are subject to counterproductive institutional incentives for enrollment expansion, namely 100% federal entitlement financing. Together, these factors have encouraged individuals with health impairments to invest in *not* working in order to qualify for SSDI and SSI benefits.

The long-term financial burden to the taxpayers resulting from non-work among those who could otherwise join the labor force full or part-time, with or without accommodations, is not the only cost. Equally as important is the human tragedy of the wasted years of lives not lived to their fullest. Quite apart from work's economic value to society, work itself has a value to

SSDI - -

□ □ Provides insurance against lost earnings to				
working Americans due to a disability.				
□ □ Funded by a payroll tax of 1.8% of annual				
covered earnings split evenly between employer and				
employee.				
9 million adult recipients and 1 million				
children in 2013.				
$\Box \Box$ Average single's benefit \$1100/mo. and family				
with children \$1700/mo.				
Benefit system is federally funded and				
managed.				
determination service				
(DDS) by contract with the federal government				
under federal eligibility rules.				
Applicants must be unable to engage in				
substantial gainful activity by reason of a medically				
determinable ongoing physical or mental				
impairment, anywhere in the national economy.				
SSI				
SSI				
□ □ Means-tested benefit for the disabled and blind				
□ ■ Means-tested benefit for the disabled and blind adults and children, or for 65 or older, with limited				
□ ■ Means-tested benefit for the disabled and blind adults and children, or for 65 or older, with limited income and assets.				
 Means-tested benefit for the disabled and blind adults and children, or for 65 or older, with limited income and assets. Funded through US general revenues, not 				
 Means-tested benefit for the disabled and blind adults and children, or for 65 or older, with limited income and assets. Funded through US general revenues, not SSA trust fund. 				
 Means-tested benefit for the disabled and blind adults and children, or for 65 or older, with limited income and assets. Funded through US general revenues, not SSA trust fund. 7 million disabled recipients, both adults and 				
 Means-tested benefit for the disabled and blind adults and children, or for 65 or older, with limited income and assets. Funded through US general revenues, not SSA trust fund. 7 million disabled recipients, both adults and children (with aged, the total is 9.3 million) in 				
 Means-tested benefit for the disabled and blind adults and children, or for 65 or older, with limited income and assets. Funded through US general revenues, not SSA trust fund. 7 million disabled recipients, both adults and children (with aged, the total is 9.3 million) in 2013. 				
 Means-tested benefit for the disabled and blind adults and children, or for 65 or older, with limited income and assets. Funded through US general revenues, not SSA trust fund. 7 million disabled recipients, both adults and children (with aged, the total is 9.3 million) in 2013. Maximum benefit is \$721/mo. for an individual 				
 Means-tested benefit for the disabled and blind adults and children, or for 65 or older, with limited income and assets. Funded through US general revenues, not SSA trust fund. 7 million disabled recipients, both adults and children (with aged, the total is 9.3 million) in 2013. Maximum benefit is \$721/mo. for an individual and \$1,082 for a couple in calendar year 2014. 				
 Means-tested benefit for the disabled and blind adults and children, or for 65 or older, with limited income and assets. Funded through US general revenues, not SSA trust fund. 7 million disabled recipients, both adults and children (with aged, the total is 9.3 million) in 2013. Maximum benefit is \$721/mo. for an individual and \$1,082 for a couple in calendar year 2014. Benefit system is federally funded and 				
 Means-tested benefit for the disabled and blind adults and children, or for 65 or older, with limited income and assets. Funded through US general revenues, not SSA trust fund. 7 million disabled recipients, both adults and children (with aged, the total is 9.3 million) in 2013. Maximum benefit is \$721/mo. for an individual and \$1,082 for a couple in calendar year 2014. Benefit system is federally funded and managed, the same as with SSDI. 				
 Means-tested benefit for the disabled and blind adults and children, or for 65 or older, with limited income and assets. Funded through US general revenues, not SSA trust fund. 7 million disabled recipients, both adults and children (with aged, the total is 9.3 million) in 2013. Maximum benefit is \$721/mo. for an individual and \$1,082 for a couple in calendar year 2014. Benefit system is federally funded and managed, the same as with SSDI. Uses the same DDS arrangement as SSDI. 				
 Means-tested benefit for the disabled and blind adults and children, or for 65 or older, with limited income and assets. Funded through US general revenues, not SSA trust fund. 7 million disabled recipients, both adults and children (with aged, the total is 9.3 million) in 2013. Maximum benefit is \$721/mo. for an individual and \$1,082 for a couple in calendar year 2014. Benefit system is federally funded and managed, the same as with SSDI. Uses the same DDS arrangement as SSDI. Definition of adult disability is the same as used 				
 Means-tested benefit for the disabled and blind adults and children, or for 65 or older, with limited income and assets. Funded through US general revenues, not SSA trust fund. 7 million disabled recipients, both adults and children (with aged, the total is 9.3 million) in 2013. Maximum benefit is \$721/mo. for an individual and \$1,082 for a couple in calendar year 2014. Benefit system is federally funded and managed, the same as with SSDI. Uses the same DDS arrangement as SSDI. 				

the individuals who pursue it. Work keeps individuals active, socially connected to others as part of workplace and community, better parents at home, and accessible to new opportunities of all kinds. Work occupies time in constructive activities that form the concrete part of the day. Work's absence causes a decline in physical and mental health; individuals are usually less employable over time and more likely to experience isolation and depression. Finally, those who gain acceptance to SSDI or SSI rarely exit from the program and return to the labor force. This, combined with the low level of cash benefits, condemn most of these recipients to straited family financial circumstances over their lifetimes.

The proper objective of adult disability policy should be to keep individuals working or as active as possible at all points along the disability spectrum. Two recent reformations of long-standing government programs—TANF in the U.S. and Workplace Disability in the Netherlands, in different ways show how policy changes can dramatically increase work and reduce dependency.

The Federal Disability Determination Process (common to both SSDI and SSI) is in need of restructuring.

Both SSDI and SSI use the same medical eligibility process and thresholds. The growth in the disability benefit rolls has been affected more by federal eligibility policy and process than it has by any deteriorating health of the general population. As evidence, similar percentages of the working age population reported a work limitation in 1980 and again in 2010 (see table above). So instead, the program rules and their implementation have directly, and indirectly, expanded the number who are classified as having a disability.

Disability determinations are increasingly being awarded based on medical conditions whose effect on work is difficult to determine objectively, most especially mental illness and muscular-skeletal conditions such as back pain. Based on data from the Social Security Administration, thirty-five years ago only one-fifth of new beneficiaries were classified as having a mental illness or musculoskeletal condition, now over half are. One study has concluded that 23% of those granted disability benefits depends on whether they are evaluated by an easy or hard gatekeeper, rather than on their underlying condition.

Another factor in relaxed eligibility standards is the increasing use of vocational criteria. Taking vocational characteristics into account means SSDI/SSI evaluators consider an applicant's age, education level, and history of physical labor, not just their health limitations, when making decisions about program eligibility. The increased use of vocational characteristics in the disability determination process

represents an expansion of the SSDI/SSI entry criteria. As a result, the majority of initial SSDI decisions are now based on these vocational criteria rather than on the severity of an applicant's health condition alone, twice the proportion as in 1990.

Claimants can appeal negative decisions to an administrative law judge (ALJ) who is permitted to take into consideration new evidence provided by the claimant. Appeals are becoming the norm, rather than the exception, more than doubling in a decade from 300,000 to in excess of 700,000 per year. These appealed decisions do not necessarily represent an improvement in the accuracy of the initial determinations. In three quarters of appeals, claimants are represented by lawyers and other advocates at the hearing, while taxpayers (by proxy through SSA or otherwise) are not allowed such representation or the ability to introduce new evidence. ALJ caseload pressure may favor quick decisions in favor of claimants, with claimants often brining additional alternative information to the appeal hearing not presented at the initial stage. Fully 60% of appeals result in the overturn of the earlier negative decision.

The Inherent Problems with SSDI as currently federally structured.

SSDI is financed by a flat-rate payroll tax, unlike UI and workers' compensation, which are employer experience rated. Employers do not face any additional costs beyond the flat tax for moving their workers into the SSDI program, nor do employees; therefore, there are no built-in checks on application filings.

In addition, applications to SSDI (as well as SSI) have only two outcomes-either rejected as not disabled; or accepted as totally disabled. But in reality, most applicants fall between these two extremes and the federal system provides no middle ground - for example, by reducing SSDI payments for temporary or partial disability; or making payments contingent upon participation in appropriate vocational rehabilitation; or incorporating a periodic *de novo* review of the disabling condition. Nor under the federal program is there a case manager, public or private, who is assigned to help improve vocational prospects before or after a determination is made. Many such changes could lower costs and improve life circumstances of those deemed eligible - yet none of these are options present in the current federal program.

The Inherent Problems with SSI as currently federally structured

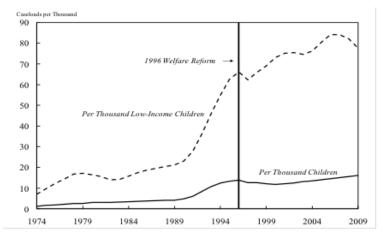
The working age applicant population for the SSI-disabled adults program, unlike SSDI, is more likely to have intermittent or no work history and in many ways are like other low income families served by TANF. For a family enrolled in TANF, adding an SSI adult or child to their case on average more than doubles the income received by the family, a sizeable incentive for pursuing enrollment.

In addition, states have incentives to encourage as many TANF recipients as possible to apply for either the SSI-disabled adults or disabled children's programs. Unlike TANF, SSI is fully federally funded and so benefit costs can be shifted away from TANF. Many states now pay for advocacy organizations to recruit applicants and facilitate enrollment into SSI, with appeals supported by publicly funded lawyers. Partly as a result, transitions from TANF into SSI have increased two and a half times (37% for children) over the period before welfare reform.

SSI-Disabled Children

The primary purpose of providing disability benefits has always been to provide income in the event a worker is unable to perform his or her employment duties. But the rationale for providing them to the non-disabled parent or parents of children with disabilities has been less clear. Increasingly, the SSI-disabled children's program has effectively become an income supplement to non-working families often receiving TANF or other welfare benefits. Because SSI-disabled children's program benefits are larger than TANF benefits and have no work requirements, single mothers have a financial interest in applying.

SSI-disabled children's caseloads per 1,000 children and especially per 1,000 low-income children have grown dramatically (see chart) not because of a growing health epidemic among poor children but dramatic changes in disability program policies.



Rise in Poor Children on SSI

Source: Burkhauser from SSA and US Census

The number of child on SSI ballooned after the Supreme Court Zebley decision in 1990, in which children could be deemed eligible if determined they exhibited limiting abilities to engage in age-appropriate behavior, such as attending school. After reports that some parents were coaching their children to act inappropriately so as to retain SSI benefits, Congress tightened the rules as part of 1996 welfare reforms. But after a brief dip (see chart above), allowances shifted toward other medical conditions that were also difficult to determine objectively, including mental conditions such as child hyperactivity. Applications based on these more subjective mental conditions have increased from only 5% in 1983 to more than 50% of all SSI child cases today.

Under its present structure, it is unclear how the current SSI cash transfer system helps child recipients prepare for a productive independent adult life and vocation after their eligibility ends at age 18. Inside the current federally managed system, most children are simply recommended through caseworkers to apply for SSI-disabled adults benefits once they age-out of the children's program. As a result, the vast majority of these children simply move into a permanent system of adult SSI dependency without experiencing the challenges and rewards of employment and independence.

The Secretary's Innovation Group Recommendation

As discussed above, the Federal government does not have the capability, capacity or management incentive to help the disabled improve their employment prospects, or otherwise maximize their human potential. Unlike the pro-work incentives inherent in welfare as reformed through TANF, the work discouraging incentives embedded in the federal SSDI/SSI system has led to excessive enrollment for benefits in lieu of work.

Comparison of Program Incentives for Personal Wellness and Work			
Federal Disability (SSI SSDI)	Welfare post – 1996 (TANF)		
Funds for benefits and administration are separate	Funds for benefits and administration are unified. Savings from reduced benefits due to closed cases from employment can be reprogrammed.		
Process driven	 Outcome driven – Four purposes of TANF: reducing the dependency of needy parents by promoting job preparation, work and marriage; preventing out-of-wedlock pregnancies; and 		

	encouraging the formation and maintenance of two-parent
	families.
	Assisting needy families so that their children can be cared for in their own homes.
No prevention	Focus on prevention. Example – Job search for immediate employment during TANF application period.
Focus on calculating limitations to employment	Focus on overcoming or accommodating limitations to employment.
Culture neutral Recipient holds autonomy over decision whether to go to work	Culture normative Decision to work is not recipient's alone to make. Society has an interest in work and family self- reliance.
Recipient bears no individual responsibility actions to improve personal circumstances	Requires specific personal actions, e.g. to engage in work activities for a number of hours per week; participate in substance abuse treatment etc.
 Uncoordinated interactions Physician – "I can't determine work capability, only severity of illness" Employer - "Only a doctor can determine if illness is sufficient to preclude work" State "Movement from welfare to SSI means they are off my plate" 	System response can be unified and seamless Example For welfare applicants and recipients who say they cannot work, NYC contracts with a Stay-at- Work vendor who moves applicants through a comprehensive biopsychosocial assessment to categorize work capabilities and move to highest level of work activity. Vendor is paid partly on performance outcomes.
Private profit incentive favors extended uncertainty (lawyers get percentage of back amount).	Private profit incentive to state contracted employment vendors is often based on payment for job placement and retention.
The Reach for Safety and Security Enrollment in lifetime cash benefit program	The Reach for Safety and Security Caseworkers communicate that security does not come from time-limited TANF, but through a basket of sources including wages, EITC, child care for working families, Food Stamps.
Life circumstances remain unchanged over time	Change and improvement possible through labor force attachment
Absence of experimentation	Fifty state programs with variety and shared knowledge

Secretary's Innovation Group

States are far better equipped to manage the true costs of disability. Under our recommendations, states **opting to transfer** either or both of the federal programs **would place new applicants and recipients** into their new state-managed SSI and SSDI systems. Under this plan, beneficiaries already enrolled in SSI/SSDI would remain in the federal system for the sake of simplicity.

SSI

A state-run SSI program would have many of the characteristics of TANF, with its principal objective to maximize work and economic independence, and with accrued savings reverting to the state for expanded supplementary services. This new state disability program will operate under similar incentives along with broad authority to manage new disability applications, enrollment and case management so long as it meets the general federal disability purpose.

Federal funding for the state-managed SSI system would be annually appropriated using a formula which provides the same amount of federal funds which would otherwise have been received under the old federal program. States that reduce their caseloads below estimated SSI expenditures under the old program would share in the savings 50/50 with the federal government. States that exceeded their estimated expenditures would likewise share these additional costs 50/50.

SSDI

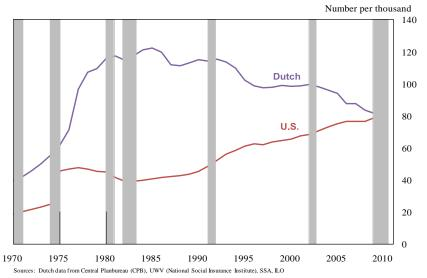
Under this reform, the SSDI program could run a separate program distinct from the existing state-managed workers' compensation program, but with certain parallel features, effective for those newly enrolled. State workers' compensation programs harness the private sector in rehabilitation interventions and incentivizes employers through experience rating. The new state system would be funded as now through payroll taxes or as states choose. If, as anticipated, the state-run system is less costly than the current federal program, these savings would accrue to the states.

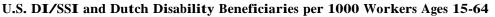
What could states do with new authority over disability programs?

Dutch example

Once known as the "sick country of Europe" for its runaway disability rolls, the Netherlands decided to fundamentally restructure its disability system. As can be Secretary's Innovation Group

seen in the chart below, the results have been impressive. The number of disability beneficiaries per 1,000 workers has declined significantly and without raising the rolls in other transfer programs, while the US has had opposite results.





Before the reforms, there was little relationship between the direct costs that employers bore for their workers coming onto the Dutch long-term disability program. Hence there was little incentive for employers to provide accommodation and rehabilitation to their workers who experienced the onset of a disability and little reason for their workers to comply with any such work-first initiatives. The Dutch reforms focused on reducing inflows onto long-term disability benefits by making employers more directly bear program costs, while at the same time requiring workers to cooperate with work-first efforts to keep them off the rolls as a condition of future consideration of disability enrollment.

To achieve this end, the reforms required all Dutch firms to fund the first two years of disability benefits to their workers and to pay an experience-rated disability tax based on the number of workers they subsequently moved onto the long-term Dutch disability insurance program. These reforms provided incentives for employers, who are in the best position to offer accommodation and rehabilitation, to do so in lieu of moving workers with disabilities onto cash transfers. Workers who do not cooperate with these work-first treatments are barred from receiving long-term disability benefits. Research shows that these reforms led to the development of a private sector

Sources: Dutch data from the Central Plan bureau (CPB), National Social Insurance Institute, and U.S. data from the Social Security Administration

market for disability insurance and the management of impaired workers, which is credited, in part, with a significant decline in inflows to their long-term disability cash benefit program.

Following the Dutch example, states could take any number of steps to help create a thriving private/public disability insurance market which, through the right financial incentives, focuses interventions on steps to employ or re-employ applicants for disability at the early stage when such efforts are most likely to be effective.

Workers' compensation example

Under our proposal, states could set up their own disability insurance system separate from workers' compensation systems, but potentially using certain features common to these existing systems. Workers' compensation is a state-mandated insurance program which provides indemnity or partial wage replacement, medical and rehabilitation benefits to employees who become injured or ill as a result of their employment. These mandated programs vary across states in terms of the level of benefits, which medical conditions are compensated, and which organizations are permitted to provide insurance. The focus of workers' compensation is on preventing injuries and the return to work, and it is financed almost exclusively by employers who have the incentive to manage the claim and return to work process with potential for significant cost savings. Lost work days under state managed workers' compensation programs have continued to decline over many years.

For SSDI - -

A state designed innovative program might include any of the following features, many of which are already common in workers' compensation:

- □ Provide for a state disability fund which is financed by experience-rated payroll tax (for large employers) rather than current flat tax to encourage employers to reduce their costs by investing in accommodation and rehabilitation where feasible. Use flat or experience limited payroll tax for small employers to reduce their risk.
- □ Mandate minimum long-term disability coverage levels and then allow businesses to shop for best value among private disability insurance providers. Additionally, permit a state owned and funded disability plan to compete with private providers.

- □ Create additional alternatives to permanent disability including temporary disability; partial disability; and time limited disability periodically renewable upon health need certification.
- □ Allow vocational rehabilitation agencies to compete for state contracts in which compensation is determined on the basis of agency performance in return to work.
- □ Upon application for disability, require a fixed period of intervention with a public or private disability manager to seek alternatives to enrollment in disability. The likelihood of change or recovery is greatest at the outset of a disabling event.
- □ Allow businesses to self-insure for disability claims if they meet certain state standards for coverage.
- □ Create portable partial income-replacement accounts with tax favored contributions from employers and employees.

For SSI

A state designed program might include any number of features, some for adults and others for children:

- □ For children, use funds which are currently distributed in the form of cash benefits to families, to instead be allocated for services to the child such as case management aimed at improving the child's adaptation and future outcomes, particularly in preparation for his integration into the labor force or post -secondary training and education at age 18.
- □ For adults, invest more in work-oriented assistance and target assistance to those most likely to join the labor force (i.e. less severely disabled). Allow states to require ongoing participation in vocational rehabilitation efforts as a condition of benefits for those whose employment prospects might be improved.
- □ Consider state EITC incentives which would improve the income available from work for the disabled and offset some of the disability benefit amount upon taking a job.