

**Collection Overview** 

# Designer Metals<sup>™</sup> Collection Overview



INSPIRING

Brilliance

Expansive assortment of sophisticated styles and striking finishes. Each piece is designed with thoughtful details to compose a dramatic statement for your home. It becomes an impressive visual narrative of pure brilliance. A perfect selection for the room that requires finesse with a touch of glamour.





- Great for stationary, baton draw or traversing draperies.
  - Rod pocket
  - Tab top
  - Tie top
  - Grommet
  - Pleated
  - Ripplefold<sup>™</sup>






#### Eight finial finishes





#### Designer Metals™ Finials at a Glance





- Estate<sup>™</sup> Traverse Rods
  - Available diameters 1 3/8" & 2"
  - Heavy duty weight bearing track
  - Custom lengths to the nearest 1/8"
  - Cord, Hand/ Baton, Baton Duplex or Kirsch with AMP<sup>™</sup> Motorization Operating Methods
  - Three configuration choices
    - Pleated with rings (2" diameter only)
    - Pleated
      - 16mm ball bearing carriers/ slides with three holes for easy pin adjustment and color coordinated
    - Ripplefold<sup>™</sup>
      - Two sided color coordinated pendants and color coordinated carriers





- Estate<sup>™</sup> Traverse Rods
  - Keystones to cover splice when needed.
    - All rods over 8 feet will be spliced.





- All Estate Traverse rods use color coordinating components to allow for a more design friendly application.
  - Cords, tension devices, carriers and track are all color coordinated.





- Two types of 1 3/8" stationary poles in seven finishes
  - 8 ft fixed width pole (brackets not included)
    - Cut or splice to create custom widths (splice pictured)
    - Ideal for hand drawn draperies with bypass accessories
  - Telescoping pole (standard brackets included)
    - Three sizes available; 36"-66", 66"-120" and 120"-180"







Decorative 1 3/8" Stationary Wall Brackets






Decorative 1 3/8" Stationary Ceiling Brackets





- Decorative 1 3/8" stationary brackets have Universal Extension bracketing options
  - For more information see the Designer Metals Brochure or Price Guide



- Inside Mount Socket
  - The Inside Mount Socket has a Quick-Click feature that allows you to mount the sockets as close to the top of the window sill as you like and still be able to insert the rod from the front to cut down on light gap from the top.



Full turn to allow rod to be inserted from front.



Rotate socket to support rod.



- Inside Mount Socket
  - The Inside Mount Socket also allows you to slide the rings over the socket to cut down on light gap from the sides.







- Stationary pole accessories
  - Two ring styles
    - 1 3/8" Transitional Ring
    - 1 3/8" Clip Ring
  - Standard Bracket
    - Single, Double and Bypass
  - Other accessories
    - 1 3/8" and 2" Swivel Sockets
    - Holdback Arm with Endcap
    - 4 1/2" Scarf Ring













- Stationary pole bypass accessories
  - 1 3/8" fixed width stationary poles & bypass accessories allow the drapery to be hand or baton drawn past a center support bracket
  - Fixed width poles can be spliced together to create custom lengths for any window size
  - Adjustable center bypass bracket allows c-rings to be drawn past the bracket

Accessories include the Bypass C-Ring and the 36" Bypass Baton with C-Clip









- Stationary Pole Accessories
  - Decorative holdbacks
    - Available in 3" and 4 ½" sizes
    - Contemporary Round
    - Transitional Square
    - Camber
    - Adjustable post arm














Experience more, visit kirsch.com