Orders, Shipping & Returns

Design Guidelines: Wall Hangings and Tea Towels

Spoonflower Wall Hangings and Tea Towels are printed on Linen Cotton Canvas and are sewn in-house by own Spoonflower team. The Tea Towels have a small fabric loop while the Wall Hangings arrive with solid beech wooden magnetic hangers for display purposes. And since these two products have the same dimensions, customers are encouraged to order Tea Towels for trading out as Wall Hangings whenever they like!

The following guidelines will ensure your designs will print and display properly on these products.

Product Basics

Creating Your Design

Uploading and Adding Tags

Both the Spoonflower Wall Hanging and Tea Towel are constructed to display

Product Basics

with portrait orientation, meaning taller than it is wide.



The Tea Towel has a small loop for hanging.

The Wall Hanging delivers with two sets of magnetic wooden bars measuring

Both finished products will measure 16" x 24" (40.64 cm x 60.96 cm).

18" (45.72 cm) long. This hardware


will not display a wall hanging in landscape orientation - wider than it is

- tall which means that vertical designs are the way to go
 will overlap 1.25" of fabric on both the top and bottom of the tapestry,
- leaving a visible design area of approximately 16" wide by 21.5" tall

While you must upload and save your designs at the dimensions of 27" \times 18",

Creating Your Design

the finished hems and installation features will reduce the overall size of your design. Ensure that your art falls within the DESIGN SAFE ZONES as shown below.

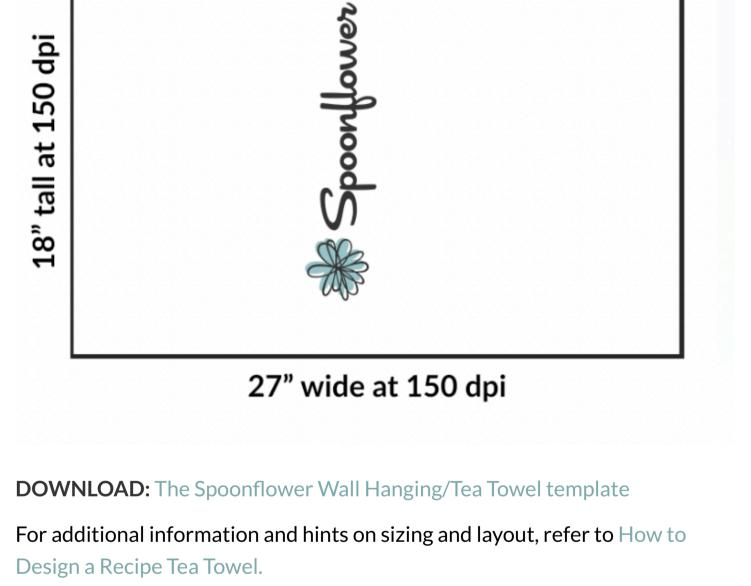


Create your file at 4050 pixels wide x 2700 pixels tall for an upload of 27" x 18" at 150 dpi

overlapped by a hanger

- Orient your design so that the top is on the left side of the design file
 Extend the background color or pattern all the way to the edge
- Keep main design details centered within the DESIGN SAFE ZONE (14.5" x 21.5") to guarantee no details are sewn over during construction or

The finished Wall Hanging shown at the top of this article was uploaded to the Spoonflower site in the rotated format show below. The black borders are not a part of the design, and only included for visual reference.



Uploading and Adding Tags

While you will upload this design like any other design for the Marketplace, you must also add the tag **sfrotate** within the Marketing & Selling section on each the design page. This important step

Scroll down the design preview page to find the following:

Marketing & Selling

20-character limit

Tags are words or phrases that describe your design. The more relevant tags you use,

• alerts our program to rotate your design 90° clockwise when displaying it

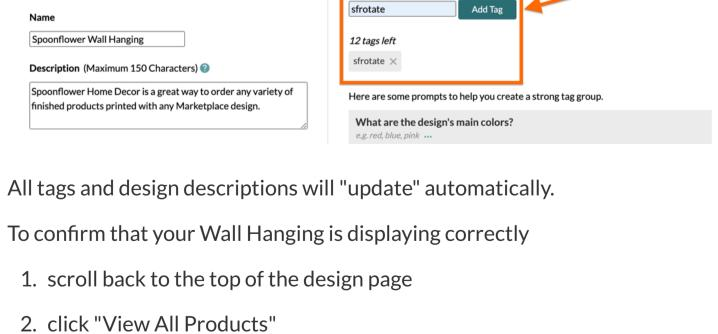
Details

Tags

Collections

Tags are very important! 13 are available, 3 of which are required.

• ensures it will print in the proper orientation when it is ordered



click "View All Products"
 scroll down the "All Products" page to find the item in "Living & Dining"

If something is off, come back to the design product page and confirm:
the orientation of your design in the image preview window is laying on

in the Marketplace

Spoonflower Home Textiles ×

its side, top to the left
 sfrotate is correctly spelled and formatted

If there is still an issue, Contact Spoonflower Help for guidance.

Once you have uploaded this design, you are free to order your own Wall Hanging or Tea Towel. If you want to sell your design in the Marketplace, you must complete seller verification and then proof the design before making it for sale. And don't worry! With the correct tags customers will only be able to

purchase your creation on the proper products.

See Also: How to Design a Recipe Tea Towel

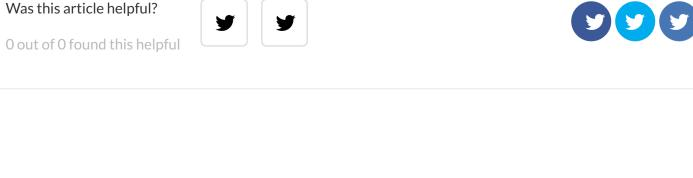
Contact Us

Returns & Exchanges

Payment Methods

Subscribe to our Emails

See Also: New! Home Decor: Wall Hangings





© 2008-2018 Sp

1 Back to Top

Press

Jobs

Social Responsibility

About Us

Terms of Service
Seller Agreement

PRO Terms of Service

Privacy