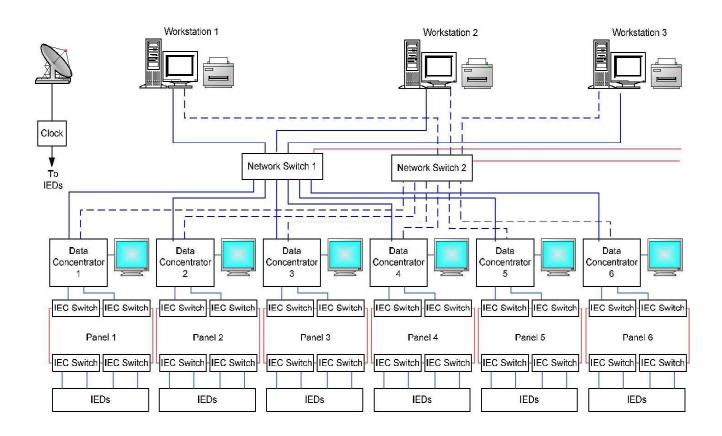


OTHER NETWORK CONSIDERATIONS

- Factors to be considered when Selecting Network Topology
 - Availability
 - Suitability
 - Initial cost
 - Lifetime Cost
 - Diagnostic ease
 - Data transfer rates
 - Protocol Dependencies
 - Network Segregation
- The network architecture implemented in the IGSTPP is a combination of ring and star topologies.
- The IEDs are linked to substation-rated managed Ethernet switches connected in a ring topology
- The number of IEDs, the network is divided into six Ethernet ring networks, with a data concentrator collecting IEC 61850 reports from approximately 100 relays.



Network Architecture at IGSTPP





Network Topologies

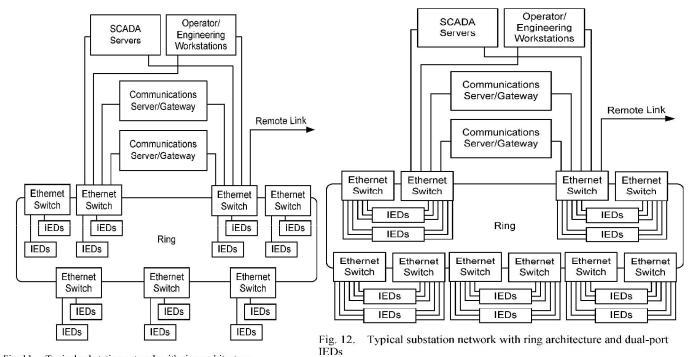


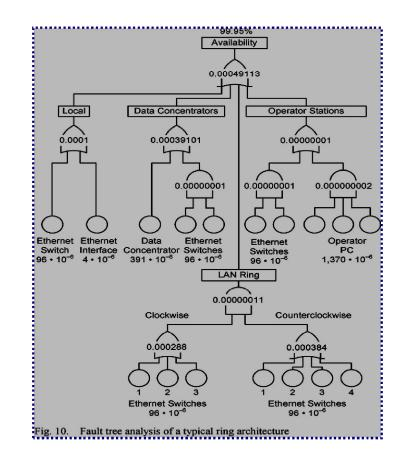
Fig. 11. Typical substation network with ring architecture



Fault Trees

Designers can use fault trees to determine the Failure rate of a combination of components Given the unavailability of the components in a system, fault trees are useful to calculate the unavailable

Given the Unavailability of the components in a system, Fault Trees are Useful to Calculate the Unavailability of the system







TAB Elapsed Time for an IEEE the Physica	
Medium	Time to Traverse a Link
CAT 5e and CAT 6 cables	0.55 µs per 100 m
Glass fiber optics	0.49 µs per 100 m
Wireless	0.33 µs per 100 m



Smart Grid

A journey

into

Transmission Automation

Presentation by Nutan Mishra Manager Load Despatch & Communication Department

PRESENTATION FLOW



- POWERGRID
- Indian Power Sector Overview
- Smart Grid
- Initiatives by POWERGRID
- About PMU & WAMs
- Road Map & Pilot Projects

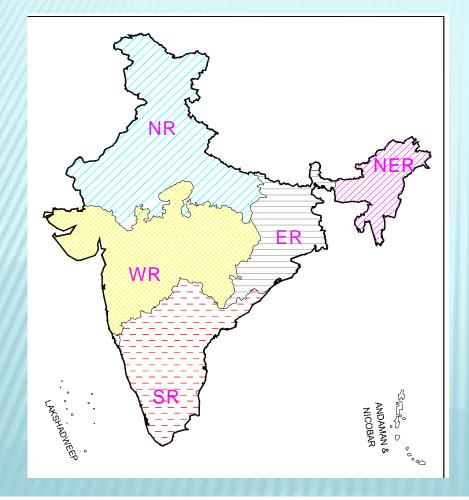
POWERGRID



A listed Company with public holding of 13.64% and balance by Government of India.

- Conferred with Navratna status in May '2008
- Transmission Network (as on 31.12.2009)
 - about 73,950 Ckt. Kms.,
 - 124 Sub-Stations,
 - about 82,100 MVA
- Carries about 45% of Country's electric power
- Network availability > 99%

Present Power Scenario



मावरविग्र

Installed Capacity – 156,092 MW

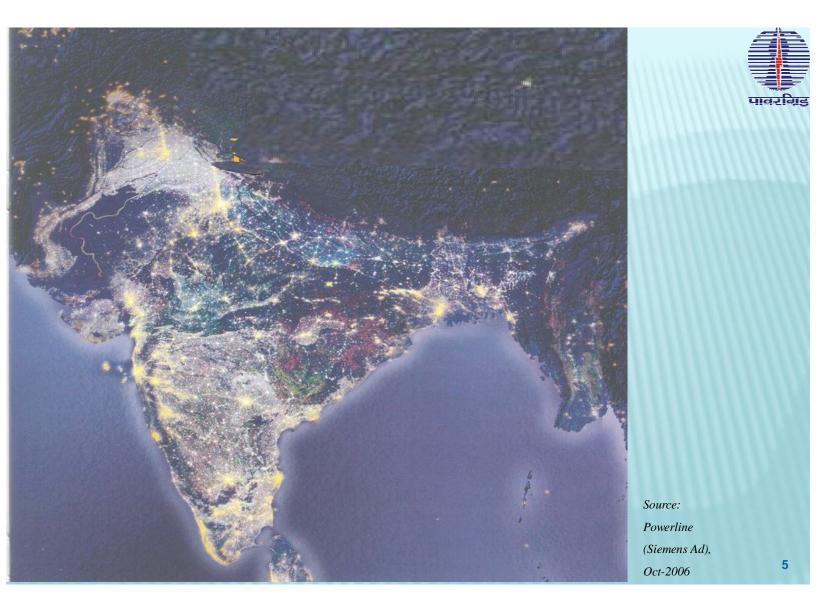
Peak Demand: 111,000MW

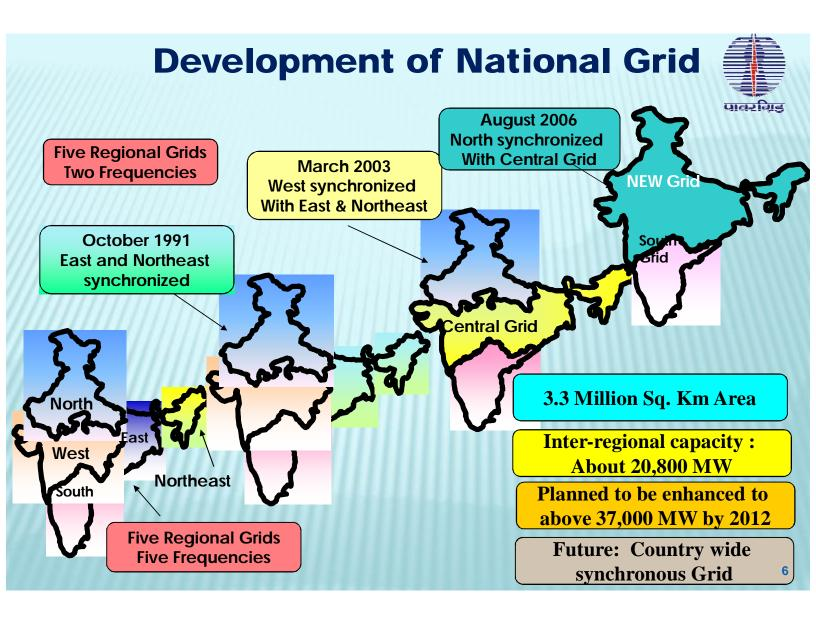
Peak Deficit – 12%

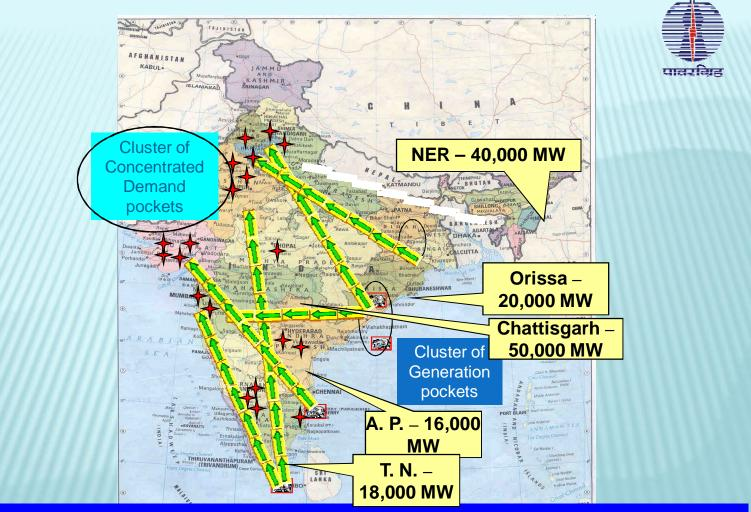
Energy Deficit – 11%

Per Capita consumption –672 unit

Growth rate – 8% per annum

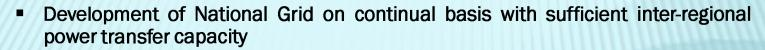






Bulk Power transfer over long distance through Strong National Electricity Grid necessary





Planned to enhance the capacity progressively to about 75000 MVA by 2017.

