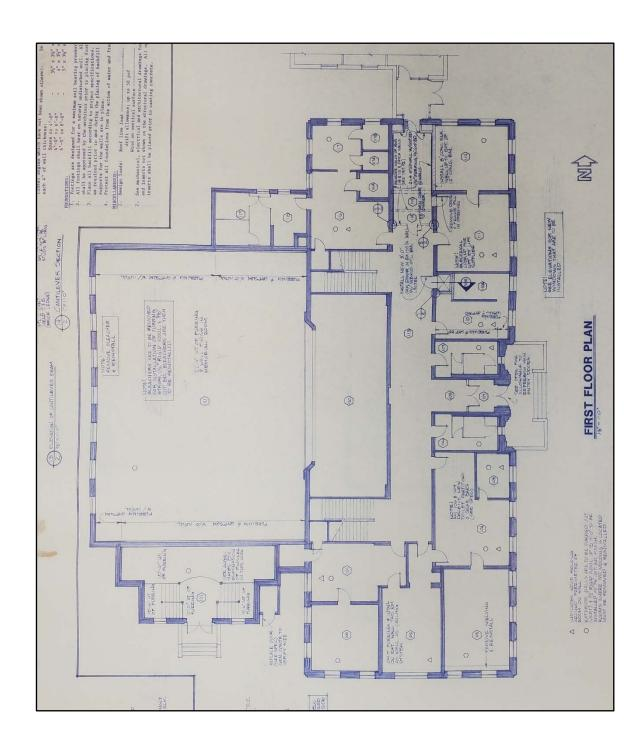


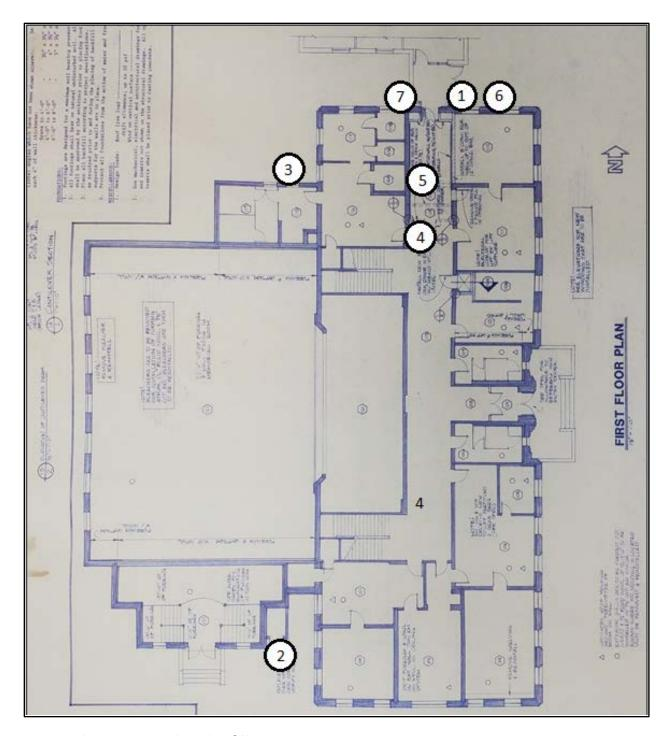
Doors and Security

Exterior Doors




- 1. Door removal and infill
- 2. Door replacement Commercial insulated steel exterior door with keyed and keyless (card reader) entry
- 3. Door replacement Commercial insulated steel exterior door with keyed and keyless (card reader) entry





- 1. Exterior door removal and infill
- 2. Door replacement Commercial insulated steel exterior door with keyed and keyless (card reader) entry
- 3. Door replacement Commercial insulated steel exterior door with keyed and keyless (card reader) entry
- 4. Door replacement Commercial insulated steel interior door with keyed and keyless (card reader) entry (basement, no map available)
- 5. Door replacement Commercial insulated steel interior door with keyed and keyless (card reader) entry (basement, no map available)
- 6. Add keyed and keyless (card reader) entry
- 7. Add keyed and keyless (card reader) entry






Door 1 Exterior

Remove and infill


Door 1 Interior





Door 2 Exterior Door 2 Interior
Remove and replace with commercial insulated steel exterior door with keyed and keyless entry





Door 3 Exterior Door 3 Interior
Remove and replace with commercial insulated steel exterior door with keyed and keyless entry






Door 4 Interior Mechanical Room Door 5 Interior IT Room
Remove and replace both with commercial insulated steel interior door with keyed and keyless entry



6: Keyless entry



7: Keyed and keyless Entry