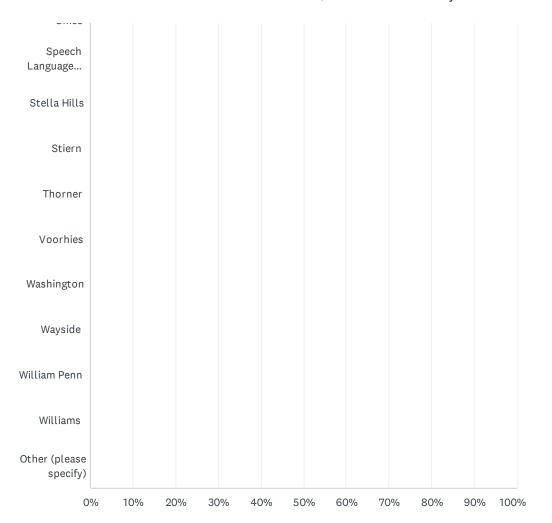
Q1 School Site (If you work at multiple sites choose your home site OR complete a survey for each site at which you spend significant time.)

Answered: 11 Skipped: 0

		Answere	eu. II	Бкірре	u. U		
Casa Loma							
Cato							
Chavez							
Chipman							
College Hts							
Compton							
Curran							
Downtown							
Ed Center							
Eissler							
Emerson							
Evergreen							
Fletcher							
Frank West							
Franklin							
Fremont							
Garza							
Harding							



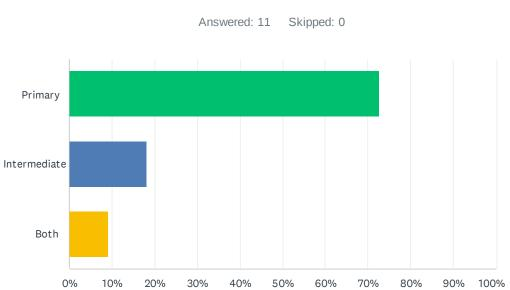


Casa Loma0.00%0Cato0.00%0Chavez0.00%0Chipman0.00%0Compton0.00%0Compton0.00%0Comton0.00%0Exerson0.00%0Exerson0.00%0Frenont0.00%0Frenont0.00%0Frenont0.00%0Frenont0.00%0Frenont0.00%0Gara0.00%0Index Jama0.00%0Frenont0.00%0Cara0.00%0Index Jama0.00%0Index Jama	ANSWER CHOICES	RESPONSES	
Chavez 0.00% 0 Chipman 0.00% 0 College His 0.00% 0 Compton 0.00% 0 Curran 0.00% 0 Downtown 0.00% 0 Ed Center 0.00% 0 Eissler 0.00% 0 Evergreen 0.00% 0 Franktin 0.00% 0 Franktin 0.00% 0 Franktin 0.00% 0 Franktin 0.00% 0 Horace Mann 0.00% 0 Iopfellow 0.00% 0 Musey 0.00% 0 Musey 0.00% 0 Nonequict 0.00% 0 Nonequict 0.00% 0 Keinley 0.00% 0 Kotas 0.00% 0 Nonequict 0.00% 0 Keinley 0.00% 0 Note 0.00%<	Casa Loma	0.00%	0
Chipman 0.00% 0 Collogo His 0.00% 0 Compton 0.00% 0 Curan 0.00% 0 Ed Center 0.00% 0 Ed Serier 0.00% 0 Ererson 0.00% 0 Frender 0.00% 0 Harling 0.00%	Cato	0.00%	0
Colege His 0.00% 0 Compton 0.00% 0 Curran 0.00% 0 Downtown 0.00% 0 Ed Center 0.00% 0 Eissler 0.00% 0 Ewergreen 0.00% 0 Frank West 0.00% 0 Frank West 0.00% 0 Fremort 0.00% 0 Garza 0.00% 0 Harding 0.00% <td>Chavez</td> <td>0.00%</td> <td>0</td>	Chavez	0.00%	0
Compton00%0Curran00%0Downtown00%0Ed Center00%0Eissler00%0Evergeen000%0Frank West00%0Franklin00%0Franklin00%0Harding00%0Horce Mann00%0Horce Mann00%0Horce Mann00%0Horce Mann00%0Horce Mann00%0Horce Mann00%0Horken <td>Chipman</td> <td>0.00%</td> <td>0</td>	Chipman	0.00%	0
Curran 000% 0 Downtown 000% 0 Ed Center 000% 0 Eisler 000% 0 Ewerson 000% 0 Evergreen 000% 0 Frank West 000% 0 Frank West 000% 0 Frank In 000% 0 Frankin 000% 0 Harding 000% 0 Harding 000% 0 Horace Mann 00% 0 Iordeflow 00% 0 Mikiney 0	College Hts	0.00%	0
Downtown 0.00% 0 Ed Center 0.00% 0 Eissler 0.00% 0 Emerson 0.00% 0 Evergreen 0.00% 0 Frank West 0.00% 0 Frank West 0.00% 0 Frank West 0.00% 0 Frank Im 0.00% 0 Garza 0.00% 0 Harris 0.00% 0 Horace Mann 0.00% 0 Longfellow 0.00% 0 McKinley 0.00% 0 Musey 0.00% 0 Nusey 0.00% 0 Noble 0.00% 0 Noble 0.00% 0	Compton	0.00%	0
Ed Center 0.00% 0 Eiser 0.00% 0 Emerson 0.00% 0 Evergreen 0.00% 0 Fletcher 100.00% 10 Franklin 0.00% 0 Frenont 0.00% 0 Garza 0.00% 0 Harding 0.00% 0 Hordee Mann 0.00% 0 Hordee Mann 0.00% 0 Longfellow 0.00% 0 Muther 0.00% 0 Muther 0.00% 0 Morte 0.00% 0 Hordee Mann 0.00% 0 Muther 0.00%	Curran	0.00%	0
Eissler 0.00% 0 Einerson 0.00% 0 Evergreen 0.00% 0 Fletcher 100.00% 11 Frank West 0.00% 0 Frenklin 0.00% 0 Frenklin 0.00% 0 Franklin 0.00% 0 Garza 0.00% 0 Harding 0.00% 0 Horace Mann 0.00% 0 Jefterson 0.00% 0 Longfeltow 0.00% 0 McKinley 0.00% 0 Mursey 0.00% 0 Nichols 0.00% 0 Nurses 0.00% 0	Downtown	0.00%	0
Emerson 0.00% 0 Evergreen 0.00% 0 Fletcher 00.00% 10 Frank West 0.00% 0 Franklin 0.00% 0 Fremont 0.00% 0 Garza 0.00% 0 Harding 0.00% 0 Harding 0.00% 0 Horace Mann 0.00% 0 Longfellow 0.00% 0 Kkinley 0.00% 0 Mursey 0.00% 0 Nichols 0.00% 0 Notel 0.00% 0	Ed Center	0.00%	0
Evergreen 0.00% 0 Fletcher 100.00% 11 Frank West 0.00% 0 Franklin 0.00% 0 Franklin 0.00% 0 Garza 0.00% 0 Harding 0.00% 0 Harris 0.00% 0 Horace Mann 0.00% 0 Longfellow 0.00% 0 McKinley 0.00% 0 MLK 0.00% 0 Musey 0.00% 0 Nuses 0.00% 0 Nuses 0.00% 0	Eissler	0.00%	0
Fletcher 100.00% 11 Frank West 0.00% 0 Franklin 0.00% 0 Fremont 0.00% 0 Gaza 0.00% 0 Harding 0.00% 0 Hort 0.00% 0 Longtellow 0.00% 0 McKinley 0.00% 0 MLK 0.00% 0 Munsey 0.00% 0 Nichols 0.00% 0 Noble 0.00% 0 Nurses 0.00% 0 Nurses 0.00% 0	Emerson	0.00%	0
Frank West 0.00% 0 Franklin 0.00% 0 Fremont 0.00% 0 Garza 0.00% 0 Harding 0.00% 0 Hort 0.00% 0 Longfellow 0.00% 0 McKinley 0.00% 0 Mt.Vernon 0.00% 0 Nurses 0.00% 0 Nurses 0.00% 0 Nurses 0.00% 0	Evergreen	0.00%	0
Franklin 0.00% 0 Fremont 0.00% 0 Garza 0.00% 0 Harding 0.00% 0 Harding 0.00% 0 Harris 0.00% 0 Horace Mann 0.00% 0 Hort 0.00% 0 Jefferson 0.00% 0 Longfellow 0.00% 0 McKinley 0.00% 0 MLK 0.00% 0 Nichols 0.00% 0 Nichols 0.00% 0 Nurses 0.00% 0 Nurses Intermediate 0.00% 0	Fletcher	100.00%	11
Fremont 0.00% 0 Garza 0.00% 0 Harding 0.00% 0 Harris 0.00% 0 Horace Mann 0.00% 0 Horace Mann 0.00% 0 Horace Mann 0.00% 0 Jefferson 0.00% 0 Longfellow 0.00% 0 McKinley 0.00% 0 MLK 0.00% 0 Munsey 0.00% 0 Noble 0.00% 0 Nurses 0.00% 0 Nurses Intermediate 0.00% 0	Frank West	0.00%	0
Garza 0.00% 0 Harding 0.00% 0 Harris 0.00% 0 Horace Mann 0.00% 0 Horace Mann 0.00% 0 Jefferson 0.00% 0 Longfellow 0.00% 0 McKinley 0.00% 0 MLK 0.00% 0 Mit.Vernon 0.00% 0 Nichols 0.00% 0 Nurses 0.00% 0 Outers Intermediate 0.00% 0	Franklin	0.00%	0
Harding 0.00% 0 Harris 0.00% 0 Horace Mann 0.00% 0 Hort 0.00% 0 Jefferson 0.00% 0 Longfellow 0.00% 0 McKinley 0.00% 0 MLK 0.00% 0 Musey 0.00% 0 Nichols 0.00% 0 Nuses 0.00% 0 Owens Intermediate 0.00% 0	Fremont	0.00%	0
Harris 0.00% 0 Horace Mann 0.00% 0 Hort 0.00% 0 Jefferson 0.00% 0 Longfellow 0.00% 0 McKinley 0.00% 0 MLK 0.00% 0 Musey 0.00% 0 Nichols 0.00% 0 Nuses 0.00% 0 Nurses 0.00% 0 Owens Intermediate 0.00% 0	Garza	0.00%	0
Horace Mann 0.00% 0 Hort 0.00% 0 Jefferson 0.00% 0 Longfellow 0.00% 0 McKinley 0.00% 0 MLK 0.00% 0 Mursey 0.00% 0 Nichols 0.00% 0 Nuble 0.00% 0 Nurses 0.00% 0 Owens Intermediate 0.00% 0	Harding	0.00%	0
Hort 0.00% 0 Jefferson 0.00% 0 Longfellow 0.00% 0 McKinley 0.00% 0 MLK 0.00% 0 Mt.Vernon 0.00% 0 Nichols 0.00% 0 Nursey 0.00% 0 Noble 0.00% 0 Owens Intermediate 0.00% 0	Harris	0.00%	0
Jefferson 0.00% 0 Longfellow 0.00% 0 McKinley 0.00% 0 MLK 0.00% 0 Mt.Vernon 0.00% 0 Munsey 0.00% 0 Nichols 0.00% 0 Nurses 0.00% 0 Owens Intermediate 0.00% 0	Horace Mann	0.00%	0
Longfellow 0.00% 0 McKinley 0.00% 0 MLK 0.00% 0 Mt.Vernon 0.00% 0 Munsey 0.00% 0 Nichols 0.00% 0 Noble 0.00% 0 Nurses 0.00% 0 Owens Intermediate 0.00% 0	Hort	0.00%	0
McKinley 0.00% 0 MLK 0.00% 0 Mt.Vernon 0.00% 0 Munsey 0.00% 0 Nichols 0.00% 0 Noble 0.00% 0 Nurses 0.00% 0 Owens Intermediate 0.00% 0	Jefferson	0.00%	0
MLK 0.00% 0 Mt.Vernon 0.00% 0 Munsey 0.00% 0 Nichols 0.00% 0 Noble 0.00% 0 Nurses 0.00% 0 Owens Intermediate 0.00% 0	Longfellow	0.00%	0
Mt. Vemon 0.00% 0 Munsey 0.00% 0 Nichols 0.00% 0 Noble 0.00% 0 Nurses 0.00% 0 Owens Intermediate 0.00% 0	McKinley	0.00%	0
Munsey 0.00% 0 Nichols 0.00% 0 Noble 0.00% 0 Nurses 0.00% 0 Owens Intermediate 0.00% 0	MLK	0.00%	0
Nichols 0.00% 0 Noble 0.00% 0 Nurses 0.00% 0 Owens Intermediate 0.00% 0	Mt.Vernon	0.00%	0
Noble 0.00% 0 Nurses 0.00% 0 Owens Intermediate 0.00% 0	Munsey	0.00%	0
Nurses 0.00% 0 Owens Intermediate 0.00% 0	Nichols	0.00%	0
Owens Intermediate 0.00% 0	Noble	0.00%	0
	Nurses	0.00%	0
Owens Primary 0.00% 0	Owens Intermediate	0.00%	0
	Owens Primary	0.00%	0

Pauly	0.00%	0
Pioneer	0.00%	0
Rafer Johnson	0.00%	0
Roosevelt	0.00%	0
Sequoia	0.00%	0
Sierra	0.00%	0
Special Ed Office	0.00%	0
Speech Language Pathologist	0.00%	0
Stella Hills	0.00%	0
Stiern	0.00%	0
Thorner	0.00%	0
Voorhies	0.00%	0
Washington	0.00%	0
Wayside	0.00%	0
William Penn	0.00%	0
Williams	0.00%	0
Other (please specify)	0.00%	0
Total Respondents: 11		

#

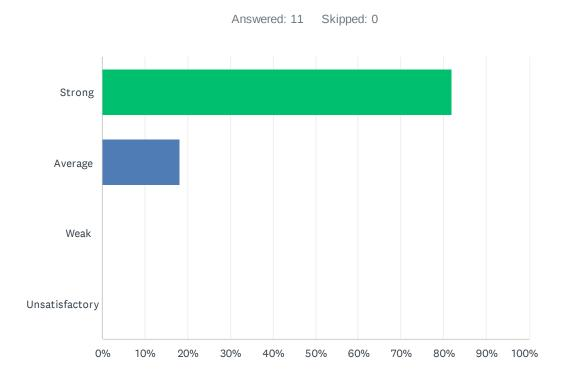
OTHER (PLEASE SPECIFY) There are no responses. DATE



Q2 Instructional	Grade	Level or	Support	Services
------------------	-------	----------	---------	----------

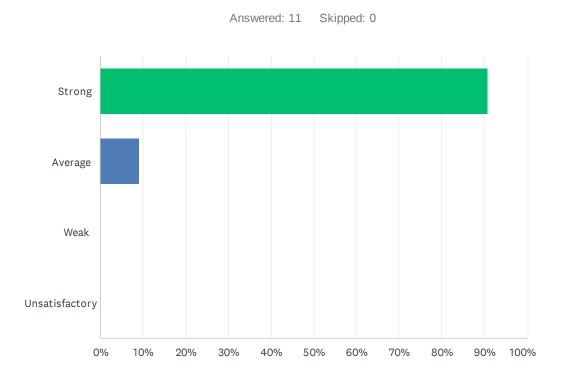
ANSWER CHOICES	RESPONSES	
Primary	72.73%	8
Intermediate	18.18%	2
Both	9.09%	1
TOTAL		11

Q3 Site administration is sensitive to the needs of students, staff, and the community.



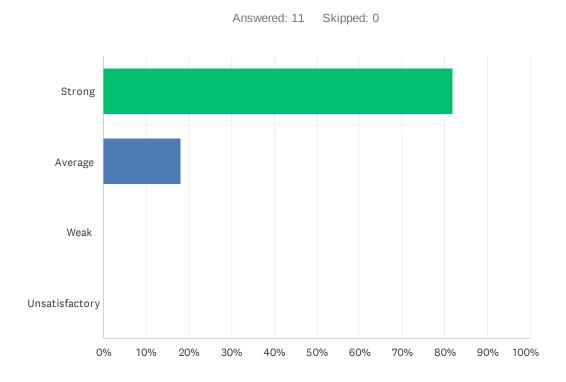
ANSWER CHOICES	RESPONSES
Strong	81.82% 9
Average	18.18% 2
Weak	0.00% 0
Unsatisfactory	0.00% 0
TOTAL	11

Q4 Site administration treats staff with respect; you feel like a valued member of a team.



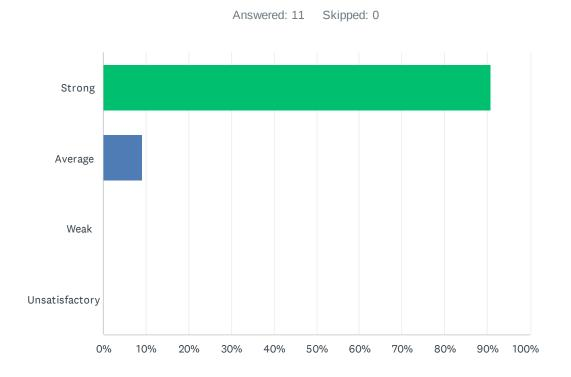
ANSWER	CHOICES	RESPONSES		
Strong		90.91%		10
Average		9.09%		1
Weak		0.00%		0
Unsatisfac	tory	0.00%		0
TOTAL				11
#	COMMENT		DATE	
1	Like all admin they have favorites which they treat better than the	e rest.	4/28/2022 9:58 AM	

Q5 Site administration conducts classroom visits /ZOOM visits in the least disruptive manner and leaves timely feedback (within 24 hours).



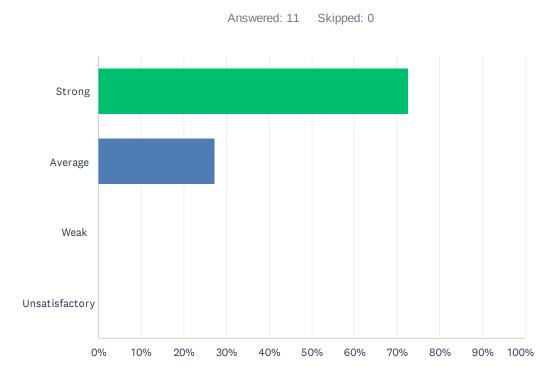
ANSWEF	CHOICES	RESPONSES		
Strong		81.82%		9
Average		18.18%		2
Weak		0.00%		0
Unsatisfa	ctory	0.00%		0
TOTAL				11
#	COMMENT:		DATE	
	There are no responses.			

Q6 Site administration follows the contract and respects personal rights.



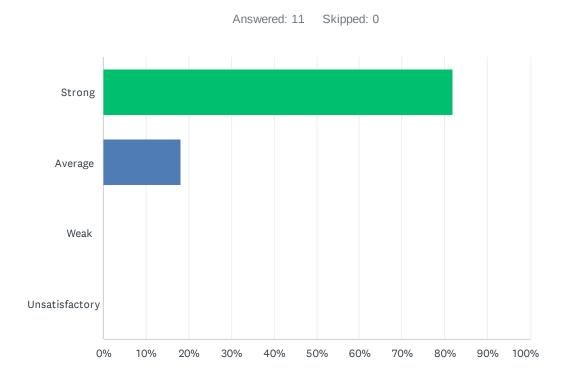
ANSWER CHOICES	RESPONSES	
Strong	90.91%	10
Average	9.09%	1
Weak	0.00%	0
Unsatisfactory	0.00%	0
TOTAL		11

Q7 Administration utilizes staff according to their job description (ie. Coaches, APL's, Specialists & Staff).



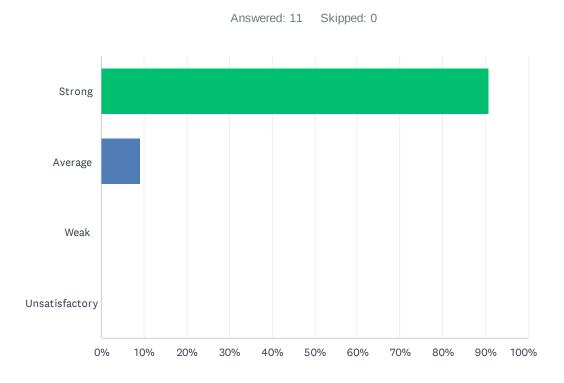
ANSWER C	HOICES	RESPONSES		
Strong		72.73%		8
Average		27.27%		3
Weak		0.00%		0
Unsatisfacto	ory	0.00%		0
TOTAL				11
#	COMMENT		DATE	
1 This has been a weird year. As support staff have been called on to sub a lot. But I know my Admin is doing the best she can			2/8/2022 8:48 PM	

Q8 Administration maintains open communication with staff, parents, and students.



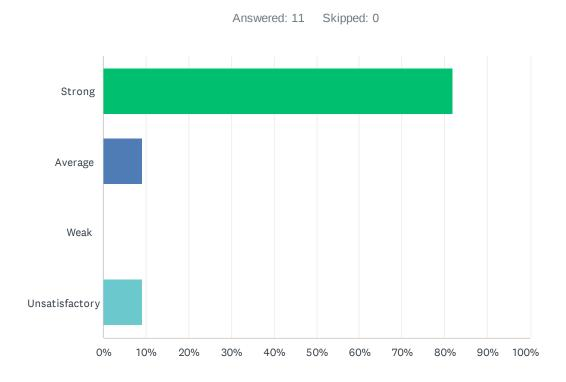
ANSWER CHOICES	RESPONSES
Strong	81.82% 9
Average	18.18% 2
Weak	0.00% 0
Unsatisfactory	0.00% 0
TOTAL	11

Q9 Administration supports staff against attacks and criticism from parents.



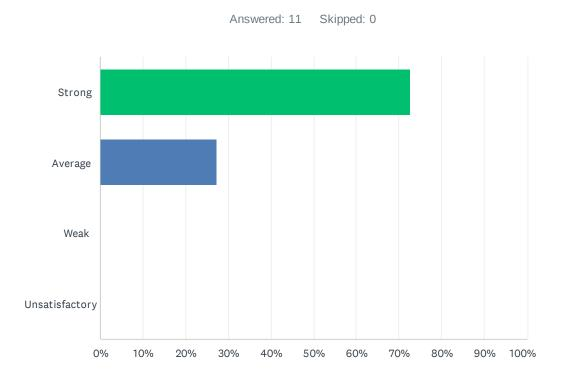
ANSWER CHOICES	RESPONSES
Strong	90.91% 10
Average	9.09%
Weak	0.00%
Unsatisfactory	0.00%
TOTAL	11

Q10 Site administration treats all teachers equally; there is no preferential treatment.



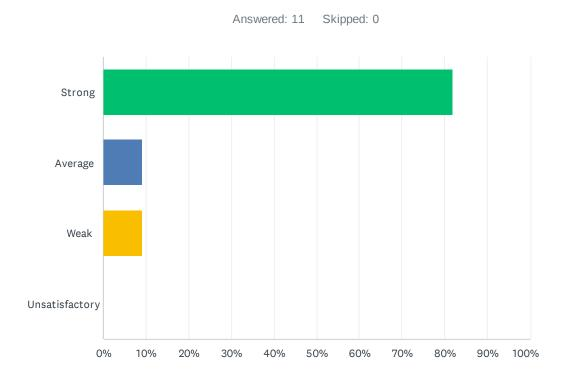
ANSWER C	HOICES	RESPONSES		
Strong		81.82%		9
Average		9.09%		1
Weak		0.00%		0
Unsatisfacto	ory	9.09%		1
TOTAL				11
#	COMMENT		DATE	
1	They have favorites which they allow them to do things others cannot or they look the other way.		4/28/2022 9:58 AM	

Q11 Administration supports classroom discipline procedures and follows District discipline guidelines.



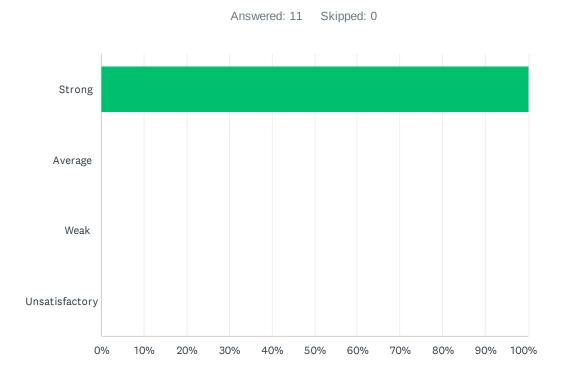
ANSWER CHOICES		RESPONSES			
Strong		72.73%		8	
Average		27.27%		3	
Weak		0.00%		0	
Unsatisfactory		0.00%		0	
TOTAL					11
#	COMMENTS			DATE	
	There are no responses.				

Q12 The administration has been supportive and minimized additional stress.



ANSWER CHOICES		RESPONSES			
Strong		81.82%		9	
Average		9.09%		1	
Weak		9.09%		1	
Unsatisfactory		0.00%		0	
TOTAL					11
#	COMMENT			DATE	
	There are no responses.				

Q13 Administration has communicated expectations and information during the COVID pandemic.



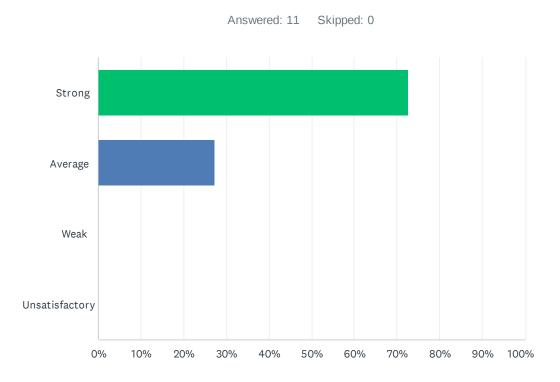
ANSWER CHOICES		RESPONSES			
Strong			100.00%		11
Average			0.00%		0
Weak			0.00%		0
Unsatisfactory		0.00%		0	
TOTAL					11
#	COMMENT			DATE	
	There are no responses.				

Q14 Does your administrator impact the working conditions, positively or negatively, at your worksite?

Answered: 9 Skipped: 2

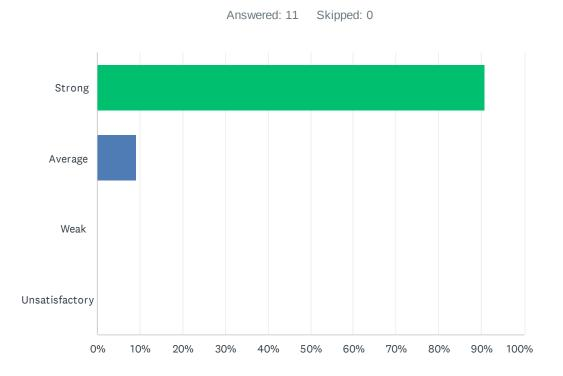
#	RESPONSES	DATE
1	Mostly positive.	2/18/2022 9:58 PM
2	Positively	2/18/2022 1:55 PM
3	Positively	2/9/2022 7:45 AM
4	My administrator has been a rock star during this pandemic and has definitely impacted working conditions in a positive way. I have never seen an administrator work as hard as she does. I feel good knowing that she is steering our ship, especially during this pandemic.	2/9/2022 5:05 AM
5	Positively	2/8/2022 8:48 PM
6	Very positive. She is always kind and shows respect and care for us as individuals. Much more than I can say about our previous administrator.	2/8/2022 8:06 PM
7	Positively	2/8/2022 7:59 PM
8	Denise is a positive, bright light at our school. She is fair, extremely knowledgeable, and tries her best to make our job easier.	1/27/2022 7:46 AM
9	Positively	1/26/2022 12:18 PM

Q15 Site staff is involved in setting school policies and budgetary priorities.



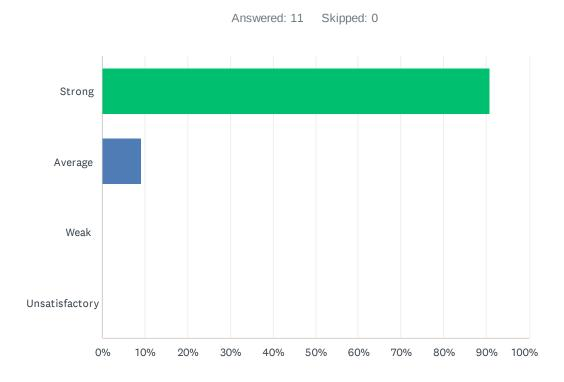
ANSWER CHOICES	RESPONSES	
Strong	72.73% 8	
Average	27.27% 3	
Weak	0.00% 0	
Unsatisfactory	0.00% 0	
TOTAL	11	

Q16 Site meetings are productive and not excessive.



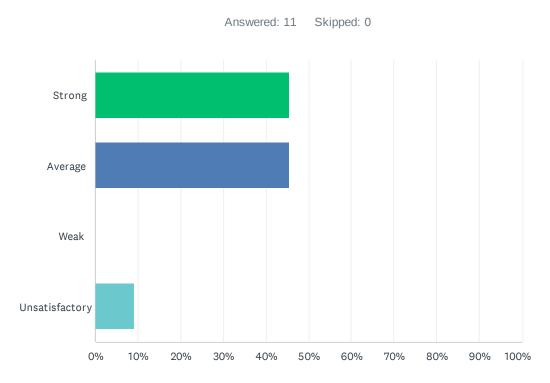
ANSWER CHOICES		RESPONSES			
Strong			90.91%		10
Average		9.09%		1	
Weak	Weak		0.00%		0
Unsatisfactory		0.00%		0	
TOTAL				11	
#	COMMENT			DATE	
	There are no responses.				

Q17 During Covid, meetings have not been excessive and have been productive.



ANSWER CHOICES		RESPONSES			
Strong		90.91%		10	
Average			9.09%		1
Weak		0.00%		0	
Unsatisfactory		0.00%		0	
TOTAL					11
#	COMMENT			DATE	
	There are no responses.				

Q18 My site receives daily consecutive uninterrupted planning/preparation time. (30 minutes / 40 minutes)



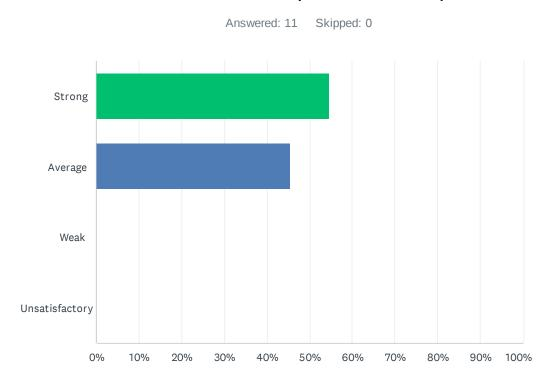
ANSWER CHOICES	RESPONSES	
Strong	45.45%	5
Average	45.45%	5
Weak	0.00%	0
Unsatisfactory	9.09%	1
TOTAL		11
# COMMENT	DATE	

2/8/2022 8:01 PM

Yes with the exception of isp	2/8/2022

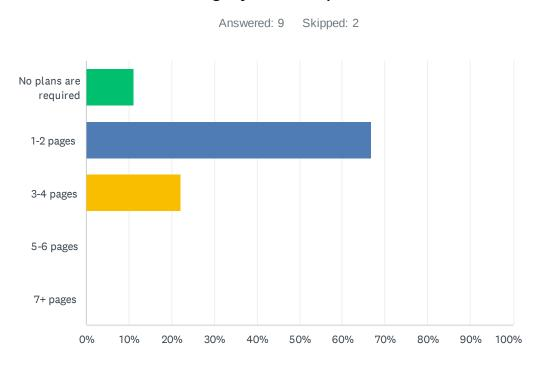
1

Q19 Staff is given time to input district required data (ie. Benchmarks, Dibels, CFAs, Report Cards, etc).



ANSWER CHOICES	RESPONSES	
Strong	54.55% 6	
Average	45.45% 5	
Weak	0.00% 0	
Unsatisfactory	0.00% 0	
TOTAL	11	

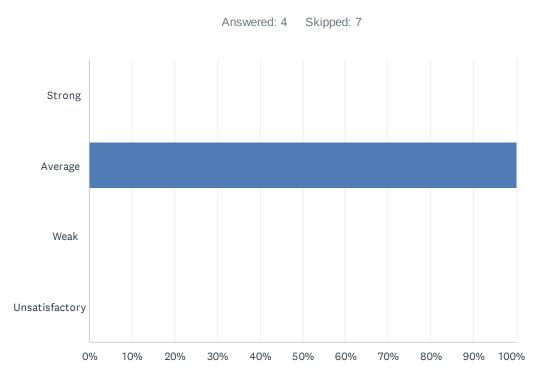
Q20 Teachers are required to submit complete, but not excessively lengthy lesson plans.



ANSWER CHOICES	RESPONSES	
No plans are required	11.11%	1
1-2 pages	66.67%	6
3-4 pages	22.22%	2
5-6 pages	0.00%	0
7+ pages	0.00%	0
TOTAL		9

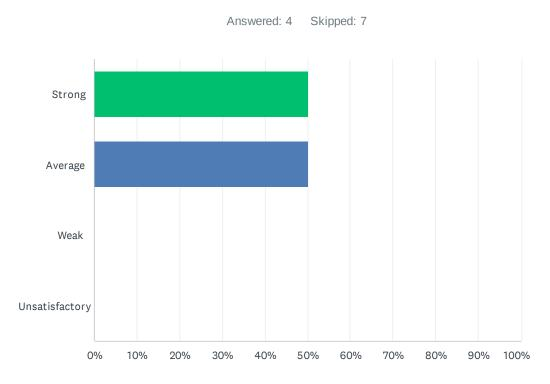
#	COMMENT	DATE
1	Reasonable	2/18/2022 1:56 PM
2	We submit plans on a rotating schedule but there is no length requirement.	2/9/2022 5:06 AM
3	We turn them in but there is no set page requirement.	2/8/2022 8:01 PM

Q21 The Special Education Department is assisting you with your questions, problems, and concerns.



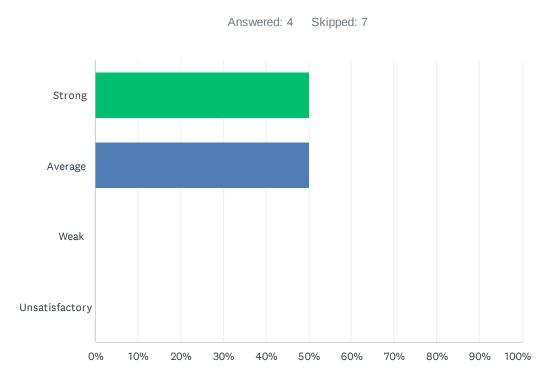
ANSWER CHOICES	RESPONSES	
Strong	0.00%	0
Average	100.00%	4
Weak	0.00%	0
Unsatisfactory	0.00%	0
TOTAL		4

Q22 Special Education class size is balanced within each program to ensure student safety and individualized instruction.



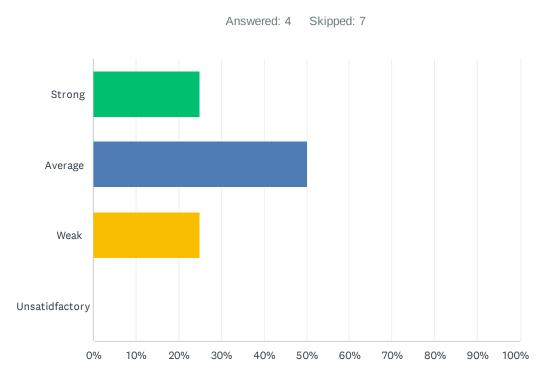
ANSWER CHOICES	RESPONSES	
Strong	50.00%	2
Average	50.00%	2
Weak	0.00%	0
Unsatisfactory	0.00%	0
TOTAL		4

Q23 Special education teachers have opportunities to participate in schoolbased, content area staff development.



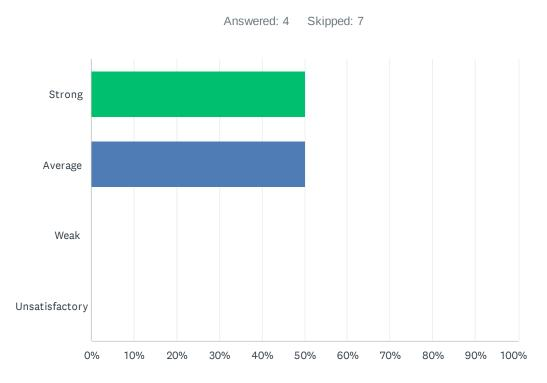
ANSWER CHOICES	RESPONSES	
Strong	50.00%	2
Average	50.00%	2
Weak	0.00%	0
Unsatisfactory	0.00%	0
TOTAL		4

Q24 Special education teachers have access to ALL instructional resources provided to general education teachers.



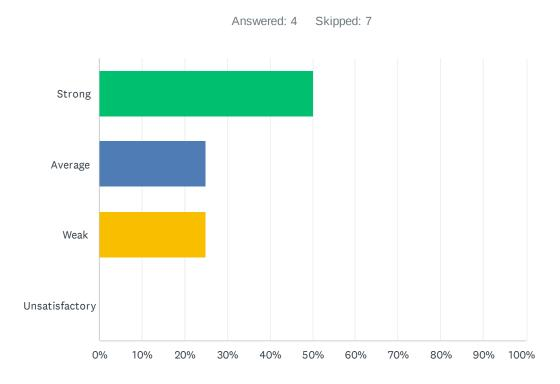
ANSWER CHOICES	RESPONSES	
Strong	25.00%	1
Average	50.00%	2
Weak	25.00%	1
Unsatidfactory	0.00%	0
TOTAL		4

Q25 Special education teachers are adequately trained in the administration of state assessments and District IEP's.



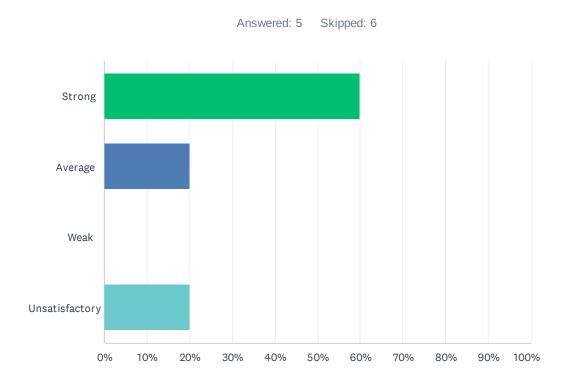
ANSWER CHOICES	RESPONSES	
Strong	50.00%	2
Average	50.00%	2
Weak	0.00%	0
Unsatisfactory	0.00%	0
TOTAL		4

Q26 The site principal is accessible to discuss special education issues.



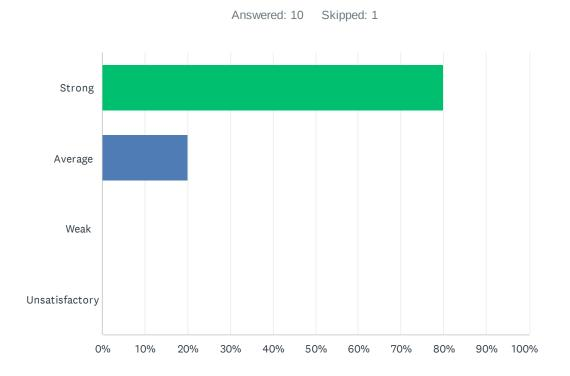
ANSWER CHOICES	RESPONSES	
Strong	50.00%	2
Average	25.00%	1
Weak	25.00%	1
Unsatisfactory	0.00%	0
TOTAL		4

Q27 The site principal promotes equal opportunities for all students to learn.



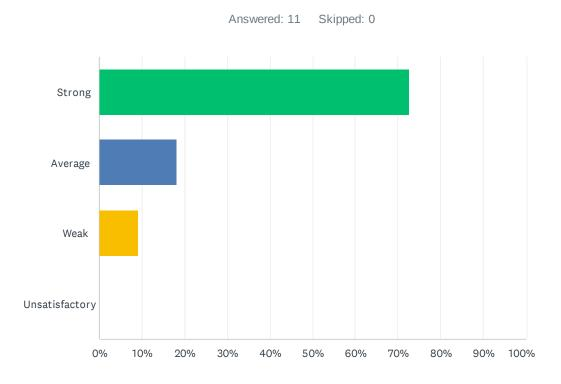
ANSWER CHOICES	RESPONSES	
Strong	60.00%	3
Average	20.00%	1
Weak	0.00%	0
Unsatisfactory	20.00%	1
TOTAL		5

Q28 Staff and students feel safe while attending online classes.



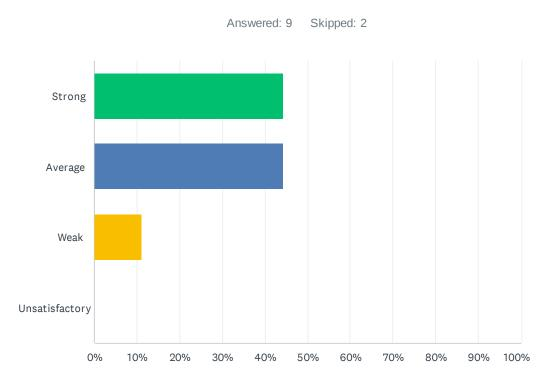
ANSWER	CHOICES	RESPONSES		
Strong		80.00%	8	3
Average		20.00%	2	2
Weak		0.00%	C)
Unsatisfac	tory	0.00%	C)
TOTAL			10)
#	COMMENT		DATE	
	There are no responses.			

Q29 Administration has been helpful and supportive regarding student discipline during COVID.



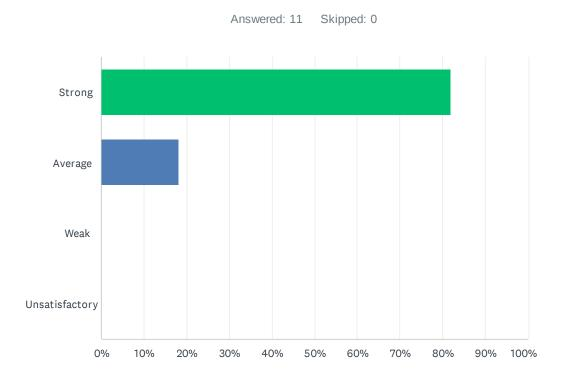
ANSWEF	R CHOICES		RESPONSES		
Strong			72.73%		8
Average		18.18%		2	
Weak			9.09%		1
Unsatisfa	ictory		0.00%		0
TOTAL					11
#	COMMENT			DATE	
	There are no responses.				

Q30 Teachers have been given or trained to use effective tools to improve online behavior.

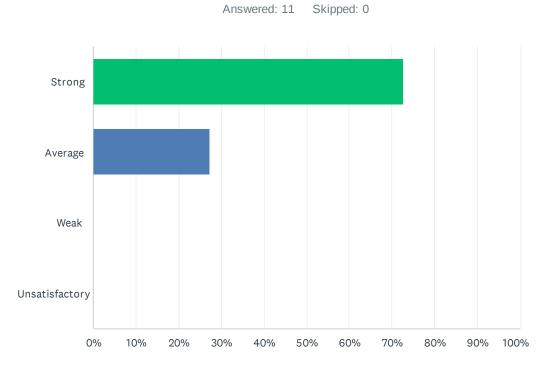


ANSWE	R CHOICES		RESPONSES		
Strong		44.44%		4	
Average		44.44%		4	
Weak			11.11%		1
Unsatisfactory		0.00%		0	
TOTAL					9
#	COMMENT			DATE	
	There are no responses.				

Q31 When ODR's (office disciplinary referral) are written, the teacher's word is valued and trusted.



ANSWER	CHOICES		RESPONSES		
Strong		81.82%		9	
Average		18.18%		2	
Weak			0.00%		0
Unsatisfactory		0.00%		0	
TOTAL					11
#	COMMENT			DATE	
	There are no responses.				

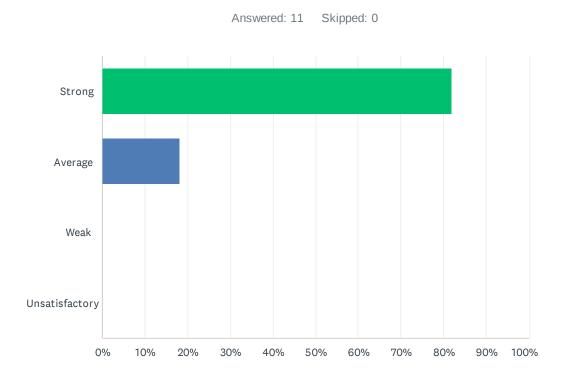


Q32 My site has a positive atmosphere.

ANSWER CHOICES	RESPONSES	
Strong	72.73%	8
Average	27.27%	3
Weak	0.00%	0
Unsatisfactory	0.00%	0
TOTAL		11

#	COMMENT	DATE
1	I do think we have a positive atmosphere. It has been tested greatly during the past two years.	2/9/2022 5:08 AM

Q33 I would recommend my site to other employees and prospective teachers.



ANSWER CHOICES RESPONSES	
Strong 81.82%	9
Average 18.18%	2
Weak 0.00%	0
Unsatisfactory 0.00%	0
TOTAL	11
# COMMENT DATE	

1	Fletcher is a great place to work!	2/9/2022 5:08 AM
2	I do often!	2/8/2022 8:02 PM