Course: MusicianshipI0011187: MUTH1129-001-1187-MUTH1129 Sect 001 1187: Michael Lively

Instructor: Michael Lively *
Response Rate: 9/17 (52.94 %)

1 - Please Answer Each of the Following											
How would you rate the instructor's open	ness to div	erse viewpoi	nts an	d back	grounds	?					
Response Option	Weight	Frequency	Per	cent	Percer	nt Respor	ises		Mea	ans	
Well Above Average	(5)	6	66.	67%				4.33	4.53		
Above Average	(4)	1	11.	11%							
Average	(3)	1	11.	11%							
Below Average	(2)	1	11.	11%							
Well Below Average	(1)	0	0.0	00%							
					0 25	50	100	Question	Department		
Response Rate	Mean	STD	Me		dian		Depa	rtment	Mean	STD	Median
9/17 (52.94%)	4.33	1.12	! !		5.00 4		185	4.53	0.77	5.00	

1 - Please Answer Each of the Following													
How would you rate the instructor's oper	How would you rate the instructor's openness to diverse viewpoints and backgrounds?												
Response Option	Weight	Frequency	Per	cent	Perce	nt Respor	ises		Mea	ıns			
Well Above Average	(5)	5	62.	50%				4.25	4.56				
Above Average	(4)	1	12.	50%									
Average	(3)	1	12.	50%									
Below Average	(2)	1	12.	50%									
Well Below Average	(1)	0	0.0	00%									
	'				0 2	5 50	100	Question	Department				
Response Rate	Mean	STD	Me		lian	Depar		artment	Mean	STD	Median		
8/17 (47.06%)	4.25	1.16	; ;		5.00 4		475	4.56	0.77	5.00			

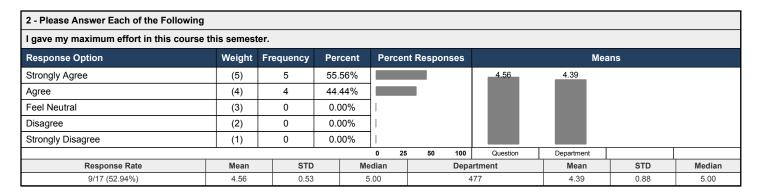
2 - Please Answer Each of the Following											
The course objectives were clearly comm	nunicated.										
Response Option									Mea	ans	
Strongly Agree	(5)	6	66.	67%				4.56	4.43		
Agree	(4)	2	22.	22%							
Feel Neutral	(3)	1	11.	11%							
Disagree	(2)	0	0.0	00%]						
Strongly Disagree	(1)	0	0.0	00%							
	·				0 2	5 50	100	Question	Department		
Response Rate	Mean	STD) Me		dian		Depa	artment	Mean	STD	Median
9/17 (52.94%)	4.56	0.73	3 5		5.00 4		482	4.43	0.90	5.00	

2 - Please Answer Each of the Following												
The learning activities and assessment methods reflected the stated course objectives.												
Response Option	Weight	Frequency	Per	cent	Percei	nt Res	sponses	s		Me	ans	
Strongly Agree	(5)	8	88.	89%					4.78	4.45		
Agree	(4)	0	0.0	00%	1							
Feel Neutral	(3)	1	11.	11%								
Disagree	(2)	0	0.0	00%]							
Strongly Disagree	(1)	0	0.0	00%]							
	•				0 25	5 (50 10	00	Question	Department		
Response Rate	Mean	STD		Me	edian		De	epai	rtment	Mean	STD	Median
9/17 (52.94%)	4.78	0.67		5	5.00			4	78	4.45	0.91	5.00

Course: MusicianshipI0011187: MUTH1129-001-1187-MUTH1129 Sect 001 1187: Michael Lively

Instructor: Michael Lively *

Response Rate: 9/17 (52.94 %)

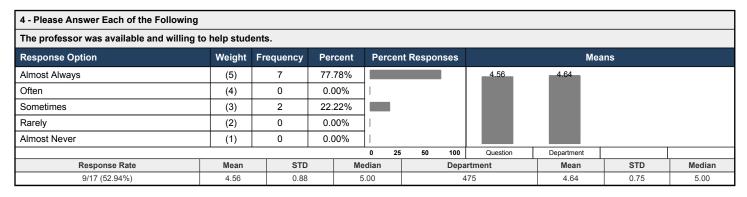


3 - Briefly describe:the most significant idea(s) /skill(s) that you learned through this course this semester, andhow this course affected your artistic/intellectual growth, values, or perceptions, etc.

Response Rate 5/17 (29.41%)

- I learned how to take music I hear and put it on paper. This course has caused my general knowledge of music to increase.
- · It made me a better musician overall
- Ear-training
- a. The most significant skill I learned was to be able to dictate. b. Thanks to this class, I try to apply what I've learned in my practice to better my intonation.
- This class helped develop my ear training

4 - Please Answer Each of the Following The professor was well prepared for class meetings. **Response Option** Weight **Percent Responses** Means Frequency Percent Almost Always 7 77.78% 4.56 (5)Often (4) 1 11.11% 0 (3) 0.00% Sometimes 1 Rarely (2) 11.11% Almost Never (1) 0 0.00% n 25 50 100 Question Response Rate Mean STD Median Department Mean STD Median 9/17 (52.94%) 4.56 1.01 5.00 476 4.67 0.66 5.00



Course: MusicianshipI0011187: MUTH1129-001-1187-MUTH1129 Sect 001 1187: Michael Lively

Instructor: Michael Lively *
Response Rate: 9/17 (52.94 %)

4 - Please Answer Each of the Following											
The professor presented the material clea	arly.										
Response Option	Weight	Frequency	Per	cent	Percer	nt Respor	nses		Mea	ans	
Almost Always	(5)	8	88.8	89%				4.67	4.52		
Often	(4)	0	0.0	0%	1						
Sometimes	(3)	0	0.0	0%	1						
Rarely	(2)	1	11.	11%							
Almost Never	(1)	0	0.0	0%	1						
		•			0 25	50	100	Question	Department		
Response Rate	Mean	STD		Me	dian		Depa	artment	Mean	STD	Median
9/17 (52.94%)	4.67	1.00		5	.00		4	177	4.52	0.87	5.00

4 - Please Answer Each of the Following											
The professor used time effectively.											
Response Option	Weight	Frequency	Per	cent	Perce	nt Respoi	ıses		Mea	ins	
Almost Always	(5)	7	77.	78%			1	4.56	4.46		
Often	(4)	1	11.	11%							
Sometimes	(3)	0	0.0	00%							
Rarely	(2)	1	11.	11%							
Almost Never	(1)	0	0.0	00%							
		'			0 2	5 50	100	Question	Department		
Response Rate	Mean	STD	Me		dian		Depa	artment	Mean	STD	Median
9/17 (52.94%)	4.56	1.01			5.00 4		477	4.46	0.92	5.00	

4 - Please Answer Each of the Following											
The purpose, content, and organization of	f the cours	e were clearly	/ comi	munica	ted.						
Response Option	Weight	Frequency	Per	cent	Perce	nt Respor	ises		Mea	ans	
Almost Always	(5)	7	77.	78%			1	4.44	4.49		
Often	(4)	1	11.	11%							
Sometimes	(3)	0	0.0	0%	1						
Rarely	(2)	0	0.0	0%							
Almost Never	(1)	1	11.	11%							
	•				0 2	5 50	100	Question	Department		
Response Rate	Mean	STD) Me		dian		Depa	rtment	Mean	STD	Median
9/17 (52.94%)	4.44	1.33	3 5		00 4		177	4.49	0.93	5.00	

4 - Please Answer Each of the Following											
Class assignments and/or papers were ch	allenging	and relevant.									
Response Option	Weight	Frequency	Per	cent	Percer	t Respoi	nses		Mea	ans	
Almost Always	(5)	6	66.6	67%				4.33	4.53		
Often	(4)	1	11.1	11%							
Sometimes	(3)	1	11.	11%							
Rarely	(2)	1	11.	11%							
Almost Never	(1)	0	0.0	0%							
	•				0 25	50	100	Question	Department		
Response Rate	Mean	STD		Me	dian		Depa	rtment	Mean	STD	Median
9/17 (52.94%)	4.33	1.12	2 ;		.00		4	177	4.53	0.85	5.00

Course: MusicianshipI0011187: MUTH1129-001-1187-MUTH1129 Sect 001 1187: Michael Lively

Instructor: Michael Lively *
Response Rate: 9/17 (52.94 %)

4 - Please Answer Each of the Following											
Course materials and/or textbooks were	ıseful.										
Response Option	Weight	Frequency	Per	cent	Percer	nt Respor	ises		Mea	ans	
Almost Always	(5)	7	77.	78%				4.44	4.36		
Often	(4)	1	11.	11%							
Sometimes	(3)	0	0.0	00%							
Rarely	(2)	0	0.0	00%							
Almost Never	(1)	1	11.	11%							
					0 25	5 50	100	Question	Department		
Response Rate	Mean	STD) Me		dian	Depa		rtment	Mean	STD	Median
9/17 (52.94%)	4.44	1.33	į		5.00 4		78	4.36	1.10	5.00	

4 - Please Answer Each of the Following	- Please Answer Each of the Following												
Tests reflected the material covered in th	e course.												
Response Option	Weight	Frequency	Perc	ent	Percer	ıt Respon	ses		Меа	ans			
Almost Always	(5)	7	77.7	'8%				4.78	4.59				
Often	(4)	2	22.2	2%									
Sometimes	(3)	0	0.00	0%	1								
Rarely	(2)	0	0.00	0%									
Almost Never	(1)	0	0.00	0%	1								
	'		'		0 25	50	100	Question	Department				
Response Rate	Mean	STD		Me	dian		Depa	artment	Mean	STD	Median		
9/17 (52.94%)	4.78	0.44		5.	.00		4	474	4.59	0.89	5.00		

4 - Please Answer Each of the Following											
The grading policy was fair and clearly do	efined.										
Response Option	Weight	Frequency	Perc	ent Pe	ercer	nt Respo	ıses		Mea	ans	
Almost Always	(5)	8	88.8	9%				4.78	4.50		
Often	(4)	0	0.00	0%							
Sometimes	(3)	1	11.1	1%							
Rarely	(2)	0	0.00	0%							
Almost Never	(1)	0	0.00	0%							
	·			0	25	50	100	Question	Department		
Response Rate	Mean	STD		Median		Depart		rtment	Mean	STD	Median
9/17 (52.94%)	4.78	0.67		5.00	5.00 4		178	4.50	0.92	5.00	

4 - Please Answer Each of the Following											
Classroom facilities and resources were a	dequate fo	r the teachin	g of th	ne cour	se.						
Response Option	Weight	Frequency	Per	cent	Perce	nt Respo	nses		Mea	ans	
Almost Always	(5)	8	88.8	89%				4.89	4.66		
Often	(4)	1	11.1	11%							
Sometimes	(3)	0	0.0	00%							
Rarely	(2)	0	0.0	00%							
Almost Never	(1)	0	0.0	00%							
					0 2	5 50	100	Question	Department		
Response Rate	Mean	STD	M		dian	Depa		artment	Mean	STD	Median
9/17 (52.94%)	4.89	0.33			5.00		4	176	4.66	0.73	5.00

Course: Musicianship10011187: MUTH1129-001-1187-MUTH1129 Sect 001 1187: Michael Lively

Instructor: Michael Lively *
Response Rate: 9/17 (52.94 %)

5 - Please comment on the strengths/weaknesses of the instructor and/or offer any suggestions for improving the course.

Response Rate

6/17 (35.29%)

- Strengths: Dr. Lively is always willing to take the time to help students individually. He always makes an effort to make the class fun. Weaknesses: Piano tests for this class should be more in-line with Piano class.
- The piano components of the course were only tested, never covered in class. As a minor in music, I don't take the piano course, so I had to learn the piano segments of the test without any keyboard instruction. I believe that the keyboard requirements of this class should be covered in at least some way before they are tested.
- Gets off track too easily and overall is not a good teacher
- NI/A
- Dr. Lively is the best! He was always, always willing to help students no matter what. He is very patient and always encouraging. I'm so glad he taught this class!
- Dr. Lively is a great teacher

Course: FormandAnalysis0011187: MUTH3350-001-1187-MUTH3350 Sect 001 1187

Instructor: Michael Lively *
Response Rate: 7/14 (50.00 %)

1 - Please Answer Each of the Following														
How would you rate the instructor's open	How would you rate the instructor's openness to diverse viewpoints and backgrounds?													
Response Option	Weight	Frequency	Per	cent	Percer	nt Respo	ıses		Me	ans				
Well Above Average	(5)	5	71.	43%				4.71	4.53					
Above Average	(4)	2	28.	57%										
Average	(3)	0	0.0	00%										
Below Average	(2)	0	0.0	00%										
Well Below Average	(1)	0	0.0	00%										
					0 25	50	100	Question	Department					
Response Rate	Me		dian	Depa		rtment	Mean	STD	Median					
7/14 (50.00%)	4.71	0.49		5.	00		4	185	4.53	0.77	5.00			

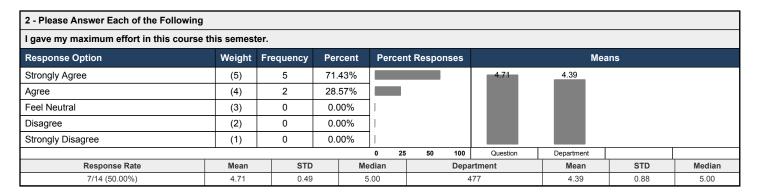
1 - Please Answer Each of the Following												
How would you rate the instructor's openness to diverse viewpoints and backgrounds?												
Response Option	Weight	Frequency	Per	cent	Percer	nt Respo	nses		Меа	ins		
Well Above Average	(5)	5	71.4	43%				4.71	4.56			
Above Average	(4)	2	28.	57%								
Average	(3)	0	0.0	00%								
Below Average	(2)	0	0.0	00%								
Well Below Average	(1)	0	0.0	00%								
	_			<u> </u>	0 25	50	100	Question	Department			
Response Rate	Mean	STD		Med	lian		Dep	artment	Mean	STD	Median	
7/14 (50.00%)	4.71	0.49	9		5.00 4		475	4.56	0.77	5.00		

2 - Please Answer Each of the Following											
The course objectives were clearly comm	nunicated.										
Response Option	Weight	Frequency	Per	cent	Percer	nt Respor	ises		Mea	ans	
Strongly Agree	(5)	5	71.4	43%				4.71	4.43		
Agree	(4)	2	28.5	57%							
Feel Neutral	(3)	0	0.0	00%	1						
Disagree	(2)	0	0.0	00%							
Strongly Disagree	(1)	0	0.0	00%							
	·				0 25	5 50	100	Question	Department		
Response Rate	Mean	STD		Med	Median D		Department		Mean	STD	Median
7/14 (50.00%)	4.71	0.49		5.	00		4	182	4.43	0.90	5.00

2 - Please Answer Each of the Following													
The learning activities and assessment methods reflected the stated course objectives.													
Response Option Weight Frequency Percent Percent Responses Means													
Strongly Agree	(5)	5	71.4	13%				4.71	4.45				
Agree	(4)	2	28.5	57%									
Feel Neutral	(3)	0	0.0	0%	1								
Disagree	(2)	0	0.0	0%	1								
Strongly Disagree	(1)	0	0.0	0%	1								
	'				0 25	50	100	Question	Department				
Response Rate	Mean	STD		Ме	dian		Depa	artment	Mean	STD	Median		
7/14 (50.00%)	4.71	0.49		5	.00		4	478	4.45	0.91	5.00		

Course: FormandAnalysis0011187: MUTH3350-001-1187-MUTH3350 Sect 001 1187

Instructor: Michael Lively *
Response Rate: 7/14 (50.00 %)



3 - Briefly describe: the most significant idea(s) /skill(s) that you learned through this course this semester, andhow this course affected your artistic/intellectual growth, values, or perceptions, etc.

Response Rate 5/14 (35.71%)

- a. I learned how to further analyze music of the common practice period. b. This class allowed me to keep an open mind while analyzing music and see how to analyze it from multiple perspectives.
- This guy knows a thing or two about cheese burgers. ~Jonathan Hodges
- a. I learned how to critically analyze the form of music so as to better understand it b. As an artist it helps me better understand the music I am learning and better replicate the composer's intentions for using specific forms
- a. I have learned important form concepts, as well as how they relate to each other b. I like how we can pick pieces for our final, rather than having an assignment; I have always picked pieces for Professor's Lively's classes in which I am studying, which bleeds over into my solo performances and gives me a better understanding of those pieces.
- A. learned how each composer had a different form and style to composition. From Mozart to Beethoven and even schoenberg. This class taught me how to analyze the structure of music as a whole not just a theoretical roman numeral analysis but to see how things were structured. b. This made me think of how I would like to formulate my own compositions. It isn't just knowing the key and writing awesome melodies but in fact a justification of how to really compose as a whole.

4 - Please Answer Each of the Following The professor was well prepared for class meetings. **Response Option** Weight Frequency Percent **Percent Responses** Means Almost Always (5) 71.43% 2 Often 28.57% (4)Sometimes 0 0.00% (3) Rarely (2) 0 0.00% 0 0.00% Almost Never (1) 100 Question STD STD Response Rate Mean Median Department Mean Median 7/14 (50.00%) 4.71 4.67 0.66 5.00 0.49 5.00 476

4 - Please Answer Each of the Following											
The professor was available and willing to	help stud	ents.									
Response Option	Weight	Frequency	Per	cent	Percer	nt Respons	es		Me	ans	
Almost Always	(5)	5	83.3	33%				4.83	4.64		
Often	(4)	1	16.6	67%							
Sometimes	(3)	0	0.0	0%							
Rarely	(2)	0	0.0	0%							
Almost Never	(1)	0	0.0	0%							
					0 25	50	100	Question	Department		
Response Rate	Mean	STD		Me	dian		Depa	artment	Mean	STD	Median
6/14 (42.86%)	4.83	0.41		5.	.00		- 4	475	4.64	0.75	5.00

Course: FormandAnalysis0011187: MUTH3350-001-1187-MUTH3350 Sect 001 1187

Instructor: Michael Lively *
Response Rate: 7/14 (50.00 %)

4 - Please Answer Each of the Following											
The professor presented the material clear	arly.										
Response Option	Weight	Frequency	Per	cent	Percer	nt Respo	nses		Mea	ans	
Almost Always	(5)	6	85.	71%				4.86	4.52		
Often	(4)	1	14.	29%							
Sometimes	(3)	0	0.0	00%							
Rarely	(2)	0	0.0	00%							
Almost Never	(1)	0	0.0	00%							
					0 25	5 50	100	Question	Department		
Response Rate	Mean	STD		Me	dian		Depa	rtment	Mean	STD	Median
7/14 (50.00%)	4.86	0.38	3 .		5.00 4		177	4.52	0.87	5.00	

4 - Please Answer Each of the Following											
The professor used time effectively.											
Response Option	Weight	Frequency	Per	cent	Percer	nt Respon	ses		Меа	ins	
Almost Always	(5)	6	85.7	71%				4.86	4.46		
Often	(4)	1	14.2	29%							
Sometimes	(3)	0	0.0	0%							
Rarely	(2)	0	0.0	0%	1						
Almost Never	(1)	0	0.0	0%	1						
	'				0 25	5 50	100	Question	Department		
Response Rate	Mean	STD		Me	dian		Depa	ırtment	Mean	STD	Median
7/14 (50.00%)	4.86	0.38		5.	.00			177	4.46	0.92	5.00

4 - Please Answer Each of the Following													
The purpose, content, and organization of the course were clearly communicated.													
Response Option	Weight	Frequency	Per	cent	Percer	nt Respo	ıses		Mea	ans			
Almost Always	(5)	6	85.	71%				4.86	4.49				
Often	(4)	1	14.2	29%									
Sometimes	(3)	0	0.0	00%									
Rarely	(2)	0	0.0	00%									
Almost Never	(1)	0	0.0	00%									
	·			•	0 25	5 50	100	Question	Department				
Response Rate	Mean	STD		Med	Median		Department		Mean	STD	Median		
7/14 (50.00%)	4.86	0.38		5.	00		4	177	4.49	0.93	5.00		

4 - Please Answer Each of the Following													
Class assignments and/or papers were challenging and relevant.													
Response Option	Weight	Frequency	Perc	cent	Perce	nt Respo	nses		Mea	ins			
Almost Always	(5)	5	71.4	13%				4.71	4.53				
Often	(4)	2	28.5	57%									
Sometimes	(3)	0	0.0	0%									
Rarely	(2)	0	0.0	0%									
Almost Never	(1)	0	0.0	0%									
	•			'	0 2	5 50	100	Question	Department				
Response Rate	Mean	STD		Me	dian		Depa	artment	Mean	STD	Median		
7/14 (50.00%)	4.71	0.49		5.	.00		4	477	4.53	0.85	5.00		

Course: FormandAnalysis0011187: MUTH3350-001-1187-MUTH3350 Sect 001 1187

Instructor: Michael Lively *
Response Rate: 7/14 (50.00 %)

4 - Please Answer Each of the Following											
Course materials and/or textbooks were	ıseful.										
Response Option	Weight	Frequency	Per	cent	Percer	ıt Respon	ises		Mea	ans	
Almost Always	(5)	6	85.	71%				4.86	4.36		
Often	(4)	1	14.	29%							
Sometimes	(3)	0	0.0	00%	1						
Rarely	(2)	0	0.0	00%	1						
Almost Never	(1)	0	0.0	00%	1						
					0 25	50	100	Question	Department		
Response Rate	Mean	STD		Me	dian		Depa	rtment	Mean	STD	Median
7/14 (50.00%)	4.86	0.38		5	.00		4	178	4.36	1.10	5.00

4 - Please Answer Each of the Following													
Tests reflected the material covered in the course.													
Response Option	Weight	Frequency	Per	cent	Percer	t Respons	ses		Меа	ins			
Almost Always	(5)	6	85.	71%				4.86	4.59				
Often	(4)	1	14.	29%									
Sometimes	(3)	0	0.0	00%									
Rarely	(2)	0	0.0	00%									
Almost Never	(1)	0	0.0	00%									
	_			<u>'</u>	0 25	50	100	Question	Department				
Response Rate	Mean	STD		Med	dian		Depa	artment	Mean	STD	Median		
7/14 (50.00%)	4.86	0.38		5.	00		4	474	4.59	0.89	5.00		

4 - Please Answer Each of the Following											
The grading policy was fair and clearly do	efined.										
Response Option	Weight	Frequency	Per	cent	Percer	nt Respor	ises		Mea	ins	
Almost Always	(5)	6	85.	71%				4.86	4.50		
Often	(4)	1	14.2	29%							
Sometimes	(3)	0	0.0	00%							
Rarely	(2)	0	0.0	00%							
Almost Never	(1)	0	0.0	00%							
	·			·	0 25	5 50	100	Question	Department		
Response Rate	Mean	STD		Med	dian		Depa	rtment	Mean	STD	Median
7/14 (50.00%)	4.86	0.38		5.0	00			178	4.50	0.92	5.00

4 - Please Answer Each of the Following											
Classroom facilities and resources were adequate for the teaching of the course.											
Response Option	Weight	Frequency	Percent		Percent Responses			Means			
Almost Always	(5)	6	85.	71%				4.86	4.66		
Often	(4)	1	14.2	29%							
Sometimes	(3)	0	0.0	00%							
Rarely	(2)	0	0.00%								
Almost Never	(1)	0	0.00%								
) 25	50	100	Question	Department		
Response Rate	Mean	STD		Medi	Median		Department		Mean	STD	Median
7/14 (50.00%)	4.86	0.38		5.00		476		4.66	0.73	5.00	

Course: FormandAnalysis0011187: MUTH3350-001-1187-MUTH3350 Sect 001 1187

Instructor: Michael Lively *
Response Rate: 7/14 (50.00 %)

5 - Please comment on the strengths/weaknesses of the instructor and/or offer any suggestions for improving the course.

Response Rate

3/14 (21.43%)

- He's a great professor, and he makes good jokes in class. He always helps students when they need it. Tests, quizzes, and assignments were always very straightforward. No curveballs were thrown at us. We were tested on what we were taught, and our grades reflected our ability to comprehend the material.
- Dr. Lively is fantastic at teaching concepts super clearly and then having us apply them ourselves. This was a great class! Wouldn't change a thing
- Course was great, very easy to learn and comprehend. Wish we talked about food more though, hopefully we will next semester in the contemporary music class! Thank you and have an amazing Christmas Dr.Lively!