Modelling road traffic collisions in EDINBURGH using spatio-temporal models



Health Scotlanc

with various R packages including inlabru, geostatsp and spatstat

Dr Glenna Nightingale

Models used: Log Gaussian Cox Processes

Log Gaussian Cox Processes are Cox processes which possess a *log Gaussian random field*. Cox Processes are doubly stochastic: having a *Poisson process* and a *random field*. A point pattern *x*, with n points, follows a Log Gaussian Cox process such that:

 $\boldsymbol{x} \sim e^{- \wedge \prod_{i=1}^n \lambda(x_i)}$

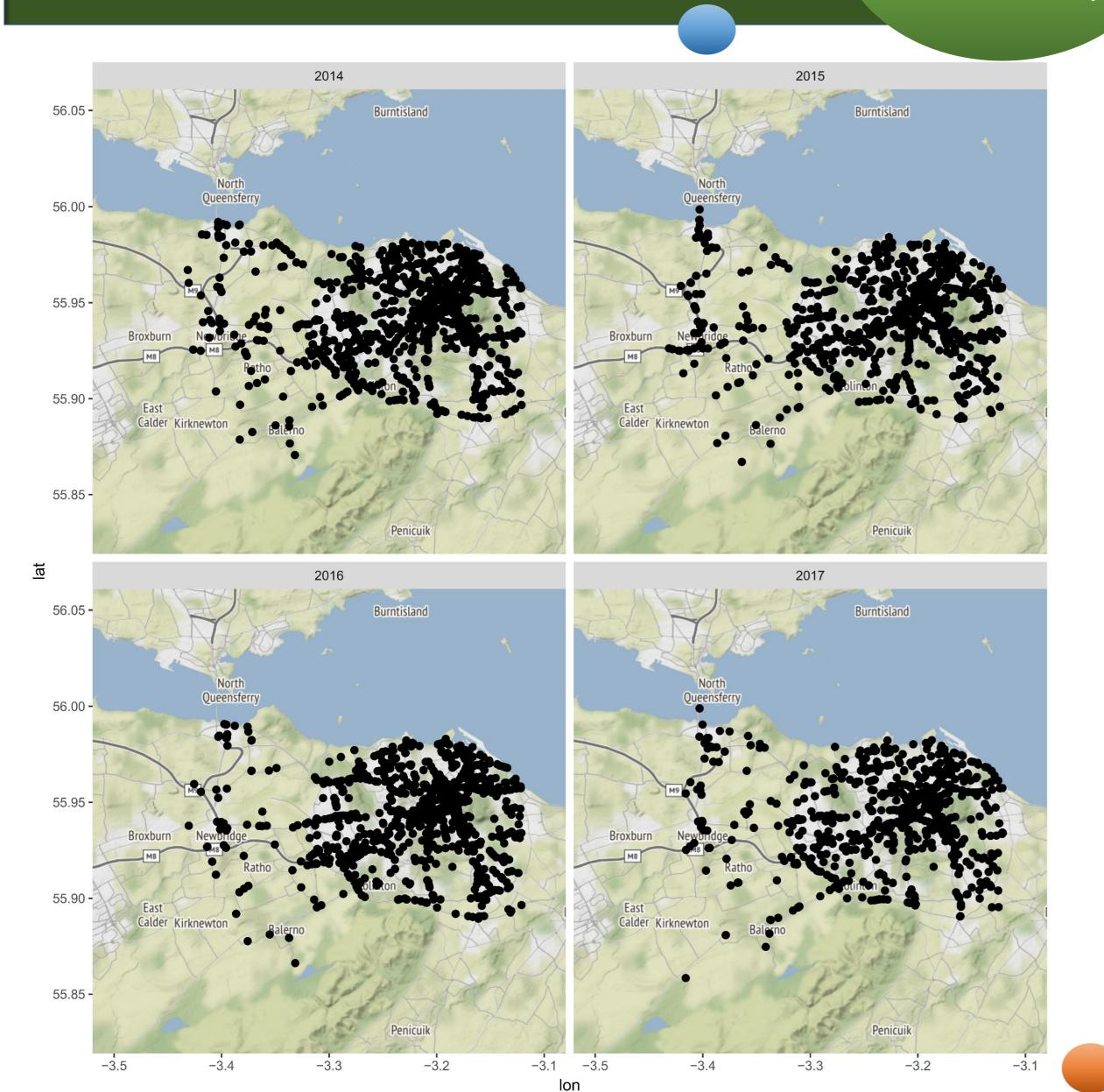
where the intensity function is denoted by $\lambda(.) = \beta_0 + \zeta(.)$ with $\zeta(.)$ and β_0 representing a spatial random field and intercept term respectively. The covariate considered in this study is **speed limit**.

Data: Multi-type point patterns

Fig1: Locations of road traffic collisions in Edinburgh from 2014:2017

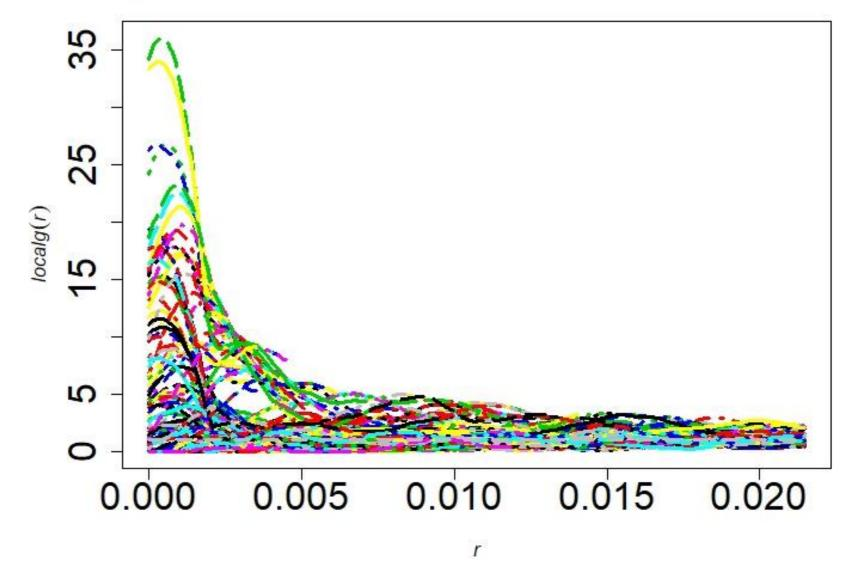
Modelling points in space and time simultaneously What is the impact of speed limits on the spatio-temporal distribution of road traffic collisions in Edinburgh?





This will be achieved by comparing the local pair correlation function for the observed data with that of 10,000 instantiations of the final model selected (see Fig. 2).

Fig 2: Local pair correlation functions for collisions data



Mesh and prior sensitivity tests

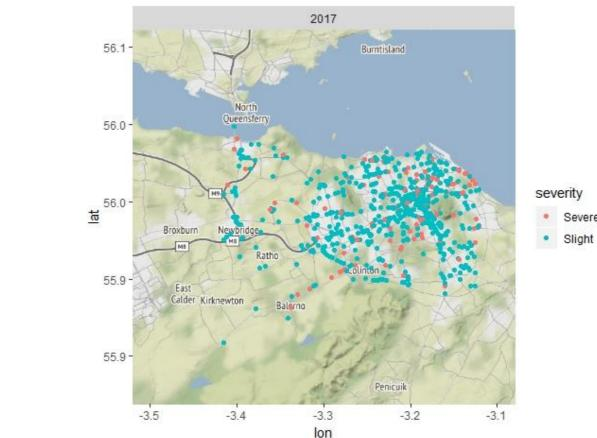
Mesh and prior sensitivity tests will be done to assess the sensitivity of the results to mesh size and to prior specifications (see Fig. 4).

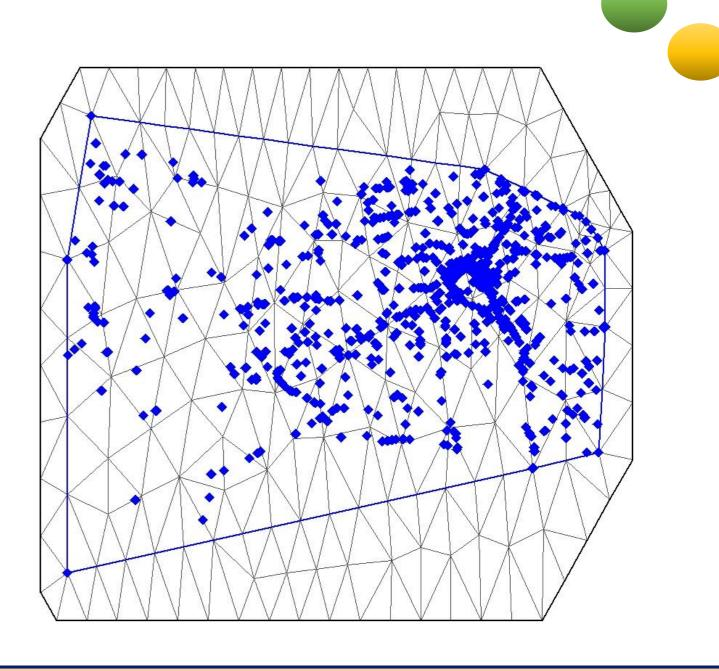
Fig 4: Sample of meshes considered in analyses

Data exploration

Fig 3: Road traffic collisions in Edinburgh from 2017 by (a) speed limit and (b) severity

(b) Collisions by severity





NHS National Institute for Health Research Dr. Glenna Nightingale of the "Is twenty plenty for health" project, University of Edinburgh, <u>glenna.evans@gmail.com</u> University of Edinburgh, Centre for Statistics Conference 2019