
Illustrated Parts Catalog

ROOTLIEB, INC.


Vintage Auto Sheetmetal www.rootlieb.com

Manufacturers and Distributors



Vintage Ford
Hoods
Bodies
Fenders
Accessories
Splash Aprons
Speedster Kits
Running Boards*

*select items



Street Rod Hoods
Ford
Dodge
Plymouth
Chevrolet
4 Piece Hoods
3 Piece Hoods

Official Licensed Product







We Gladly Accept



Prices effective April 1st 2022

Mailing Address
Rootlieb, Inc.
P.O. Box 1810
Turlock, CA 95381
Phone - (209) 632-2203

Shipping Address Rootlieb, Inc. 815 S. Soderquist Turlock, CA 95380 Fax - (209) 632-2201







Sales Policy

All merchandise is sold without warranty, either expressed or implied. However, satisfaction is guaranteed on all parts. We will gladly exchange merchandise that is in perfect condition within 30 days with copy of receipt and prior authorization. Merchandise is non-returnable after 60 days from date of purchase. A restocking charge will apply on all returned items.

Restocking is based on purchases in the amounts of \$0.00 - \$200.00 is 25% of the sale plus the cost of shipping. \$201.00 or greater is subject to a \$55.00 charge plus the cost of shipping.

No COD orders are accepted. California residents, please add sales tax.

Check Fit First

Please recheck your sizes and part numbers before ordering. We do not accept and are not responsible for the manner in which any of the products listed in our catalog are used. Merchandise that is rusted or has been drilled, cut, ground on, or altered in any manner will not be accepted for exchange. Under no circumstance will we accept primed, painted, chemically treated or media blasted (shell, plastic, sand, etc.) merchandise for exchange.

Returned merchandise must be packed carefully, as you will be responsible for any damage due to inadequate packing. Replacement will be subject to freight claim settlement.

Fine Quality

The merchandise shown on these pages is the finest quality made. We have thousands of satisfied customers in the country and abroad. Our merchandise is displayed at car shows and in museums throughout the world. All of the stock parts are duplicates of the originals. Careful attention is given to all details. All parts are of the same gauge metal as the originals.

Parts are shipped in boxes or crates to avoid damage.

If you have any questions concerning our merchandise, please call or write. We are glad to help you in anyway we can.

Prices are subject to change without notice.

Table of Contents

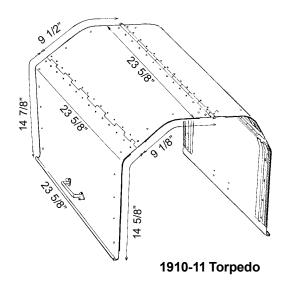
Table of Contents	1
Ford	
Ford Hood Measurements	2 - 4
Ford Model T Hoods	
Ford Model A Hoods 1928-29	
Ford Model A Hoods 1930-31	10 - 12
Ford 1932 Hoods	13 - 16
Ford 1933 Hoods	17 - 18
Ford 1934 Hoods	19 - 20
Ford 1935 Hoods	21
Ford 1936-37 Side Panels	22
Ford 1933-34 Pickup Hoods	23 - 24
Ford 1935-36 Pickup Hoods	25
Ford 1937 Pickup Hoods	26
Louvers	27
How to Make a Pattern	28
Special Orders	29
Model T Fenders	30 - 32
Model T Engine Pans	32
Splash Aprons	33
Running Boards	
Model T Accessory Parts	35 - 37
Model T Speedster Kits	38 - 39
Model A Speedster Kits	40 - 41
Chevrolet	
Chevrolet Hood Measurements	
1931 Chevrolet Hoods	40
1932 Chevrolet Hoods	42 43
1933 Chevrolet Hoods	43 44
1934-35 Chevrolet Hoods	
1936-38 Chevrolet Hoods	
	49
Monor	40
Mopar	
1932 Plymouth Hoods	
1933-34 Dodge/Plymouth Hoods	
1935-36 Dodge/Plymouth Hoods	. 51
	52

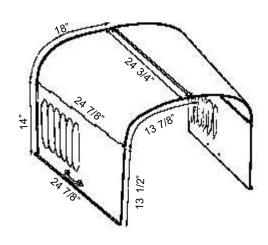
Ford Model T Hood Measurements

How to tell the Correct Hood for Your Car

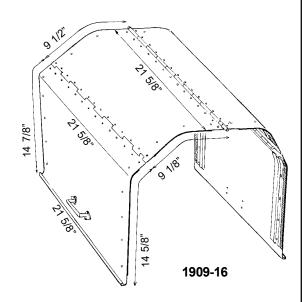
These pictures show the specific measurements for the various years of Model T cars. If you are in doubt about the correct hood for your car a little measuring should settle the problem. Be sure to note the difference in the height of the side panel between the 1917-23 low hood and the 1924-25 high hood.

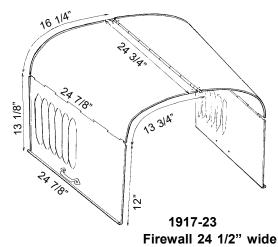
If you still have questions concerning the proper hood, please write or call us.

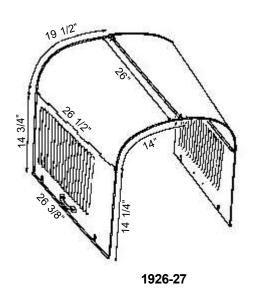




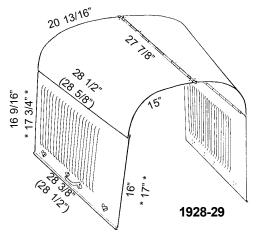
1924-25 Firewall 28" wide





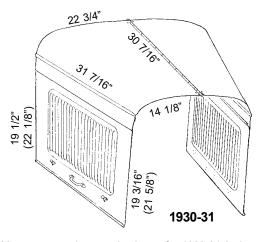


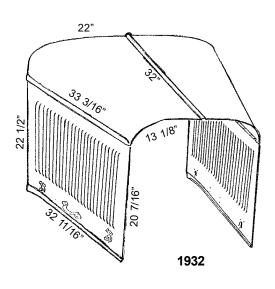
Ford Hood Measurements

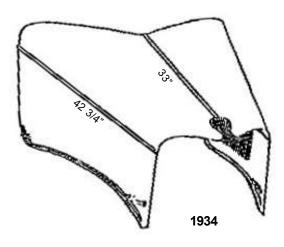


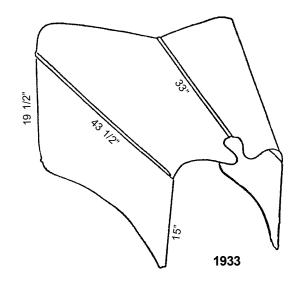
Measurements in parenthesis are for 1928-29 hoods to fit a 1932 grill shell. Measurements in parenthesis are for 1930-31 3 piece hood.

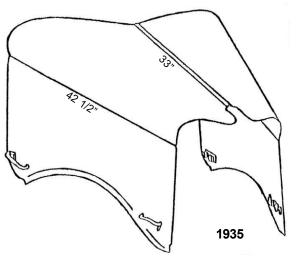
Measurements in * are for the 3 piece hood.





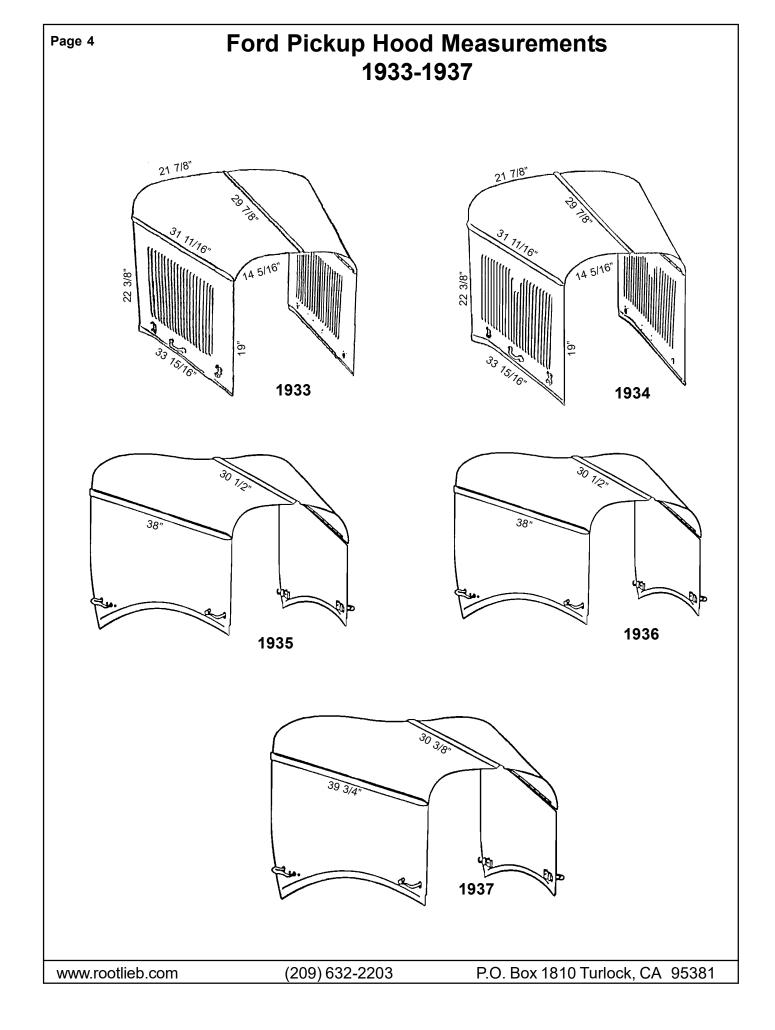






www.rootlieb.com

P.O. Box 1810 Turlock, CA 95381



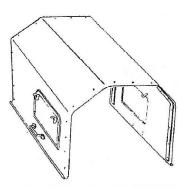
Ford Model T Hoods

Page 5

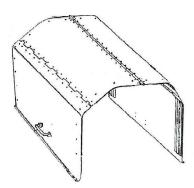
Buy with confidence! Finest quality and expert workmanship. All the stock Model T hoods are exact duplicates of the originals. Same gauge metal, correct size and number of louvers with the correct hardware installed like the original.



#102 Early 1909 Steel Stock #103 Early 1909 Steel Stock w/brass handles



#100 N.R.S. Steel Stock Call or write for a price



1910-11 Torpedo Aluminum Stock \$425.00



1913-14 Aluminum Stock



#104 1909-12 Aluminum Stock \$425.00



#110 1915-16 Aluminum Stock 1915-16 Steel Stock





1917-23 Steel Stock \$425.00 Also fits a '17-23 TT truck



#114 1924-25 Steel Stock Also fits a '24-27 TT truck

\$425.00

\$425.00

\$465.00



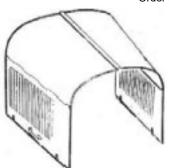
\$425.00 1926-27 Plain Tops/Stock Sides

www.rootlieb.com

(209) 632-2203

Ford Model T 4 Pc Hoods
Shown below are 1926-27 stock hoods and hot rod hoods with a 1932 center hinge. All 1926-27 hoods are available with a '32 center hinge. Note the part numbers shown under the particular style that you desire. The 1932 center hinge provides ease of opening and helps prevent paint chipping. Stainless steel center strip molding is included with the hood.

Order a pair of part #178 to mount your center hinge molding.



1926-27 Plain Tops/Stock Sides w/32 Center Hinge

\$450.00

\$550.00

#120




#122 1926-27 Plain Tops/3 Row Sides \$425.00 1926-27 Plain Tops/3 Row Sides #123 w/32 Center Hinge \$450.00 #124 1926-27 2 Row Tops/Stock Sides \$525.00 1926-27 2 Row Tops/Stock Sides #125

w/32 Center Hinge



#133 1926-27 Plain Tops/Plain Sides \$425.00 1926-27 Plain Tops/Plain Sides #134 w/32 Center Hinge \$450.00



1926-27 2 Row Tops/3 Row Sides \$525.00 1926-27 2 Row Tops/3 Row Sides #132 w/32 Center Hinge \$550.00 \$525.00 #128 1926-27 2 Row Tops/Plain Sides 1926-27 2 Row Tops/Plain Sides #129 w/32 Center Hinge \$550.00



#118 1926-27 Plain Tops/3 Door Sides 1926-27 Plain Tops/3 Door Sides #119 w/32 Center Hinge

1926-27 3 Door Sides Only

\$1050.00

1926-27 Plain Tops/2 Scoop Sides #137 \$1025.00

1926-27 Plain Tops/2 Scoop Sides #138 w/32 Center Hinge

\$740.00


\$582.50

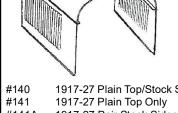
P.O. Box 1810 Turlock, CA 95381

#135 1926-27 Plain Tops/1 Scoop Sides \$725.00 1926-27 Plain Tops/1 Scoop Sides #136 w/32 Center Hinge \$750.00

www.rootlieb.com

(209) 632-2203

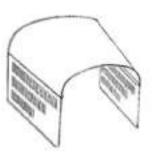




1917-27 Plain Top/Stock Sides #141A 1917-27 Pair Stock Sides Only

\$415.00 \$245.00 \$170.00

#144 1917-27 Plain Top/Plain Sides \$415.00 1917-27 Pair Plain Sides Only #144A \$170.00



#142 1917-27 Plain Top/3 Row Sides #142A 1917-27 Pair 3 Row Sides Only

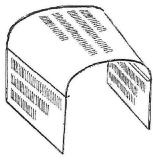


#146

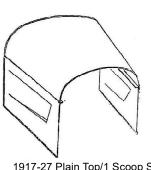
\$515.00

\$515.00

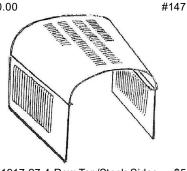
\$415.00 \$170.00



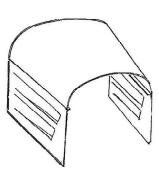
1917-27 4 Row Top/3 Row Sides \$515.00 1917-27 4 Row Top Only \$345.00



#151 1917-27 Plain Top/1 Scoop Sides \$715.00 #151A 1917-27 Pair 1 Scoop Sides Only \$470.00



#148 1917-27 4 Row Top/Stock Sides 1917-27 4 Row Top/Plain Sides #150



#152 1917-27 Plain Top/2 Scoop Sides \$1015.00 #152A 1917-27 Pair 2 Scoop Sides Only \$770.00

Madel T Hings Bade

Model T Hood Accessories

					Model T Hinge Rods Set of 3	
#160	1909-16 Leather Hood Lacing	\$40.00				
#162	1915-16 Hood Clips	\$30.00	DADA	1		
#163	1915-16 Brass Clips	\$40.00		#170	1909-16 Cold Finish Hinge Rods	\$30.00
	Model T Handles Pair		0 2	#171 #172 #173	1909-16 Stainless Steel Hinge Rods 1917-25 Cold Finish Hinge Rods 1917-25 Stainless Steel Hinge Rods	\$40.00 \$30.00 \$40.00
#164	1909-12 Cast Aluminum Handles	\$30.00		#174	1926-27 Cold Finish Hinge Rods	\$30.00
#164A	1909-12 Brass Handles	\$65.00		#175	1926-27 Stainless Steel Hinge Rods	\$40.00
#165	1913-16 Pressed Steel Handles	\$30.00	(A) (A)		3	,
#166 #178	1917-27 Pressed Steel Handles 1926-27 Hold Down Clips for a 1932 Center Hinge	\$30.00 \$25.00			#180 1911-14 Steel Hood Former	\$230.00
#179	1909-10 Coil Box Clips (set)	\$30.00	(a)	•	Replacement Rivets Both round and oval head rivets are avail	lable
				₽	for all Model T hoods. State the year of howhen ordering.	
#176	1926-27 Polished 1932 Center Mo	lding	\$35.00		\$.20 each	
WW	w.rootlieb.com	(2	209) 632-2	203	P.O. Box 1810 Turlock, CA 95	381

Ford 1928-29 Model A 4 Pc Hoods



#400 Early 1928 Tapered Louver #401 Early 1928 Only Briggs Sedan w/Tapered Louver #404 Late 1928-29 Briggs Sedan

1928-29 stock Model A Hoods built exactly as the originals using the same gauge metal, correct sizes and louver placement. Pressed steel handles and clips are installed and the hinge rods and center molding is included. Various styles of high quality hot rod hoods are available.



\$550.00 \$550.00 \$550.00

\$550.00

\$285.00

\$575.00

#402 1928-29 Plain Tops/Stock Sides \$550.00 #402A 1928-29 Plain Tops Only \$285.00 #402B 1928-29 Pair Stock Sides Only \$285.00 #403 1928-29 Plain Tops/Stock Sides w/32 Center Hinge \$575.00 #403A 1928-29 Plain Tops Only

w/32 Center Hinge




1928-29 Plain Tops/3 Row Sides #406A 1928-29 Pair 3 Row Sides Only 1928-29 Plain Tops/3 Row Sides w/32 Center Hinge



1928-29 Plain Tops/Plain Sides #408A 1928-29 Plain Sides Only #409 1928-29 Plain Tops/Plain Sides w/32 Center Hinge

\$550.00 \$285.00

\$575.00



#420

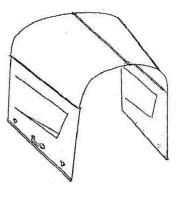
#421

#414A 1928-29 2 Row Tops Only \$385.00 #415 1928-29 2 Row Tops/3 Row Sides w/32 Center Hinge \$675.00 #415A 1928-29 2 Row Tops Only w/32 Center Hinge \$410.00 1928-29 2 Row Tops/Plain Sides \$650.00

1928-29 2 Row Tops/Plain Sides w/32 Center Hinge

\$675.00

\$310.00



1928-29 Plain Tops/3 Door Sides #411A 1928-29 Pair 3 Door Sides Only #412 1928-29 Plain Tops/3 Door Sides w/32 Center Hinge

1928-29 2 Row Tops/3 Door Sides #418 1928-29 2 Row Tops/3 Door Sides

w/32 Center Hinge

\$1075.00

\$950.00

\$685.00

\$1025.00

\$1050.00

#417 1928-29 Plain Tops/1 Scoop Sides #417A 1928-29 Plain Tops/1 Scoop Sides w/32 Center Hinge

www.rootlieb.com

\$850.00 \$875.00

(209)632-2203

#419 1928-29 Plain Tops/2 Scoop Sides \$1150.00 #419A 1928-29 Plain Tops/2 Scoop Sides w/32 Center Hinge \$1175.00

Ford 1928-29 Model A 3 Pc Hoods

Page 9



#424 #425 #425A

1928-29 Plain Top/Stock Sides 1928-29 Plain Top Only 1928-29 Pair Stock Sides Only


\$540.00 \$340.00 \$220.00



#428 #428A

1928-29 Plain Top/Plain Sides 1928-29 Pair Plain Sides Only

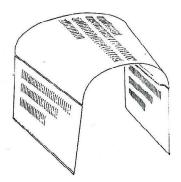
\$540.00 \$220.00



#426 #426A

1928-29 Plain Top/3 Row Sides 1928-29 Pair 3 Row Sides

Be sure to specifiy if you are using a 1932 grill shell.

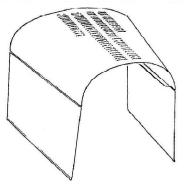


\$540.00 \$220.00

#430 #431

1928-29 4 Row Top/3 Row Sides 1928-29 4 Row Top Only

\$640.00 \$440.00

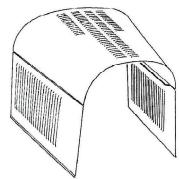


#434

1928-29 4 Row Top/Plain Sides

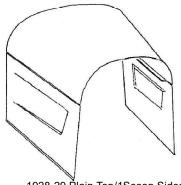


\$640.00



1928-29 4 Row Top/Stock Sides

\$640.00



#427 #427A

1928-29 Plain Top/1Scoop Sides 1928-29 Pair 1 Scoop Sides Only

\$840.00 \$520.00

#429 #429A

#432

1928-29 Plain Top/2 Scoop Sides 1928-29 Pair 2 Scoop Sides Only

\$1140.00 \$820.00

www.rootlieb.com

(209) 632-2203

Ford 1930-31 Model A4 Pc Hoods

Highest quality 1930-31 Model A Hoods. All stock hoods are exactly as the originals with the same gauge metal, correct size and placement of the louvers, pressed steel handles and clips installed and the hinge rods are included. Various styles of hot rod hoods are available with the 1932 center hinge which gives a flat attractive appearance that provides ease of opening and helps prevent paint chipping. Polished stainless steel center hinge molding is included.



1930-31 with 1932 Henry Louvers

We took the stock hood and redesigned it by lifting the side hinge up into the beltline on the top panels. This gave us taller side panels that allow us to put the original 1932 Ford louver in the panels. If you have a 1932 grill shell on your 1930-31 Ford, you need this hood. An added benefit is that the hoods go a long way towards eliminating over heating problems.

#455 1930-31 Plain Tops/1932 25 Henry Louver Sides \$1080.00

\$345.00



#450	1930-31 Plain Tops/Stock Sides	\$620.00
	1930-31Plain Tops Only	\$320.00
	1930-31 Pair Stock Sides	\$320.00
		\$320.00
#451	1930-31 Plain Tops/Stock Sides	
	w/32 Center Hinge	\$645.00
#451A	1930-31Plain Tops Only	

w/32 Center Hinge



#458 #458A	1930-31 Plain Tops/Plain Sides 1930-31 Plain Tops/Plain Sides	\$620.00
	w/32 Center Hinge	\$645.00
#458B	1930-31 Pair Plain Sides Only	\$320.00



#452	1930-31 Plain Tops/3 Row Side	s \$620.00
#452A	1930-31 Pair 3 Row Sides Only	/ \$320.00
#453	1930-31 Plain Tops/3 Row Side	es
	w/32 Center Hinge	\$645.00



#462	1930-31 2 Row Tops/3 Row Sides	\$720.00
#462A	1930-31 2 Row Tops Only	\$420.00
#463	1930-31 2 Row Tops/3 Row Sides	
	w/32 Center Hinge	\$745.00
#463A	1930-31 2 Row Tops Only	
	w/32 Center Hinge	\$445.00
#466	1930-31 2 Row Tops/Stock Sides	\$720.00
#467	1930-31 2 Row Tops/Stock Sides	
	w/32 Center Hinge	\$745.00

Ford 1930-31 Model A 4 Pc Hoods



1930-31 Plain Tops/4 Row Sides \$620.00 #454A 1930-31 Pair 4 Row Sides Only \$320.00 1930-31 Plain Tops/4 Row Sides #460 w/32 Center Hinge \$645.00 1930-31 2 Row Tops/4 Row Sides #464 \$720.00 1930-31 2 Row Tops/4 Row Sides #465 \$745.00 w/32 Center Hinge



1930-31 Plain Top/3 Door Sides \$1020.00 #459A 1930-31 Pair 3 Door Sides Only \$720.00



#470 1930-31 Plain Tops/1 Scoop Sides \$920.00 #470A 1930-31 Plain Tops/1 Scoop Sides w/32 Center Hinge \$945.00 #471 1930-31 Plain Tops/2 Scoop Sides \$1220.00 #471A 1930-31 Plain Tops/2 Scoop Sides \$1245.00 w/32 Cemter Hinge



#468 1930-31 2 Row Tops/3 Doors Sides \$1120.00 #469 1930-31 2 Row Tops/3 Doors Sides w/32 Center Hinge \$1145.00

Model A Hood Parts

Model A Hinge Rods Set of Three

1928-29 Cold Finish Hinge Rods #489 \$30.00 #490 1928-29 Stainless Steel Hinge Rods \$40.00 #491 1930-31 Cold Finish Hinge Rods \$30.00 1930-31 Stainless Steel Hinge Rods #492 \$40.00



#493 1928-29 Center Strip Molding \$35.00 #494 1930-31 Center Strip Molding \$35.00



Model A Handles Pair

#487 1928-31 Pressed Steel Handles \$30.00 (Rivets Included) #487SS \$40.00 1928-31 Stainless Steel Handles (Rivets Included)



1928-31 Hood Handle Rivet 1928-31 Hood Clip Rivet

\$0.20 each \$0.20 each



#488 1928-31 Pressed Steel Clip \$30.00 (Set of 4 Rivets Included) #488SS 1928-31 Stainless Steel Clip \$40.00 (Set of 4 Rivets Included)



#495 1928-29 Rear Center Hinge Bracket \$35.00 '32 Center Hinge



1932 Front Center Hinge Bracket \$25.00 Stainless Steel



#499 1930-31 Rear Center Hinge Bracket \$35.00 '32 Center Hinge



#485A 1928-29 Hold Down Latch (Set of 4) Stainless Steel \$90.00 #485B 1930-31 Hold Down Latch (Set of 4) \$90.00

Stainless Steel

www.rootlieb.com

#497

#498

(209)632-2203

Ford 1930-31 Model A 3 Pc Hoods

Made to fit a '32 grill shell



#472 1930-31 Plain Top/Stock Sides #472A 1930-31 Pair Stock Sides Only #473 1930-31 Plain Top Only #473C 1930-31 Top Only w/Cowl Induction #474 1930-31 Plain Top/Plain Sides

#474A

1930-31 Pair Plain Sides Only

\$595.00 \$250.00



#476 1930-31 Plain Top/3 Row Sides 1930-31 Pair 3 Row Sides Only #476A

\$595.00 \$250.00

\$595.00

\$250.00

\$365.00

\$590.00

#478 #478A


#486

#479

#479A

1930-31 Plain Top/4 Row Sides 1930-31 Pair 4 Row Sides Only

\$595.00 \$250.00



#484 1930-31 4 Row Top/3 Row Sides 1930-31 4 Row Top/Plain Sides #480 #481 1930-31 4 Row Top Only #482 1930-31 4 Row Top/Stock Sides


\$695.00 \$695.00 \$465.00 \$695.00

1930-31 4 Row Top/4 Row Sides

\$695.00



1930-31 Plain Top/1 Scoop Sides #477 #477A 1930-31 Pair 1 Scoop Sides Only



1930-31 V-Belt Top/Plain Sides #475A 1930-31 V-Belt Top Only

\$895.00 \$550.00 \$755.00 \$525.00

1930-31 Plain Top/2 Scoop Sides 1930-31 Pair 2 Scoop Sides Only

\$1195.00 \$850.00

www.rootlieb.com

(209) 632-2203

Ford 1932 4 Pc Hoods

The stock hoods are made exactly as the originals with the same gauge metal. Both the 20 and 25 louver hoods are available. All hoods are fit to a cowl and radiator shell to assure an accurate contour. Hot rod styles with various louver patterns are available in the same high quality. Pressed steel handles and clips with rubber bumpers attached. Polished stainless steel center hinge molding included.



After years and years of "When are you going to make correct 25 louver hood sides?", they are here. The louvers are very deep and very open. You can look at the complete engine and then look through the engine bay and out the other side. The louvers are bowed outward from the centerline of the car as well as the dummy louvers at the front and the back. The panels also have the correct twist front to back. These will fit your original Ford top panels. Made in both four-piece and three-piece styles, they can be ordered to fit cars with stretched chassis as well. Made from Ford's blueprints.

#503 #503A 1932 Plain Tops/25 Henry Louver Sides 1932 Pair 25 Henry Louver Sides Only \$1,260.00 \$890.00



#500 1932 Plain Tops/20 Louver Sides #501 1932 Pair Plain Tops Only #502 1932 Pair 20 Louver Sides Only \$760.00 \$390.00 \$390.00



1932 Plain Tops/25 Louver Sides 1932 Pair 25 Louver Sides Only

#504

#505

\$760.00 \$390.00



#530 1932 Plain Tops/Plain Sides #527 1932 Pair Plain Sides Only \$760.00 \$390.00



#506 1932 Plain Tops/3 Row Sides \$760.00 #507 1932 Pair 3 Row Sides Only \$390.00 #508 1932 Plain Tops/4 Row Sides \$760.00 #509 1932 Pair 4 Row Sides Only \$390.00



#510 1932 2 Row Tops/3 Row Sides \$860.00 #511 1932 Pair 2 Row Tops Only \$490.00 #512 1932 2 Row Tops/4 Row Sides \$860.00 #526 1932 2 Row Tops/Plain Sides \$860.00

#514 1932 3 Row Tops/3 Row Sides \$910.00 #515 1932 Pair 3 Row Tops Only \$540.00 #516 1932 3 Row Tops/4 Row Sides \$910.00 #528 1932 3 Row Tops/Plain Sides \$910.00

www.rootlieb.com (209) 632-2203

Ford 1932 4 Pc Hoods



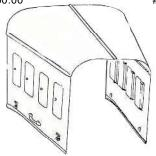
#522 #518

1932 3 Row Tops/20 Louver Sides 1932 2 Row Tops/20 Louver Sides \$910.00 \$860.00



#524 1932 3 Row Tops/25 Louver Sides #520 1932 2 Row Tops/25 Louver Sides

\$910.00 \$860.00



#532 #534

1932 Plain Tops/4 Door Sides 1932 Pair 4 Door Sides Only

\$1260.00 \$890.00



#536 #537

1932 Plain Tops/1 Scoop Sides 1932 Pair 1 Scoop Sides Only

\$1060.00 \$690.00



1932 Plain Tops/2 Scoop Sides 1932 Pair 2 Scoop Sides Only

1932 Front Center Hinge

1932 Rear Center Hinge Hold Down Bracket

Hold Down Bracket

\$1360.00 \$990.00


\$25.00

\$35.00

1932 Hood Parts

Hinge Rods Set of Two

#578 1932 Cold Finish Hinge Rods #579 1932 Stainless Steel Hinge Rods \$30.00 \$50.00



#574 1932 Center Strip Molding (32" Long) \$35.00



Handles Pair

#575 1928-32 Pressed Steel Handles (Rivets Included) 1928-32 Stainless Steel Handles #575SS

\$30.00



#576

#539

#581

#582

#577

1932 Pressed Steel Clip (Set of 4) Rubber Bumper Included 1932 Stainless Steel Clip (Set of 4)

Rubber Bumper Included

\$35.00 \$55.00



#583

1932 Hold Down Latch (Set of 4) Stainless Steel

\$90.00

www.rootlieb.com

(209) 632-2203

Ford 1932 3 Pc Hoods



#560 1932 Plain Top/Plain Sides #551 1932 Plain Top Only #560A 1932 Pair Plain Sides Only \$695.00 \$395.00 \$320.00



#556 1932 Plain Top/3 Row Sides #556A 1932 Pair 3 Row Sides Only #558 1932 Plain Top/4 Row Sides #558A 1932 Pair 4 Row Sides Only \$695.00 \$320.00 \$695.00 \$320.00



#550 #550A 1932 Plain Top/20 Louver Sides 1932 Pair 20 Louver Sides Only \$695.00 \$320.00



#554 1932 Plain Top/25 Louver Sides #554A 1932 Pair 25 Louver Sides Only \$695.00 \$320.00



#551A

1932 Cowl Induction Top Only

\$570.00



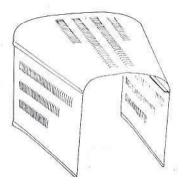
#571 #571A

1932 V-Belt Top/Plain Sides 1932 V-Belt Top Only \$855.00 \$555.00

www.rootlieb.com

(209) 632-2203

Ford 1932 3 Pc Hoods

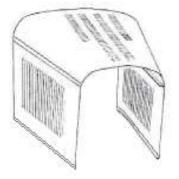


#562 #562A #564

#566

1932 4 Row Top/Plain Sides 1932 4 Row Top Only 1932 4 Row Top/3 Row Sides 1932 4 Row Tops/4 Row Sides

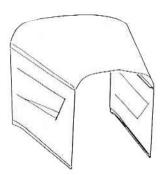
\$795.00 \$495.00 \$795.00 \$795.00



#568 #570 1932 4 Row Top/20 Louver Sides 1932 4 Row Top/25 Louver Sides \$795.00 \$795.00



#569 #569A 1932 6 Row Top/Plain Sides 1932 6 Row Top Only \$845.00 \$545.00



#552 #552A 1932 Plain Top/1 Scoop Sides 1932 Pair 1 Scoop Sides Only \$995.00 \$620.00

#553 #553A 1932 Plain Top/2 Scoop Sides 1932 Pair 2 Scoop Sides Only \$1295.00 \$920.00

www.rootlieb.com

(209) 632-2203

Ford 1933 4 Pc Hoods

Quality 1933 hoods using the same gauge metal as originals. All hoods are pre-fit to a cowl and radiator shell to assure the correct contour. Hinge rods and center molding included. No latching hardware or handles available. 1934 handles can be installed upon request.

1934 Handles Installed Add \$135.00



#608B #608C #608E

1933 Plain Tops/Stock Sides (No Bead) 1933 Pair Stock Sides Only (No Bead) 1933 Plain Tops/Stock Sides (With Bead)

\$1150.00 \$610.00 \$1400.00



#604 1933 Plain Tops/Plain Sides \$950.00 #604A 1933 Pair Plain Tops Only \$560.00 #604B 1933 Pair Plain Sides Only (No Bead) \$410.00



#605 #605A #605B

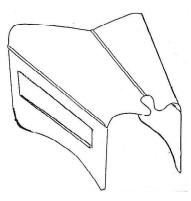
1933 Plain Tops/3 Row Sides 1933 Pair 3 Row Sides Only 1933 3 Row Tops Only

\$950.00 \$410.00 \$710.00



#608 1933 Plain Tops/'34 Louver Sides #608A 1933 Pair '34 Louver Sides Only

\$1150.00 \$610.00



#606 #606A

1933 Plain Tops/1 Scoop Sides 1933 Pair 1 Scoop Sides Only

\$1250.00 \$710.00



#607 #607A

1933 Plain Tops/2 Scoop Sides 1933 Pair 2 Scoop Sides Only

\$1550.00 \$1010..00


Ford 1933 3 Pc Hoods

Fine quality 1933 three piece hoods. Hoods are made with or without the radiator hole cutout. For a secure installation and smooth appearance view the hidden hinge assembly shown on page #16.



#612 1933 Plain Top/Plain Sides No Cutout #612B 1933 Plain Top Only No Cutout #613 1933 Plain Top/Plain Sides w/Cutout #613B 1933 Plain Top Only w/Cutout #609B 1933 Pair Plain Sides Only





 1933 Plain Top/3 Row Sides No Cutout
 \$990.00

 1933 Plain Top/3 Row Sides w/Cutout
 \$990.00

 1933 Pair 3 Row Sides Only
 \$365.00



Important Notice:

#616

#616B

#616A

When ordering any 1933 3 Piece Hood, you must specify the type of grill you are using. ie: Original, Plastic, Valley etc.



#617D	1933 Plain Top/'33 Louver Sides w/Cutout	\$1190.00	#614	1933 6 Row Top/3 Row Sides No Cutout	\$1140.00
#617E	1933 Plain Top/'33 Louver Sides No Cutout	\$1190.00	#614B	1933 6 Row Top Only No Cutout	\$795.00
#617C	1933 Pair '33 Louver Sides Only	\$565.00	#615	1933 6 Row Top/3 Row Sides w/Cutout	\$1140.00
#617	1933 Plain Top/'34 Louver Sides w/Cutout	\$1190.00	#615B	1933 6 Row Top Only w/Cutout	\$795.00
#617B	1933 Plain Top/'34 Louver Sides No Cutout	\$1190.00	#618	1933 6 Row Top/Plain Sides No Cutout	\$1140.00
#617A	1933 Pair '34 Louver Sides Only	\$565.00	#619	1933 6 Row Top/Plain Sides w/Cutout	\$1140.00



#610 1933 Plain Top/1 Scoop Sides No Cutout #610B 1933 Plain Top/1 Scoop Sides w/Cutout #610A 1933 Pair 1 Scoop Sides Only \$1290.00 #611 1933 Plain Top/2 Scoop Sides No Cutout

1933 Plain Top/2 Scoop Sides w/Cutout

1933 Pair 2 Scoop Sides Only

\$1140.00

\$795.00



1 pc top w/cutout



#611B

#611A

#609 1933 V-Belt Top/Plain Sides No Cutout #609A 1933 V-Belt Top Only No Cutout

\$1290.00

\$665.00



\$1590..00

\$1590..00

\$965.00

1 pc top no cutout

\$950.00

\$950.00

\$410.00

\$30.00

\$50.00

Ford 1934 4 Pc Hoods

Superior quality 1934 hoods! The stock hood is exactly as original using the same gauge metal. All hoods are pre-fit to a cowl and radiator shell to assure the correct contour. Hoods are complete with handles, spring assemblies and stainless steel center hinge molding. '34 louvers are on a slant following the hood contours.



#620 #621 #622 #623 #630B 1934 Plain Tops/Stock Sides w/Cutout \$1150.00 1934 Pair Plain Tops Only w/Cutout \$560.00 1934 Pair Stock Sides Only \$610.00 1934 Plain Tops/Stock Sides No Cutout \$1150.00 1934 Pair Plain Tops Only No Cutout \$560.00



#630 1934 Plain Tops/Plain Sides w/Cutout #630A 1934 Plain Tops/Plain Sides No Cutout #631 1934 Pair Plain Sides Only #631A 1934 Plain Tops/'33 Louver Sides w/Cutout \$1150.00



#624 #624A #625

1934 Plain Tops/3 Row Sides w/Cutout \$950.00 1934 Plain Tops/3Row Sides No Cutout \$950.00 1934 Pair 3 Row Sides Only \$410.00

#632 #633 #636 1934 3 Row Tops/3 Row Sides w/Cutout \$1100.00 1934 Pair 3 Row Tops Only w/Cutout \$710.00 1934 3 Row Tops/Plain Sides w/Cutout \$1100.00



#627 #627A #628

#670

#678

1934 Plain Tops/1 Scoop Sides w/Cutout \$1250.00 1934 Pair 1 Scoop Sides Only \$710.00 1934 Plain Tops/1 Scoop Sides No Cutout \$1250.00 #629 #629A

1934 Hood Parts

1934 Plain Top/2 Scoop Sides w/Cutout 1934 Pair 2 Scoop Sides Only

> 1933-34 Hood Side Rods 1933-34 Cold Finish Side Rods

1933-34 Stainless Steel Side Rods

\$1550.00 \$1010.00



1934 Cast Handles (each)

\$35.00

#671L 1934 Left Spring Assembly (each) \$30.00 #671R 1934 Right Spring Assembly (each) \$30.00 #671A 1934 Spring Only \$20.00



1933-36 Hinge Rail Section #679 1933-36 Longer Rails

\$50.00 \$60.00 #672 #672A #672B

#673

#674

1933-36 33" Stainless Center Molding \$35.00 48" Stainless Center Molding \$45.00 Over 48" Stainless Center Modling \$55.00

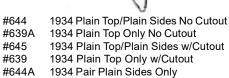
www.rootlieb.com

(209) 632-2203

Ford 1934 3 Pc Hoods

Shipped by Truck







\$990.00 #643 \$645.00 #642 \$990.00 #642A \$645.00

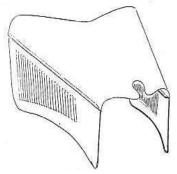
\$365.00



 1934 Plain Top/3 Row Sides No Cutout
 \$990.00

 1934 Plain Top/3 Row Sides w/Cutout
 \$990.00

 1934 Pair 3 Row Sides Only
 \$365.00



#638 1934 Plain Top/Stock Sides w/Cutout
#640 1934 Plain Top/Stock Sides No Cutout
#639B 1934 Pair '34 Louver Sides Only
#640A 1934 Plain Top/'33 Louver Sides w/Cutout
#640D 1934 Plain Top/'33 Louver Sides No Cutout
#640B 1934 Pair '33 Louver Sides Only



\$1190.00 #647 \$1190.00 #647B \$565.00 #646 \$1190.00 #646B \$1190.00 #651 \$565.00 #650



 1934 6 Row Top/3 Row Sides No Cutout
 \$1140.00

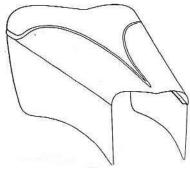
 1934 6 Row Top Only No Cutout
 \$795.00

 1934 6 Row Top/3 Row Sides w/Cutout
 \$1140.00

 1934 6 Row Top Only w/Cutout
 \$745.00

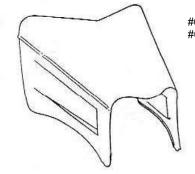
 1934 6 Row Top/Plain Sides No Cutout
 \$1140.00

 1934 6 Row Top/Plain Sides w/Cutout
 \$1140.00



#635 1934 V-Belt Top/Plain Sides No Cutout #635A 1934 V-Belt Top Only No Cutout





#637 1934 Plain Top/1 Scoop Sides No Cutout #637B 1934 Plain Top/1 Scoop Sides w/Cutout #637A 1934 Pair 1 Scoop Sides Only

\$1290.00 \$1290.00 \$665.00 #641 #641B #641A

1934 Plain Top/2 Scoop Sides No Cutout 1934 Plain Top/2 Scoop Sides w/Cutout 1934 Pair 2 Scoop Sides Only \$1590.00 \$1590.00 \$965.00

www.rootlieb.com

(209)632-2203

Ford 1935 4 Pc Hoods

Fine quality 1935 hoods. No stock louvers available. Hardware included as shown.



#700 1935 Plain Tops/Plain Sides#700A 1935 Pair Plain Tops Only#700B 1935 Pair Plain Sides Only

\$990.00 \$645.00 \$365.00



#703 1935 Plain Tops/3 Row Sides \$990.00 #703A 1935 Pair 3 Row Sides Only \$365.00 #709 1935 3 Row Tops/3 Row Sides \$1140.00 #709A 1935 Pair 3 Row Tops Only \$795.00



#701 1935 Plain Tops/1 Scoop Sides \$1290.00 #701A 1935 Pair 1 Scoop Sides Only \$665.00

Ford 1935 3 Pc Hoods

#712

#712A

#711

#711A

For Hoods With Cutout Add \$50.00 Shipped by Truck




#710 1935 Plain Top/Plain Sides #710A 1935 Plain Top Only #710B 1935 Pair Plain Sides Only

\$990.00 \$645.00 \$365.00



 1935 Plain Top/3 Row Sides
 \$990.00

 1935 Pair 3 Row Sides Only
 \$365.00



#713 1935 6 Row Top/3 Row Sides #713A 1935 6 Row Top Only

\$1140.00 \$795.00



1935 Plain Top/1 Scoop Sides 1935 Pair 1 Scoop Sides Only

\$1290.00 \$665.00

www.rootlieb.com

(209)632-2203

Ford 1936 Side Panels

Top quality 1936 hood sides available with plain or hot rod louvered sides. No stock louvers available. Hardware is included.

Tops are not available.

Will fit stock tops.



#742 #742A



1936 4 Pc Pair Plain Sides Only 1936 3 Pc Pair Plain Sides Only



\$450.00 \$450.00

#741

#741A


#740 #740A

1936 4 Pc Pair 3 Row Sides Only 1936 3 Pc Pair 3 Row Sides

\$450.00 \$450.00 1936 4 Pc Pair 1 Scoop Sides Only 1936 3 Pc Pair 1 Scoop Sides Only

\$750.00 \$750.00

Ford 1937 Side Panels



Customer must supply clean no rust, stripped 1937 Ford side panels. **Rootlieb's** will install one scoop per side. There are no exchanges and the panels that the customer sends are the ones that are returned.

Call or write for further information.

#750

Install Scoops in Customers 1937 Side Panels

\$590.00 Pair

Our Founder Mr. Henry Rootlieb



www.rootlieb.com

(209) 632-2203

Ford 1933-34 4 Pc Pickup Hoods

Available only with a 32 center hinge.



#652 1933 Pickup Plain Top/Stock Sides #652A 1933 Pickup Pair Plain Tops Only #652B 1933 Pickup Pair Stock Sides Only Wide variety of 1933-34 pickup hoods complete with hardware. Sides built to fit stock hoods. Order two front style hold down clips for mounting. (Page #14-Item #581)

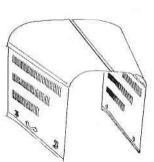


 \$760.00
 #660
 1934 Pickup Plain Top/Stock Sides

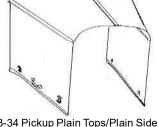
 \$390.00
 #661
 1934 Pickup Pair Plain Tops Only

 \$390.00
 #662
 1934 Pickup Pair Stock Sides Only

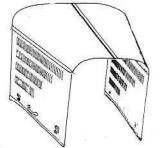
\$760.00 \$390.00 \$390.00



#663 #663A



1933-34 Pickup Plain Tops/Plain Sides 1933-34 Pickup Pair Plain Sides Only \$760.00 \$390.00



#653D 1933-34 Pickup Plain Tops/3 Row Sides #653E 1933-34 Pickup Pair 3 Row Sides Only \$760.00 \$390.00 #653B #653C

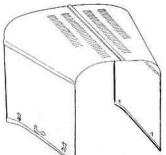
#653F

#653G

1933-34 Pickup Plain Top/4 Row Sides 1933-34 Pickup Pair 4 Row Sides Only \$760.00 \$390.00

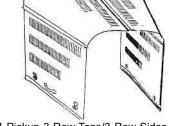
\$860.00

\$540.00

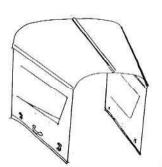


#664 #665 #666 1933-34 Pickup 2 Row Tops/Plain Sides 1933-34 Pickup Pair 2 Row Tops Only 1933-34 Pickup 2 Row Tops/3 Row Sides

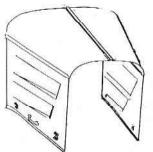
\$860.00 \$490.00 \$860.00



1933-34 Pickup 3 Row Tops/3 Row Sides 1933-34 Pickup Pair 3 Row Tops Only



#653 #653A 1933-34 Pickup Plain Tops/4 Door Sides 1933-34 Pickup Pair 4 Door Sides Only \$1260.00 \$890.00



#652C #652D 1933-34 Pickup Plain Tops/1 Scoop Sides \$1060.00 1933-34 Pickup Pair 1 Scoop Sides Only \$925.00 #652E #652F 1933-34 Pickup Plain Tops/2 Scoop Sides 1933-34 Pickup Pair 2 Scoop Sides Only

\$1360.00 \$990.00

www.rootlieb.com

(209) 632-2203

Ford 1933-34 Pickup 3 Pc Hoods

3 Piece hoods for your pickup. Styles as shown. No hardware.



#654 1933-34 Pickup Plain Top/Plain Sides #655 1933-34 Pickup Plain Top Only #654A 1933-34 Pickup Pair Plain Sides Only



#654B 1933 Pickup Plain Top/Stock Sides #654C 1933 Pickup Pair Stock Sides Only \$695.00 \$320.00



#654F 1934 Pickup Plain Top/Stock Sides #654G 1934 Pickup Pair Stock Sides Only

\$695.00

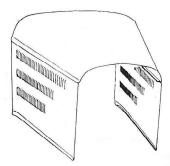
\$320.00

\$695.00

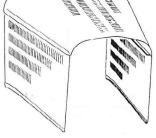
\$395.00

\$320.00

\$695.00 \$320.00



#654D 1933-34 Pickup Plain Top/3 Row Sides #654E 1933-34 Pickup Pair 3 Row Sides Only



1933-34 Pickup 4 Row Top/4 Row Sides #656 1933-34 Pickup Pair 4 Row Sides Only #656A 1933-34 Pickup 4 Row Top/Plain Sides #656B #656C 1933-34 Pickup 4 Row Top/3 Row Sides 1933-34 Pickup 4 Row Top/Stock Sides #656D #656G 1933-34 Pickup 6 Row Top/3 Row Sides #656F 1933-34 Pickup 4 Row Tops Only #656H 1933-34 Pickup 6 Row Top Only

\$ \$795.00 \$320.00 \$795.00 \$ \$795.00 \$795.00 \$ \$845.00 \$495.00 \$545.00



#658 1933-34 Pickup Plain Top/1 Scoop Sides \$995.00 #658A 1933-34 Pickup Pair 1 Scoop Sides Only \$620.00 #659 #659A 1933-34 Pickup Plain Top/2 Scoop Sides \$1295.00 1933-34 Pickup Pair 2 Scoop Sides Only \$920.00

P.O. Box 1810 Turlock, CA 95381

www.rootlieb.com

(209)632-2203

Ford 1935-36 Pickup 4 Pc Hoods

Available only with 1932 center hinge.

Fine quality 1935-36 pickup hoods. Sides built to fit stock tops. Order two front style hold down clips for mounting. (Page #14-Item #581)



#720 1935-36 Pickup Plain Tops/Plain Sides
#726 1935-36 Pickup Pair Plain Tops Only
#726A 1935-36 Pickup Pair Plain Sides Only

\$990.00 #721 1935-36 Pickup Plain Tops/3 Row Sides \$990.00 \$645.00 #721A 1935-36 Pickup Pair 3 Row Sides Only \$365.00

Not Pictured

#722	1935-36 Pickup Plain Tops/1 Scoop Sides	\$1290.00
#723	1935-36 Pickup Pair 1 Scoop Sides Only	\$665.00
#722A	1935-36 Pickup Plain Tops/2 Scoop Sides	\$1590
#723A	1935-36 Pickup Pair 2 Scoop Sides Only	\$965.00
#724	1935-36 Pickup 2 Row Tops/3 Row Sides	\$1090.00
#725	1935-36 Pickup 3 Row Tops/Plain Sides	\$1140.00
#727	1935-36 Pickup Pair 3 Row Tops Only	\$795.00

Ford 1935-36 Pickup 3 Pc Hoods

Stock Sides Not Available 3 Piece hoods 1935-36 pickup. No hardware. Shipped by truck.



#730 1935-36 Pickup Plain Top/Plain Sides
#731 1935-36 Pickup Plain Top Only
#732 1935-36 Pickup Pair Plain Sides Only



 1935-36 Pickup Plain Top/3 Row Sdes
 \$990.00

 1935-36 Pickup Pair 3 Row Sides Only
 \$365.00



#736

#737

#734 1935-36 Pickup Plain Top/1 Scoop Sides \$1290.00 #735 1935-36 Pickup Pair 1 Scoop Sides Only \$695.00 #734A 1935-36 Pickup Plain Top/2 Scoop Sides \$1590.00 1935-36 Pickup Pair 2 Scoop Sides Only \$965.00 #735A 1935-36 Pickup 6 Row Top/3 Row Sides \$1140.00 #738 #733 1935-36 Pickup 6 Row Top/Plain Sides \$1140.00 #739 1935-36 Pickup 6 Row Top Only \$795.00

www.rootlieb.com

(209)632-2203

\$990.00

\$645.00

\$365.00

Ford 1937 4 Pc Pickup Hoods

Available only with 1932 center hinge.

Fine quality 1937 pickup hoods. Sides built to fit stock tops. Order two front style hold down clips for mounting. (Page #14-Item #581)



#760 1937 Pickup Plain Tops/Plain Sides 1937 Pickup Pair Plain Tops Only #766 #760A

\$645.00 1937 Pickup Pair Plain Sides Only \$365.00



#761 1937 Pickup Plain Tops/3 Row Sides 1937 Pickup Pair 3 Row Sides Only

\$960.00 \$365.00

Not Pictured

#762	1937 Pickup Plain Tops/1 Scoop Sides	\$1290.00
#762A	1937 Pickup Pair 1 Scoop Sides Only	\$665.00
#762B	1937 Pickup Plain Tops/2 Scoop Sides	
#762C	1937 Pickup Pair 2 Scoop Sides Only	\$965.00
#7620 #764	1937 Pickup 3 Row Tops/3 Row Sides	\$1140.00
#765	1937 Pickup 3 Row Tops/Plain Side	\$1140.00
#767	1937 Pickup 3 Row Tops Only	\$795.00
#101	1931 Fickup 3 Now Tops Offig	φ1 95.00

Ford 1937 Pickup 3 Pc Hoods

3 Piece hoods 1935-36 pickup. No hardware.

Shipped by truck.



#763 1937 Pickup Plain Top/Plain Sides #763A 1937 Pickup Plain Top Only 1937 Pickup Pair Plain Sides Only #763B

\$990.00 \$645.00 \$365.00




1937 Pickup Plain Top/3 Row Sides #769 #769A 1937 Pickup Pair 3 Row Sides Only \$990.00 \$365.00



#768 1937 Pickup Plain Top/1 Scoop Sides \$1290.00 #768A 1937 Pickup 1 Scoop Sides Only \$695.00 #768B 1937 Pickup Plain Top/2 Scoop Sides \$1590.00 #768C 1937 Pickup Pair 2 Scoop Sides Only \$965.00 #769B 1937 Pickup 6 Row Top/3 Row Sides \$1140.00 #763C 1937 Pickup 6 Row Top/Plain Sides \$1140..00 1937 Pickup 6 Row Top Only #769C \$795.00

P.O. Box 1810 Turlock, CA 95381 www.rootlieb.com (209)632-2203

Louver Comparison





1933 Curved Louver

1934 Straight Louver

This shows the difference and lets you compare side by side the 1933 and 1934 Ford stock passenger car louvers.







1932 25 Louver-No Dummy Louver

1932 "Henry" 25 Louver w/Dummy Louver

This side by side comparison is of our 1932 Ford 25 louvered hood sides-All open with no dummy louver at the front and rear. The other is our New 1932 "Original Henry" 25 louver hood sides with the louvers that are very deep and open. You can look at the complete engine and then look through the engine bay and out the other side. The louvers are bowed outward from the centerline of the car as well as the dummy louvers at the front and the back. The first two louvers are shortened to give room for the hold down. The panels also have the correct twist front to back.





Contemporary Louver

Dry Lakes Louver

This side by side compairison of our 3" hot rod louvers shows the Contemporary louver and our Dry Lakes louver styles both on a 1932 Ford hood side panel.

How to Make a Hood Pattern

Making a Pattern for a One-Piece Top

Starting in the middle of the door, place 3/4" masking tape under the beltline with the top edge of the tapeline placed into the bottom fold of the belt. Tape should be flat on the field area of door and not on any portion of the beltline. Continue forward on the car placing tapeline under beltline on the cowl area. Then moving to the front of the car, stretch tape line making sure you are projecting the belt in a straight line across the engine opening. When the projected beltline looks correct stick tape to the side of the grill shell. Repeat the process on the other side of the car. Be sure both of the tapelines are the same height on the grill shell.

Start on one side by moving up 1" from the first tapeline that was started and run another tapeline from the grill to the cowl. Repeat this process until you come to the tapeline on the other side of the car. You will have what looks like a see thru top panel of tapelines.

Next go to the meat market and ask the butcher for a couple of large pieces of butcher paper. Tape together if need be and lay paper over tape area. Trim it down to approximately 2" larger than finished size pattern. Tape the four corners down without pulling tapelines out of shape. Using a sharpened pencil lay it on its side and trace the edge of the cowl thru the paper. Repeat this step on the grill shell as well. Then go back to the two bottom tape lines and mark the top of the tapeline where it meets the cowl and grill. This is marking where the bottom of the beltline on the hood will be. Now mark on the paper where the top of the beltline on the cowl is. With all of the different bodies made today the belt width can vary greatly. Now you have a full pattern. No gap at the shell and no gap at the cowl. (We recommend a 1/8" gap so trim pattern accordingly) If you wish to grind the ends to fit that is fine also.

Please remember -

"What you send to us is what you get back from us!"

Making a paper pattern also lets you see what the car will look like on completion. If you do not like the look now is the time to change things. It is much cheaper than having us build another hood

We have made thousands of hoods from this pattern method with excellent results and we recommend a pattern for custom hoods over a 3" stretch to ensure the best quality and fit possible. If you have any questions please feel free to call us at (209) 632-2203.

Special Orders

Stock Hoods

We can manufacture reproduction hoods for nearly all pre-1935 automobiles if we have a pattern. In case of only one car in existence or other various circumstances, we require drawings or photographs and dimensions for the hood. Special stock hoods of many designs can be made upon request. We can make hood panels of steel, aluminum (polished, satin or natural finish) copper and brass where required.

Street Rod Hoods

Hood tops may be lengthened or shortened to any length required. Hood sides may be lengthened or shortened front to back and top to bottom. We can make special top panels to fit blowers or to accommodate other engine alterations.

Fenders

We make southern wide track fenders and Canadian Model T fenders.

Special Sheet Metal

If you have a special sheet metal need, send us several detailed photos of your part. We will evaluate the possibilty of production and the approximate time and cost for the reproduction.

Rootlieb, Inc

Our plant is located near freeway 99 at 815 S. Soderquist in Turlock, California. Our plant was started in 1973 and has grown to a 14,000 square foot establishment.

A wide range of specialized tooling enables us to produce the large variety of items in this catalog. Our careful attention to quality and detail has made us one of the largest manufactures of vintage sheet metal in the world. We always have several items in the tooling stage and more in the planning stage. If you are ever in our area, please feel free to stop and visit us. We are open Monday through Friday from 7:30 am to 4:30 pm. We shall be glad to have you come for a tour.



Ford Model T Fenders

Finest quality Model T fenders that are made exactly as the originals using the same gauge metal. Early 1909-1916 fenders have the correct brackets riveted into place using the correct size and shaped rivets. Southern tread, wide track fenders that are 2" wider than stock fenders are available. Additional width is also available for street rods by special order only.



1909-12 Fenders have round head rivets. 1913-16 Fenders have oval head rivets. See Page #30



#200 Early 1909 Right Front Fender #201 Early 1909 Left Front Fender

\$410.00 \$410.00

#202 Early 1909 Right Rear Fender #203 Early 1909 Left Rear Fender

\$410.00 \$410.00



#204 Late 1909-10 Right Front Fender #205 Late 1909-10 Left Front Fender

\$410.00 \$410.00



\$410.00 \$410.00



#212 1911-12 Right Front Fender #213 1911-12 Left Front Fender

\$410.00 \$410.00

#214 1911-12 Touring Right Rear Fender #215 1911-12 Touring Left Rear Fender

\$410.00 \$410.00




#208 1910-11 Torpedo Right Front Fender #209 1910-11 Torpedo Left Front Fender

\$430.00 \$430.00


#210 1910-11 Torpedo Right Rear Fender #211 1910-11 Torpedo Left Rear Fender

er \$430.00 \$430.00



#218 1912 Roadster Right Rear Fender #219 1912 Roadster Left Rear Fender

\$410.00 \$410.00



#216 1912 Hack/C Cab Right Rear Fender #217 1912 Hack/C Cab Left Rear Fender

\$410.00 \$410.00

#220 1912 Torpedo Right Rear Fender#221 1912 Torpedo Left Rear Fender

\$470.00 \$470.00

www.rootlieb.com


(209)632-2203

Ford Model T Fenders



#222 Early 1913 Right Front Fender \$410.00 #223 Early 1913 Left Front Fender \$410.00

1909-12 Fenders have round head rivets. 1913-16 Fenders have oval head rivets. See Page #30



#228 1913 Hack Right Rear Fender \$410.00 #229 1913 Hack Left Rear Fender \$410.00



#224 Late 1913 Right Front Fender #225 Late 1913 Left Front Fender


\$410.00 \$410.00

\$410.00

\$410.00



#226 1913 Touring & Roadster Right Rear \$410.00 #227 1913 Touring & Roadster Left Rear \$410.00



#232 1914 Touring & Roadster Right Rear#233 1914 Touring & Roadster Left Rear




#230 1914 Right Front Fender \$410.00 #231 1914 Left Front Fender \$410.00

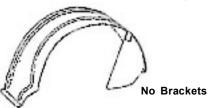
#234 1914 Hack Right Rear Fender #235 1914 Hack Left Rear Fender

#236 1915-16 Right Front Fender #237 1915-16 Left Front Fender

\$410.00 \$410.00




#238 1915-16 Touring & Roadster Right Rear \$410.00 #239 1915-16 Touring & Roadster Left Rear \$410.00



#240 1915-16 Center Door Right Rear #241 1915-16 Center Door Left Rear

\$470.00 \$470.00



#242 1915-16 Hack Right Rear Fender #243 1915-16 Hack Left Rear Fender

\$410.00 \$410.00

\$410.00

\$410.00



No Brackets

#244 1917-23 Passenger Right Front #245 1917-23 Passenger Left Front

\$585.00 \$585.00



#246 1917-25 Touring & Roadster Right Rear #247 1917-25 Touring & Roadster Left Rear

\$450.00 \$450.00

No Brackets

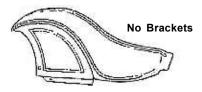
www.rootlieb.com

(209)632-2203

Southern wide track and Canadian fenders available. Call or write for information.

Ford Model T Fenders

Fine quality fenders made of same gauge metal as originals. Mounting holes are not punched to enable you to align the fender with the holes on your frame, aprons and running boards. The headlight mounting holes are punched and the offset area is die-stamped into the fender skirt. If your fenders do not have an offset, please advise and we will make your fenders without an offset.



#248 1917-23 Commercial Right Front \$585.00 #249 1917-23 Commercial Left Front \$585.00



#250 1917-25 Hack Right Rear Fender

\$450.00 #251 1917-25 Hack Left Rear Fender \$450.00



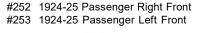
No Brackets

No Brackets



#254 1924-25 Coupe Right Rear #255 1924-25 Coupe Left Rear

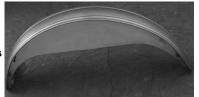
\$545.00 \$545.00



\$585.00 \$585.00

No Brackets

No Brackets



#258 1917-25 TT Truck Right Rear 1917-25 TT Truck Left Rear #259

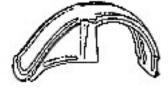
\$465.00 \$465.00



\$585.00 Fits 1924-27 TT Truck



#264 1926-27 Right Front Fender \$675.00 #265 1926-27 Left Front Fender \$675.00



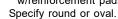
#260 1925 Sedan Right Rear Fender #261 1925 Sedan Left Rear Fender

\$650.00 \$650.00

Fender Brackets

#270 1909-14 Fender Brackets w/reinforcement pads & rivets

\$10.00



1915-16 Fender Brackets

w/reinforcement pads & rivets \$10.00

#272 1909-12 Round Fender Rivets \$0.15 1913-26 Oval Fender Rivets \$0.15




#273

#271

Model T Engine Pans



#EP330 1909-11 \$220.00



#EP332 1912-14 \$220.00



#EP334 1915-18 \$220.00



#EP336 1919-27 \$195.00

www.rootlieb.com


(209)632-2203

Ford Model T Splash Aprons Quality splash aprons for all Model T's

Same gauge as originals with the correct



contours and holes on all models.



1909-10 Splash Aprons

\$165.00



Early 1909 Splash Aprons

#304 1910-11 Torpedo Splash Aprons

\$165.00

\$180.00

\$205.00

#306

#302

1911 Splash Aprons w/bulge

\$445.00




#308 1912-14 Splash Aprons

#300

#310

1915-16 Splash Aprons

\$205.00




#312 1917-25 Touring & Roadster Aprons

#313

1917-25 Hack Splash Aprons


\$245.00



#314 1917-23 Sedan Splash Aprons \$230.00

\$245.00

#315 #316 1924-25 Sedan Splash Aprons Late 1925 Sedan Splash Aprons \$230.00 \$230.00



#318 #320 1926-27 Stock Splash Aprons 1926-27 Louvered Splash Aprons \$245.00 \$355.00

Ford 1928-29 Splash Aprons



#440 #440A 1928-29 Splash Aprons No Bulge 1928-29 Splash Aprons w/Bulge

\$245.00 \$320.00

#441 #442 1928-29 Louvered Aprons No Bulge 1928-29 1 Scoop Aprons No Bulge

\$355.00 \$565.00



#443

1928-29 AA Truck Aprons 96" long


\$315.00

www.rootlieb.com

(209) 632-2203

Ford Model T Running Boards

Superior running boards made from the only set of Ford blueprint dies. Same gauge metal as the originals. Accurate sharp script and diamond pattern and the contour and the shapes of the holes on the ends are exactly as the originals with the edges folded. Running boards are only sold in pairs.



#352 1909 Running Boards

\$215.00



#354 1910 Running Boards

\$215.00



1911-12 Running Boards

\$360.00



#358 1913-25 Running Boards

\$360.00



#360 1926-27 Running Boards \$360.00




1910-11 Torpedo Boards

\$315.00

Ford Model A Running Boards


Finest quality Model A running boards made from the original Ford blueprint dies. Same gauge metal as the originals. Edges are folded and the holes and contours are exactly as the originals. The diamond pattern on the commercial boards is sharp and even. On the 1928-29 running boards the script is sharp and clear and the tops are genuine rubber molded. The 1931 passenger boards are vulcanized with genuine rubber at 250 pounds of pressure at 350 degree heat with the rubber protruding through the holes on the bottom. The passenger boards have zinc molding strips included.




1928-29 Commercial Boards \$490.00



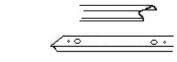
#364 1928-29 Passenger w/rubber \$370.00



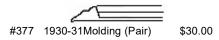
1930-31 Commercial Boards \$340.00



1931 Passenger w/rubber \$715.00



#371 1928-29 Molding (8 pc set) \$90.00



Body to Top Brackets





#TB64







#TB85

Hand Brake Cam



#TB50

#TB60

1912 Touring Front Extension

#TB66

#TB78

1912 Touring Back Extension 1911-12 Roadster Front Extension

\$45.00 \$45.00 \$45.00

#TB60 #TB64 1912 Touring & Roadster Front Extension #TB66 1911 Touring & Roadster Front Extension

\$45.00 \$45.00 \$45.00

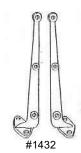
#TB78 #TB85 #TB50

Body Brackets

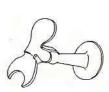








#1010	1909 Firewall to Body Bracket
#1011	1909-16 Body to Frame Brackets
#1207	1910-11 Torpedo From Frame to Body Bracket
#1432	1911-14 Frame to Firewall Brackets



\$15.00 \$20.00 \$15.00 \$80.00

#1428

1910-11 Torpedo Steering Column Flange-Brass \$70.00


#1440

1909-12 Stewart Clock Speedometer Combo Dash Mounting Bracket


\$100.00

Top Bows

Steam bent oak top bows with hand finished ends ready to install in your sockets.







\$300.00 #TB 1909-17 Touring Top Bows

Need to state year desired.

Accessory Parts







1911-12 666 Headlight

#L101 #L102 #L466

1909-10 E&J #466 Headlight 1911-12 E&J #666 Headlight 1909-10 Set of Five Lights #L666 1911-12 Set of Five Lights

\$350.00 each \$350.00 each \$1,725.00 \$1,725.00



#L103

1909-12 E&J Cowl Light

\$350.00 each



1909-12 E&J Tail Light #L104

\$350.00 each



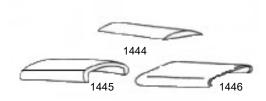
1910-11 Torpedo Cowl Lamp Bracket (pair)

#L100B 1911-14 Cowl Light Bracket (pair)

\$20.00



#L100R 1909-12 Touring & Roadster Tail Light Bracket \$35.00 each #L100S 1913-14 Touring Tail Light Bracket \$35.00 each



#1444 1909-10 Solid Brass Dash Molding #1445 1911-12 Solid Brass Dash Molding #1446 1912-14 Solid Brass Dash Molding

\$100.00 \$100.00 \$100.00



#847

#848

State Year Desired 1911-16 Flat Tube Brass Radiator State Year Desired

\$1,295.00

\$1,200.00

www.rootlieb.com

(209) 632-2203

Model T Windshield



1910-11 Torpedo 1909-12 Touring Top

41 1/2" x 12 3/4" Bottom 41 1/2" x 14 3/4"

1909-12 Replacement Windshields (No Glass) Includes Frame, Hinges and Brass Rods

1410 TORP	1910-11 Torpedo Complete Windshield	\$795.00
1411 TORP	1910-11 Torpedo Windshield Frame Only	\$485.00
1412 TORP	1910-11 Torpedo Windshield Hinges Only (pair)	\$85.00
1413 TORP	1910-11 Torpedo Windshield Rods	\$195.00
1415 TORP	1910-11 Deflector	\$30.00
1410	1912 Complete Windshield	\$760.00
1411	1912 Windshield Frame Only	\$485.00
1412	1912 Windshield Hinges Only (pair)	\$85.00
1413	1912 Windshield Rods	\$160.00
1415	1912 Deflector	\$30.00









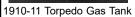
#1416 1911 Torpedo Windshield Support Brackets \$60.00 1909-11 2 pc Dash to Windshield Brackets (set of 4) \$45.00 #1417 #1418 1909-11 2 pc Dash Brackets (set of 5) \$25.00 #1419 1912-14 1 pc Dash to Windshield Brackets (set of 4) \$25.00

Top Accessory Parts Available

1909-17 Top Bows 1909-17 Top Sockets 1909-1912 Inside Body Top Irons Please inquire about the above items

Gas Tanks







1911-12 Gas Tank



1912-13 Round Gas Tank



1913-20 Round Gas Tank



1920-26 Oval Gas Tank


#GT910	1909-10 Gas Tank (End Outlet)	\$200.00	
#GT1112	1911-12 Gas Tank w/attached Sediment Bowl	\$245.00	
#GT1213	1912-13 Gas Tank (Center Outlet)	\$200.00	
#GT1320	1913-20 Gas Tank (10 gallon Round)	\$180.00	28" L x 10 5/8" W
#GT1320B	1913-20 Gas Tank Mounting Brackets	\$30.00	
#GT2026	1920-26 Gas Tank (10 gallon Oval)	\$180.00	28" L x 13" W x 8 3/4" H
#GT2026B	1920-26 Gas Tank Mounting Brackets	\$30.00	
#GT11	1911 Torpedo Gas Tank & Cap w/attached Feet (16 gallon Round)	\$310.00	26" L x 14 1/4" W x 15 1/2" H
#GT12	1912 Torpedo Gas Tank & Cap	\$285.00	
#GT12S	1912 Torpedo Saddles & Straps	\$125.00	

No Ford Script Made w/galvanized steel

www.rootlieb.com

(209)632-2203

Model T Speedster Kit



Curved Fender




Straight Fender

A speedster of classic design and elegance! A speedster that will provide you with hours of enjoyment as well as being an excellent investment. The T Speedster is easy to assemble, even for a beginner. You will need to provide your own chassis and running gear. The kit is designed to fit perfectly on any 1909 to 1925 chassis. For a low, racy look as shown in the above picture, use a dropped axle and lowered rear cross-member. Choose either the curved top or flat top special speedster fenders (as shown) with a free floating skirt. The Torpedo style hood gives a longer look and provides more ventilation. Use a monocle windshield as shown, or order a straight top fire-wall to use with a stock windshield. If you prefer a standard type speedster, use a stock axle and cross-member with our T Speedster body kit. Add your choice of early Model T stock fenders with corresponding splash aprons and running boards. You will have a speedster with a very pleasing design and proportion. Your own creativity will add the distinctive finishing touches. Complete speedster kit available as shown on the opposite page.

Shipped by Truck

Model T Speedster Kit



Tool Box 12" high 12" wide 27 1/2" long




#817 - T Speedster Hood



#815 - T Speedster Seat Skins



Gas Tank 16 5/8" High 10 1/4" wide 28 1/4" long 12-13 gallons





#818 - T Speedster Curved Rear Fender

#814 - T Speedster Gas Tank #813 - T Speedster Tank Blocks

#827 - T Speedster Brass Tank Straps

#828 - T Speedster Brass Filler Neck


#829 - T Speedster Lower Gas Outlet



#821 - T Speedster Splash Aprons

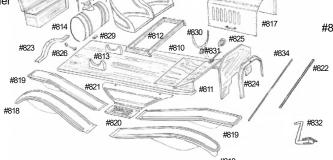


#820 - T Speedster Running Boards



#818 - T Speedster Curved Front Fender

#819 - T Speedster Straight Front Fender




#800 Complete T Speedster Kit (Includes #810-835) #805 Body Kit Only (Includes #810-816)

\$6,115.00 \$2,025.00

#810 #811 #812 #813 #814 #815 #816 #817 #818 #819 #820 #821 #822	Deck, Floorboards & Riser Firewall Seat Riser 18" Tank Blocks Gas Tank Seat Skins w/Wood Base & 3/4" Molding Tool Box (No Hardware) Hood Curved Fenders (Set of 4) Straight Fenders (Set of 4) Running Boards 8" x 21 3/8" Splash Aprons Brass Floor Molding 6-5' strips 3/4" x 1/4" x 60"	\$715.00 \$100.00 \$170.00 \$80.00 \$275.00 \$285.00 \$400.00 \$425.00 \$1525.00 \$1525.00 \$190.00 \$150.00	#823 #824 #825 #826 #827 #828 #829 #830 #831 #832 #833 #834	Rear Crossmember 2" drop Hood Former Steering Column Wedge Tail Light Bracket Brass Tank Straps 28 3/4" Brass Filler Neck Brass Lower Gas Outlet Brass Windshield Monocle Steering Column Bracket Rear Fender Brackets (pair) Wooden Hood Shelves Brass Dash Molding 79 1/4" long Aluminum Seat Molding	\$90.00 \$230.00 \$30.00 \$75.00 \$95.00 \$225.00 \$20.00 \$275.00 \$90.00 \$50.00 \$150.00 \$75.00	
--	--	---	--	---	--	--

Model A Speedster Kit



For those who prefer the open wheel style of the dirt-track racers, so popular in the 1920's & 1930's, we offer the Model A body kit. With its lean and racy look it draws attention everywhere it goes. The best racer body in terms of ease of construction, ease on pocketbook, and most important-it will give you the satisfaction of building a car you can be proud of. Full assembly instructions now come with the body, making it perfect for the beginning enthusiast.

Order now, so you will be ready to spend the next season with the wind in your hair and the crisp note of the exhaust in your ear.



Shipped by Truck

Model A Speedster Kit



Seats20 1/4" Wide
18" High
17 3/4" Deep

Gas Tank 35 5/8" Wide 16 5/8" High 10 1/8" Side 15-16 Gallons



#951 - A Speedster Hood



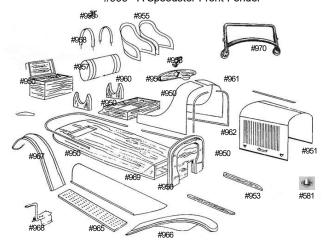
#970 - A Speedster 9 1/2" Tall Windshield Frame #970A - A Speedster 12 1/2" Tall Windshield Frame #970B - A Speedster 15 1/2" Tall Winshield Frame



#966 - A Speedster Front Fender



#967 - A Speedster Rear Fender



#900 Model A Speedster Kit Complete
(Includes Parts #950-970) \$7020.00

#905 Model A Body Kit Only (Includes Parts #950-962) \$3735.00

Free Color Brochure Upon Request

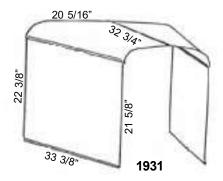
#950 Deck, Floorboards & Risers, Seat Risers, Tank Blocks, Fire-wall & Tool Box \$1,610.00

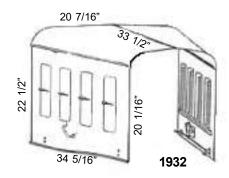
#951	Hood	\$550.00	#961	Metal Cowl	\$200.00
#581	Center Hinge Bracket (2 Needed)	\$25.00	#962	3/4" Molding (36 feet)	\$175.00
#953	Hood Blocks (pair)	\$80.00	#965	Running Boards	\$490.00
#954	Dash	\$95.00	#966	Front Fenders (pair)	\$1140.00
#955	Seat Skins w/Wood Base & 3/4" Molding	\$285.00	#967	Rear Fenders (pair)	\$890.00
#956	Steering Column Bracket	\$75.00	#968	Rear Fender Brackets (pair)	\$60.00
#957	Gas Tank	\$275.00	#969	Splash Aprons	\$205.00
#958	Tank Straps	\$95.00	#970	9 1/2" Tall Windshield Frame	\$500.00
#959	Brass Filler Neck	\$225.00	#970A	12 1/2" Tall Windshield Frame	\$500.00
#960	Brass Lower Gas Outlet	\$20.00	#970B	15 1/2" Tall Windshield Frame	\$500.00

www.rootlieb.com

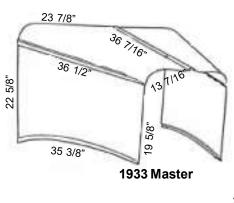
(209) 632-2203

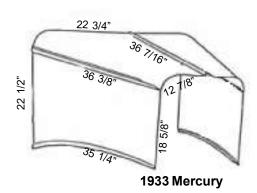
Page 42 Chevrolet 1931-35 Hood Measurements

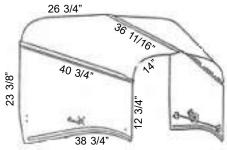




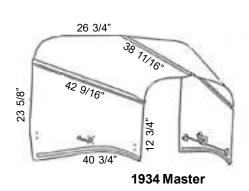
Top width measurements of hoods shown below are from the bottom of the belt line to the center line of the hinge.

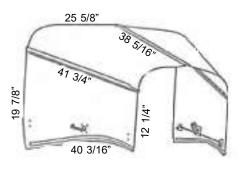






1934-35 Standard

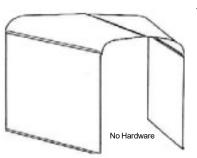




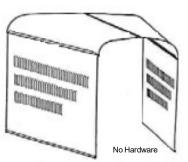
1935 Master

Chevrolet 1931 4 Pc Hoods

Fine quality 1931 Chevrolet hoods. Styles available as shown. No stock louvers available. Prices are without handles and clips and are not available.



1928-30 Chevrolet hoods are available.
Please inquire

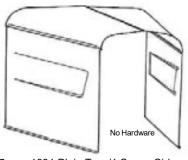


#9300	1931 Plain Tops/Plain Sides
#9301	1931 Pair Plain Tops Only
#9302	1931 Pair Plain Sides Only

\$620.00 #9315 \$320.00 #9316 \$320.00 #9317 #9318 1931 Plain Tops/3 Row Sides \$620.00 1931 Pair 3 Row Sides Only \$320.00 1931 3 Row Tops/3 Row Sides \$770.00 1931 Pair 3 Row Tops Only \$470.00



No Hardwar



#9305 1931 Plain Tops/1 Scoop Sides #9306 1931 Pair 1 Scoop Sides Only \$920.00 \$620.00 #9310 1931 Plain Tops/2 Scoop Sides #9311 1931 Pair 2 Scoop Sides

\$1220.00 \$920.00

\$595.00

\$250.00

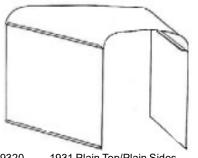
\$695.00

\$465.00

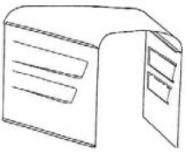
\$695.00

\$515.00

Chevrolet 1931 3 Pc Hoods



#9320 1931 Plain Top/Plain Sides #9321 1931 Plain Top Only #9322 1931 Pair Plain Sides only \$595.00 \$365.00 \$250.00 #9325 #9326 #9327 #9328 #9327A #9328A 1931 Plain Top/3 Row Sides 1931 Pair 3 Row Sides Only 1931 4 Row Top/3 Row Sides 1931 4 Row Top Only 1931 6 Row Top/3 Row Sides 1931 6 Row Top Only



#9335 #9336 1931 Plain Tops/2 Scoop Sides 1931 Pair 2 Scoop Sides Only \$1195.00 \$810.00

#9330 1931 Plain Top/1 Scoop Sides #9331 1931 Pair 1 Scoop Sides Only

www.rootlieb.com

(209)632-2203

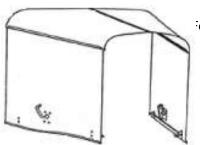
\$895.00

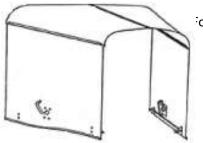
\$550.00

Chevrolet 1932 4 Pc Hoods
Prices shown do not include latching hardware. If hardware is needed add \$150.00 Stock 1932 hood doors in cold rolled steel and polished stainless steel are available.

Chrome spears are available.

or 1932 Ford style center hinge add \$25.00





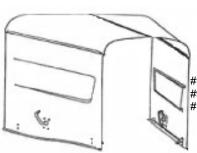
GUTTORALDIO DI PARTO DI LA CONTROLIO DE LA CONTROLICO DE LA CONTROL

#9400	1932 Plain Tops/Plain Sides
#9401	1932 Pair Plain Tops Only
#9402	1932 Pair Plain Sides Only

\$760.00 \$390.00 \$390.00 #9405 #9406 #9407 #9408

1932 Plain Tops/3 Row Sides 1932 Pair 3 Row Sides Only 1932 3 Row Tops/3 Row Sides 1932 Pair 3 Row Tops Only

\$760.00 \$390.00 \$910.00 \$540.00



49410 #9411 #9410A

1932 Plain Tops/4 Steel Door Sides \$2160.00 1932 Pair 4 Steel Door Sides Only \$2160.00 1932 Plain Tops/4 Stainless Door Sides \$2260.00

Hardware not shown in picture. Price includes hardware.

#9415 #9416

1932 Plain Tops/1 Scoop Sides 1932 Pair 1 Scoop Sides Only

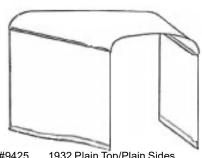
\$1060.00 \$690.00 #9420 #9421

1932 Plain Tops/2 Scoop Sides 1932 Pair 2 Scoop Sides Only

\$1360.00 \$990.00

Chevrolet 1932 3 Pc Hoods

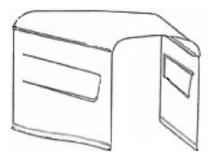
A vareity of 1932 hoods available as shown.




#9425 1932 Plain Top/Plain Sides #9426 1932 Plain Top Only #9427 1932 Pair Plain Sides Only \$715.00 \$405.00 \$330.00



#9430 1932 Plain Top/3 Row Sides \$715.00 #9431 1932 Pair 3 Row Sides Only \$330.00 \$715.00 #9432 1932 4 Row Top/3 Row Sides 1932 6 Row Top/3 Row Sides #9432A \$865.00 1932 4 Row Top Only #9433 \$505.00 #9433A 1932 6 Row Top Only \$555.00



#9445 #9446 1932 Plain Top/1 Scoop Sides 1932 Pair 1 Scoop Sides Only \$1015.00 \$630.00



#9447 #9448 1932 Plain Top/2 Scoop Sides 1932 Pair 2 Scoop Sides Only \$1315.00 \$930.00

www.rootlieb.com

(209)632-2203

Chevrolet 1933 4 Pc Hoods

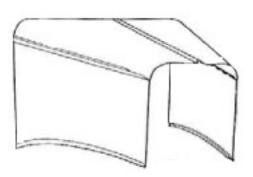
Fine quality 1933 Chevrolet hoods.

Available in Master and Mercury styles with a 1932 Ford Center Hinge.


No stock louvers or hardware are available.

Two front hold down clips on page #14

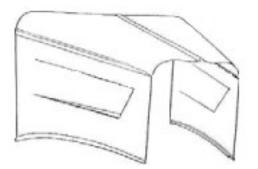
Other styles of 1933 Chevrolet hoods available if patterns are furnished.



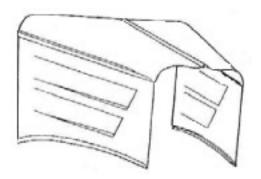
#9450	1933 Master Plain Top/Plain Sides	\$950.00
#9451	1933 Master Plain Tops Only	\$560.00
#9452	1933 Master Pair Plain Sides Only	\$410.00
#9455	1933 Mercury Plain Tops/Plain Sides	\$950.00
#9456	1933 Mercury Plain Tops Only	\$560.00
#9457	1933 Mercury Pair Plain Sides Only	\$410.00



#9460 #9461 #9462 #9463	1933 Master Plain Top/3 Row Sides 1933 Master Pair 3 Row Sides Only 1933 Master 3 Row Tops/3 Row Sides 1933 Master 3 Row Tops Only	\$950.00 \$410.00 \$1100.00 \$710.00
#9465	1933 Mercury Plain Tops/3 Row Sides	\$950.00
#9466	1933 Mercury Pair 3 Row Sides Only	\$410.00
#9467	1933 Mercury 3 Row Tops/3 Row Sides	s\$1100.00
#9468	1933 Mercury 3 Row Tops Only	\$710.00



#9470	1933 Master Plain Tops/1 Scoop Sides	\$1250.00
#9471	1933 Master Pair 1 Scoop Sides Only	\$710.00
#9473	1933 Mercury Plain Tops/1 Scoop Sides	\$1250.00
#9474	1933 Mercury Pair 1 Scoop Sides Only	\$710.00



#9475	1933 Master Plain Tops/2 Scoop Sides	\$1550.00
#9476	1933 Master Pair 2 Scoop Sides Only	\$101000
#9478	1933 Mercury Plain Tops/2 Scoop Sides	\$1550.00
#9479	1933 Mercury Pair 2 Scoop Sides Only	\$1010.00

Chevrolet 1933 3 Pc Hoods

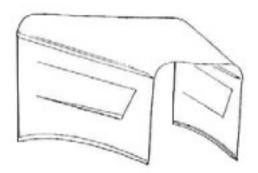
A variety of 1933 3 piece hoods available in both Master and Mercury styles. Shipped by Truck.



#9480	1933 Master Plain Top/Plain Sides	\$990.00
#9480A	1933 Master Plain Top Only	\$645.00
#9480B	1933 Master Pair Plain Sides Only	\$365.00
#9481	1933 Mercury Plain Top/Plain Sides	\$990.00
#9481A	1933 Mercury Plain Top Only	\$645.00
#9481B	1933 Mercury Pair Plain Sides Only	\$365.00

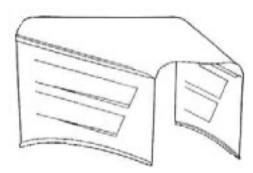


#9485	1933 Master Plain Top/3 Row Sides	\$990.00
#9485A	1933 Master 3 Row Sides Only	\$365.00
#9486	1933 Master 6 Row Top/3 Row Sides	\$1140.00
#9486A	1933 Master 6 Row Top Only	\$795.00
#9488	1933 Mercury Plain Top/3 Row Sides	\$990.00
#9488A	1933 Mercury 3 Row Sides Only	\$365.00
#9489	1933 Mercury 6 Row Top/3 Row Sides	\$1140.00
#9489A	1933 Mercury 6 Row Top Only	\$795.00



#9495	1933 Master Plain Top/1 Scoop Sides	\$1290.00
#9495A	1933 Master Pair 1 Scoop Sides Only	\$665.00

#9496 1933 Mercury Plain Top/1 Scoop Sides \$1290.00 #9496A 1933 Mercury Pair 1 Scoop Sides Only \$665.00



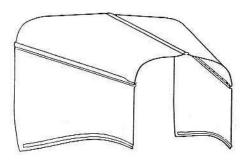
#9490	1933 Master Plain Top/2 Scoop Sides	\$1590.00
#9490A	1933 Master Pair 2 Scoop Sides Only	\$965.00
#9491	1933 Mercury Plain Top/2 Scoop Sides	\$1590.00
#9491A	1933 Mercury Pair 2 Scoop Sides Only	\$965.00

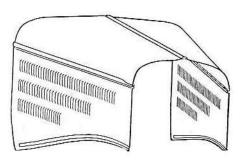
Chevrolet 1934-35 4 Pc Hoods

Fine quality 1934-35 Chevrolet hoods.

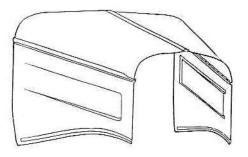
Available in Standard or Master styles with a 1932 Ford Center Hinge.

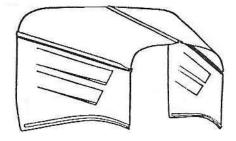
Two front hold down clips on page #14.





#9500 #9501 #9502	1934-35 Standard Plain Tops/Plain Sides 1934-35 Standard Plain Tops Only 1934-35 Standard Pair Plain Sides Only	\$950.00 \$560.00 \$410.00	#9510 #9511 #9520 #9521	1934-35 Standard Plain Tops/3 Row Sides 1934-35 Standard Pair 3 Row Sides Only 1934-35 Standard 3 Row Tops/3 Row Sides 1934-35 Standard 3 Row Tops Only	\$950.00 \$410.00 \$1100.00 \$710.00
#9505 #9506 #9507	1934 Master Plain Top/Plain Sides 1934 Master Plain Tops Only 1934 Master Pair Plain Sides Only	\$950.00 \$560.00 \$410.00	#9515 #9516 #9525 #9526	1934 Master Plain Tops/3 Row Sides 1934 Master Pair 3 Row Sides Only 1934 Master 3 Row Tops/3 Row Sides 1934 Master 3 Row Tops Only	\$950.00 \$410.00 \$1100.00 \$710.00
#9508 #9509 #9509A	1935 Master Plain Tops/Plain Sides 1935 Master Plain Tops Only 1935 Master Pair Plain Sides Only	\$950.00 \$560.00 \$410.00	#9517 #9518 #9527 #9528	1935 Master Plain Tops/3 Row Sides 1935 Master Pair 3 Row Sides Only 1935 Master 3 Row Tops/3 Row SideS 1935 Master 3 Row Tops Only	\$950.00 \$410.00 \$1100.00 \$710.00





#9530	1934-35 Standard Plain Tops/1 Scoop Sides	\$1250.00	#9540	1934-35 Standard Plain Tops/2 Scoop Sides	\$1550.00
#9531	1934-35 Standard Pair 1 Scoop Sides Only	\$710.00	#9541	1934-35 Standard Pair 2 Scoop Sides Only	\$1010.00
#9535	1934 Master Plain Tops/1 Scoop Sides	\$1250.00	#9545	1934 Master Plain Tops/2 Scoop Sides	\$1550.00
#9536	1934 Master Pair 1 Scoop Sides Only	\$710.00	#9546	1934 Master Pair 2 Scoop Sides Only	\$1010.00
#9537	1935 Master Plain Tops/1 Scoop Sides	\$1250.00	#9547	1935 Master Plain Tops/2 Scoop Sides	\$1550.00
#9538	1935 Master Pair 1 Scoop Sides Only	\$710.00	#9548	1935 Master Pair 2 Scoop Sides Only	\$1010.00

#9549 1934-35 Stainless Center Hinge Molding

\$35.00

Chevrolet 1934-35 3 Pc Hoods

A variety of 3 Piece hoods for your 1934-35 Chevrolet.
Available in styles as shown.
Shipped by Truck.

1934-36 Pickup hoods available. Please Inquire.



#9550	1934-35 Standard Plain Top/Plain Sides	\$990.00
#9551	1934-35 Standard Plain Top Only	\$645.00
#9552	1934-35 Standard Pair Plain Sides Only	\$365.00
#9555	1934 Master Plain Top/Plain Sides	\$990.00
#9556	1934 Master Plain Top Only	\$645.00
#9557	1934 Master Pair Plain Sides Only	\$365.00
#9558	1935 Master Plain Top/Plain Sides	\$990.00
#9559	1935 Master Plain Top Only	\$645.00
#9559A	1935 Master Pair Plain Sides Only	\$365.00







#9560	1934-35 Standard Plain Top/3 Row Sides	\$990.00
#9561	1934-35 Standard Pair 3 Row Sides Only	\$365.00
#9570	1934-35 Standard 6 Row Top/3 Row Sides	\$1140.00
#9571	1934-35 Standard 6 Row Top Only	\$755.00
#9565	1934 Master Plain Top/3 Row Sides	\$990.00
#9566	1934 Master Pair 3 Row Sides Only	\$365.00
#9575	1934 Master 6 Row Top/3 Row Sides	\$1140.00
#9576	1934 Master 6 Row Top Only	\$755.00
#9567	1935 Master Plain Top/3 Row Sides	\$990.00
#9568	1935 Master Pair 3 Row Sides Only	\$365.00
#9577	1935 Master 6 Row Top/3 Row Sides	\$1140.00
#9578	1935 Master 6 Row Top Only	\$755.00

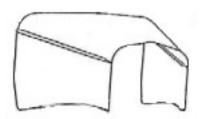


#9590	1934-35 Standard Plain Top/2 Scoop Sides	\$1590.00
#9591	1934-35 Standard Pair 2 Scoop Sides Only	\$965.00
#9595	1934 Master Plain Top/2 Scoop Sides	\$1590.00
#9596	1934 Master Pair 2 Scoop Sides Only	\$965.00
#9597 #9598	1935 Master Plain Top/2 Scoop Sides	\$1590.00 \$965.00

Chevrolet 1936 3 Pc Hoods

Page 49

3 Piece hoods for your 1936 Chevrolet. Available in styles as shown. Shipped by Truck.





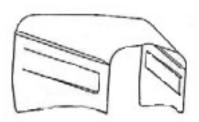
1936 Plain Top/Plain Sides 1936 Plain Top Only 1936 Pair Plain Sides Only



\$645.00 \$365.00 #9760 #9761 #9770

1936 Plain Top/3 Row Sides 1936 Pair 3 Row Sides Only 1936 3 Row Top/3 Row Sides 1936 3 Row Top Only #9771

\$990.00 \$365.00 \$1140.00 \$755.00



#9780 #9781

1936 Plain Top/1 Scoop Sides 1936 Pair 1 Scoop Sides



#9790 #9791

1936 Plain Top/2 Scoop Sides 1936 Pair 2 Scoop Sides Only \$1590..00 \$965.00

Chevrolet 1937 Hood Side Panels

Fine quality 1937 Chevrolet hood side panels. Available in styles as shown.

No hardware.



#9600 1937 Pair Plain Sides Only

\$410.00

#9601

1937 Pair 1 Row Sides Only

\$410.00



#9605

1937 Pair 1 Scoop Sides Only \$710.00

Chevrolet 1938 Hood Side Panels

Fine quality 1938 Chevrolet hood side panels. Available in styles as shown.

No hardware.



1938 Pair Plain Sides Only #9650

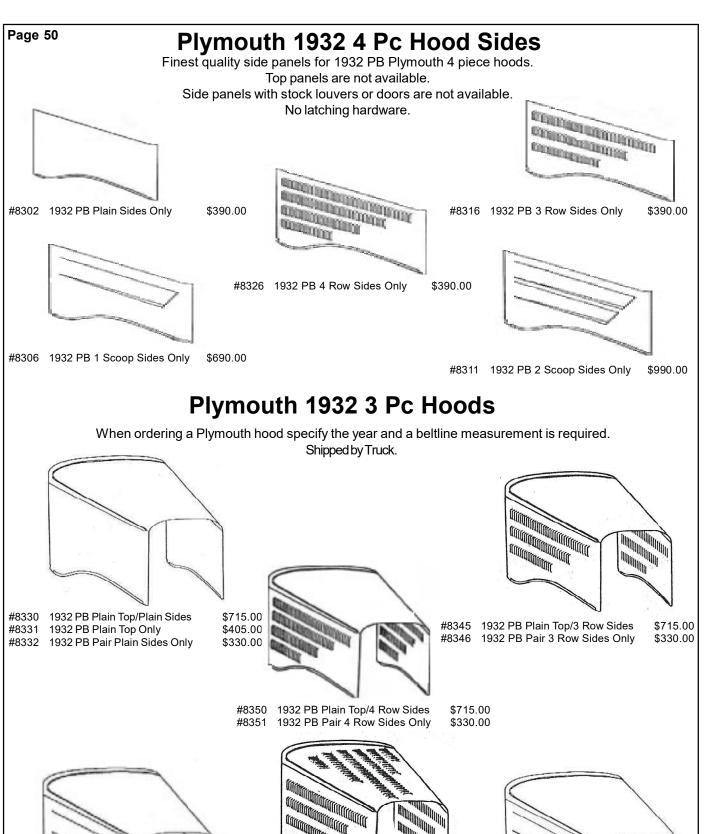
\$410.00




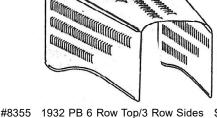
#9655

1938 Pair 1 Scoop Sides Only

\$710.00







1932 PB 6 Row Top Only

Sides \$865.00 \$545.00

#8335 1932 PB Plain Top/1 Scoop Sides \$1015..00 #8336 1932 PB Pair 1 Scoop Sides Only \$630.00

#8340 1932 PB Plain Top/2 Scoop Sides \$1,315.00 #8341 1932 PB Pair 2 Scoop Sides Only \$930.00

P.O. Box 1810 Turlock, CA 95381

#8356

Dodge/Plymouth 1933-34 4 Pc Hood Sides Page 51 A variety of side panel styles are available for 1933-34 Dodge/Plymouth 4 piece hoods. Top panels are no longer are available. Side panels with stock louvers or doors are not available. No latching hardware. MARITHMETON TO A STATE OF THE PARTY OF THE P #8416 1933-34 Pair 3 Row Sides Only \$410.00 #8402 1933-34 Pair Plain Sides Only \$410.00 #8421 1933-34 Pair 4 Row Sides Only \$410.00 #8406 1933-34 Pair 1 Scoop Sides Only #8411 1933-34 Pair 2 Scoop Sides Only \$1010.00 Make Sure to specify the year, make and belt-line measurement. Dodge/Plymouth 1933-34 3 Pc Hoods Fine quality 3 piece hoods to fit your 1933-34 Dodge/Plymouth. For a 1934 Dodge with 50" belt-line add \$150.00 to the price Shipped by Truck. #8500 1933-34 Plain Top/Plain Sides \$990.00 #8515 1933-34 Plain Top/3 Row Sides \$990.00 #8501 1933-34 Plain Top Only \$645.00 #8516 1933-34 Pair 3 Row Sides Only \$325.00 #8502 1933-34 Pair Plain Sides Only \$365.00 #8525 1933-34 6 Row Top/3 Row Sides \$1140.00 #8526 1933-34 6 Row Top Only \$790.00 1933-34 Plain Top/4 Row Sides \$990.00 #8520 1933-34 Pair 4 Row Sides Only #8521 \$365.00 #8505 1933-34 Plain Top/1 Scoop Sides \$1290.00 #8510 1933-34 Plain Top/2 Scoop Sides \$1590.00 #8506 1933-34 Pair 1 Scoop Sides Only \$665.00 1933-34 Pair 2 Scoop Sides Only (209)632-2203P.O. Box 1810 Turlock, CA 95381 www.rootlieb.com

Dodge/Plymouth 1935-36 4 Pc Sides

Finest quality side panels to fit your 1935-36 Dodge or Plymouth stock tops.

Top panels are no longer available.

Stock side louvers not available.

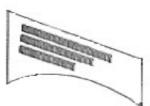
When ordering your hood be sure to specify the year, the make and the belt-line measurements.

No hardware available.

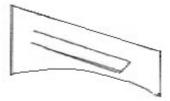




\$410.00







#8606 1935-36 Pair 1 Scoop Sides Only \$710.00

#8611 1935-36 Pair 3 Row Sides Only

Dodge/Plymouth 1935-36 3 Pc Hoods

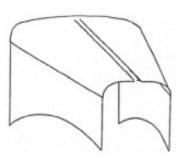
3 Piece hoods to fit your 1935-36 Dodge or Plymouth.

Stock side louvers not available.

Specify if center panel is to be smooth or with a raised offset.

On the hoods listed below if 6 rows of louvers are desired, add \$250.00 to the listed price. When ordering your hood be sure to specify the year, the make and the belt-line measurement. Shipped by Truck.

See page #16 for Hinge and Latch information.



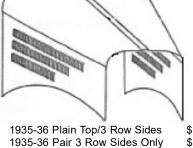
#8630 #8631 #8632

1935-36 Plain Top/Plain Sides 1935-36 Plain Top Only 1935-36 Pair Plain Sides Only





#8640



\$990.00 \$365.00

#8635

#8636



1935-36 Plain Top/1 Scoop Sides \$1290.00 1935-36 Pair 1 Scoop Sides Only

Important Measurements

When ordering a 1933-36 Dodge or Plymouth hood, you must specify the year, the make and the belt-line measurement.

This information is necessary to insure the correct hood for your car.


Shown below are the belt-line measurements for patterns that we have available.

1933-35	Dodge (short wheel base)	44 1/2"	Belt-line
1933	Dodge (long wheel base)	48"	Belt-line
1934	Dodge (long wheel base)	50"	Belt-line
1936	Dodge	47 1/2"	Side Hinge
1936	Dodge Pickup	43 5/8"	Belt-line
1933	Plymouth PC	43"	Belt-line
1933	Plymouth PD	45"	Belt-line
1934	Plymouth PE	46 1/2"	Belt-line
1934	Plymouth PF & PG	43 1/2"	Belt-line
1935	Plymouth	42 3/16"	Side Hinge
1936	Plymouth	45 1/2"	Belt-line

If your measurements are not listed please call or write for further information.

www.rootlieb.com

(209) 632-2203



Purchase Order

		Purchase C	nuei			
Bill To: Name						
Address				No Co	OD Orders	
City			I have enclo	osed my ch	neck or money order	
State			Plea	ıse charge	to my credit card	
Telephone		-		Visa		
Ship To: Name				Mastercard		
Address				Discover		
City _				t Number		
State _		Zip —	Expirati	ion Date	:	
Telephone _			3 Secur	ity #'s on b	pack of card	
Quantity	Item #	Description		Price	Extension	
		_				
				Subtotal		
			S	CA Tax Shipping		
Dootlish In	_		Balan	ice Due		
P.O. Box 18 Turlock, CA phone (209 fax (209	10 95381					

www.rootlieb.com

(209) 632-2203