

2023-24



TIMPAC HEALTHCARE

Lasers

Dermatoscopy

BION Peels & Serum

Radiofrequency

Diagnostics

Consumables

Liposuction

Lifting Threads

www.timpac.in



Timpac Healthcare, an ISO 9001:2008 certified organization offers the Expertise with an Experience of over 38 years in providing solutions to the Medical Fraternity and takes pride in achieving rapid growth whilst exercising ethical practices. Timpac has a strong sales and distribution network with a team of rich experienced exuberant youth, catering to over 6,500 happy customers across India and many abroad. Timpac takes pride in employing the largest pool of trained engineers as Service Experts in the Industry, to ensure that the sales process doesn't only result in a momentary gratifying experience, but a long lasting relationship, between the organization and the client. With the Corporate Head Office in New Delhi, branch offices in Mumbai and

representatives in all major cities, Timpac's nationwide presence ensures its customers that we are never too far from them.

To gain the long lasting confidence of our clientele, our team follows the motto to offer quality in both sales and after sale service, with the focus towards providing World-class Solutions with the Latest Technology available worldwide, in accordance with the real needs of the customer.

Established as manufacturers of Physiotherapy Equipments, Timpac forayed into Import and Marketing of Obesity Management technology in the Mid-90's, and then swiftly expanded it's trading arm to various branches of Aesthetics and Medicine, to become the leading company in the narrow niche that Timpac Specializes in. With Vast Experience, Strong Industry Relationships, Global Exposure and Strategic Alliances with Global Leaders, Timpac offers Complete Solutions and Implementation for:

- Dermatology Clinics
- Cosmetology Clinics/Departments
- Clinical Obesity Management Facilities
- Wellness Clinics & Medi-Spas
- Anti-Aging Clinics

• Timpac maintains it's over decade long leadership in the industry by consistently offering more to it's clients, whether it is through The International Institute for Training and Research in Aesthetic Wellness (IITRAW), a training

cademy, with faculties from around the world, offering training programs for young and seasoned professionals. Each endeavor makes Timpac the most trusted resource for most of the leading Doctors, Institutions, and Corporate in the core areas of Timpac's operations.

Consulting and knowledge sharing are the core of Timpac's operations, utilizing every bit of the expertise gained by our experienced consultants in Conceptualization, Implementation, Training and Marketing of complete Projects, understanding the diversity and uniqueness of each project, with customized solutions, keeping in mind Vision of our Clients and the Satisfaction of their Clients.

• Amity L - Hydrafacial

• Timpac Co2 Laser

577nm Pro Yellow Laser - For Vascular Lesion & Melasma

• Kentamed RF 100/120 (4 Mhz)/ RF Surgery with Tightening Probes

Monolith Asclepion Diode Laser 5000 Watt

• MCL 31 - Dermatology, Gynaecology, Snoring

Acne Scar / Keloid With Kentamed

Timpac Excimer - USA

• BION - PEELS & SERUMS

NEW IN 2023

- Dermatoscope Dermlite DI5
- Dermatoscope Dermlite Lumio 2
- Timpac Freezpen USA 📷
- Black Tree Hair Regrow Solution
- Layun Mono/Cog Threads
- Vip Italy Non Surgical Slimming
- Biotec Italy- Plasma Wave & Peel
- Biotec Italy- HIFU- No Consumable
- Timpac Healthcare Contacts

Corporate Office (Delhi):

A-15, 2nd Floor, Naraina Industrial Area Phase-2, New Delhi-110028 (India). Tel.: +91-11-45673300/20/24/40, +91-9811083717

Mumbai Office: Flat 4, Tulsi II, Four Bunglows Versova, Andheri (W) Mumbai - 400058

info@timpac.in | www.timpac.in

Place Your Orders orders@timpac.in +91 9312234734



Service Support online service@timpac.in ac.in +91 9811097837 Customer Care wecare@timpac.in +91 9311758904

Account: Timpac Healthcare Private Limited

Bankers: ICICI Bank, E-47, Naraina Vihar, New Delhi - 110028 A/c#033505003785 | IFSC Code: ICIC0000335 | Account Type- Current TIMPAC HEALTHCARE PVT. LTD. ACHIEVEMENT 2022 BEST MEDICAL LASERS & EQUIPMENTS COMPANY



Timpac WeCare - For you, WeCare!



Enter Billion Dollar Slimming industry with Timpac

Non-Surgical to Surgical Solution



Your way to **Perfect Body** with Combination Therapy



CRYOSLIM



Slimming Industry is 4 Times bigger than Aesthetic







Fractional CO2 Laser System

Application

- Scars (Acne scars, Burn scars, Surgical scars)
- Photo-damaged Skin (Large pores, Skin tone, SKin texture improvement
- Wrinkle
- Whitening
- Fractional skin resurfacing





Contents...

S.No.	Particulars	Page No.
1	Asclepion MedioStar Monolith (Diode Hair Removal)	1-2
2	Asclepion Alexstar Duo (Diode Hair Removal)	3
3	Asclepion NanoStar (Nano Second Q-Switched Nd:Yag Laser)	4 – 5
4	Asclepion PicoStar (Pico Second Q-Switched Nd:Yag Laser)	6-7
5	Asclepion Pro Yellow Laser (Vascular & Melasma Laser)	8 – 9
6	Asclepion MCL 31 Dermablate (Er:Yag Skin Lesions, Vaginal Tightening, Snoring)	10 - 11
7	Asclepion Bodylab (Weight Management & Body Shaping)	12 – 13
8	VIP Lipoline DUO (Non Surgical Slimming & Weight Loss)	. 14
9	Moller (Power Assisted LipoSuction)	15
10	Hydrafacial	16-17
12	Biotec Intrajet (RF & Electroporation)	18
13	Biotec Intrajet (Ultrasound)	19
14	Explore (Microneedling)	20
15	Dana Hiqueen (HIFU Laser)	20
16	Microdermabrasion	20
17	Aesthetic Devices	21
18	Economy Lasers Range	22-23
19	Timpac Acugel (Ultrasound Assisted Dermaelectroporation)	24
20	PRP	24
21	Cortex (Skin Ultrasound, DSM III Colormeter, Cryocan)	25-27
22	Bion (Peels & Serum)	28-30
23	Layun (Thread Lift)	31-35
24	Ecleris (Microdermabrasion with Dermaelectroporation)	36
25	Motorized Bed & Medical Devices Accessories	36
26	UV Photo therapy	37
27	Excimer (Vitiligo Laser)	37
28	Mesogun	. 38
29	Laser Accessories	38
30	Timpac Freezpen	39
31	Kentamed (Radiofrequency Surgery & Face Tightening)	40-41
32	Dermlite (Dermatoscopy DI5)	42-44

New **MEDIOSTAR**®

State-of-the-Art Laser Workstation for Medicine and Aesthetics









The new MeDioStar[®] offers an innovative, easy-to-maintain and expandable modular design with an intuitive user interface, efficient skin cooling and a two-handpiece system.

The new, lightweight and ergonomic Monolith handpieces are setting new standards in aesthetic laser medicine, ensuring maximum stability. The specially developed technology, design and treatment concept featuring a 360° contact skin cooling system as well as exclusively selected materials enables a long service life and absolute safety. There is a suitable solution for every need and numerous possible combinations thanks to the two-handpiece port system. The perfect tool for every user's day-to-day work.

The New MeDioStar[®] can be equipped with the following Monolith handpieces:





Monolith/YAG

With a spot size of 1 cm² and a maximum output of 1,000 watts, the Monolith ALX is the simple and inexpensive way to get started with professional hair removal

	Monolith S	Monolith M	Monolith L	Monolith XL
Spot size	1cm² (10x10 mm)	1.5cm² (15x10 mm)	3 cm² (30x10 mm)	10 cm ² (31.5x31.5mm)
Power	max. 1,275W	max. 1,700W	max. 3,400W	max. 5,000W
Fluence	1-50 J/cm ²	1-60 J/cm ²	1-60 J/cm ²	1-25 J/cm ²
Pulse duration	3-400ms	3-400ms	3-400ms	3-400ms
Wavelength	810/940nm	810/940nm	810/940nm	810/940nm

Specifications

- Maximum power combined with the shortest pulses.
- Unique wavelength mix 810/940 nm.
- Maximum speed for all skin types.
- Monolith handpieces with 360° contact cooling.
- Plug-and-play system for a fast set-up.
- Unique mechanics for easy maintenance.
- Ultra-sharp 10.1" LCD touchscreen display
- Consumable hygienic single use cap

755nm

ALEXANDRITE

1.4cm²

940nm VASCULAR 0.48 cm²

Optional handpieces



Wireless Footswitch

THE NEW POWERLINE HANDPIECES ALEXSTAR® DUO / FEATURES



THE DIODE LASER COMBINATION WITH 760 AND 1060 NM FOR HAIR REMOVAL



Powerline /ALX

The best choice for the quick treatment of dark hair types is the PowerLine ALX with a 3 cm² spot size and max. 5,000 watts of power.



Powerline /YAG

The best choice for the quick treatment of dark skin types is the PowerLine YAG with a spot size of 3 cm² and a maximum output of 4,000 watts.

ergonomic and lightweight handpiece

HANDPIECES	POWERLINE ALX	POWERLINE YAG	POWERLINE L
Power	max. 5000 W	max. 4000 W	max. 5000 W
Wavelength	760 nm	1060 nm	810 / 940 nm
Pulse duration	3 – 100 ms	3 – 400 ms	3 – 400 ms
Fluence	max. 50 J/cm ²	max. 60 J/cm ²	max. 60 J/cm ²
Spot size	3 cm ²	3 cm ²	3 cm ²

VanoStar[®]Family

THE ADVANCED Q-SWITCHED-LASER-FAMILY ON THE MARKET

Asclepion

APPLICATIONS

- Tattoo removal
- Benign pigmentation removal
- Skin rejuvenation







RESULTS

QUALITY STATE OF THE ART TECHNOLOGY

The NanoStar[®] Family comes with a variety of choices of flattop and fractional handpieces. The OptiBeam II technology guarantees a highly precise beam profile and the fractional handpieces expand the treatment options. DF stands for «Deep Fractional» and it's particularly indicated for skin resurfacing and scars procedures. HC stands for «High Coverage» and it's particularly indicated for the treatment of photoageing and pigmentations.

Advantages

Ν

- Big and clear 10.4 inch LCD touch screen
- Big buttons and symbols that are clearly visible
- 🛨 Dark background for higher contrast and colour brilliance
- Clear lines and rounded edges, similar to designed device
- Overline the setting of the setti

N

8 mmØ DF 9 mmØ HC 5x5 mm 4x4 mm 3x3 mm 2x2 mm

TECHNICAL SPECIFICATIONS

Laser	Nd:YAG, class 4		532nm:6 ns (QS)
		Pulse duration*	6 ns + 6 ns (OP) 1064nm: 6 ns (QS)
Wavelength	532 nm; 1064 nm	duration	6 ns + 6 ns (OP)
			300 µs (PT)
Frequency	Max. 10Hz		532nm: 12.5 J/cm ² (QS)
			15 J/cm ² (OP)
Weight	Approx. 150 kg	Max. Fluence	1064nm: 25 J/cm ² (QS)
			37.5 J/cm ² (OP)
Display	10.4" LCD Touchscreen		50 J/cm ² (PT)
	2x2;3x3	;4x4;5x5mm ² square	
Handpieces	Fractional Ø 8 mm (DF) with typica	al cover rate 3 % – 10	% (depending on wavelength)
	Fractional Ø 9 mm (HC) with typica	Il cover rate 20% – 40	0% (depending on wavelength)
Dimensions	53 cm x108.1cm	x110.2cm (W x D x H	H)
	* QS = Q-Switched; OP = Opti-Pulse; PT = Phot	o-Thermal(All spec	ifications are subject to change without notice)













Е





APPLICATIONS





Skin rejuvenation



Interface : Large, clear and sharp 10.1" LCD



OUALITY STATE OF THE ART ENGINEERING

With the PicoStar[®] Asclepion has created a completely new handpiece. The ergonomically and lightweight design offers the physician an easy tool for his daily work. With special developed optics the laser creates a very precise beam profile.

Advantages

- Up to 4 wavelengths
- Highest energy and shortest pulses
- Homogeneous spot
- Automatic spot detection
- No pre-pulses
- No consumables



MODERN & ERGONOMIC DESIGN

DYE 585 HANDPIECE



DYE 650 HANDPIECE

TECHNICAL SPECIFICATIONS

ZOOM ST HANDPIECE

MADE OF STAINLESS STEE

Laser	Nd:YAG, class 4		Spot Size	Zoom ST	2 - 5 mm Ø
	Nd:YAG	532 nm, 1064 nm	Spot Size	DYE*	2.5 x 2.5 mm ²
Wavelength	DYE*	585 nm, 650 nm	Frequency	0.5 - 10 Hz	
Pulse Duration	300 ps		Display	10.1" LCD with Touc	hscreen
Energy	Max. 800 mJ		Dimensions	$42 \times 116 \times 106 \text{ cm}^3$ (V	V x D x H)
Power	2.6 GW		Weight	approx. 160 kg	

(* optional, availability expected Q1 2020)









(All specifications are subject to change without notice)



SAY NO TO PULSED DYE LASER!

577nm Pro YELLOW LASER



Vascular Diode Laser multiple applications in dermatology

The newest generation of "vascular" lasers

First argon laser for vascular treatments was introduced by Asclepion in 1984. The new **QuadroStarPRO** will be the first Table-Top-Laser for aesthetic laser treatment, available in four different wavelengths (green, yellow 940 & 980nm).

- 🕒 High performance and reliability
- 🕒 Maximum for haemoglobin absorption (577 nm)
- 🕒 Low melanin absorption for fewer side effects (577 nm)
- Scanner with integrated skin cooling available (532 nm & 577 nm)
- 🚯 Homogeneous beam profile for maximum precision
- Small, compact, lightweight systems
- 🕑 No consumables
- 🕑 Transport case available



made in

APPLICATION

- Melasma
- Rosacea
- Hyper Pigmentation
- Port-wine stain

With iPad App



QuadroStar PRO MILLOW

Scanner with skin cooling

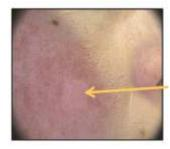
Pulse Dye Laser

Dye has 6 months life Purpura is Produced Required Maintenance Not Portable No Fractional Mode

Yellow Laser

Vs

No Dye required No Purpura No Maintenance Portable Fractional Mode



Rosacea :

Typical immediate reaction using the sacnner

Lighten up of the scanned area

INDIAN PATIENT FRIENDLY NO CONSUMABLE | NO MAINTENANCE

QUADROSTAR PRO



Application - Advantages of Yellow

Vessels heated to 70°C will get damaged

high

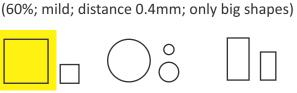
- Hot blood damages the inner wall of the vessel (intima)
- Very high absorption in blood causes heat very efficiently (with lower fluence)
- If less fluence is needed, shorter pulses are possible, which are additionally more effective for fine vessels

Using the pulse duration of milliseconds with 577nm YELLOW LASER there is no purpura as with the short pulsed Dye lasers

Specifications

- Spot size: 1 mm, Area maximum 15 x 15 mm
- Scan density:

• Shapes











BEFORE 30 Days after 1 Sessons











MCL 31 Dermablate

THE WORLD'S BEST & MOST SUCCESSFUL



INNOVATIONS FOR YOUR MEDICAL PRACTICE

The MCL31 Dermablate has a modern design and is equipped with latest laser technology. The system can be used in a wide variety of following specialist areas.

DERMATOLOGY

Skin Resurfacing Periorbital Wrinkles Perioral Wrinkles Acne Scars **Exophytic Scars**

GYNAECOLOGY

Vulvovaginal Atrophy Dyspareunia Itching and burning Loss of elasticity Mild stress incontinence

ENT MEDICINE

Snoring

SURGERY Cutting





Seborrheic Keratosis





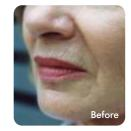






Advanced Skin Resurfacing

ACNE SCARS







Juliet the feminine laser

HANDPIECES UPGRADE

MCL 31 Dermablate



45° Reflector, MicroSpot 9x9 mm, 169 MicroSpots 425 µm optional: 4:5 mm optic adapter 360° cone handpiece

-Spot Handpiece

for





Steri-Spot

Acne Scar & Vaginal Tightening

APPLICATIONS

- - Acne Scar Treatment
- Fractional Skin Resurfacing Epidermal and Dermal Lesions
 - Vaginal Tightening (VT)

VT procedure takes less than 15 minutes and can be performed without need for anesthesia.

The attenuation of the symptoms can be observed immediately after the first treatment.

VAGINAL ATROPHY



VAGINAL ATROPHY AND DRYNESS VAGINAL RELAXATION SYNDROME (VRS) **STRESS URINARY INCONTINENCE (SUI)**

ANTI SNORING TREATMENT

ROMEO® REPRESENTS A FAST, GENTLE AND EFFECTIVE TREATMENT FOR PATIENTS WHO DO NOT WISH AN INVASIVE TREATMENT OR IN CASES WHERE OTHER TREATMENT METHODS ALREADY FAILED



TIMPAC'S



WAY OF WEIGHT MANAGEMENT & BODY SHAPING

YOUR WAY TO A PERFECT BODY

Asclepion

LOSE FAT & BUILD UP YOUR MUSCLE THANKS TO NEUROMUSCULAR STIMULATION

Bodytah

APPLICATIONS

T

- + Muscle building
- + Fat reduction

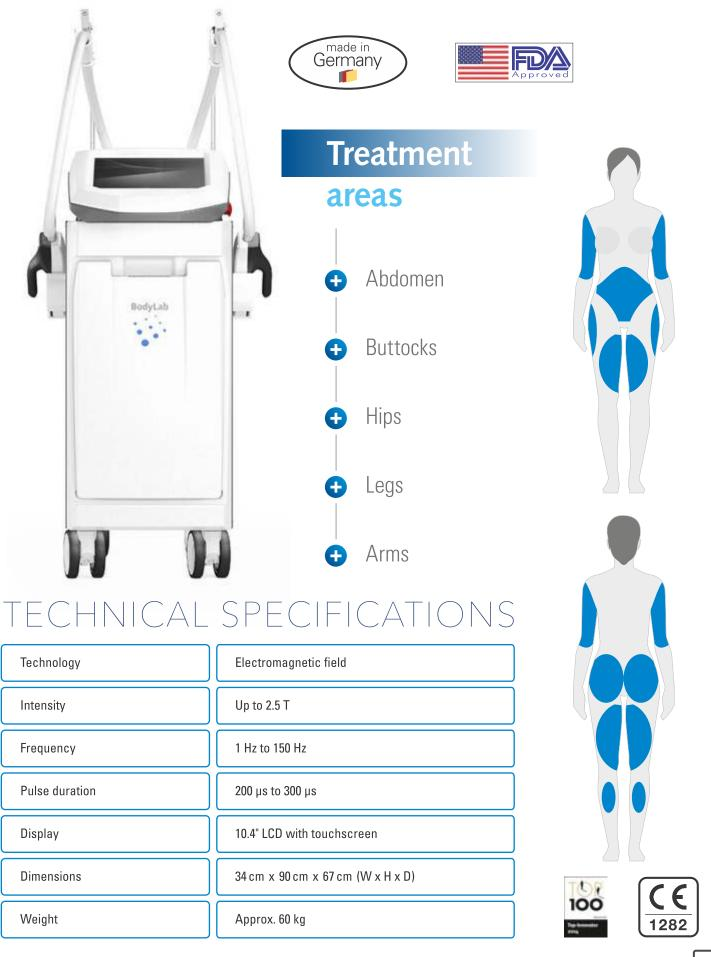






BodyLab







OLNE

ITALIA Face & Body

Inch loss in 1st session 3-5 cm. Patient feels confident to pay you 1st day

A MUST BUY for Non Surgical SLIMMING & WEIGHT LOSS Complete Body Shaping & Weight Management System

Transion: Slimming & firming **Isogei:** Quick and complete firming Linfogei: Lymphatic and venous Cavitation

The VIP Srl, an Italian company, manufactures and distributes equipment elettro estetiche computerized technology for building the centers of Aesthetics and Aesthetic Medicine. Founded in Turin 40 years ago, holds the record of the technology more 'advanced for the scientific treatment of the most' popular aesthetic and medical aesthetic blemishes.

Since 1970, 400,000 customers worldwide

NON SURGICAL BODY CONTOURING **ADVANCED TECHNIQUES**

ADVANCED ISOTONIC ELECTRONIC EXERCISE

FATTY ABDOMEN AND THIGHS



ISOGEI - FACE LIFTING

1st Session

3 years warranty

Made in France

Made in Italy

CRYOSLIM Cryolilpolysis

Recognized as the best Quality/ Price Ratio

Sculpt your Body with Cryo Lipo No Consumable, Non Surgical Profitability reach in 1 to 4 months

CRYOSLIM Technology

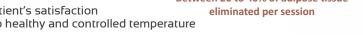
Unique device with 4 thermal extractors (Peltiers)



High patient's satisfaction Optimal security thanks to healthy and controlled temperature

Made in France

Between 20 to 40% of adipose tissue eliminated per session



Modular system for vibration-assisted liposuction





Vibration liposuction is a tried-and-tested method for fat removal. With this method, the suction cannula is vibrated axially which, in combination with the suction vacuum, cuts and removes the fatty tissue microscopically and gently. The vibrations enable the surgeon to work with greater precision and the separated fat cells are then easier to suction off. This technique offers advantages for both the surgeon and the patient.

· Gentle and homogenous fat removal

- Time savings
- · Less force is required to move the cannula, the
- \cdot surgeon is thus able to work with greater precision.

Liposat Basic

The infiltration pump Liposat[®] power has been specially developed for tumescent local anaesthesia. The pump rate can be adjusted to the specific application. Once the set volume has been reached, the pump stops automatically.



made in Germany

The vibration drive Vibrasat[®] power makes it easier to suction away fat thanks to very fast and short longitudinal movements. The process is therefore less traumatic for patients and less tiring for the doctor. The ergonomic form of the hand grip makes working extremely pleasant.







Vacusat Power

The surgical suction device Vacusat[®] power is an extremely powerful and untiring piece of equipment which is both quick and simple to operate. Thanks to its innovative insulation technology, it is audibly quieter when operated.



PEELS & SERUM

SKIN REJUVENATION STSTER 20%, 35%, 50% & 70%

BION

TOPICAL

FACE REJUVENATING

GEL

BION

TOPICAL

FACE REJUVENATING

GEI



PRE PEEL SKIN CLEANSER

SKIN NEUTRALISER



TOPICAL MESO HAIR AQUASOL

ELIGHTENING

Launching New Combination Peel Lightening & Anti-Aging serum soon...









Specifications

Vacuum Power	1 Bar Max.
Max Output	350 VA
Oxygen Jet Vacuum	O-8 bar
Controller	LCD Display Screen (8" Screen Control)
Application Area	Face
Working Handle	 Hydra dermabrasion Diamond dermabrasion handle with 9 diamond tips Spray Gun Oxygen Injector Bio Microcurrent wand Skin Scrubber Handheld PDT Light Ice Handle Electric Mirco Needling Handle Facial Ultrasound handle
Input Voltage	220V-50Hz, AC 110V-60Hz
Packing Size	1215cm*, 60cm*, 60cm*
Gross Weight	35 Kg
Color	Silver, Blue, Black
Warranty	1 Year for main machine/ 3 months for accessories





Diamond Dermabrasion









PDT Light

Spraygun



Liquid Collection Bottle





biotec Italia Made in Italy

Introject

Multiple action skin technology.

- PLASMAWAVE - MESOWAVE

INDICATION

- Acne.
- Post-acne scars.
- Scars and keloids.
- Blepharoplasty.
- Face and neck lifting.
- Superficial and deep wrinkles.
- Lifting of excess skin of arms and abdomen.

- PORATIONWAVE
- RADIOWAVF
 - Onfalolifting (lifting of the umbilical region).
 - Stretch marks.
 - Skin discoloration
 - (age spots, solar lentigo).
 - Hair loss
 - Enlarged pores.

PlasmaWave Intraject

TREATMENT ACTIVATION

GENERAL TECHNICAL SPECIFICATIONS

POWER SUPPLY POWER DIMENSIONS CATEGORY

WEIGHT **PROTECTION FUSES** SAFETY CLASS AND APPLIED PART TYPE

Control panel button and foot pedal 100÷240 Vac 50/60 Hz 160W (modalità operativa) 400 x 400 x 220 mm Apparatus using radio frequency and electroporation 16 kg 2 x 2AF 250V IBF

TECHNICAL SPECIFICATIONS PlasmaWave & PlasmaPeel

TYPE

FREQUENCY WAVE SHAPE TYPE

MAXIMUM POWER OUTPUT **OPERATING MODE**

Plasma generation through ionization of atmospheric gases (virtual electrode) 87.8 kHz Amplitude modulated sine wave Vpp=1800V max with open circuit 60 W Continuous (with pedal pressed down)



Before (MesoWave)

Before (MesoWave)



Before (PlasmaWave)





15 days after/4 sessions



30 days after/1 session



Before (PlasmaPeel)

60 days after/4 sessions



BODY

FOCAL DEPTH MAX POWER APERTURE DIAMETER FREQUENCY



FACE

BODY



Made in Korea

EXPLORE /

Minimally Fractional RF Microneedeling 4mm Needle Depth, 60 Watt, Maintenance Free

Invasive & Non-invasive The Harmony of 2 Way Hand-Piece



Gone with Explore

- Aging skin (Lifting, Elasticity, Firmness, Anti-Wrinkle)
- Scar Treatment (Acne Scar, Normal Scar, Keloid)
- Acne, Goose bum skin, Striae distensae (Stretch Mark)

Biometic RF - Only invasive RF can combine with stem cell or PRP

Power control - each 0.1 sec control Explore enables RF pulse time by SPECIFICATIONS EXPLORE

Explore enables RF pulse time by	or conre	
0.1sec and can freely control energy delivered area.	Туре	Electro-surgical Device
elleigy delivered alea.	Power	1.8W - 60W, OFF
	ON TIME	1ms-120ms
	OFF TIME	0.5sec - 3.4sec
Time Power 30	Needle type	Invasive / Non-invasive
	Electrical	100-240VAC, 50Hz/60Hz
	Dimension	330(W) X490(D) X 1175(H)mm
Time Power 60	Weight	22kg

Users: Dr. Punit Rekhi, Punjab, Dr. Ayush Agarwal, Bareilly Dr. Gambhir, (Plastic Surgeon), Delhi Dr. Manju Kesri, Ghaziabad, UP

Dr. Leena Bhatnagar, Jaipur Dr. Phanisree, Hyderabad Dr. Sandeep Gola, Hyderabad Dr. Mahesh Jadwani, Nagpur Dr. Bandana Bindal, Gurgaon HI-QUEEN High Intensity Focused Ultrasound

Immediate visible effect just after one treatment.





HIFU

Less Down Time

Non-Invasive

Less Pain

Penetrate deep into the SMAS layer without any skin damage. This causes immediate skin tightening and lifting. With time more collagen and elastin are produced throughout all depths resulting in skin rejuvenation and a V shape face.



SPECIFICATIONS HIFU

Energy Output	0.1-1.5 J/cm2
	4,5mm - 414z
Cartridge	3.0mm - 4敝
Depth	1.5mm - 7Mz
	13mm - 2Mz (Obesity)
Length	24 mm(Full)
	12 mm (Half)
Interval	1.0, 1.5, 2.0mm
Weight	35kg



AESTHETIC DEVICES





TSJO Lasers & Aesthetic Equipments AN ECONOMY RANGE FROM TIMPAC

Nd Yag 3 IN 1 Laser Platform **Q-Switched** IPL LASER (OPT + SHR) RF



Specification

:

:

Illuminant	:
Spectral Range	:
Illuminance Area	:
IPL Energy	:
Adjustable pulse width	:
Pulse Number	:
RF Energy	:
RF Frequency Bipolar	:
Laser Wavelength	:
Laser Type	:
Laser Energy	:
Laser Frequency	:
Display Screen	:
Cooling system	:

Total Power

Voltage

cation approve
IPL
480/530/640-1200nm
15*50mm
1-50J/cm ²
2-99ms
1-5
1-50
5Mhz(3 treating probes)
1064nm/532nm
Q Switch Nd:YAG
50
1-5Hz
8 itch color touch screen
Water cooling +
semiconductor
refrigeration, air cooling
2500W
AC100V-220V



Q-switched nd yag Laser With Articulated Arm

The wavelength Energy range The screen Spot size **Repetition frequency** The pulse width Continuous working time

Cooling System

Temperature requirements $10^{\circ}C \sim 30^{\circ}C$ Humidity Voltage

1064nm/532nm 100-2000mJ(1064nm) 10.4 TFT touch screen 2-10mm 10Hz 5-7ns Can work continuously for 24 hours(when the room Air cooling and water cooling ≤85% 220v±10%,50/60HZ

INTENSE PULSE LIGHT **RF + IPL E-LIGHT**

Specifications

Wavelength (Spectrum) Energy Density (Fluence) **RF Energy** Spot Size Pulse Repetition Rate Pulse Duration Pulse Delay Pulses IPL Peak Power **RF** Power Cooling

640-1200nm(HR) 10-60J/cm2 Up to 50W 15*50mm2 (HR) 0.2Hz; 2Hz 0.5-15ms 1-50ms 1-15 pulses 1400W Max. 100W

Continuous Crystal contact cooling (-4 $^\circ\!\mathrm{C}\,^{-}\!4\,^\circ\!\mathrm{C}$) + Air cooling + Closed water circulation cooling



Lasers & Aesthetic Equipments AN ECONOMY RANGE FROM TIMPAC





PAINLESS DIODE LASER HAIR REMOVAL



Specifications

Laser type	Diode laser
Laser wavelength	755nm,808nm&1064nm
Display	10.4" color touch LCD display
Output power	1500W
Spot size	12 x 12 mm ²
Pulse width	8-685 ms adjustable
Energy	2-120 J / cm ² adjustable
Frequency	0.5-10 Hz
Cooling mode	close-cycle water cooling
Cooling	water + air + semiconductor
Temperature of probe	0~3°C
Dimension of machine	59*59*146cm
Dinension of package	70*70*126cm
Net weight	45 kg
Gross weight	61 kg
Voltage	AC 220V/50Hz;AC 110V/60Hz
Packing	Aluminum alloy case

Q-switched Nd:yag Laser

System For Tattoo & Pigmentation



Technical Specification:

Light Source	Picosecond Q-switch Nd:YAG laser
Controlling system	8.4 inch color touch screen
Wavelength	532nm, 755nm, 1064nm
Output Energy	Single Pulse: 532nm 400mJ; 1064nm 800mJ Single Pulse: 532nm 800mJ; 1064nm 1600mJ
Energy density(Max)	1064nm: 15.0; 532nm: 6
Pulse duration	2000ps
Repetition Rate	1-10Hz adjustable
Spot size	0-10mm adjustable
Cooling system	Closed cycle water to air heat exchanger
Weight	24kg

Fractional CO² Laser

RF-activated CO2 Fractional laser Combines Ultra-pulse and fractional laser technology

l	Wavelength	10,600nm	122
l	Power Output	1-40W	
l	Laser Type	UltraPulse; CW; Fractional	0 70
l	Spot Size	0.12mm & 1.25mm (adjustable)	
l	, Spot Density	Up to 102400 dot	
l	Scan Size	Up to 20*20mm	
l	Scan Shapes	Square; Rectangle; Circle;	
l		Triangle; Rhombus; Ellipse; Line	
l	Beam Patterns	Standard; Random; Scatter	
l	Aiming Beam	5mW red diode laser, 635nm,	
l		adjustable intensity, blink on/off	
l	Beam Delivery	Articulated 7-joint arm	
l		with up to 360° rotation	0
	Cooling	Self-contained, closed cycle	5





Favourite of Dermatologist for over 20 years

Ultrasound Assisted Dermaelectroporation • Non-Invasive • Painless • Inexpensive NEW Application Post Q-Switched Nd:YAG for TATTOO andPigmentation



TIMPAC ACUGEL is a portable & highly personalized machine. It is completely solid state & very easy to use. It uses a unique form of electroporation alongwith electro mechanical energy which penetrates the tissues very deeply. The energy released into the tissue vibrates mechanically at high frequency for a very small range of movement, at cellular level, the molecules are oscillated about million times a second but for a distance of few millimicrons. The result is electroporation alongwith cellular massage for the cells, improvement in blood circulation, reduction edema. Resultant synergy works much better than electroporation or ultrasound used independently.

APPLICATIONS

- Under Eye Dark Circles,
- Under Eye Bags,
- Facial Rejuvenation
- Lymphatic Drainage

Under Eye Dark Circles



 Penetration of Ingredients to deep



Courtesy: Dr. Aashish Khurana New Delhi





BEFORE



BION Lightening products Use with Acugel Brightening Gel Brightening Mask



TYROSINASE INHIBITORS WITHOUT HYDROQUINONE

Brightening Gel Brightening Mask Made in France Use with Acugel Post Acugel Treatment I-II Level Lightening In 20 min.

Composition: Bearberry Extract, Mulberry Extract, Licorice Extract, Grapefruit Extract, Scutellaria Extract

ECLERIS DERMA-ELECTROPORATION Needle-FreeMesotherapy



Platelet Rich Plasma AUTOLOGOUS CELLULAR REJUVENATION



CRYO PRO

Withdrawal

Dewars

Storage Cans

Tube

CORTEX Technology

Liquid Nitrogen Cryosurgical Unit with Various Probes

At -196 deg.C liquid nitrogen is the most efficient coolant to be used for cryosurgical treatment. Our CryoPro treatment units as well as the comprehensive accessory program are designed to provide reliable and trouble free operation even after extensive freezing due to the use of high quality materials and careful quality control in all production stages.

In addition to the treatment units we also supply liquid nitrogen storage containers and withdrawal devices to conveniently fill the CryoPro units.

The CryoPro units are available in sizes of 0.5 I (Maxi) and 0.35 I (Mini) and come with a three year world wide warranty against manufacturing and material defects.

Standard Accessories





Sprav "A" 1.00 mm *In the CryoPro® box

Sprav "B" 0.75 mm *In the CryoPro® box





*In the CryoPro® box

Bent Sprav extension, 0.55 mm *In the CrvoPro® box

Optional

CryoPro



Optional TIPS

Contact probes: Miniature sized, gold plated. For tiny to small lesions - e.g. small flat warts, lesions near the eye or on the eyelid.



Contact probes: Medium sized, gold plated. For small to medium size lesions - e.g. flat warts, small benign tu-mors, lesions near the eye.

	and the second se	-
		-
		Press of
		100
4 mm		







Contact probes: Large, gold plated. For medium size to large lesions - e.g. flat warts, benign tumors.



10 mm



20 mm

30 mm

Standard spray tips: A - heavy spray for large lesions and superficial desquamation, B & C - medium output for general application, D - fine spray for small lesions.



A aperture (Ø 1.0)

Special spray tips:

Bent spray extension



B aperture (Ø 0.75)

Straight spray extension



Soft peel desquamation tip





Luer lock adapter (KELOID & MORE)

Neoprene cones

D aperture (Ø 0.45)



Special attachments & accessories:

Spray tip cleaning adapter







CORTEX Technology

Users : AIIMS, New Delhi & AIIMS Rishikesh

New and upgraded version: The DermaLab Combo 4

The DermaLab Combo 4 has just been launched with a new exclusive and functional design, completely upgraded software, and new advanced features.

The DermaLab Combo 4 is a highly accredited skin analysis powerhouse, which delivers all the parameters you need in one elegant instrument for true skin analysis.

Maximize your success with the complete skin analysis solution

Increase your succes by performing advanced skin analysis. Use a professionel flexible instrument that allows you to meet every need for skin measurement.

In research the DermaLab Combo will provide you with the strong objective and valid data, you need in your documentation provided by a trusted and recognized partner with many years of experience.

In the aesthetic clinic you can identify treatment potentials and document results afterwards.

The data provided by the DermaLab Combo gives you solid knowledge and evidence, which will support your professionalism. Naturally, this will retain existing clients and lead to even more new clients.

Specifications

Dimensions:	45,1 x 10,5 x 13,3 cm
Weight:	6,7 kg
Operating temperature range:	+5 °C to +40 °C
Power supply:	100-240 V AC input
Probes/modules:	12 different probes
Software:	On USB flash drive
Data Management:	In MS office Excel
Optional:	Tablet with preinstalled software
Minimum specifications:	Windows 10 or 11,
	Intel I3 processor, 4GB RAM
Screen resolution:	1366x768
Warranty:	1 year. Extended upgrade and
	warranty program available

DermaLab® Combo 4

Advanced flexible tool for complete skin analysis





DermaLab® Probes Customize your DermaLab® Combo 4 by selecting the probes that are relevant to you.



DERMASCAN® C USB

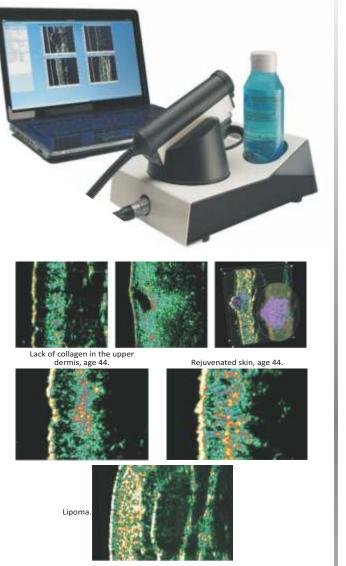
Skin Ultrasound

CORTEX Technology

Colorimeter DSM-4

For accurate 4-in-1 measurements of color, pigmentation, erythema and gloss

2D, Ultra Compact, Ultrasound skin scanner with advanced skin image analysis software



AVAILABLE WITH ONE PROBE ONLY

PROBE SELECTION:

- 10 MHz, 120 x 1000 pm, 30 mm penetration.
- 20 MHz, high definition, 60 x 150 pm, 13 mm penetration.
- 20 MHz, high sensitivity, 60 x 200 pm, 23 mm penetration.
- 50 MHz, 25 x 60 pm, 3 mm penetration.

SYSTEM SPECIFICATIONS

- Swept gain control, level and profile.
- True broadband system, 12 bit A/D conv.
- Cineloop recording, 100 images.
- Full-featured image analysis package.
- Four simultaneous images.
- Autosave function.
- Real-time scanning with scroll and zoom.
- Meets international regulatory requirements.

4 simultaneous skin color measurements with 1 instrument The Colorimeter DSM-4 is based on the newest technology and provides you with accurate skin optimised measurements for percieved color, pigmentation, erythema, and gloss simultaneously and at the same location.

The colorimeter is able to detect extremely small color changes in the skin, and it is ideal for evaluation of skin eg. before and after laser treatments. The colorimeter is highly recognized in both research studies and in pharmaceutical and cosmetic efficacy testing. Now it is available in a highly updated version - the DSM-4 model.





Specifications

- 45°/0° Colorimeter with full visible spectrum color sensor
- Color space: CIE XYZ, L*a*b*, L*C*h, sRGB
- Color difference: $\Delta Eab < 2$ and $\Delta E00 < 1$
- 60° specular gloss (GU) measurement
- Light source: D65 illuminant (CRI > 98)
- Measurement aperture: 8 mm (50 mm2 area),
- Measurement area: 4.2 mm when measuring a plane surface
- Wireless data transfer
- Special correction matrix optimised for skin
- Portable calibrator
- Software for Windows 10+11
- Warranty: 1 year. Extended upgrade and warranty program available.

DermaLab USB single parameter units

User : TEWL, AIIMS Rishikesh





Salicylic Acid Peel



FACE PURIFYING SERUM Salicylic Acid 20%



FACE PURIFYING SERUM Salicylic Acid 20%

Lactic Acid Peel



BRIGHTENING GEL Lactic Acid 20%, Citric Acid 10%



BRIGHTENING GEL Lactic Acid 10%, Citric Acid 10%

TCA Peel

SALAZ Peel



CLEAR SKIN GEL TCA 15%



CLEAR SKIN GEL TCA 25%



CLEAR SKIN GEL TCA 35%



SKIN SOOTHING SERUM SALICYLIC ACID 10%, AZELAIC ACID 20%

SM Peel



CLARIFYING GEL Salicylic Acid 10%, Mandelic Acid 10%



CLARIFYING GEL Salicylic Acid 20%, Mandelic Acid 10%

YELLOW Peel



PEELS & SERUM







TOPICAL MESO HAIR AQUASOL

TOPICAL

MESO HAIR AQUASOL Peptides Growth Factors Amino Acid Vitamin Trace elements



HAIR SERUM

Mulberry Root Extract Biotinoyl Tripeptide Amino Acid Cocktail

CAN BE USED AS MESOTHERAPHY









ReNew by MONO[®]

Application







- Basic lifting thread
- Neck, buttocks, forearms, and abdomen wrinkle care
- Elasticity restoration
- Collagen production

Specification

Needle	Needle	Thread	LICD		Thread Option	า	Pack	aging	
Gauge	Length	Length	USP	PDO	PLLA	PLCL	Pack	Box	Needle Type
25G	60	90	5-0	0	0	0	20ea	5packs	
27G	40	50	5-0	0	0	0	20ea	5packs	
29G	30	30	6-0	0	0	0	20ea	5packs	
29G	40	50	6-0	0	0	0	20ea	5packs	
29G	50	70	6-0	0	0	0	20ea	5packs	Fine
30G	30	30	6-0	0	0	0	20ea	5packs	needle
30G	40	50	6-0	0	0	0	20ea	5packs	

ReNew by Mono SCREW[®]

Application





- Wrapped in a tornado shape
- Increasing the contact surface on insertion
- Undereye wrinkles and crow feet

Needle	Needle	Thread			Thread Option	ı	Pack	aging	No. dla Tara
Gauge	uge Length Length	USP	PDO	PLLA	PLCL	Pack	Box	Needle Type	
25G	60	90	5-0	0	0	0	20ea	5packs	
27G	40	50	5-0	0	0	0	20ea	5packs	
29G	30	30	6-0	0	0	0	20ea	5packs	1
29G	40	50	6-0	0	0	0	20ea	5packs	11
29G	50	70	6-0	0	0	0	20ea	5packs	Fine
30G	30	30	6-0	0	0	0	20ea	5packs	needle
30G	40	50	6-0	0	0	0	20ea	5packs	
		1		1	1	1		1	31



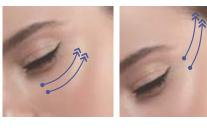


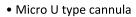
Screw type

Mono type

RENEW EYE®

Application





- Produces collagen that fills out wrinkles on insertion
- Improving the contour of the eye and the elasticity of the skin

swelling bleeding

Specification

Needle	Needle Length					Thread			LICD	-	Thread Optior	ı	Pack	aging	No. alla Tana
Gauge	Length	Length	USP	PDO	PLLA	PLCL	Pack	Box	Needle Type						
G			-	М	М	М	ea	packs							
G			-	М	М	М	ea	packs							



ReNew by Cog

Application





®

Prolonged lifting eect by "Asymmetric structure"

- Creating a V-line on the face
- Patented asymmetric structure prevents sagging after the procedure
- Removes wrinkles and provides long-lasting skin elasticity
- \bullet Thread is 180° cog, and the retention part (rear half) is 360° dual cog
- W type cannula minimizes tissue damage during insertion

Specification

Needle	Needle	Thread Length	LICD		Thread Optior	ı	Pack	aging	
Gauge	Length		USP	PDO	PLLA	PLCL	Pack	Box	Needle Type
G			-	В	В	В	ea	packs	
G			-	В	В	В	ea	packs	
G			-	В	В	В	ea	packs	
I		1	1	1	1	1			C.S.





Application







Maximized lifting eect by "Three-part" asymmetric structure


- Unique structure never seen before, divided into three parts to grip, retain and fix
- Anchoring with 180 ° cog, the Retention part (middle) is the 90 ° dual cog
- Fixation part (rear) is the 90 ° cog to fix the thread once more
- Combination with CORSET Black, our other patented flagship product

Specification

Needle	Needle	Thread	Thread		Thread Option			aging	N II. T
Gauge	Length	Length	USP	PDO	PLLA	PLCL	Pack	Box	Needle Type
G		-	D		D	D	ea	packs	



ReNew by Cog CORSET Black



Application



- Patented asymmetric structure
- Embedding cog that runs in a 360° spiral
- Black raises sagging cheeks and improves facial lines, and is more effective when treated with CORSET
- divided into a grip part that fixes it and a retention part that maintains the shape
- Ideal angle, shape, and size
- More effective and lasts longer

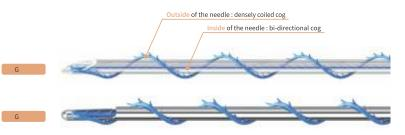
Specification Thread Option Packaging Needle Needle Thread USP Needle Type Gauge Length Length PDO Pack Box G G G G packs ea G G G G packs _ ea







ReNew by Cog DOUBLE-LOC



Application





Gear wheel like eect

- DOUBLE-LOC is effective for thin skin such as nasolabial folds and forehead wrinkles.
- Inside and outside of the needle are designed differently
- Inside of the needle is made of bi-directional cogs facing each other.
- Outside of the needle is made of densely coiled cogs.

Specification

Needle	Needle	Thread	Thread					LICD	-	Thread Option	ı	Pack	aging	N. U. T.
Gauge	Length	Length	USP	PDO	PLLA	PLCL	Pack	Box	Needle Type					
G			-	F	F	F	ea	packs						
G			-	F	F	F	ea	packs						



ReNew by Cog Plus ® DOUBLE-LOC

Application



The specially designed dual needle thread Removes the forehead and eye tail wrinkles

- DOUBLE-LOC Plus has press made rigid 180° molding cog giving it tensile, traction, and durability
- Optimized for thin skin layer treatment such as forehead and chin
- Round Blunt needle minimizes tissue damage and reduces bruising and swelling

Specification

Needle	Needle	Thread	LICD	-	Thread Optior	1	Pack	aging	Needle Trees
Gauge	Length	Length	USP	PDO	PLLA	PLCL	Pack	Box	Needle Type
G		-	а		×	а	ea	packs	
									Blunt needle





ReNew by Cog R

Application







- The KO thread has the scaffold structure.
- for Nose treatment (dorsum, tip and wings of the nose)
- Cogs on the inside and outside of the needle are designed in the opposite direction,
- Effective for fixation and traction
- L cannula minimizes tissue damage, bleeding, bruising and swelling.

Specification

Needle	Needle	Thread	LICD	Thread Option			Pack	aging	Mars II a Taura
Gauge	Length	th Length	USP	PDO	PLLA	PLCL	Pack	Box	Needle Type
G				а	а	а	ea	packs	
G				а	а	а	ea	packs	
G			-	а	а	а	ea	packs	
G			-	а	а	а	ea	packs	



V BY F







- Bi-directional structure are essentially monothreads with barbs to hook to the underside of the skin.
- effective thread to lift jawline and restore the young and slimming look.
 - L cannula provides the advantage of smooth insertion into skin
 - Making the whole lifting procedure totally safe without any bleeding, bruising and swelling.

Specification

Needle	Needle	Thread			Thread Option	า	Pack	aging	
Gauge	Length	Length	USP	PDO	PLLA	PLCL	Pack	Box	Needle Type
G			-	а	а	а	ea	packs	
G			-	а	а	а	ea	packs	
G			-	а	а	а	еа	packs	

TIMPAC MOTORIZED FACIAL BED



ECLERIS



Beauty bed with 3 motors

High comfort bed equipped with 3 motors that control the height, the inclination of the back-rest and the inclination of the seat. Headrest with breather hole incorporated. PU upholstery of high quality and easy cleaning.

Up and Down 59 / 98 cm Length: 184 x 60 cm (with armrests 85 cm) Weight: 88 Kg Other colors available on demand



MEDICAL DEVICES



Disposable plastic hub needle Box of 100



3 Sizes To Choose From

The Sharpest Blade Ever

Elliptical Incision Closes With NO "DOG EARS"



PUNCH[®] KITS A Complete, Disposable Kit

for Skin Biopsy Procedures



3mm

4mm

5mm

7mm

SURGICAL INSTRUMENTS



The most-used dermatologic surgical instruments

1mm 2mm

308nm Excimer Laser System



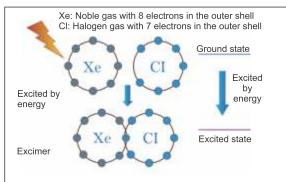


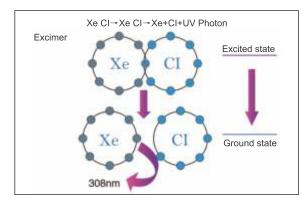
Pityriasis Rosea I Vitiligo I Psoriasis I Eczema



- Small size, low cost of consumables,.
- Quick start, simple operatation;
- 8" touch screen, built-in minimum erythema dose(MED) test function.
- Multi-spec shading sheets, realized a precise control of the irradiation range, suitable for different sizes of lesion treatment.
- Good targeting, no harmless to normal skin, easy to treat the lesions where the traditional light hard to reach
- Dose and time both available
- Fingerprint management system and irradiation intensity calibration system.
- CE FDA cleared

Excimer Light Theory





TECHNICAL SPECIFICATIONS

Certificates	CE FDA ISO13485 CFDA
Light source	308nm excimer light
Spot size	20cm2±10%
Liftspan of light source	≥500 hours
Intensity	50 mW/cm2±10%
Weight	GW 12KGS
Power supply	AC100-240V ,50/60Hz





Timpac Freezpen Made in Belgium

Angioma Milii Acne (scars) Acrochordon Actinic cheilitis Actinic keratosis Angiofibromas Callosity Dermatofibroma Flat warts Horns Leukoplakia Tilomi Svringoma Stuccocheratosi Vulgar warts Warty carcinoma Lentigo solar Milium colloid Mucoid cyst Plantar warts Rosacea **Piercing elastosis** Lichen planus Lichen sclerosus Lichen simplex Capillary hemangioma Cutaneous leishmaniasis Cutaneous sarcoidosis Granuloma fissuratum Herpesvirus infections Infectious mollusk Keratoacanthoma

What Indications can be treated ?



Seborrheic keratosis Warty epidermal nevus Xantomi Kaposi Ano-genital warts Annular granuloma Nevus sebaceous Nodular prurigo Porokeratosis linear Pruritus anirhinophyma Pyogenic granuloma Dermatosis papulosa nigra Facial eosinophilic granuloma Fibrous papule of the face Filiform and typed warts Angiocheratoma of Mibelli and the mammary areola Melanotic macules of the lips Perforating dermatoses

Applicators



Angiocheratoma of the scrotum and vulva Dermatoses due to mechanical traumas Fixed discoid erythematosus lupus Idiopathic guttata hypomelanosis Keloid and hypertrophic scars Papillary hyperplasia of the palate Nevoid hyperkeratosis of the nipple Nodular chondrodermatitis of the helix Viral lesions in HIV positive and negative patients

cryosurgery made simple









Surgitron[®] Dual Frequency 4.0 MHz Radiowave Technology





KENTAM

RF Surgery Unit



RF-B - 4MHZ MONOPOLAR & BIPOLAR for Dermatology, Plastic, ENT, Aesthetic Surgery, Ophthalmology, Neurosurgery, Gynaecology

- Timer can be used in each mode to secure reproducibility of certain procedures
- Inbuilt Cooling
- Users Dr. J. B Ratti, NEW DELHI

Dr. Prabha Eye Hospital, BANGALORE Amardeep Diya Eye Care Private Limited, KOLLAM Pandurang Shasri Athavale Education Trust, MUMBAI Medical Research Foundation (Sankara Nethralaya), CHENNAI Aravind Eye Hospitals, Tirunelveli Sir Ganga Ram Hospital, NEW DELHI

Technica	al Characteristics	
Mode	Maximal Output Power	Crest Factor
Fine CUT	130 W / 150 Ω	1.5
Heavy CUT	130 W / 450 Ω	1.6
Bi CUT	130 W / 150 Ω	1.5
Soft COAG	130 W / 50 Ω	1.5
Forced COAG	100 W / 600 Ω	3.8
Bi COAG	130 W / 50 Ω	1.5
Operating Frequency [MHz]	4	
Modulation Frequency [kHz]	33	
Patient Safety	NEMSY (Neutral Electrod System)	e Monitoring
Activation	Twin Footswitch and Hand	-switch Pencil
Duty Cycle	10/30	
Safety Class/MDD Class	l/llb	
Applied Parts Type	BF	
Dimensions [mm]	280x430x15	0
Weight [kg]	12.7	



RF100

(€ 0044

NEW GENERATION of **RF** for DERMATOSURGERY & COSMETIC DERMATOLOGY

KENTAMED

. 1 1

(entri)

3 Yrs

Warrantv





RF100 - 4MHZ MONOPOLAR & BIPOLAR with Face & Body Tightening Electrodes*

& Insulating Needle* for White Hair

More than 200 Machines Sold Partial list of Users of Kentamed



- DR. MOHAN SINGH, PUNJAB DR. P.S ANEJA, JALANDHAR DR. MAHESH JADWANI, NAGPUR DR. SUBODH BANSAL (ABHAR)
- DR. DEEPAK SHARMA (REWARI) DR. K.S. KUMAR, BANGALORE
- DR. VIJAY GOYAL MONGA, PUNJAB EYE INSTITUTE, HYDERABAD MAX HOSPITAL, DELHI
- ESI HOSPITAL, DELHI GOVT. MEDICAL COLLEGE, LATUR

- DR. ANUJ PALL, GURGAON DR. DHANANJAY CHAVAN PUNE DR. BALACHANDRA S ANKAD KARNATAKA
- DR. BINOD KUMAR THAKUR ASSAM DR. HARSHIT RANPARA RAJKOT DR. DEBJIT KAR ORISSA

- DR. ABHISHEK KUMAR SINHA PATNA DR. VIMALA SKIN HAIR & LASER CLINIC HYDRABAD
- DR. PANJABRAO ALIAS BHAUSAHED AMRAVATI SIR GANGA RAM HOSPITAL, DELHI

6 Modes of Operation

- No Carbonization Soft Coagulation
- Heavy Cutting Cut with Coagulation
- Forced Coagulation Fulguration
- Radiofrequency by Dr. Bipin Deshpande



2	Scarless Excis of Mole
	Virtually scar excision





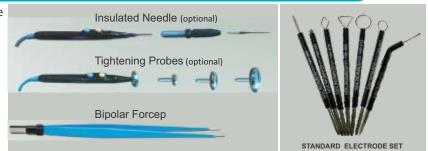
	Mode	Maximal Output Power	Crest Factor
Scarless Excision of Mole Virtually scarless excision	Fine CUT	70 W	1.5
	Heavy CUT	100 W	1.5
	Soft COAG	50 W	2.0
	Forced COAG	50 W	2.8
	Bi COAG	80 W	1.5
	Micro Bi COAG	35 W	1.5
	Operating Frequency [MHz]	4	
	Patient Safety	NEMSY (Neutral Electrode Monitoring	
Scarless Excision		System)	
of Actinic Keratosis	Activation	Twin Footswitch and Hand-switch Pencil	
	Duty Cycle	10/30	
	Safety Class/MDD Class	I/IIb	
Excellent Removal of Warts	Applied Parts Type	BF	
	Dimensions [mm]	280x150x280	
	Weight [kg]	8.6	

Users: Dr. Bipin Despande, Pune

Technical Characteristics

Standard Set of Accessories for Dermatology & Plastic Surgery

- 1 reusable finger-switch handle with 3 m cable
- 5 monopolar electrodes
- Reusable earth cable •
- 1 bipolar cable 3 m •
- 1 bipolar forceps
- 1 twin footswitch
- Face tightening electrode (optional) •
- Body tightening electrode (optional)
- Insulating Needle for White Hair (optional)




ALL ACCESSORIES (MADE IN GERMANY) INTERCHANGABLE WITH ELLMAN

Other Accessories – Available Upon Request

- Very Fine Cutting
- Insulated Needle for White Hair

SKIN DIAGNOSTICS

Dermlite



DL5

World's First Variable Polarization

System In A Hybrid Dermatoscope



- Rechargeable, includes charging base
- super practical with 100 mm ruler
- 16x white,
- 4x UV (365nm),
- 4x Pigmentboost,
- 1 torch LED.
- ø32mm 10x
- MCC[™] adapter

DL4

World's Best-Selling Dermatoscope

FD



- Polarized & Non-Polarized
- 18 white LEDs (12 Polarized,
 - 6 Non-Polarized), 6 Orange Polarized LEDs
- IceCap[™]
- Pigment Boost™ Plus
- ø30mm 10x



SKIN DIAGNOSTICS

Dermlite



Accurate Diagnostic Leads To Precise Treatment

DL200 HYBRID



RID Pocket Dermatoscope

- Polarized & Non-Pol.
- 21 white LEDs
 (15 pol., 6 non-pol.)
- IceCap[™]
- PigmentBoost[™]
- ø25mm 10x
- Longer Battery Life
- Infection Control Caps

DL3N

- 25 mm four-element lens,
- 28 high-powered LEDs and the all-new
- PigmentBoost™ illumination.
- Polarized & Non-Polarized.
- 18 white LEDs (12 pol., 6 non-
- pol.), 10 orange pol. LEDs
- IceCap[™]
- PigmentBoost[™]
- ø25mm 10x



Foto X Plus

- 16.1MP Four Thirds Live MOS Sensor
- Dual Quad-Core TruePic VIII Processor
- UHD 4K30 Recording; Clips Video Mode
- 2.36m-Dot 1.23x Electronic Viewfinder
- 3.0" 1.04m-Dot Tilting Touchscreen LCD
- In-Body 5-Axis Image Stabilization
- 121-Point Contrast-Detect AF System
- Up to 8.6 fps Shooting and ISO 25600
- Digital ED 14-42mm f/3.5-5.6 EZ Lens
- 16GB SDHC Memory Card



Foto II Pro

- Works with any Nikon or Canon full-frame or 2/3 frame DSLR camera (with interchangeable lenses) out of the box
- Unsurpassed edge-to-edge clarity and resolution
- Toggle between polarized and non-polarized illumination via button push or automatically via flash cable
- On-board rechargeable battery
- Integrated zoom with secure zoom lock
- Removable magnetic spacer and removable glass contact plate



SKIN DIAGNOSTICS





Which Dermlite Suits Your Practice ?







Page No. 25-27

Page No. 31-35









TIMPAC HEATHCARE Skin & Body Solutions

Non-Surgical to Surgical Lasers | Dermlite Dermatoscopy | Radiofrequency Diagnostics | Consumables | Liposuction Bion Peel & Serum



knowledge thru practice a unit of joto

International Institute of Training & Research

Cosmetic Dermatology • Aesthetic Surgery • Wellness

COURSES ON COSMETIC DERMATOLOGY AESTHETIC MEDICINE AND WEIGHT MANAGEMENT *

One Stop Shop For Medical Lasers & Cosmeceuticals Trusted by Over 6000 Doctors





A-15, 2nd Floor, Naraina Industrial Area, Phase -2, New Delhi - 110028, INDIA Tel: +91-11-45673300/20/24/40, wecare@timpac.in | +91 9811083717

Call us +91 8587088000