ISSN: 2393-9028 (PRINT) | ISSN: 2348-2281 (ONLINE)

# RANKING ORIENTED RECOGNITION OF POPULAR NEWS CONCEPTS THROUGH PUBLIC MEDIA

UTHEJ MOPATHI

BTech student, Dept of CSE, PES Institute of Technology, Bangalore -61, KA, India.

**ABSTRACT:** Substantial interchanges resources, specifically the details media, have for among one of the most component advised us of comprehensive events. In existing events, net based systems management companies, as an example, Twitter provide an ominous portion of customer made info, which can include informative news-related substance. For these benefits for offer, we should certainly understand simply exactly how to carry protest as well as likewise simply get the product that, taking into account its similarity to the information media, is viewed as efficient. Just the same, also after protest is cleared, information over-weight may despite exist in whatever is left of the information from this time around in advance; it is vital to prepare it for usage. To attain prioritization, details ought to be located masterminded by evaluated omphalos thinking about 3 aspects. No matter, the typical inescapability of a specific subject present media is a variable of noteworthiness, as well as additionally can be viewed as the media emphasis of a subject. Second, the normal frequency of the consider internet life exposes its customer idea. Last, the document in between the nets based life customers that declare this subject shows the nature of the system assessing it, in addition to can be viewed as the customer engagement at the factor. We recommend a not being seen framework SociRank which acknowledges info focuses normal in both on-line life in addition to the information media, in addition to afterwards settings them by hugeness utilizing their levels of MF, UA, as well as UI. Our examinations disclose that SociRank boosts the high quality along with configuration of generally checked out information topics.

**Key Terms:** Information filtering, social computing, social network analysis, topic identification, topic ranking.

#### I. INTRODUCTION

The mining of important details from online resources has really changed right into an obvious study a location in information growth starting late. Actually, discovering that educates the basic people of frequently events has actually been offered by vast files sources, specifically the info media. A considerable selection of these details media resources have either betrayed their released adjustment preparation job or moved to the Web, or currently make both released duplicate

along with Internet frameworks at the similar time. These info media sources are considered as attempted as well as genuine as a result of the way in which they are shared by certified scholars that are thought about as accountable of their substance. On the various other hand, the Internet, being an absolutely complimentary and also open party for details exchange, has beginning late delighted in a captivating marvel called web based systems administration? In on-line life, need, non-journalist consumers can move unproven product in addition to disclose their enthusiasm for certain occasions. Micro blog sites have actually wound up being a champ amongst one of the most main web based systems monitoring electrical outlets. One mini blogging firm particularly, Twitter, is utilized by a substantial variety of people almost everywhere, giving considerable percents of client produced information. One might acknowledge that this resource perhaps contains information with proportionate or even more distinctive driver than the details media; anyhow one ought to in like means anticipate that due will certainly the unproven idea of the source, a lot of this product is pointless. For digital lengthy range casual communication details to be of any kind of sort of use for subject distinctive verification, we ought to comprehend precisely just how to bring uninformative info along with catch simply info which, because of its substance range to the information media, may be deemed fitting or large. The information media recommends correctly examined parties or celebrations, while internet based systems monitoring shows the enthusiasms of the party of viewers in these domain names, as well as likewise might along these lines provide comprehending right into their appeal. Web based life companies like twitter can in like method use added or maintaining information to a specific details media subject. In style, truly large information could be considered the area in which these 2 media resources topically cross. Surprisingly, additionally after the splitting up of useless substance, there is still details over-load in whatever remains of the news-related info, which requires to be identified for usage.

To aid the prioritization of information, information needs to be positioned masterminded by assessed hugeness. The normal inescapability of a particular subject present media reveals that it is extensively protected by information media resources, making it a vital component while assessing topical hugeness. This element might be insinuated as the MF of the

# IJRECE Vol. 6 Issue 4 (October- December 2018)

subject. The short-lived inescapability of the topic in online laid-back interaction, especially in Twitter, shows that consumers are entailed with the factor and also can supply a starting to the estimate of its universality. This aspect is deemed the UA of the subject. In like method, the amount of customers assessing a subject along with the link in between them furthermore offers comprehending right into topical criticalness, advised as the UI. By registering with these 3 parts, we climb acknowledging right into topical importance in addition to want that prepared to rank the information subjects appropriately.

#### II. RELATED WORK

Much research study has actually been completed in the area of factor ID-- suggested merely a lot more officially as subject confirmation. 2 typical methods for identifying focuses are LDA as well as PLSA. LDA is a generative probabilistic design that can be connected with numerous endeavors, containing subject noticeable verification. PLSA, similarly, is an authentic structure, which can in like way be related to subject confirmation. In these approaches, despite, normal details is shed, which is crucial in pertaining to inescapable concentrates in addition to is a vital typical for on the web life information. In addition, LDA in addition to PLSA merely locate subjects from material corpora; they do not price because of evident top-notch or power. Wartena along with Brussee [4] executed a strategy to determine topics by gathering catch phrases. Their technique consists of the event of check in perspective of numerous nearness actions-- using the prompted k-bisecting product packaging matter. Despite the manner in which they do not make use of making use of describes, they do see that a department activity in point of view of the Jensen-- Shannon aberration (or information selection [6] of opportunity apportionments does well. Simply a lot more beginning late, inquire about has in fact been driven in regarding subjects as well as likewise occasions from internet organizing information, thinking about typical details. Cataldi et alia recommended a factor location technique that recovers continual climbing up subjects from Twitter. Their system utilizes the technique of terms from tweets along with layouts their life process as revealed by a distinct establishing principle. In addition to that, they consider social organizations-- just a great deal much more particularly, the master of the consumers in the structure-- to choose the essentialness of the topics. Zhao et al. [8] did enjoyed one work by creating a Twitter-LDA program suggested to concern focuses in tweets. Their job, just the same, just contemplates the private enthusiasms of customers, as well as additionally not unavoidable topics at an overall array. An additional diagonal location of associated research study is the recommendation of "bursty" subjects (i.e., subjects or occasions that take place basically, unanticipated scenes). Diao et al. [9] suggested a method that makes use of a state

# ISSN: 2393-9028 (PRINT) | ISSN: 2348-2281 (ONLINE)

gadget to separate bursty concentrates in mini blog sites. Their treatment furthermore picks if customer presents are close on residence or insinuate a certain angled factor. Yin et al. [10] in like method produced a style that differentiates focuses from web based life details, concerning quick lived and also safe topics. These strategies, nonetheless, simply make use of info from mini blog sites along with do not attempt to combine them with certifiable information. Furthermore, the acknowledged subjects are not found by on-line track record or normality.

Another considerable idea that is incorporated right into this paper is factor situating. There are a variety of techniques where this job can be master; normally being done by examining precisely just how every now and then along with starting late a variable has really been represented by huge interchanges. Wang et al. [11] recommended a technique that takes into account the clients' excitement for a subject by assessing the percent of times they have a look at tales pertaining to that specific subject. They recommend this facet as the UA. They additionally made use of a creating supposition made by Chen et al. [12] to make, generate, in addition to crush a topic. The existence cycles of the subjects are transmitted by using an insistence job. The insistence of a subject elevates when it winds up popular as well as it reduces after time in enhancement to on the off opportunity that it continues to be obvious. We make use of varieties of the concepts of MF as well as additionally UA to resolve our issues, as these ideas are both genuine in addition to perfect. Differed jobs have really affected usage Twitter to reveal news-related product that could be viewed as crucial. Sankaranarayanan et al. [13] developed a system called Twitter Stand, which acknowledges tweets that understand harmful information. They complete this by using an event approach for tweet mining. Phelan et al. [14] developed a proposition structure that produces a located wrap-up of newspaper article. Details is positioned in perspective of the co-occasion of fundamental terms inside the consumers' RSS along with Twitter networks. Both of these structures indicate to regard generating topics, yet give no understanding right into their unique top-notch after a long period of time. In addition, the task by Phelan et al. [14] just shares a redid situating (i.e., newspaper article hand crafted especially to the compound of a single customer), instead of giving a standard positioning as a result of a criterion everything thought about. Whatever considered, these jobs provide us with a summary behind raising the start of UA.

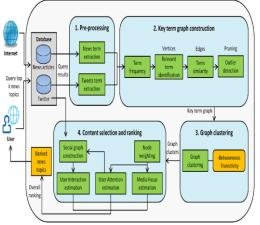
#### III. IMPLEMENTED TECHNOLOGY

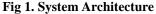
The target of our treatment-- SociRank-- is to regard, loan consolidation as well as likewise price one of the most inescapable focuses examined in both information media in addition to internet based life in the middle of a specific

A UNIT OF I2OR

### IJRECE Vol. 6 Issue 4 (October- December 2018)

amount of time. The structure framework can be thought about in Fig. 1. To acquire its target, the framework needs to experience 4 vital phases. Preprocessing: Secret terms are eliminated along with divided from information in addition to social details understanding a certain period. Secret Term Graph Structure as well as building and construction: A rundown is functioned from the officially apart essential term collection, whose vertices take care of the critical terms and also sides take care of the co-occasion comparability in between them. The graph, adhering to preparation as well as likewise cutting, contains instead joint collections of topics absolutely understood in both info media as well as additionally electronic life. Chart Clustering: The summary is arranged bearing in mind actual objective to get throughout portrayed as well as likewise disjoint TCs. Product Choice in addition to Placement: The TCs from the recap are chosen as well as likewise positioned making use of the 3 worth variables (MF, UA, in addition to UI). Initially, details as well as additionally tweets information are crept from the Net as well as additionally develop away in a data source. News article are gotten from particular information areas by techniques for their RSS networks as well as additionally tweets are crept from the Twitter open schedule. A customer currently demands a return of the greatest k located details subjects for a predefined amount of time in between day d1 (begin) and also day d2 (end).





**Trick Term Graph Building and Construction:** In this component, a layout G is built, whose organized centers talk to the most prevalent information factors in both information as well as web based life. The vertices in G are novel terms selected from N as well as T, and also the edges are talked to by a link between these terms. In the going along with sections, we characterize a method for choosing the terms and also established a link between them. After the terms and also links are distinguished, the layout is pruned by filtering through immaterial vertices and also sides.

#### ISSN: 2393-9028 (PRINT) | ISSN: 2348-2281 (ONLINE)

Term Document Regularity: First, the archive recurrence of each term in N and also T is computed as demands are. On account of term collection N, the archive reappearance of each term n amounts the amount of news articles (from dates d1 to d2) in which n has been selected as a sign; it is spoken to as do (n). The archive recurrence of each term t in set T is ascertained in a relative mold. For this scenario, all the same, it is the amount of tweets in which t shows up; it is spoken with as df( t). For disentanglement purposes, we will hereafter mention the document reoccurrence as "event." Thus, df(n) is the event of term n as well as df(t) is the occasion of term t. 2) Appropriate Key Term Recognition: Let us assess that set N talks to the watchwords existing in the news as well as established T talks to every considerable term existing in the tweets (from dates d1 to d2). We are basically crazy about the important news-related terms, as this flag the proximity of an information relevant subject. Likewise, some portion of our objective is to eliminate the points that are predominant in both news and also internet based life. To accomplish this, another set I is framed

#### 1) I = N $\cap$ T. (1)

This crossway of N and T removes terms from T that are not appropriate to the information and also terms from N that are not stated in the social media. Set I, nevertheless, still includes numerous potentially worthless terms. To solve this trouble, terms in I am placed based upon their occurrence in both resources. In this case, prevalence is interpreted as the occurrence of a term, which consequently is the term's record regularity. The occurrence of a term is hence a mix of its incident in both N as well as T. Prevalence p of each term i in I is calculated such that fifty percent of its weight is based upon the occurrence of the term current media, and also the other half is based on its occurrence in social media

$$\forall i \in I: p(i) = \frac{df(n) * \frac{|t|}{|n|} + d(t)}{2|T|} \dots (2)$$

Where |T| is the total variety of tweets chosen in between days d1 and d2, and also |N| is the complete variety of newspaper article picked in the exact same period.

The terms in collection I are after that ranked by their occurrence value, and just those in the leading  $\pi$ th percentile are picked. Making use of a  $\pi$  worth of 75 offered the best lead to our experiments. We specify the freshly filtered established I top making use of set-builder symbols

$$I_{\text{top}} = \left\{ i \in I : \frac{|P_i|}{|I|} \times 100 > \pi \right\}$$
(3)  
where  $P_i = \{ j \in I : p(j) < p(i) \}$ (4)

where  $Pi = j \in I$ : p(j) < p(i) (4) where |Pi| is the variety of aspects in subset Pi, which subsequently stands for the terms in I with a lower occurrence worth than that of term i, and also |I| is the complete variety of components in established I. I top

# INTERNATIONAL JOURNAL OF RESEARCH IN ELECTRONICS AND COMPUTER ENGINEERING A UNIT OF I2OR 904 | P a g e

#### IJRECE Vol. 6 Issue 4 (October- December 2018)

currently represents the part of top key terms from date d1 to date d2, considering their occurrence in both information as well as social networks.

Trick Term Resemblance Evaluation: Next, we should identify a link in between the ahead of time picked enter terms with a particular end goal to include the diagram edges. The partnership utilized is the term co-event in the tweet term established T. The impulse behind the co-event is that terms that co-happen every once in a while are identified with a comparable factor as well as could be utilized to abridge and also talk to it when put together. We define co-event as two terms happening in a comparable tweet. On the off opportunity that term  $I \in I$  top and term  $j \in I$  top both appear in a comparable tweet, their co-event is readied to 1. For every added tweet in which I and also j appear together, their coevent is increased by 1. I top is iterated with and also the coevent for each term combine i, j is uncovered, characterized as carbon monoxide (i, j). The term-match co-event is then made use of to assess the similitude between terms.

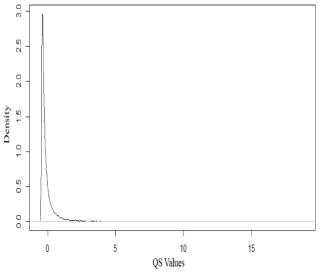


Fig.2 PDF of a typical set of QS values in *Q*top.

Finally, the variant of cosine similarity measure described by Chen *et al.* [31] is defined by the following equation:

 $\operatorname{cosine}_{QS}(i,j) = \begin{cases} 0 & \text{if } \operatorname{co}(i,j) \le \vartheta \\ \frac{\operatorname{co}(i,j)}{\sqrt{\operatorname{df}_{\operatorname{top}}(i) \times \operatorname{df}_{\operatorname{top}}(j)}} & \text{otherwise.} \end{cases}$ 

.....(5)

A lot of the currently depicted resemblance assesses make an impetus some area in the range of 0 as well as 1. Besides, all QS concerns under 0.01 are overlooked with a particular true purpose to minimize the results of co-occasions that are viewed as insignificant. The vertices of the summary are at present represented as essential terms that belong with established top and the edges that user interface them are

### ISSN: 2393-9028 (PRINT) | ISSN: 2348-2281 (ONLINE)

described as the co-occasion of the terms in the tweet dataset. Utilizing the terms' occasion and co-occasion concerns in the tweets, the association between vertices is moreover institutionalized by utilizing a coefficient of resemblance to address an edge. We from this time around forward suggest the QS estimations of all term-coordinate assimilate Itop as set Qtop. 4) Outlier Discovery: Also anyway various possibly useless terms have actually been precluded until now, there are still such many (vertices) as well as co-occasions (sides) in the chart. We wish to obtain just one of the most vital term cooccurrences, that is, those with sufficiently high OS relates to. To acknowledge critical edges in the summary, sporadic cooccasion pertains to (incongruities) have to be isolated from common ones. Fig. 2 demonstrates the probability density work (PDF) of a typical plan of QS concerns in Qtop. This certain scattering has 8444 characteristics. It tends to be seen that the majority of OS relates to lie close or beneath the mean, with those that are a number of basic transports from the mean being the loveliest ones. These qualities are contemplated strangeness (i.e., they fall outside of the basic situation of whatever is left of the data). We have attempted a number of exemption recommendation methods and also found that using the inter quartile increase (IQR) works splendidly. The IQR of a given course of action of attributes is the unit qualification between the 3rd (Q3) as well as very first (Q1) quartiles.

GRAPH CLUSTERING ALGORITHM: When graph G has been established and also its most huge terms (vertices) and also term-match co-event esteems (edges) have actually been picked, the following purpose is to recognize and also isolate around identified TCs (subgraphs) in the diagram. Prior to making clear the representation bunching computation, the ideas of between's and also transitivity should originally be understood. 1) In between ness: Matsuo et al. [38] suggested an efficient method to deal with accomplish the grouping of co-event layouts. They utilize a diagram bunching computation called Newman organizing [39] to successfully recognize word teams. The center believed behind Newman organizing is the suggestion of edge between's. The between's estimate of a side is the amount of a lot of limited ways in between collections of hubs that maintain leaving it. On the occasion that a system contains teams that are inexactly connected by a couple of entomb lot edges, at that point each and every single most restricted method between the diverse teams should come these edges. Ultimately, the edges interfacing the groups will have high side betweenness. Expelling these sides iteratively ought to in this way return all over defined groups.

Input: Graph G
Output: Cluster-quality-improved G
B = {} \_ empty set
repeat
for all (edge e ∈ G) do

6: Calculate betweenness (e) and append to B

7: end for

8: if first iteration of loop then

9: bavg = avg(B)

10: end if

11: bmax = max(B)

**12:** *trans***0** = transitivity(*G*) \_ previous transitivity

13: Remove edge with bmax from G

14: *trans*1 = transitivity(G) \_ posterior transitivity

- 15: Clear set B
- 16: until (trans1 < trans0 or bmax < bavg)

# 17: Add edge with *bmax* to *G*

Where #triangles is the quantity of coating triangular (i.e., coating procedure 3 sub graphs) in G and #triads is the quantity of groups of three (i.e., side collections related to a shared vertex). 3) Chart Clustering Algorithm: We apply the ideas of betweenness as well as transitivity in our chart bunching estimation, which disambiguates possible motifs. The procedure is highlighted in Algorithm 1. In the first place, the between estimates of all edges in representation G are computed in lines 5-- 7. At that point, the underlying typical between of graph G is figured in line 9; we wish for all edges to approach this between. To accomplish this, edges with high between esteems are iteratively expelled to isolate lots in the graph (line 13). It qualities calling attention to that set B, which checks all betweenness respects in the representation, is exhausted toward the coating of every emphasis.

# IV. CONCLUSION

SociRank which identifies news topics common in both digital life and also the news media, and also a while later on positions them by thinking about their MF, UA, as well as UI as importance factors. The typical frequency of a certain point current media is viewed as the MF of a subject, which provides us comprehending right into its vast documents distinction. The transient ordinariness of the factor in online one person to another communication, specifically Twitter, suggests consumer rate of interest, and is seen as its UA. Finally, the organization between the online life clients that say the subject shows the nature of the system checking it, and is seen as the UI. To the very best of our expertise, nothing else job has attempted to make use of the usage of either the passions of electronic lengthy array social interaction clients or their social associations with assistance in the situating of subjects. Hard, separated, and located information subjects from both master information carriers and also people have a number of prime focus. Among its crucial usages is prolonging the top quality and combination of information recommender systems, and moreover locating hidden, definitely recognized concentrates. Our structure can help news service providers by offering feedback of subjects that have been stopped by the large correspondences, yet are until now being evaluated by the basic open. SociRank can

# ISSN: 2393-9028 (PRINT) | ISSN: 2348-2281 (ONLINE)

furthermore be extended as well as adjusted to numerous focuses other than information, for instance, scientific research, advancement, sporting activities, as well as varied examples. We have done vast assessments to examine the implementation of SociRank, consisting of regulated preliminaries for its specific components. SociRank has actually been appeared differently in regard to media focus merely locating by using results obtained from a hands-on voting technique as the ground reality. In the ballot system, 20 people were requested for to rank subjects from chosen times in point of view of their clear essentialness. The assessment offers verification that our approach can do fairly picking inescapable news subjects and situating them in perspective of the three previously established degrees of essentialness. Our results present an indisputable ability between situating topics by MF just and situating them by consisting of UA and also UI. This capacity gives an introduce to the criticalness of this paper, as well as clearly displays the imperfections of depending only on the large interchanges for factor situating. As future work, we want to execute attempts and widen SociRank on various zones and also datasets. Plus, we indicate to fuse diverse sorts of UA, for instance, web spider check out rates, which can in like manner be facilitated right into our treatment to give fundamentally furthermore comprehending into the bona fide energy of consumers. Added preliminaries will certainly additionally be done in different durations of the technique. For instance, a feathery collection technique can be utilized to obtain covering TCs (Area III-C). Taking whatever right into account, we wish to establish a tweaked variant of SociRank, where topics are familiarized contrastingly with each private consumer.

#### REFERENCES

 O. Phelan, K. McCarthy, and B. Smyth, "Using Twitter to recommend real-time topical news," in Proc. 3rd Conf. Recommender Syst., New York, NY, USA, 2009, pp. 385–388.

V.

- [2]. K. Shubhankar, A. P. Singh, and V. Pudi, "An efficient algorithm for topic ranking and modeling topic evolution," in Database Expert Syst. Appl., Toulouse, France, 2011, pp. 320– 330.
- [3]. S. Brin and L. Page, "Reprint of: The anatomy of a large-scale hypertextual web search engine," Comput. Netw., vol. 56, no. 18, pp. 3825–3833, 2012.
- [4]. E. Kwan, P.-L. Hsu, J.-H. Liang, and Y.-S. Chen, "Event identification for social streams using keyword-based evolving graph sequences," in Proc. IEEE/ACM Int. Conf. Adv. Soc. Netw. Anal. Min., Niagara Falls, ON, Canada, 2013, pp. 450– 457.
- [5]. K. Kireyev, "Semantic-based estimation of term informativeness," in Proc. Human Language Technol. Annu. Conf. North Amer. Chapter Assoc. Comput. Linguist., 2009, pp. 530–538.
- [6]. G. Salton, C.-S. Yang, and C. T. Yu, "A theory of term importance in automatic text analysis," J. Amer. Soc. Inf. Sci., vol. 26, no. 1, pp. 33–44, 1975.

# INTERNATIONAL JOURNAL OF RESEARCH IN ELECTRONICS AND COMPUTER ENGINEERING

A UNIT OF I2OR

- [7]. H. P. Luhn, "A statistical approach to mechanized encoding and searching of literary information," IBM J. Res. Develop., vol. 1, no. 4, pp. 309–317, 1957.
- [8]. J. D. Cohen, "Highlights: Language- and domain-independent automatic indexing terms for abstracting," J. Amer. Soc. Inf. Sci., vol. 46, no. 3, pp. 162–174, 1995.
- [9]. Y. Matsuo and M. Ishizuka, "Keyword extraction from a single document using word co-occurrence statistical information," Int. J. Artif. Intell. Tools, vol. 13, no. 1, pp. 157–169, 2004.
- [10].R. Mihalcea and P. Tarau, "TextRank: Bringing order into texts," in Proc. EMNLP, vol. 4. Barcelona, Spain, 2004.
- [11].I. H. Witten, G. W. Paynter, E. Frank, C. Gutwin, and C. G. Nevill-Manning, "KEA: Practical automatic keyphrase extraction," in Proc. 4th ACM Conf. Digit. Libr., Berkeley, CA, USA, 1999, pp. 254–255.
- [12].P. D. Turney, "Learning algorithms for keyphrase extraction," Inf. Retrievel, vol. 2, no. 4, pp. 303–336, 2000.
- [13].J. Wang, H. Peng, and J.-S. Hu, "Automatic keyphrases extraction from document using neural network," in Advances in Machine Learning and Cybernetics. Heidelberg, Germany: Springer, 2006, pp. 633–641
- [14].T. Jo, M. Lee, and T. M. Gatton, "Keyword extraction from documents using a neural network model," in Proc. Int. Conf. Hybrid Inf. Technol. (ICHIT), vol. 2. 2006, pp. 194–197.
- [15].K. Sarkar, M. Nasipuri, and S. Ghose, "A new approach to keyphrase extraction using neural networks," Int. J. Comput. Sci. Issues, vol. 7, no. 3, pp. 16–25, Mar. 2010.