

## Drapery Hardware Solutions \_\_\_\_



# How to use C-Rings and Batons for Wide Windows





#### **DH Solution Goal:**

By using this guide you will be able to offer fully functioning pleated draperies over large windows (96"+) without needing to use a traversing rod system.

#### **Tools Needed**

- 1. Tape Measure
- Level
- 3. Ladder
- 4. Drywall/Wall Anchors
- Wood Pencil
- 6. Power Drill
- 7. Appropriate Size Drill bits for anchor & screws



#### Benefits of Using C-Rings on Wide Windows

- Available in <u>Kirsch Wrought Iron & Designer Metals Stationary</u> Collections.
- Ideal for stationary light weight draperies that get traversed occasionally
- Provides an option to pull by hand or make use of a Decorative Baton if you don't want to touch draperies.
- Used to traverse pass a center support bracket
- Allows for easy operation across the entire window expanse when using the baton
- Lower Price Point option than ordering a custom Traverse Rod



#### Parts Needed

- 1. Designer Metals/Wrought Iron Brochure
- 2. Designer Metals/Wrought Iron Swatch Page
- Fixed Width Rod
- 4. Splice (x1)-for applications wider than 8'
- 5. C-Rings (7x per pack)
- 6. Baton w/ C-Ring (x1 for one way draw; 2x for 2-Way draw)
- 7. Standard Bracket (x2)
- 8. Center Bypass Brackets; to be placed no greater than 48" apart






- 1. Using the <u>Standard Bracket</u>; mark where you want the side brackets placed for each side of the window. These brackets will be the main supports of the entire rod.
- 2. Mounting Brackets to Wall:
  - Measure from Ceiling to desired height of rod.
  - Mark Proposed bracket locations
  - Make sure these marks are level with each other
  - Ensure spacing between Center Bypass bracket is no greater than 48'
  - Ensure that you use the proper screw when installing (wood screw for studs, hollow-wall anchor for drywall, etc).
- 3. Attach Rings and Hang Drapery. Place Baton at leading end of fabric.



#### Download the PDF "1 - Pager" of this training



- A summary of this training is available in a 1-page PDF
- To Download the PDF, visit your Kirsch Master Distributor's website
- Also see other great Kirsch Drapery
  Hardware Solutions training shorts

## Drapery Hardware Solutions \_\_\_\_



# Thank You!

