#### Santa's Book of Colors

Cut the papers in half so that there are 8 pages. Staple the pages together to form a book.

On each page, have the students color the item the correct color. (You may wish to use a white cotton ball for the beard.)

On the last page, have the students color Santa using the correct colors outlined in the previous pages.

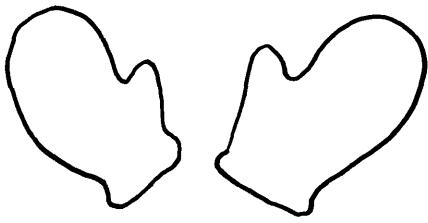
Encourage the students to recite the book aloud to you and their teacher or parent.

See Santa?



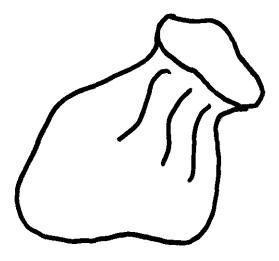
By

See my green gloves?



Yes, Santa!

# See my brown bag?



Yes, Santa!

# See my white beard?




## See my blue eyes?

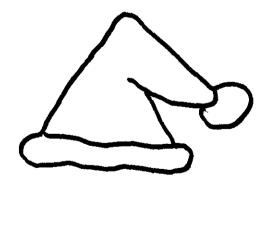




## Yes, Santa!

## See my red coat and hat?





Yes, Santa!

## See my black boots?



Yes, Santa!

See Santa?



Yes, Santa!