The Wonderful World of Brazilian Embroidery

And Why You May Want to Know More





The number one thing you should know is that if you know how to do surface embroidery, you already know how to do Brazilian Embroidery!

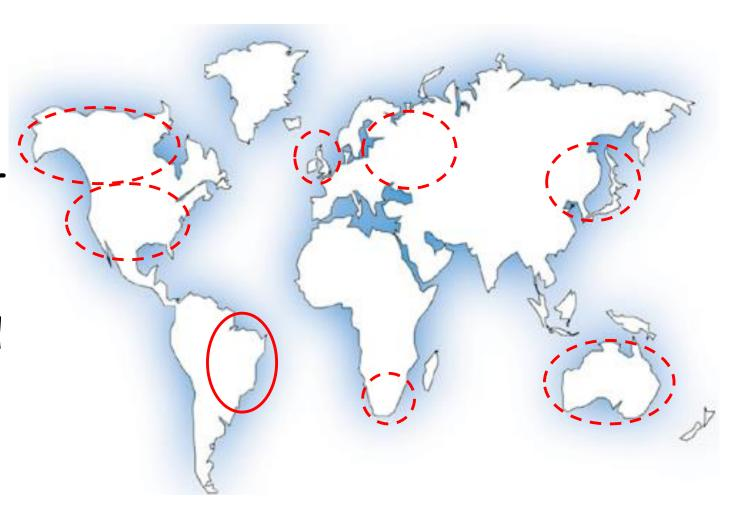
Stitched by a Novice Brazilian Embroider

Brazilian
Embroidery
started in Brazil
(but I bet you
knew that)
in the 1960's



By the early 1990's, B.E. was being done on all continents except Antartica.

B.E. is recognized internationally as a unique type of embroidery.





It is the threads that make Brazilian Embroidery unique.

B.E. threads are z-twist Rayon threads.

These threads have a vibrancy and luster not found in other types of embroidery threads.







These beautiful threads are not stranded, but come in different weights and textures.

They are usually 'straightened' before being used.

The Z-Twist only matters on three stitches - the Stem Stitch, the Outline Stitch, and the Bullion Stitch





Individual designs can become quilt blocks.

B. E. is a great embellishment for Crazy Quilts . . .



Copyright BDEIG 2015


...or
B.E. can be
the primary
theme of a
Crazy Quilt



B.E. pieces can be Elegant . . .









... or B.E. can be Whimsical

Often the design subject

is floral in nature . . .








Copyright BDEIG 2015

... However food is also a favorite subject ...





... Especially Chocolate ...



... and Other Candies








Some designs celebrate holidays . . .





Others have you exploring the forests or oceans . . .



Copyright BDEIG 2015





Any Z-Twist rayon thread can be used for B.E.

The principle manufacturer is the EdMar company located in Idaho.

They manufacture 168 colors in seven weights.

YLI also produces a Z-Twist rayon thread called Candlelight.

B.E. threads can be used for counted work including Cross-stitch, Hardanger, Pulled or Drawn Threads, and Blackwork.+



To find out more, visit the BDEIG website:

www.BDEIG.org

You can find stitch instructions, a Beginner's Guide, free designs, and a whole lot of eye candy!

Membership Information is also available on the website.



Thank You's to:

Loretta's Custom Stitchery Millefiori Brazilian Embroidery Peggy Daschbach-Martin Jan Krepcik EdMar Company Rhyming Girl Creations DK Designs



For allowing pictures of their copyrighted designs.



