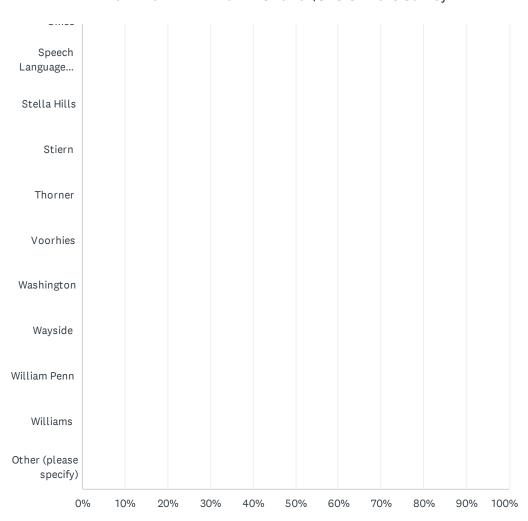
Q1 School Site (If you work at multiple sites choose your home site OR complete a survey for each site at which you spend significant time.)

Answered: 7	Skipped: 0
-------------	------------

Casa Loma						
Cato						
Chavez						
Chipman						
College Hts						
Compton						
Curran						
Downtown						
Ed Center						
Eissler						
Emerson						
Evergreen Fletcher						
Frank West						
Franklin						
Fremont						
Garza						
Harding						

Harris					
Horace Mann					
Hort					
Jefferson					
Longfellow					
McKinley					
MLK					
Mt.Vernon					
Munsey					
Nichols					
Noble					
Nurses					
Owens Intermediate					
Owens Primary					
Pauly					
Pioneer					
Rafer Johnson					
Roosevelt					
Sequoia					
Sierra					
Special Ed Office					



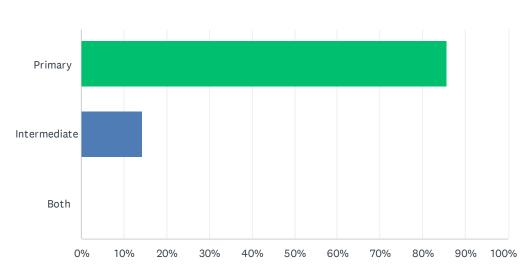
ANSWER CHOICES	RESPONSES	
Casa Loma	0.00%	0
Cato	0.00%	0
Chavez	0.00%	0
Chipman	0.00%	0
College Hts	0.00%	0
Compton	0.00%	0
Curran	0.00%	0
Downtown	0.00%	0
Ed Center	0.00%	0
Eissler	0.00%	0
Emerson	0.00%	0
Evergreen	0.00%	0
Fletcher	0.00%	0
Frank West	0.00%	0
Franklin	0.00%	0
Fremont	0.00%	0
Garza	0.00%	0
Harding	0.00%	0
Harris	0.00%	0
Horace Mann	0.00%	0
Hort	0.00%	0
Jefferson	0.00%	0
Longfellow	0.00%	0
McKinley	0.00%	0
MLK	0.00%	0
Mt.Vernon	0.00%	0
Munsey	100.00%	7
Nichols	0.00%	0
Noble	0.00%	0
Nurses	0.00%	0
Owens Intermediate	0.00%	0
Owens Primary	0.00%	0

Pauly	0.00%	0
Pioneer	0.00%	0
Rafer Johnson	0.00%	0
Roosevelt	0.00%	0
Sequoia	0.00%	0
Sierra	0.00%	0
Special Ed Office	0.00%	0
Speech Language Pathologist	0.00%	0
Stella Hills	0.00%	0
Stiern	0.00%	0
Thorner	0.00%	0
Voorhies	0.00%	0
Washington	0.00%	0
Wayside	0.00%	0
William Penn	0.00%	0
Williams	0.00%	0
Other (please specify)	0.00%	0
Total Respondents: 7		

#	OTHER (PLEASE SPECIFY)	DATE
	There are no responses.	

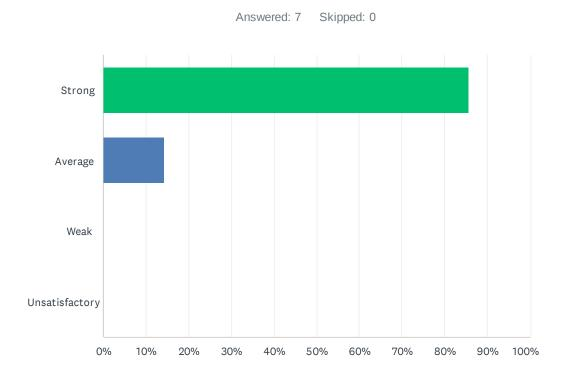
Q2 Instructional Grade Level or Support Services





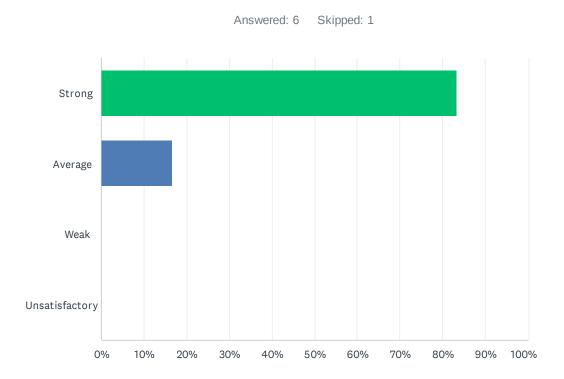
ANSWER CHOICES	RESPONSES	
Primary	85.71%	6
Intermediate	14.29%	1
Both	0.00%	0
TOTAL		7

Q3 Site administration is sensitive to the needs of students, staff, and the community.



ANSWER CHOICES	RESPONSES	
Strong	85.71%	6
Average	14.29%	1
Weak	0.00%	0
Unsatisfactory	0.00%	0
TOTAL		7

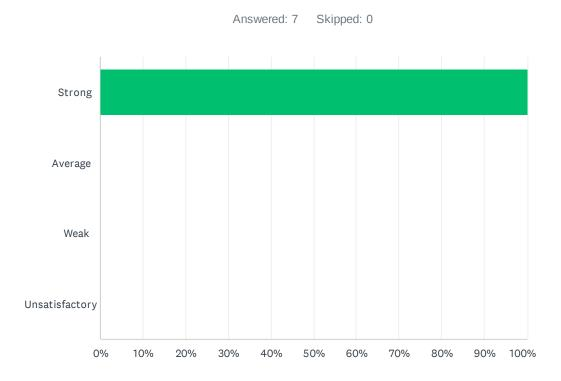
Q4 Site administration treats staff with respect; you feel like a valued member of a team.



Strong 83.33% 5 Average 16.67% 1 Weak 0.00% 0 Unsatisfactory 0.00% 0 TOTAL 6	ANSWER CHOICES	RESPONSES	
Weak 0.00% 0 Unsatisfactory 0.00% 0	Strong	83.33%	5
Unsatisfactory 0.00% 0	Average	16.67%	1
Orisalistaciory	Weak	0.00%	0
TOTAL 6	Unsatisfactory	0.00%	0
	TOTAL		6

#	COMMENT	DATE
	There are no responses.	

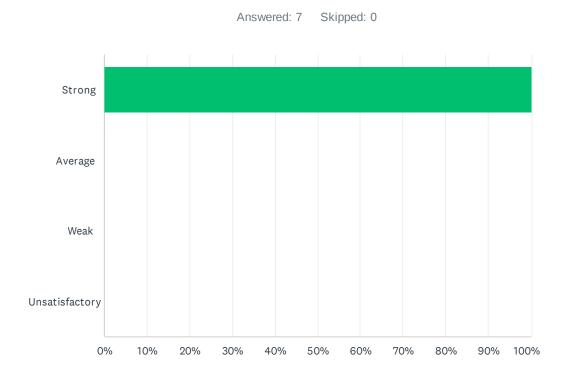
Q5 Site administration conducts classroom visits /ZOOM visits in the least disruptive manner and leaves timely feedback (within 24 hours).



ANSWER CHOICES	RESPONSES	
Strong	100.00%	7
Average	0.00%	0
Weak	0.00%	0
Unsatisfactory	0.00%	0
TOTAL		7

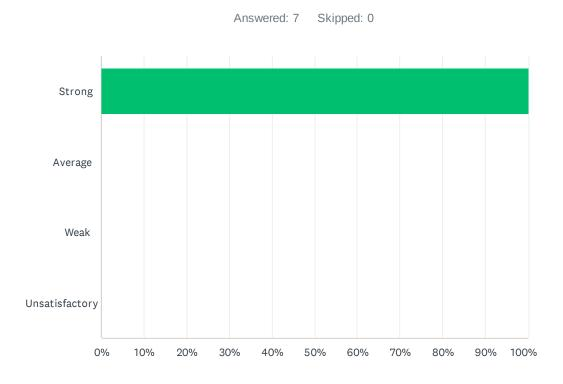
#	COMMENT:	DATE
	There are no responses.	

Q6 Site administration follows the contract and respects personal rights.



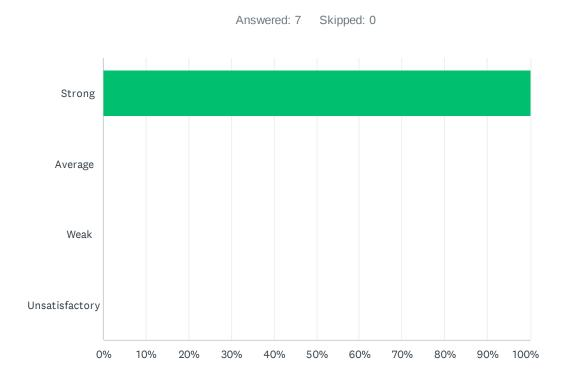
ANSWER CHOICES	RESPONSES	
Strong	100.00%	7
Average	0.00%	0
Weak	0.00%	0
Unsatisfactory	0.00%	0
TOTAL		7

Q7 Administration utilizes staff according to their job description (ie. Coaches, APL's, Specialists & Staff).



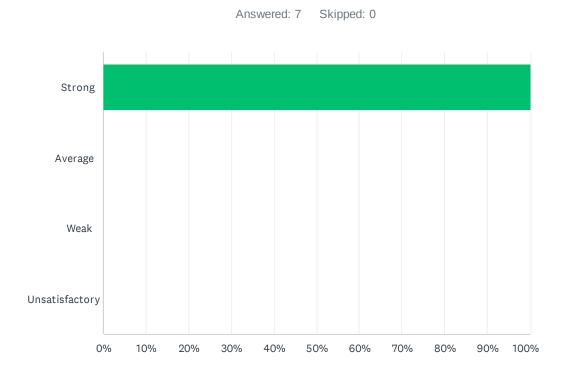
ANSWER CHOICES	RESPONSES	
Strong	100.00%	7
Average	0.00%	0
Weak	0.00%	0
Unsatisfactory	0.00%	0
TOTAL		7
# COMMENT	DATE	

Q8 Administration maintains open communication with staff, parents, and students.



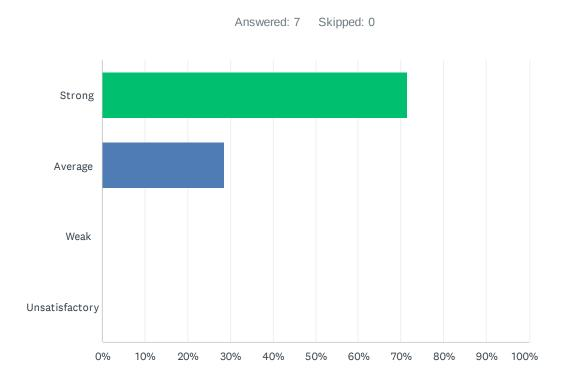
ANSWER CHOICES	RESPONSES	
Strong	100.00%	7
Average	0.00%	0
Weak	0.00%	0
Unsatisfactory	0.00%	0
TOTAL		7

Q9 Administration supports staff against attacks and criticism from parents.



ANSWER CHOICES	RESPONSES	
Strong	100.00%	7
Average	0.00%	0
Weak	0.00%	0
Unsatisfactory	0.00%	0
TOTAL		7


Q10 Site administration treats all teachers equally; there is no preferential treatment.



ANSWER CHOICES	RESPONSES	
Strong	71.43%	5
Average	28.57%	2
Weak	0.00%	0
Unsatisfactory	0.00%	0
TOTAL		7

#	COMMENT	DATE
	There are no responses.	

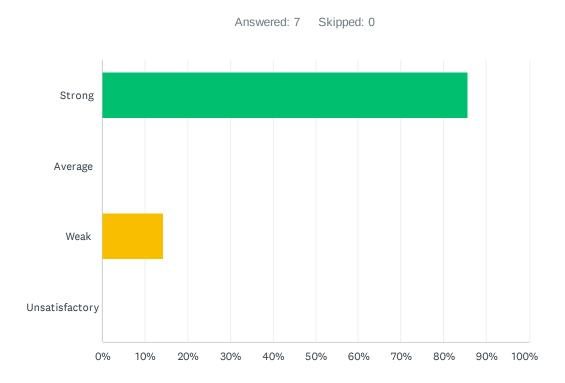
Q11 Administration supports classroom discipline procedures and follows District discipline guidelines.



ANSWER C	HOICES	RESPONSES		
Strong		100.00%		7
Average		0.00%		0
Weak		0.00%		0
Unsatisfacto	ory	0.00%		0
TOTAL				7
#	COMMENTS		DATE	

There are no responses.

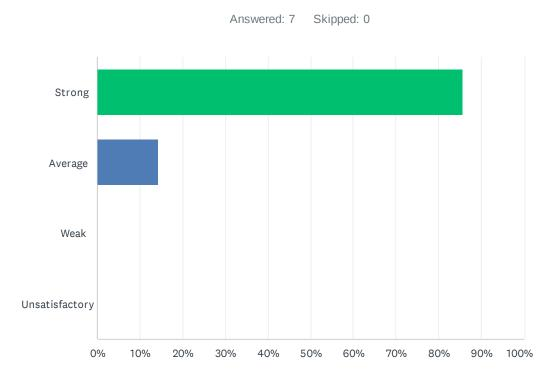
Q12 The administration has been supportive and minimized additional stress.



ANSWER CHOICES	RESPONSES	
Strong	85.71%	6
Average	0.00%	0
Weak	14.29%	1
Unsatisfactory	0.00%	0
TOTAL		7

#	COMMENT	DATE
	There are no responses.	

Q13 Administration has communicated expectations and information during the COVID pandemic.



ANSWER CHOICES	RESPONSES	
Strong	85.71%	6
Average	14.29%	1
Weak	0.00%	0
Unsatisfactory	0.00%	0
TOTAL		7

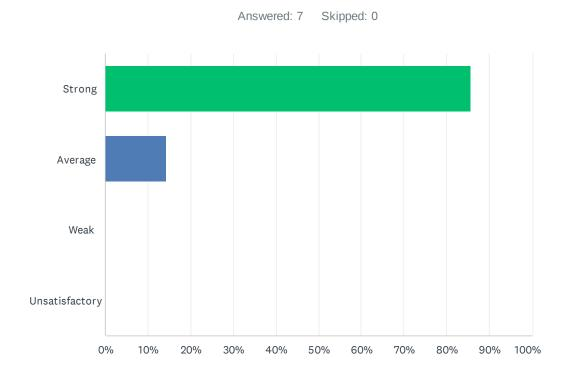
#	COMMENT	DATE
	There are no responses.	

Q14 Does your administrator impact the working conditions, positively or negatively, at your worksite?

Answered: 5 Skipped: 2

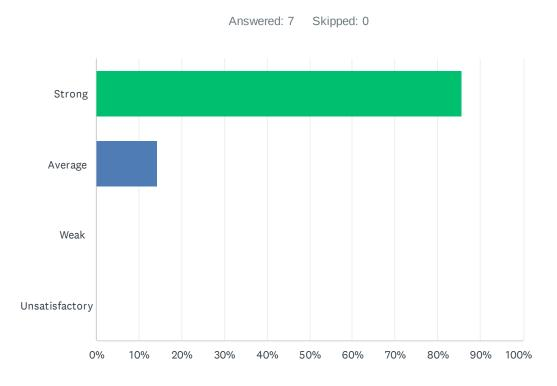
#	RESPONSES	DATE
1	No	2/18/2022 1:36 PM
2	Positively! I feel I have the support of our admin in all areas.	2/18/2022 11:18 AM
3	Positively!	2/8/2022 7:30 PM
4	Positively	1/26/2022 3:37 PM
5	Love our Principal! She's stuck between a rock & hard place. This pandemic has ruined all of us emotionally	1/25/2022 3:01 PM

Q15 Site staff is involved in setting school policies and budgetary priorities.



ANSWER CHOICES	RESPONSES	
Strong	85.71%	6
Average	14.29%	1
Weak	0.00%	0
Unsatisfactory	0.00%	0
TOTAL		7

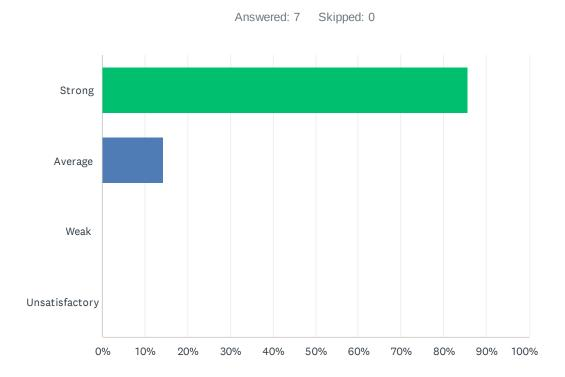
Q16 Site meetings are productive and not excessive.



ANSWER CHOICES	RESPONSES
Strong	85.71% 6
Average	14.29% 1
Weak	0.00% 0
Unsatisfactory	0.00% 0
TOTAL	7
# COMMENT	DATE

#	COMMENT	DATE
	There are no responses.	

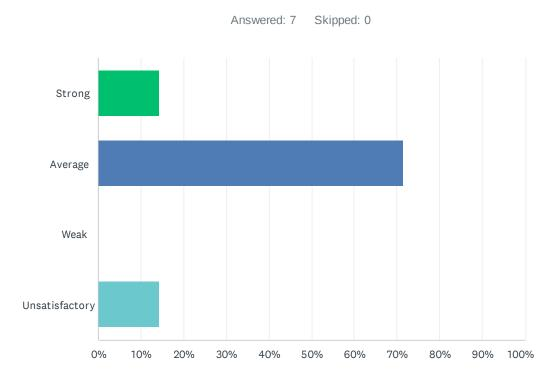
Q17 During Covid, meetings have not been excessive and have been productive.



ANSWER CHOICES	RESPONSES	
Strong	85.71%	6
Average	14.29%	1
Weak	0.00%	0
Unsatisfactory	0.00%	0
TOTAL		7

#	COMMENT	DATE
	There are no responses.	

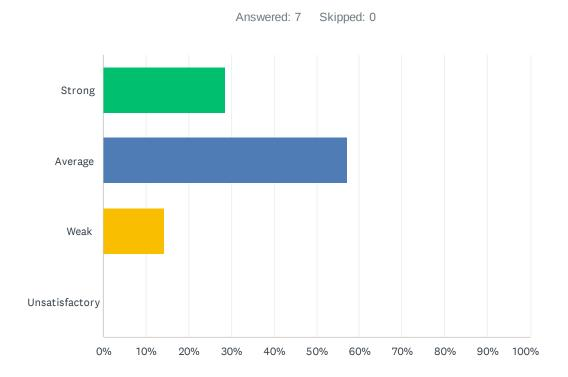
Q18 My site receives daily consecutive uninterrupted planning/preparation time. (30 minutes / 40 minutes)



ANSWER CHOICES	RESPONSES	
Strong	14.29%	1
Average	71.43%	5
Weak	0.00%	0
Unsatisfactory	14.29%	1
TOTAL		7

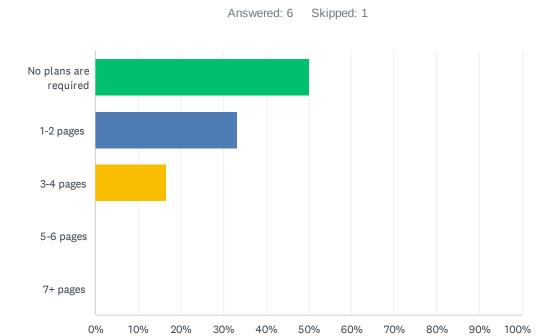
#	COMMENT	DATE
1	Being Pre-K, we have limited time for prep.	2/18/2022 11:19 AM

Q19 Staff is given time to input district required data (ie. Benchmarks, Dibels, CFAs, Report Cards, etc).



ANSWER CHOICES	RESPONSES	
Strong	28.57%	2
Average	57.14%	4
Weak	14.29%	1
Unsatisfactory	0.00%	0
TOTAL		7

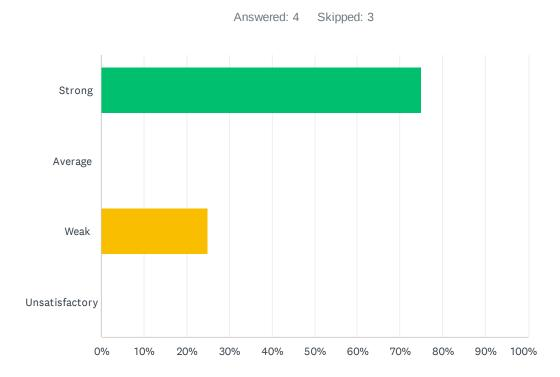
Q20 Teachers are required to submit complete, but not excessively lengthy lesson plans.



ANSWER CHOICES	RESPONSES	
No plans are required	50.00%	3
1-2 pages	33.33%	2
3-4 pages	16.67%	1
5-6 pages	0.00%	0
7+ pages	0.00%	0
TOTAL		6

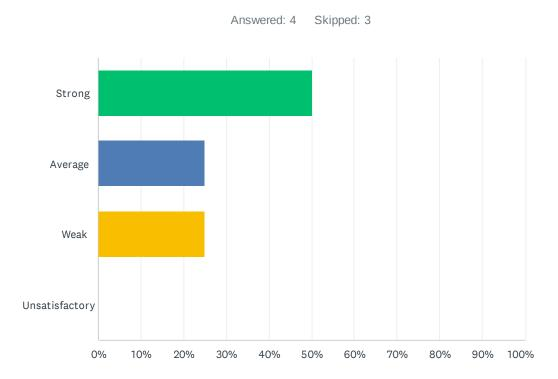
#	COMMENT	DATE
1	Detailed plans are required, but there is not a page number requirement	2/8/2022 7:33 PM

Q21 The Special Education Department is assisting you with your questions, problems, and concerns.



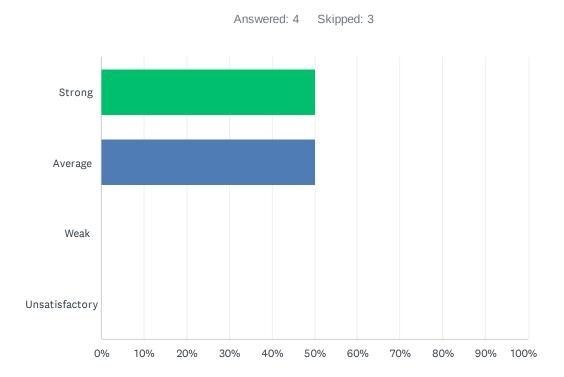
ANSWER CHOICES	RESPONSES	
Strong	75.00%	3
Average	0.00%	0
Weak	25.00%	1
Unsatisfactory	0.00%	0
TOTAL		4

Q22 Special Education class size is balanced within each program to ensure student safety and individualized instruction.



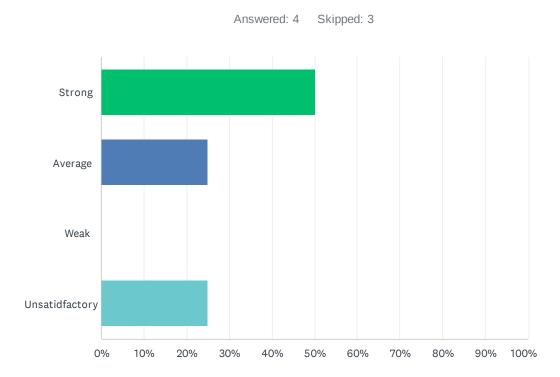
ANSWER CHOICES	RESPONSES	
Strong	50.00%	2
Average	25.00%	1
Weak	25.00%	1
Unsatisfactory	0.00%	0
TOTAL		4

Q23 Special education teachers have opportunities to participate in school-based, content area staff development.



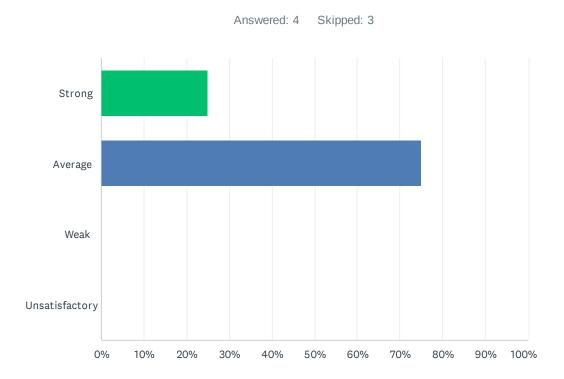
ANSWER CHOICES	RESPONSES	
Strong	50.00%	2
Average	50.00%	2
Weak	0.00%	0
Unsatisfactory	0.00%	0
TOTAL		4

Q24 Special education teachers have access to ALL instructional resources provided to general education teachers.



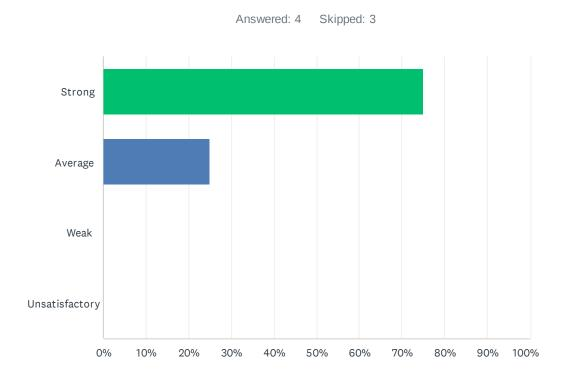
ANSWER CHOICES	RESPONSES	
Strong	50.00%	2
Average	25.00%	1
Weak	0.00%	0
Unsatidfactory	25.00%	1
TOTAL		4

Q25 Special education teachers are adequately trained in the administration of state assessments and District IEP's.



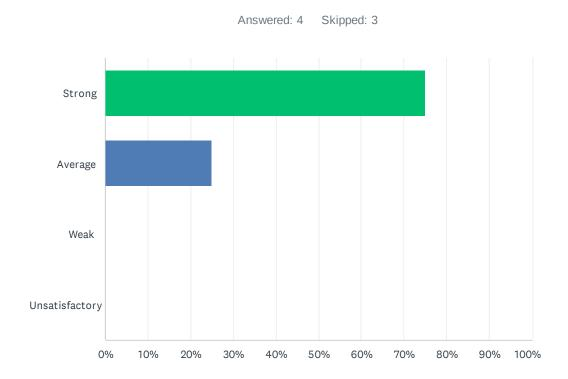
ANSWER CHOICES	RESPONSES	
Strong	25.00%	1
Average	75.00%	3
Weak	0.00%	0
Unsatisfactory	0.00%	0
TOTAL		4

Q26 The site principal is accessible to discuss special education issues.



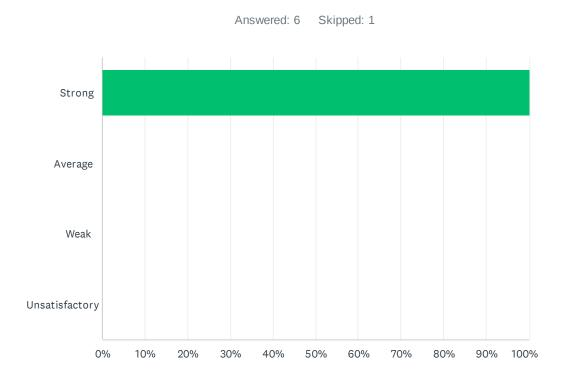
ANSWER CHOICES	RESPONSES	
Strong	75.00%	3
Average	25.00%	1
Weak	0.00%	0
Unsatisfactory	0.00%	0
TOTAL		4

Q27 The site principal promotes equal opportunities for all students to learn.



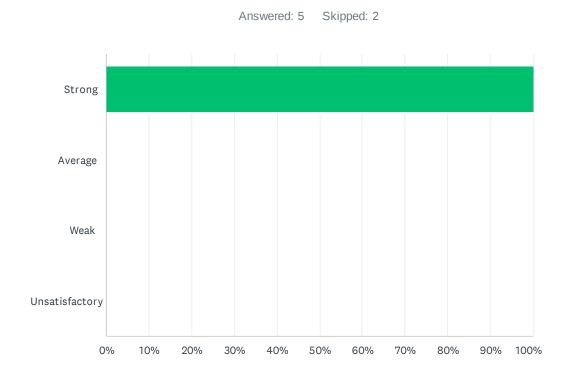
ANSWER CHOICES	RESPONSES	
Strong	75.00%	3
Average	25.00%	1
Weak	0.00%	0
Unsatisfactory	0.00%	0
TOTAL		4

Q28 Staff and students feel safe while attending online classes.



ANSWER (HOICES	RESPONSES		
Strong		100.00%		6
Average		0.00%		0
Weak		0.00%		0
Unsatisfact	ory	0.00%		0
TOTAL				6
#	COMMENT		DATE	
	There are no responses.			

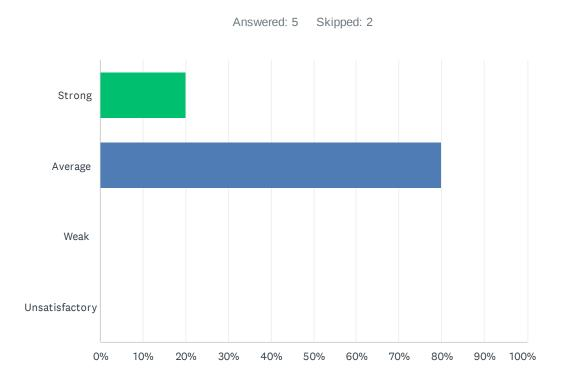
Q29 Administration has been helpful and supportive regarding student discipline during COVID.



ANSWER C	HOICES	RESPONSES		
Strong		100.00%		5
Average		0.00%		0
Weak		0.00%		0
Unsatisfacto	ory	0.00%		0
TOTAL				5
#	COMMENT		DATE	

There are no responses.

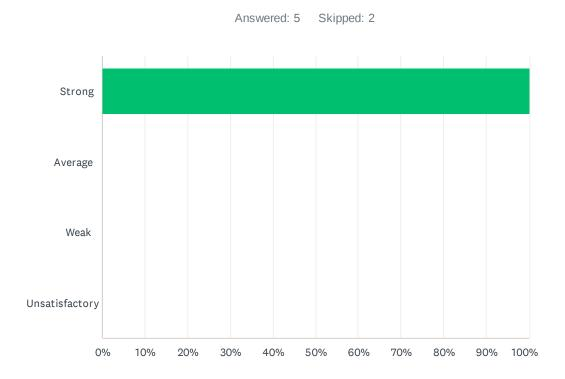
Q30 Teachers have been given or trained to use effective tools to improve online behavior.



ANSWER CHOICES	RESPONSES	
Strong	20.00%	1
Average	80.00%	4
Weak	0.00%	0
Unsatisfactory	0.00%	0
TOTAL		5

#	COMMENT	DATE
	There are no responses.	

Q31 When ODR's (office disciplinary referral) are written, the teacher's word is valued and trusted.

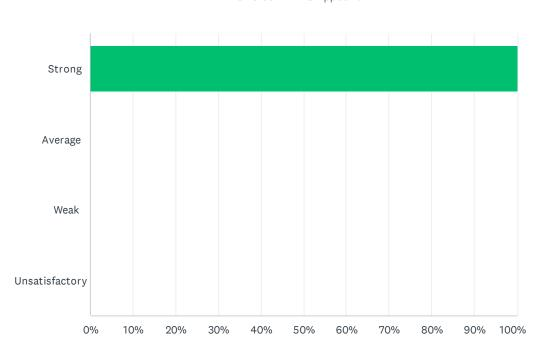


ANSWER CHOICES	RESPONSES
Strong	100.00% 5
Average	0.00%
Weak	0.00%
Unsatisfactory	0.00%
TOTAL	5
# COMMENT	DATE

#	COMMENT	DATE
	There are no responses.	

Q32 My site has a positive atmosphere.

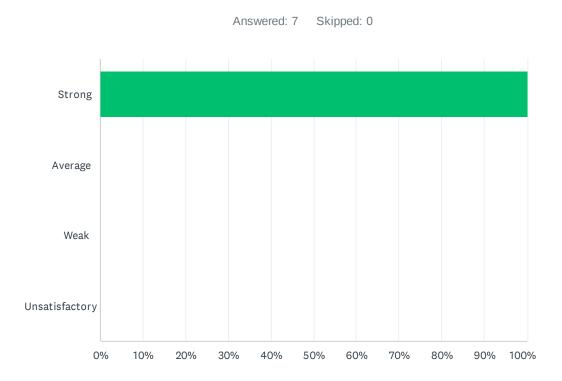




ANSWER CHOICES	RESPONSES	
Strong	100.00%	7
Average	0.00%	0
Weak	0.00%	0
Unsatisfactory	0.00%	0
TOTAL		7

#	COMMENT	DATE
	There are no responses.	

Q33 I would recommend my site to other employees and prospective teachers.



ANSWER CHOICES	RESPONSES	
Strong	100.00%	7
Average	0.00%	0
Weak	0.00%	0
Unsatisfactory	0.00%	0
TOTAL		7

#	COMMENT	DATE
	There are no responses.	