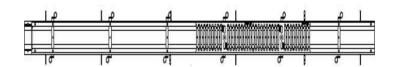
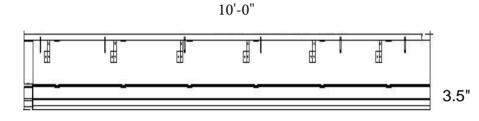
Fiberglass Trench Drain
Painted Steel Frame
MT-06-FG-DG

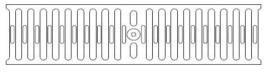
WICKETTS STAINLESS SPECIFICATION



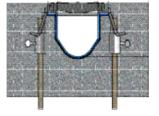








DG HEAVY DUTY GRATE





Engineering Specification: 6" Wide Channels Made of Reinforced Fiberglass Modular Trench. Smooth Seamless Construction. Painted Steel Frame & Ductile Iron Grate. With built in 1% slope to. End caps ;Outlets to be Glassed in from factory. Various Grates are Available either standard or ADA, Heel-proof or Extra heavy Duty. * Conforms to ASME A112.6.3

WICKETTS STAINLESS, LLC 2618 San Miguel Dr. Bldg.# 376 Newport Beach, CA 92660 (951) 858-2548 PH. (951) 638-9059 FAX. www.wickettsstainles.com sales@wickettsstainless.com







	Approved for Manufacturing	
Company:_		•
Signature:		