

The Business Sector's Role in Supporting Employment: Understanding the Value Proposition for a Healthy and Productive Workforce

Kimberly Jinnett, MSPH, Ph.D. Research Director Integrated Benefits Institute

Business Sector Perspectives & Evidence

- The old vs. the new model of health
- What's really at risk for employers?
- What's the evidence say?

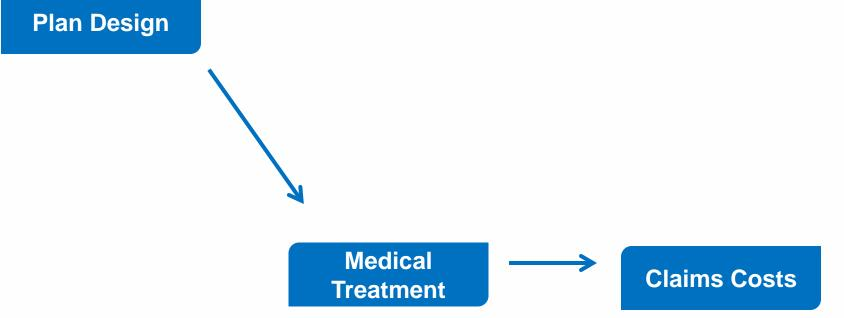


New Employer Realities

- Show the C-suite the value of improved workforce health
- Healthcare reform: the value of a healthy workforce or the cost of healthcare?
- Dead end: attempting to control claims costs in separate program silos
- Looking for best strategies to improve workforce health, reduce lost time and enhance productivity
- Limited data, time and dollars

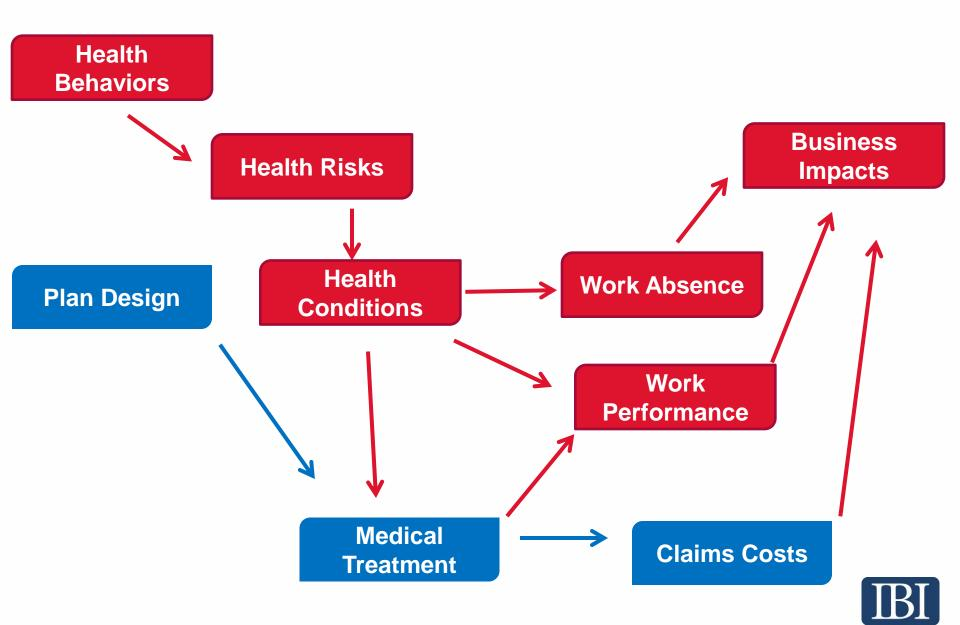


The Old Model of Health





The New Model of Health



What's at Risk for Employers?

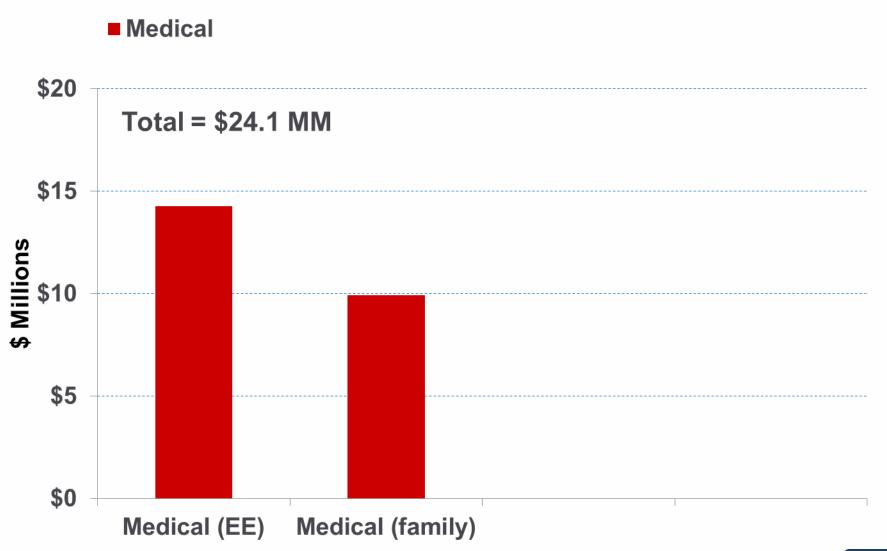


The True Costs of Health

- 10,000 life manufacturing company
- 70% male
- 25% of employees 55 years or older
- 62% skilled/semi-skilled laborers

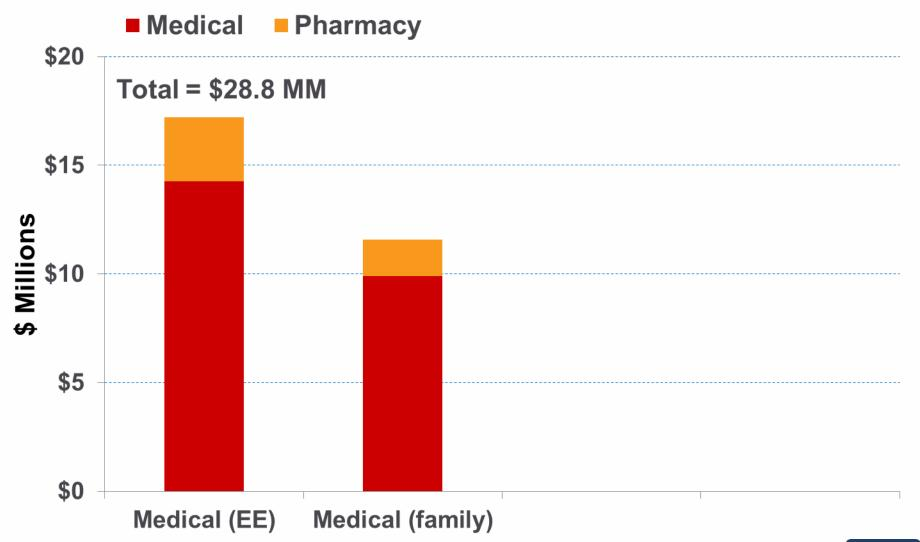


Health Costs – The "Traditional" View



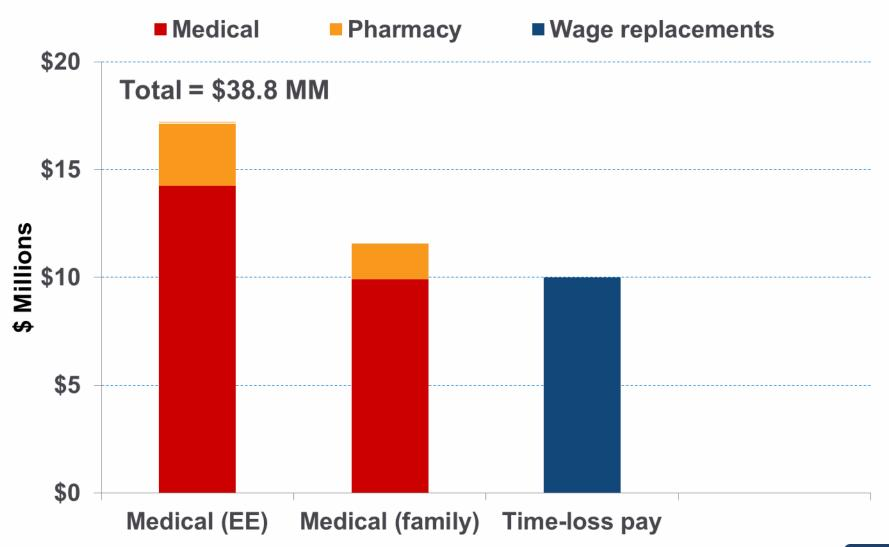


Health Costs – The "Integrated" View



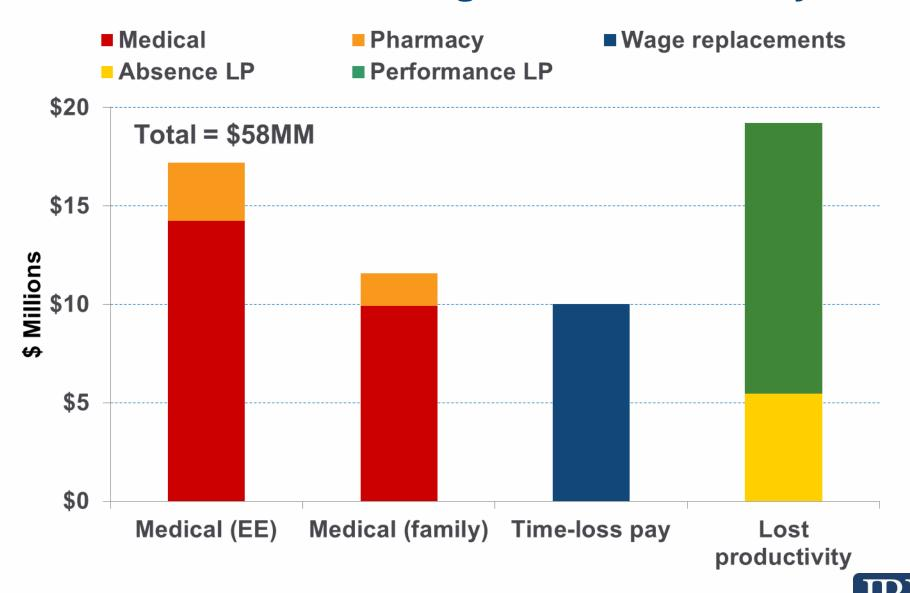


Health Costs – Adding Absence





Health Costs – Adding Lost Productivity

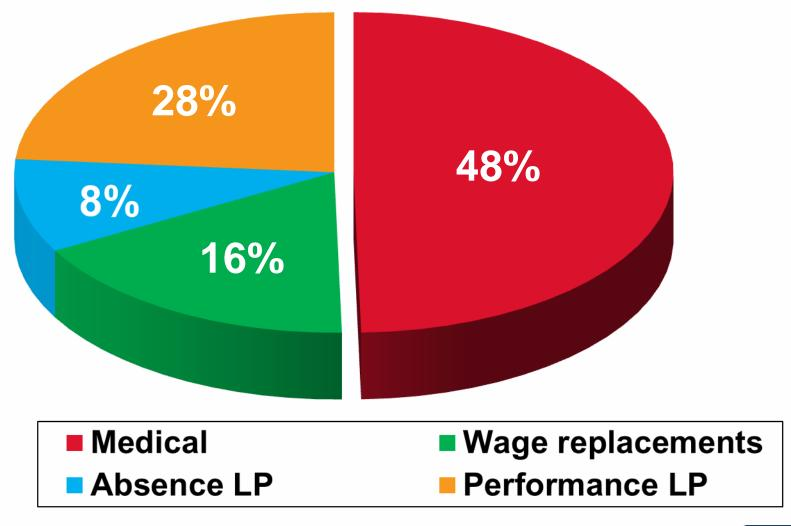


Quantifying *Financial* Lost Productivity*

- Lost productivity "the financial impact on a company when employees are not at work and fully functioning"
- Two components: absence and decrements in job performance ("presenteeism")
- The Financial Impact of Absence
 - Wage replacement payments
 - "Opportunity costs" of ER's response
- The Financial Impact of Presenteeism
 - > Wage and benefit "overpayments"
 - Opportunity costs of resulting lost time



Full Cost Components





POOR HEALTH COSTS U.S. ECONOMY

\$576 BILLION



39% DUE TO LOST PRODUCTIVITY

\$232

The estimated costs are categorized into the following three major areas

In billions of dollars

\$117



Wage Replacement (incidental absence due to illness, workers' comp, short-term disability, long-term disability)



Medical and Pharmacy (employee group health and workers' comp medical treatments, employee group health pharmacy treatments)



Lost Productivity (absence due to illness, reduced performance)

Published in

- Forbes
- Kaiser Health News
- Washington Post

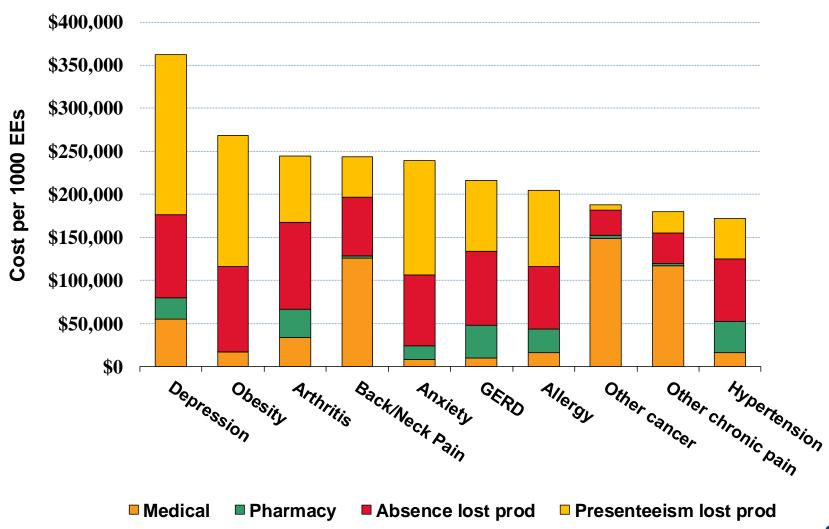
Source: Integrated Benefits Institute

14

Linking Healthcare to Productivity Outcomes

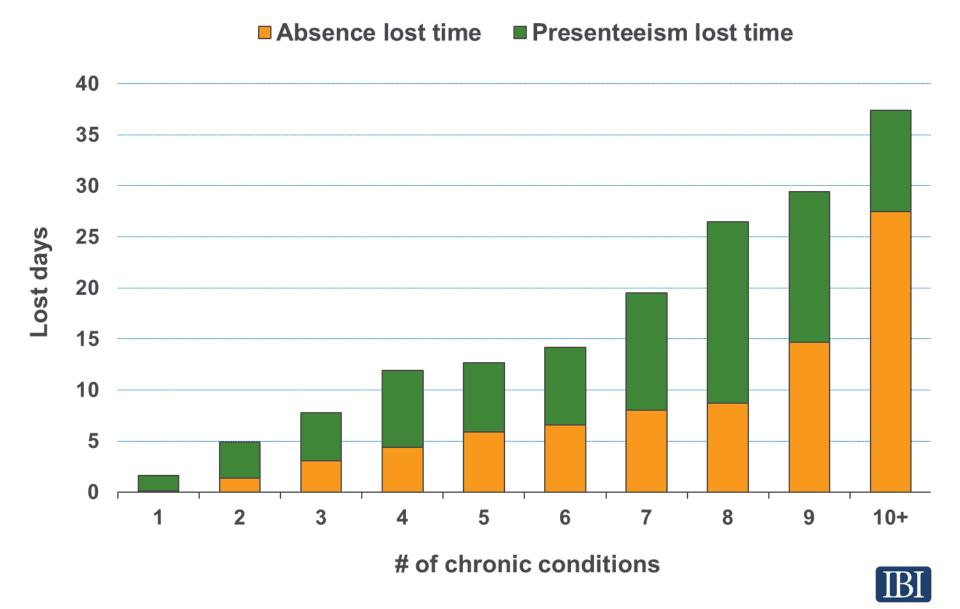


Going Beyond Medical & Pharmacy to Absence and Presenteeism





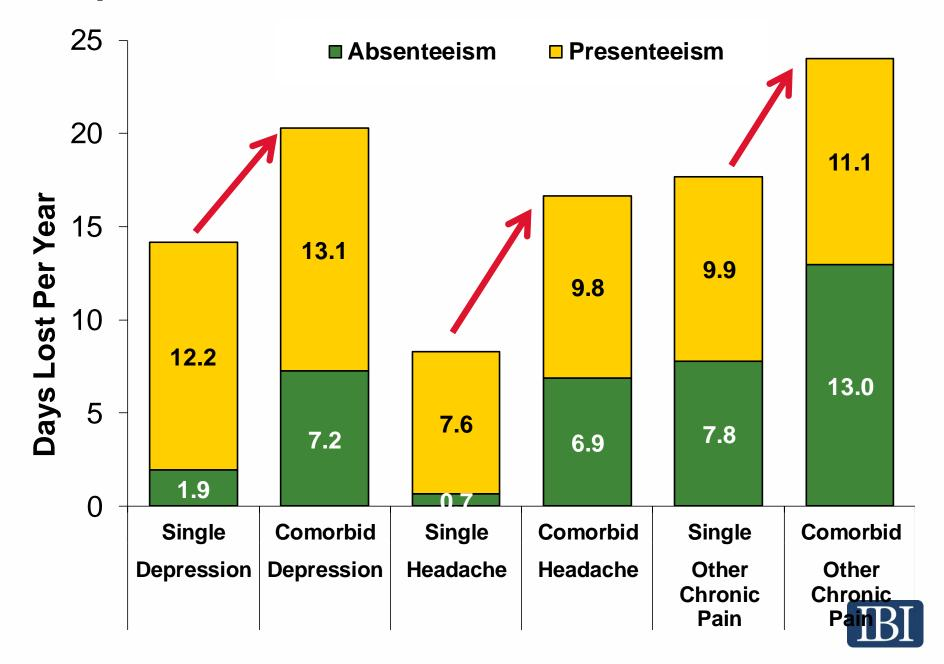
Co-Morbidity and Lost Time



Top 10 Health Conditions by Category

	Medical	Pharmacy	Medical & Pharmacy	Productivity	Total Cost
1	Other Cancer	GERD	Other Cancer	Depression	Depression
2	Back/Neck Pain	Diabetes	Back/Neck Pain	Obesity	Obesity
3	Other Chronic Pain	Hypertension	Other Chronic Pain	Anxiety	Arthritis
4	Coronary Heart Disease	Arthritis	Depression	Arthritis	Back/Neck Pain
5	Depression	Allergy	Coronary Heart Disease	GERD	Anxiety
6	Sleeping Problem	Depression	Arthritis	Allergy	GERD
7	Arthritis	Asthma	Diabetes	Hypertension	Allergy
8	Skin Cancer	Anxiety	Hypertension	Back/Neck Pain	Other Cancer
9	Diabetes	Migraine	GERD	Sleeping Problem	Other Chronic Pain
10	Obesity	Osteoporosis	Sleeping Problem	Fatigue	Hypertension

Impact of Co-Morbid Conditions on Lost Time



The Temporal Dimension

Leading indicators

- √ Health risks
- ✓ Biometrics
- ✓ Chronic condition prevalence

Treatment indicators

- ✓ Preventive care
- ✓ EE engagement
- ✓ Health services utilization
- ✓ Program participation

Lagging indicators

- √ Financial
- ✓ Lost worktime
- ✓ Lost productivity



For more information:

Kim Jinnett kjinnett@ibiweb.org 415-222-7295

