**Course:** MUSICIANSHIPII0011172: MUTH1130-001-1172-MUTH1130 Sect 001 1172

| 1 - Please Answer Ea | ch of the Fo | llowing   |            |              |             |          |           |          |     |            |            |  |
|----------------------|--------------|-----------|------------|--------------|-------------|----------|-----------|----------|-----|------------|------------|--|
| How would you rate t | he instructo | r's openr | ess to div | erse viewpoi | nts and bad | kgrounds | ?         |          |     |            |            |  |
| Response Option      |              |           | Weight     | Frequency    | Percent     |          | Percent R | esponses |     |            | Means      |  |
| Well Above Average   |              |           | (5)        | 8            | 72.73%      |          |           |          |     | 4.73       | 4.58       |  |
| Above Average        |              |           | (4)        | 3            | 27.27%      |          |           |          |     |            |            |  |
| Average              |              |           | (3)        | 0            | 0%          |          |           |          |     |            |            |  |
| Below Average        |              |           | (2)        | 0            | 0%          |          |           |          |     |            |            |  |
| Well Below Average   |              |           | (1)        | 0            | 0%          |          |           |          |     |            |            |  |
|                      |              |           |            | 0 076        |             | 0        | 25 50     | 75       | 100 | Instructor | Department |  |
| Return Rate          | Mean         | STD       | Median     | Depart       | ment        | Mean     | STD       | Median   |     |            |            |  |
| 11/17 (64.71%)       | 4.73         | 0.47      | 5.00       | 61:          | 2           | 4.58     | 0.78      | 5.00     |     |            |            |  |

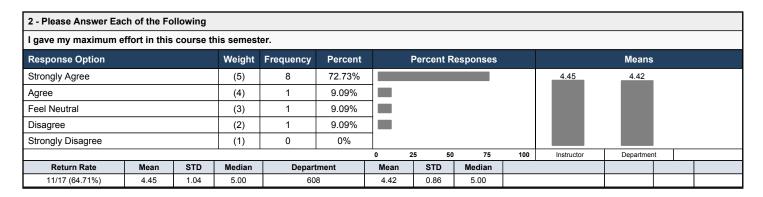
| 1 - Please Answer Ea | ch of the Fo | llowing   | ·          |              |                   | ·         | ·         |          |     |            |            | · |
|----------------------|--------------|-----------|------------|--------------|-------------------|-----------|-----------|----------|-----|------------|------------|---|
| How would you rate t | he instructo | r's openr | ess to div | erse viewpoi | nts and bad       | kgrounds' | ?         |          |     |            |            |   |
| Response Option      |              |           | Weight     | Frequency    | Percent           | I         | Percent R | esponses |     |            | Means      |   |
| Well Above Average   |              |           | (5)        | 8            | 72.73%            |           |           |          |     | 4.73       | 4.59       |   |
| Above Average        |              |           | (4)        | 3            | 27.27%            |           |           |          |     |            |            |   |
| Average              |              |           | (3)        | 0            | 0%                | 7         |           |          |     |            |            |   |
| Below Average        |              |           | (2)        | 0            | 0%                | 7         |           |          |     |            |            |   |
| Well Below Average   |              |           | (1)        | 0            | 0%                | 7         |           |          |     |            |            |   |
|                      |              |           |            |              |                   | 0 2       | 25 50     | 75       | 100 | Instructor | Department |   |
| Return Rate          | Mean         | STD       | Median     | Depart       | ment              | Mean      | STD       | Median   |     |            |            |   |
| 11/17 (64.71%)       | 4.73         | 0.47      | 5.00       | 60-          | Department<br>604 |           | 0.76      | 5.00     |     |            |            |   |

| 2 - Please Answer Eac | ch of the Fo | llowing  |           |           |         |      |           |          |     |            |            |  |
|-----------------------|--------------|----------|-----------|-----------|---------|------|-----------|----------|-----|------------|------------|--|
| The course objectives | s were clear | ly commu | ınicated. |           |         |      |           |          |     |            |            |  |
| Response Option       |              |          | Weight    | Frequency | Percent |      | Percent R | esponses |     |            | Means      |  |
| Strongly Agree        |              |          | (5)       | 9         | 90%     |      |           |          |     | 4.90       | 4.54       |  |
| Agree                 |              |          | (4)       | 1         | 10%     |      |           |          |     |            |            |  |
| Feel Neutral          |              |          | (3)       | 0         | 0%      |      |           |          |     |            |            |  |
| Disagree              |              |          | (2)       | 0         | 0%      |      |           |          |     |            |            |  |
| Strongly Disagree     |              |          | (1)       | 0         | 0%      |      |           |          |     |            |            |  |
|                       |              |          |           |           |         | 0    | 25 50     | 75       | 100 | Instructor | Department |  |
| Return Rate           | Mean         | STD      | Median    | Depart    | ment    | Mean | STD       | Median   |     |            |            |  |
| 10/17 (58.82%)        | 4.90         | 0.32     | 5.00      | 61        | 1       | 4.54 | 0.80      | 5.00     |     |            |            |  |

| 2 - Please Answer Eac   | ch of the Fo | llowing  |            |               |                   |            |           |          |     |            |            |  |
|-------------------------|--------------|----------|------------|---------------|-------------------|------------|-----------|----------|-----|------------|------------|--|
| The learning activities | and asses    | sment me | thods refl | ected the sta | ted course        | objectives | S.        |          |     |            |            |  |
| Response Option         |              |          | Weight     | Frequency     | Percent           |            | Percent R | esponses |     |            | Means      |  |
| Strongly Agree          |              |          | (5)        | 10            | 90.91%            |            |           |          |     | 4.91       | 4.58       |  |
| Agree                   |              |          | (4)        | 1             | 9.09%             |            |           |          |     |            |            |  |
| Feel Neutral            |              |          | (3)        | 0             | 0%                |            |           |          |     |            |            |  |
| Disagree                |              |          | (2)        | 0             | 0%                |            |           |          |     |            |            |  |
| Strongly Disagree       |              |          | (1)        | 0             | 0%                |            |           |          |     |            |            |  |
|                         |              |          |            |               |                   | 0          | 25 50     | 75       | 100 | Instructor | Department |  |
| Return Rate             | Mean         | STD      | Median     | Depart        | ment              | Mean       | STD       | Median   |     | _          |            |  |
| 11/17 (64.71%)          | 4.91         | 0.30     | 5.00       | 61            | Department<br>611 |            | 0.72      | 5.00     |     |            |            |  |

Course: MUSICIANSHIPII0011172: MUTH1130-001-1172-MUTH1130 Sect 001 1172

**Instructor:** Michael Lively \*



### 3 - Briefly describe:the most significant idea(s) /skill(s) that you learned through this course this semester, andhow this course affected your artistic/intellectual growth, values, or perceptions, etc.

- · I improved on my ability to sight sing, as well as my dictation skills
- I learned to always be mindful of the rules, but that it is okay to break them as long as I know what the rules are. This course affected my perception of music. Not everything will have a correct answer, and sometimes one problem may have multiple answers.
- a. i think that musicianship is a huge building block for all my other courses- therefore, if you have a strong foundation from ear training, the rest of your music classes will be vastly easier. Mr. Lively has given us those tools that we need to succeed in our other classes as well. b. Aside from part A, this class has also affected my artistic growth by not inhibiting me. I usually had to spend about an hour-2 hours on homework for theory and musicianship a week. This was a perfect amount to make sure that I was well prepared for class, but not affecting my practice time or other classes. Professor Lively does a good job of finding that balance between learning and not overloading his students.
- Dictation has been my biggest area of growth this semester. I feel like I can work better with other musicians, especially in settings with no sheet music.
- · Aural skills definitely got better, which is super helpful in playing my instrument.

### 4 - Please Answer Each of the Following The professor was well prepared for class meetings. **Response Option** Weight Frequency Percent **Percent Responses** Means Almost Always 90.91% (5)10 Often 0 0% (4)Sometimes (3) 1 9.09% (2) 0 0% Rarely Almost Never (1) 0 0% 25 50 75 100 Return Rate Mean STD Median Department Mean STD Median 11/17 (64.71%) 0.60 5.00 0.58 5.00

| 4 - Please Answer Ea | ch of the Fo | llowing    |           |           |         |      |           |          |     |            |            |  |
|----------------------|--------------|------------|-----------|-----------|---------|------|-----------|----------|-----|------------|------------|--|
| The professor was av | ailable and  | willing to | help stud | ents.     |         |      |           |          |     |            |            |  |
| Response Option      |              |            | Weight    | Frequency | Percent |      | Percent R | esponses |     |            | Means      |  |
| Almost Always        |              |            | (5)       | 10        | 90.91%  |      |           |          |     | 4.82       | 4.73       |  |
| Often                |              |            | (4)       | 0         | 0%      | 7    |           |          |     |            |            |  |
| Sometimes            |              |            | (3)       | 1         | 9.09%   |      |           |          |     |            |            |  |
| Rarely               |              |            | (2)       | 0         | 0%      | 7    |           |          |     |            |            |  |
| Almost Never         |              |            | (1)       | 0         | 0%      | 7    |           |          |     |            |            |  |
|                      |              |            |           |           |         | 0    | 25 50     | 75       | 100 | Instructor | Department |  |
| Return Rate          | Mean         | STD        | Median    | Depart    | ment    | Mean | STD       | Median   |     |            |            |  |
| 11/17 (64.71%)       | 4.82         | 0.60       | 5.00      | 600       | 3       | 4.73 | 0.64      | 5.00     |     |            |            |  |

**Course:** MUSICIANSHIPII0011172: MUTH1130-001-1172-MUTH1130 Sect 001 1172

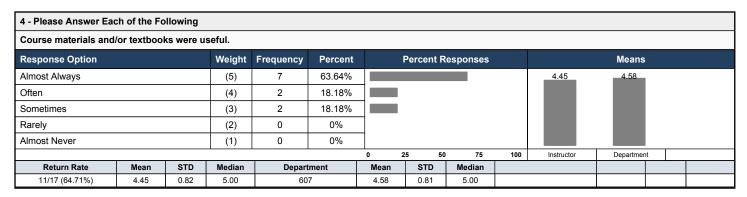
| 4 - Please Answer Ea | ch of the Fo | llowing     |        |           |         |      |           |          |     |            |            |  |
|----------------------|--------------|-------------|--------|-----------|---------|------|-----------|----------|-----|------------|------------|--|
| The professor presen | ited the mat | erial clear | ly.    |           |         |      |           |          |     |            |            |  |
| Response Option      |              |             | Weight | Frequency | Percent |      | Percent R | esponses |     |            | Means      |  |
| Almost Always        |              |             | (5)    | 10        | 90.91%  |      |           |          |     | 4.82       | 4.64       |  |
| Often                |              |             | (4)    | 0         | 0%      |      |           |          |     |            |            |  |
| Sometimes            |              |             | (3)    | 1         | 9.09%   |      |           |          |     |            |            |  |
| Rarely               |              |             | (2)    | 0         | 0%      |      |           |          |     |            |            |  |
| Almost Never         |              |             | (1)    | 0         | 0%      |      |           |          |     |            |            |  |
|                      |              |             |        |           |         | 0    | 25 50     | 75       | 100 | Instructor | Department |  |
| Return Rate          | Mean         | STD         | Median | Depart    | ment    | Mean | STD       | Median   |     |            |            |  |
| 11/17 (64.71%)       | 4.82         | 0.60        | 5.00   | 61        | 0       | 4.64 | 0.77      | 5.00     |     |            |            |  |

| 4 - Please Answer Ea  | ch of the Fo    | llowing |        | ·         | ·       |      |         |    | ·        |     |            |           | <u> </u> |  |
|-----------------------|-----------------|---------|--------|-----------|---------|------|---------|----|----------|-----|------------|-----------|----------|--|
| The professor used to | me effective    | ely.    |        |           |         |      |         |    |          |     |            |           |          |  |
| Response Option       |                 |         | Weight | Frequency | Percent |      | Percent | Re | esponses |     |            | Means     |          |  |
| Almost Always         |                 |         | (5)    | 9         | 81.82%  |      |         |    |          |     | 4.73       | 4.56      |          |  |
| Often                 |                 |         | (4)    | 1         | 9.09%   |      |         |    |          |     |            |           |          |  |
| Sometimes             |                 |         | (3)    | 1         | 9.09%   |      |         |    |          |     |            |           |          |  |
| Rarely                |                 |         | (2)    | 0         | 0%      | 7    |         |    |          |     |            |           |          |  |
| Almost Never          |                 |         | (1)    | 0         | 0%      | 7    |         |    |          |     |            |           |          |  |
|                       | ost Never (1) 0 |         |        |           |         | 0    | 25      | 50 | 75       | 100 | Instructor | Departmen | t        |  |
| Return Rate           | Mean            | STD     | Median | Depart    | ment    | Mean | STD     |    | Median   |     |            |           |          |  |
| 11/17 (64.71%)        | 4.73            | 0.65    | 5.00   | 609       | 9       | 4.56 | 0.79    |    | 5.00     |     |            |           |          |  |

| 4 - Please Answer Ea | ch of the Fo | llowing    |           |                |            |        |           |           |     |            |            |  |
|----------------------|--------------|------------|-----------|----------------|------------|--------|-----------|-----------|-----|------------|------------|--|
| The purpose, content | , and organ  | ization of | the cours | e were clearly | / communic | cated. |           |           |     |            |            |  |
| Response Option      |              |            | Weight    | Frequency      | Percent    |        | Percent F | Responses |     |            | Means      |  |
| Almost Always        |              |            | (5)       | 10             | 90.91%     |        |           |           |     | 4.82       | 4.63       |  |
| Often                |              |            | (4)       | 0              | 0%         |        |           |           |     |            |            |  |
| Sometimes            |              |            | (3)       | 1              | 9.09%      |        |           |           |     |            |            |  |
| Rarely               |              |            | (2)       | 0              | 0%         |        |           |           |     |            |            |  |
| Almost Never         |              |            | (1)       | 0              | 0%         |        |           |           |     |            |            |  |
|                      |              |            | •         |                |            | 0      | 25 50     | 75        | 100 | Instructor | Department |  |
| Return Rate          | Mean         | STD        | Median    | Depart         | ment       | Mean   | STD       | Median    |     |            |            |  |
| 11/17 (64.71%)       | 4.82         | 0.60       | 5.00      | 60             | 8          | 4.63   | 0.77      | 5.00      |     |            |            |  |

| 4 - Please Answer Ea | ch of the Fo | llowing   | ·         |               |                   |       | ·         |          |            | ·          |       |  |
|----------------------|--------------|-----------|-----------|---------------|-------------------|-------|-----------|----------|------------|------------|-------|--|
| Class assignments a  | nd/or paper  | s were ch | allenging | and relevant. |                   |       |           |          |            |            |       |  |
| Response Option      |              |           | Weight    | Frequency     | Percent           |       | Percent R | esponses |            |            | Means |  |
| Almost Always        |              |           | (5)       | 8             | 72.73%            |       |           |          |            | 4.64       | 4.63  |  |
| Often                |              |           | (4)       | 2             | 18.18%            |       |           |          |            |            |       |  |
| Sometimes            |              |           | (3)       | 1             | 9.09%             |       |           |          |            |            |       |  |
| Rarely               |              |           | (2)       | 0             | 0%                | 7     |           |          |            |            |       |  |
| Almost Never         |              |           | (1)       | 0             | 0%                | 7     |           |          |            |            |       |  |
|                      | (1) 0 0      |           |           |               | 0                 | 25 50 | 75        | 100      | Instructor | Department |       |  |
| Return Rate          | Mean         | STD       | Median    | Depart        | ment              | Mean  | STD       | Median   |            |            |       |  |
| 11/17 (64.71%)       | 4.64         | 0.67      | 5.00      | 60            | Department<br>608 |       | 0.74      | 5.00     |            |            |       |  |

Course: MUSICIANSHIPII0011172: MUTH1130-001-1172-MUTH1130 Sect 001 1172



| 4 - Please Answer Ea  | ch of the Fo | llowing    |         |           |         |      |           |          |     |            |            |  |
|-----------------------|--------------|------------|---------|-----------|---------|------|-----------|----------|-----|------------|------------|--|
| Tests reflected the m | aterial cove | red in the | course. |           |         |      |           |          |     |            |            |  |
| Response Option       |              |            | Weight  | Frequency | Percent |      | Percent R | esponses |     |            | Means      |  |
| Almost Always         |              |            | (5)     | 9         | 81.82%  |      |           |          |     | 4.73       | 4.72       |  |
| Often                 |              |            | (4)     | 1         | 9.09%   |      |           |          |     |            |            |  |
| Sometimes             |              |            | (3)     | 1         | 9.09%   |      |           |          |     |            |            |  |
| Rarely                |              |            | (2)     | 0         | 0%      |      |           |          |     |            |            |  |
| Almost Never          |              |            | (1)     | 0         | 0%      | 7    |           |          |     |            |            |  |
|                       |              |            |         |           |         | 0    | 25 50     | 75       | 100 | Instructor | Department |  |
| Return Rate           | Mean         | STD        | Median  |           |         | Mean | STD       | Median   |     |            |            |  |
| 11/17 (64.71%)        | 4.73         | 0.65       | 5.00    | 600       | 6       | 4.72 | 0.65      | 5.00     |     |            |            |  |

| 4 - Please Answer Ea | ch of the Fo  | llowing    |        |           |         |      |           |          |     |            |            |  |
|----------------------|---------------|------------|--------|-----------|---------|------|-----------|----------|-----|------------|------------|--|
| The grading policy w | as fair and o | learly def | ined.  |           |         |      |           |          |     |            |            |  |
| Response Option      |               |            | Weight | Frequency | Percent |      | Percent R | esponses |     |            | Means      |  |
| Almost Always        |               |            | (5)    | 10        | 90.91%  |      |           |          |     | 4.91       | 4.65       |  |
| Often                |               |            | (4)    | 1         | 9.09%   |      |           |          |     |            |            |  |
| Sometimes            |               |            | (3)    | 0         | 0%      |      |           |          |     |            |            |  |
| Rarely               |               |            | (2)    | 0         | 0%      |      |           |          |     |            |            |  |
| Almost Never         |               |            | (1)    | 0         | 0%      |      |           |          |     |            |            |  |
|                      |               |            |        |           |         | 0    | 25 50     | 75       | 100 | Instructor | Department |  |
| Return Rate          | Mean          | STD        | Median | Depart    | ment    | Mean | STD       | Median   |     |            |            |  |
| 11/17 (64.71%)       | 4.91          | 0.30       | 5.00   | 60        | 6       | 4.65 | 0.73      | 5.00     |     |            |            |  |

| 4 - Please Answer Eac  | ch of the Fo | llowing   |            |               |             |       |           |          |     |            |            |  |
|------------------------|--------------|-----------|------------|---------------|-------------|-------|-----------|----------|-----|------------|------------|--|
| Classroom facilities a | nd resourc   | es were a | dequate fo | r the teachin | g of the co | urse. |           |          |     |            |            |  |
| Response Option        |              |           | Weight     | Frequency     | Percent     |       | Percent R | esponses |     |            | Means      |  |
| Almost Always          |              |           | (5)        | 10            | 90.91%      |       |           |          |     | 4.91       | 4.73       |  |
| Often                  |              |           | (4)        | 1             | 9.09%       |       |           |          |     |            |            |  |
| Sometimes              |              |           | (3)        | 0             | 0%          |       |           |          |     |            |            |  |
| Rarely                 |              |           | (2)        | 0             | 0%          |       |           |          |     |            |            |  |
| Almost Never           |              |           | (1)        | 0             | 0%          |       |           |          |     |            |            |  |
|                        |              |           |            |               |             | 0     | 25 50     | 75       | 100 | Instructor | Department |  |
| Return Rate            | Mean         | STD       | Median     | Depart        | ment        | Mean  | STD       | Median   |     |            |            |  |
| 11/17 (64.71%)         | 4.91         | 0.30      | 5.00       | 60            | 8           | 4.73  | 0.65      | 5.00     |     |            |            |  |

Course: MUSICIANSHIPII0011172: MUTH1130-001-1172-MUTH1130 Sect 001 1172

**Instructor:** Michael Lively \*

- Dr. Lively is wonderful at teaching the material in a way that makes it easy to understand and learn.
- Dr. Lively made musicianship seem simple in comparison to how I had been taught it in high school. I felt like I could succeed in his course
- Dr. Lively is a great professor who has an extensive knowledge of theory and of random topics as well. He always mentions random facts, which helps keep the class light and entertaining, rather than dreadful because of the challenging problems of the class. I would not change anything about this class.
- I don't believe in efficiency either.
- Dr. Lively is a great instructor, I love being in his class literally always. He's always interested in what he teaches.

**Course:** MUSICTHEORYII0011172: MUTH1230-001-1172-MUTH1230 Sect 001 1172

**Instructor:** Nathan Courtright, Michael Lively \*

| 1 - Please Answer Ea | ch of the Fo | llowing   |            |              |                   |          |           |          |     |            |            |  |
|----------------------|--------------|-----------|------------|--------------|-------------------|----------|-----------|----------|-----|------------|------------|--|
| How would you rate t | he instructo | r's openr | ess to div | erse viewpoi | nts and bad       | kgrounds | ?         |          |     |            |            |  |
| Response Option      |              |           | Weight     | Frequency    | Percent           |          | Percent R | esponses |     |            | Means      |  |
| Well Above Average   |              |           | (5)        | 7            | 70%               |          |           |          |     | 4.70       | 4.58       |  |
| Above Average        |              |           | (4)        | 3            | 30%               |          |           |          |     |            |            |  |
| Average              |              |           | (3)        | 0            | 0%                |          |           |          |     |            |            |  |
| Below Average        |              |           | (2)        | 0            | 0%                |          |           |          |     |            |            |  |
| Well Below Average   |              |           | (1)        | 0            | 0%                |          |           |          |     |            |            |  |
|                      |              |           |            |              |                   | 0        | 25 50     | 75       | 100 | Instructor | Department |  |
| Return Rate          | Mean         | STD       | Median     | Depart       | ment              | Mean     | STD       | Median   |     | _          |            |  |
| 10/17 (58.82%)       | 4.70         | 0.48      | 5.00       | 61:          | Department<br>612 |          | 0.78      | 5.00     |     |            |            |  |

| 1 - Please Answer Ea | ch of the Fo | llowing   |            |                   |             |           |           |          |     |            |            |  |
|----------------------|--------------|-----------|------------|-------------------|-------------|-----------|-----------|----------|-----|------------|------------|--|
| How would you rate t | he instructo | r's openn | ess to div | erse viewpoi      | nts and bad | kgrounds' | ?         |          |     |            |            |  |
| Response Option      |              |           | Weight     | Frequency         | Percent     | I         | Percent R | esponses |     |            | Means      |  |
| Well Above Average   |              |           | (5)        | 7                 | 70%         |           |           |          |     | 4.70       | 4.59       |  |
| Above Average        |              |           | (4)        | 3                 | 30%         |           |           |          |     |            |            |  |
| Average              |              |           | (3)        | 0                 | 0%          | 7         |           |          |     |            |            |  |
| Below Average        |              |           | (2)        | 0                 | 0%          | 7         |           |          |     |            |            |  |
| Well Below Average   |              |           | (1)        | 0                 | 0%          | 7         |           |          |     |            |            |  |
|                      |              |           |            |                   |             | 0 2       | 25 50     | 75       | 100 | Instructor | Department |  |
| Return Rate          | Mean         | STD       | Median     | Depart            | ment        | Mean      | STD       | Median   |     |            |            |  |
| 10/17 (58.82%)       | 4.70         | 0.48      | 5.00       | Department<br>604 |             | 4.59      | 0.76      | 5.00     |     |            |            |  |

| 2 - Please Answer Ea  | ch of the Fo | llowing  |           |           |         |      |           |           |     |            |            |  |
|-----------------------|--------------|----------|-----------|-----------|---------|------|-----------|-----------|-----|------------|------------|--|
| The course objectives | s were clear | ly commu | ınicated. |           |         |      |           |           |     |            |            |  |
| Response Option       |              |          | Weight    | Frequency | Percent |      | Percent F | Responses |     |            | Means      |  |
| Strongly Agree        |              |          | (5)       | 9         | 90%     |      |           |           |     | 4.80       | 4.54       |  |
| Agree                 |              |          | (4)       | 0         | 0%      |      |           |           |     |            |            |  |
| Feel Neutral          |              |          | (3)       | 1         | 10%     |      |           |           |     |            |            |  |
| Disagree              |              |          | (2)       | 0         | 0%      |      |           |           |     |            |            |  |
| Strongly Disagree     |              |          | (1)       | 0         | 0%      |      |           |           |     |            |            |  |
|                       |              |          | •         |           |         | 0    | 25 50     | 75        | 100 | Instructor | Department |  |
| Return Rate           | Mean         | STD      | Median    | Depart    | ment    | Mean | STD       | Median    |     |            |            |  |
| 10/17 (58.82%)        | 4.80         | 0.63     | 5.00      | 61        | 1       | 4.54 | 0.80      | 5.00      |     | •          |            |  |

| 2 - Please Answer Eac   | ch of the Fo | llowing  |            |               |            |            |            |          |     |            |            |  |
|-------------------------|--------------|----------|------------|---------------|------------|------------|------------|----------|-----|------------|------------|--|
| The learning activities | and asses    | sment me | thods refl | ected the sta | ted course | objectives | <b>S</b> . |          |     |            |            |  |
| Response Option         |              |          | Weight     | Frequency     | Percent    |            | Percent R  | esponses |     |            | Means      |  |
| Strongly Agree          |              |          | (5)        | 9             | 90%        |            |            |          |     | 4.80       | 4.58       |  |
| Agree                   |              |          | (4)        | 0             | 0%         |            |            |          |     |            |            |  |
| Feel Neutral            |              |          | (3)        | 1             | 10%        |            |            |          |     |            |            |  |
| Disagree                |              |          | (2)        | 0             | 0%         |            |            |          |     |            |            |  |
| Strongly Disagree       |              |          | (1)        | 0             | 0%         |            |            |          |     |            |            |  |
|                         |              |          |            |               |            | 0          | 25 50      | 75       | 100 | Instructor | Department |  |
| Return Rate             | Mean         | STD      | Median     | Depart        | ment       | Mean       | STD        | Median   |     | _          |            |  |
| 10/17 (58.82%)          | 4.80         | 0.63     | 5.00       | 61            | 1          | 4.58       | 0.72       | 5.00     |     |            |            |  |

Course: MUSICTHEORYII0011172: MUTH1230-001-1172-MUTH1230 Sect 001 1172

Instructor: Nathan Courtright, Michael Lively \*

### 2 - Please Answer Each of the Following I gave my maximum effort in this course this semester. **Response Option** Weight Frequency Percent **Percent Responses** Means Strongly Agree (5) 9 90% 4.42 0 (4) 0% Agree Feel Neutral (3) 0 0% 0 0% Disagree (2) Strongly Disagree (1) 1 10% 100 Instructor Department STD Mean Return Rate Mean Median Department STD Median 10/17 (58.82%) 4.60 1.26 5.00 608 0.86 5.00 4.42

### 3 - Briefly describe:the most significant idea(s) /skill(s) that you learned through this course this semester, andhow this course affected your artistic/intellectual growth, values, or perceptions, etc.

- I didn't really learn anything in music theory this semester that I didn't already know.
- The most significant skill I learned was figuring out secondary dominant chords. This course affected my intellectual and artistic growth tremendously. I am definitely a more well rounded musician now.
- A. better singing skills and listening skills b. it helps being able to hear stuff when you are playing an instrument
- I learned a lot about four-part writing and made me naturally analyze music I was hearing, listening for candences.

### 4 - Please Answer Each of the Following The professor was well prepared for class meetings. **Response Option** Weight Frequency Percent **Percent Responses** Means Almost Always (5) 88.89% Often 0 0% (4) Sometimes (3) 1 11.11% 0% (2) 0 Rarely Almost Never (1) 0 0% 75 100 Instructor Department Return Rate Mean STD Median Mean STD Department Median 9/17 (52.94%) 4.78 0.67 5.00 609 4.76 0.58 5.00

| 4 - Please Answer Ea | ch of the Fo | llowing    |           |           |         |      |           |           |     |            |            |  |
|----------------------|--------------|------------|-----------|-----------|---------|------|-----------|-----------|-----|------------|------------|--|
| The professor was av | ailable and  | willing to | help stud | ents.     |         |      |           |           |     |            |            |  |
| Response Option      |              |            | Weight    | Frequency | Percent |      | Percent R | lesponses |     |            | Means      |  |
| Almost Always        |              |            | (5)       | 8         | 88.89%  |      |           |           |     | 4.78       | 4.73       |  |
| Often                |              |            | (4)       | 0         | 0%      | 7    |           |           |     |            |            |  |
| Sometimes            |              |            | (3)       | 1         | 11.11%  |      |           |           |     |            |            |  |
| Rarely               |              |            | (2)       | 0         | 0%      |      |           |           |     |            |            |  |
| Almost Never         |              |            | (1)       | 0         | 0%      |      |           |           |     |            |            |  |
|                      |              |            | •         |           |         | 0    | 25 50     | 75        | 100 | Instructor | Department |  |
| Return Rate          | Mean         | STD        | Median    | Depart    | ment    | Mean | STD       | Median    |     |            |            |  |
| 9/17 (52.94%)        | 4.78         | 0.67       | 5.00      | 60        | 6       | 4.73 | 0.64      | 5.00      |     |            |            |  |

**Course:** MUSICTHEORYII0011172: MUTH1230-001-1172-MUTH1230 Sect 001 1172

**Instructor:** Nathan Courtright, Michael Lively \*

| The professor preser | ited the mat | erial cleai | rly.   |           |         |      |           |          |     |            |            |   |
|----------------------|--------------|-------------|--------|-----------|---------|------|-----------|----------|-----|------------|------------|---|
| Response Option      |              |             | Weight | Frequency | Percent |      | Percent R | esponses |     |            | Means      |   |
| Almost Always        |              |             | (5)    | 8         | 88.89%  |      |           |          |     | 4.78       | 4.64       | · |
| Often                |              |             | (4)    | 0         | 0%      |      |           |          |     |            |            |   |
| Sometimes            |              |             | (3)    | 1         | 11.11%  |      |           |          |     |            |            |   |
| Rarely               |              |             | (2)    | 0         | 0%      |      |           |          |     |            |            |   |
| Almost Never         |              |             | (1)    | 0         | 0%      |      |           |          |     |            |            |   |
|                      |              |             |        |           |         | 0    | 25 50     | 75       | 100 | Instructor | Department |   |
| Return Rate          | Mean         | STD         | Median | Depart    | ment    | Mean | STD       | Median   |     | _          |            |   |
| 9/17 (52.94%)        | 4.78         | 0.67        | 5.00   | 610       | )       | 4.64 | 0.77      | 5.00     |     |            |            |   |

| 4 - Please Answer Ea | ch of the Fo | llowing |        | ·                 |         | ·    | ·         | ·         | <u> </u> |            |            |  |
|----------------------|--------------|---------|--------|-------------------|---------|------|-----------|-----------|----------|------------|------------|--|
| The professor used t | me effective | ely.    |        |                   |         |      |           |           |          |            |            |  |
| Response Option      |              |         | Weight | Frequency         | Percent |      | Percent F | Responses |          |            | Means      |  |
| Almost Always        |              |         | (5)    | 7                 | 77.78%  |      |           |           |          | 4.67       | 4.56       |  |
| Often                |              |         | (4)    | 1                 | 11.11%  |      |           |           |          |            |            |  |
| Sometimes            |              |         | (3)    | 1                 | 11.11%  |      |           |           |          |            |            |  |
| Rarely               |              |         | (2)    | 0                 | 0%      | 7    |           |           |          |            |            |  |
| Almost Never         |              |         | (1)    | 0                 | 0%      | 7    |           |           |          |            |            |  |
|                      |              |         |        |                   |         | 0    | 25 5      | 75        | 100      | Instructor | Department |  |
| Return Rate          | Mean         | STD     | Median | Depart            | ment    | Mean | STD       | Median    |          |            |            |  |
| 9/17 (52.94%)        | 4.67         | 0.71    | 5.00   | Department<br>609 |         | 4.56 | 0.79      | 5.00      |          |            |            |  |

| 4 - Please Answer Eac | ch of the Fo | llowing    |           |                |           |        |           |          |     |            |            |  |
|-----------------------|--------------|------------|-----------|----------------|-----------|--------|-----------|----------|-----|------------|------------|--|
| The purpose, content  | , and organ  | ization of | the cours | e were clearly | , communi | cated. |           |          |     |            |            |  |
| Response Option       |              |            | Weight    | Frequency      | Percent   |        | Percent R | esponses |     |            | Means      |  |
| Almost Always         |              |            | (5)       | 8              | 88.89%    |        |           |          |     | 4.78       | 4.63       |  |
| Often                 |              |            | (4)       | 0              | 0%        |        |           |          |     |            |            |  |
| Sometimes             |              |            | (3)       | 1              | 11.11%    |        |           |          |     |            |            |  |
| Rarely                |              |            | (2)       | 0              | 0%        |        |           |          |     |            |            |  |
| Almost Never          |              |            | (1)       | 0              | 0%        |        |           |          |     |            |            |  |
|                       |              |            |           |                |           | 0      | 25 50     | 75       | 100 | Instructor | Department |  |
| Return Rate           | Mean         | STD        | Median    | Depart         | ment      | Mean   | STD       | Median   |     |            |            |  |
| 9/17 (52.94%)         | 4.78         | 0.67       | 5.00      | 60             | 8         | 4.63   | 0.77      | 5.00     |     |            |            |  |

| 4 - Please Answer Eac | ch of the Fo | llowing   |           |               |         |      |           |          |     |            |            |  |
|-----------------------|--------------|-----------|-----------|---------------|---------|------|-----------|----------|-----|------------|------------|--|
| Class assignments ar  | nd/or papers | s were ch | allenging | and relevant. |         |      |           |          |     |            |            |  |
| Response Option       |              |           | Weight    | Frequency     | Percent |      | Percent R | esponses |     |            | Means      |  |
| Almost Always         |              |           | (5)       | 7             | 77.78%  |      |           |          |     | 4.67       | 4.63       |  |
| Often                 |              |           | (4)       | 1             | 11.11%  |      |           |          |     |            |            |  |
| Sometimes             |              |           | (3)       | 1             | 11.11%  |      |           |          |     |            |            |  |
| Rarely                |              |           | (2)       | 0             | 0%      |      |           |          |     |            |            |  |
| Almost Never          |              |           | (1)       | 0             | 0%      |      |           |          |     |            |            |  |
|                       |              |           | •         |               |         | 0    | 25 50     | 75       | 100 | Instructor | Department |  |
| Return Rate           | Mean         | STD       | Median    | Depart        | ment    | Mean | STD       | Median   |     |            |            |  |
| 9/17 (52.94%)         | 4.67         | 0.71      | 5.00      | 60            | 3       | 4.63 | 0.74      | 5.00     |     |            |            |  |

**Course:** MUSICTHEORYII0011172: MUTH1230-001-1172-MUTH1230 Sect 001 1172

**Instructor:** Nathan Courtright, Michael Lively \*

| 0                    |             |           |        |           |         |      |           |          |     |            |            |  |
|----------------------|-------------|-----------|--------|-----------|---------|------|-----------|----------|-----|------------|------------|--|
| Course materials and | or textbool | ks were u | setui. |           |         |      |           |          |     |            |            |  |
| Response Option      |             |           | Weight | Frequency | Percent |      | Percent R | esponses |     |            | Means      |  |
| Almost Always        |             |           | (5)    | 7         | 77.78%  |      |           |          |     | 4.67       | 4.58       |  |
| Often                |             |           | (4)    | 1         | 11.11%  |      |           |          |     |            |            |  |
| Sometimes            |             |           | (3)    | 1         | 11.11%  |      |           |          |     |            |            |  |
| Rarely               |             |           | (2)    | 0         | 0%      |      |           |          |     |            |            |  |
| Almost Never         |             |           | (1)    | 0         | 0%      |      |           |          |     |            |            |  |
|                      |             |           |        |           |         | 0    | 25 50     | 75       | 100 | Instructor | Department |  |
| Return Rate          | Mean        | STD       | Median | Depart    | ment    | Mean | STD       | Median   | _   |            |            |  |
| 9/17 (52.94%)        | 4.67        | 0.71      | 5.00   | 60        | 7       | 4.58 | 0.81      | 5.00     |     |            |            |  |

| 4 - Please Answer Ea  | ch of the Fo | llowing    |         | ·                 |         |      |           |          |     |            |            |  |
|-----------------------|--------------|------------|---------|-------------------|---------|------|-----------|----------|-----|------------|------------|--|
| Tests reflected the m | aterial cove | red in the | course. |                   |         |      |           |          |     |            |            |  |
| Response Option       |              |            | Weight  | Frequency         | Percent |      | Percent R | esponses |     |            | Means      |  |
| Almost Always         |              |            | (5)     | 7                 | 77.78%  |      |           |          |     | 4.78       | 4.72       |  |
| Often                 |              |            | (4)     | 2                 | 22.22%  |      | l         |          |     |            |            |  |
| Sometimes             |              |            | (3)     | 0                 | 0%      |      |           |          |     |            |            |  |
| Rarely                |              |            | (2)     | 0                 | 0%      |      |           |          |     |            |            |  |
| Almost Never          |              |            | (1)     | 0                 | 0%      |      |           |          |     |            |            |  |
|                       |              |            |         |                   |         | 0 :  | 25 50     | 75       | 100 | Instructor | Department |  |
| Return Rate           | Mean         | STD        | Median  | Depart            | ment    | Mean | STD       | Median   |     |            |            |  |
| 9/17 (52.94%)         | 4.78         | 0.44       | 5.00    | Department<br>606 |         | 4.72 | 0.65      | 5.00     |     |            |            |  |

| 4 - Please Answer Ea | ch of the Fo  | llowing    |        |           |         |      |           |           |     |            |            |  |
|----------------------|---------------|------------|--------|-----------|---------|------|-----------|-----------|-----|------------|------------|--|
| The grading policy w | as fair and o | learly def | ined.  |           |         |      |           |           |     |            |            |  |
| Response Option      |               |            | Weight | Frequency | Percent |      | Percent F | Responses |     |            | Means      |  |
| Almost Always        |               |            | (5)    | 8         | 88.89%  |      |           |           |     | 4.89       | 4.65       |  |
| Often                |               |            | (4)    | 1         | 11.11%  |      |           |           |     |            |            |  |
| Sometimes            |               |            | (3)    | 0         | 0%      |      |           |           |     |            |            |  |
| Rarely               |               |            | (2)    | 0         | 0%      |      |           |           |     |            |            |  |
| Almost Never         |               |            | (1)    | 0         | 0%      |      |           |           |     |            |            |  |
|                      |               |            |        |           |         | 0    | 25 5      | 0 75      | 100 | Instructor | Department |  |
| Return Rate          | Mean          | STD        | Median | Depart    | ment    | Mean | STD       | Median    |     |            |            |  |
| 9/17 (52.94%)        | 4.89          | 0.33       | 5.00   | 600       | 3       | 4.65 | 0.73      | 5.00      |     |            |            |  |

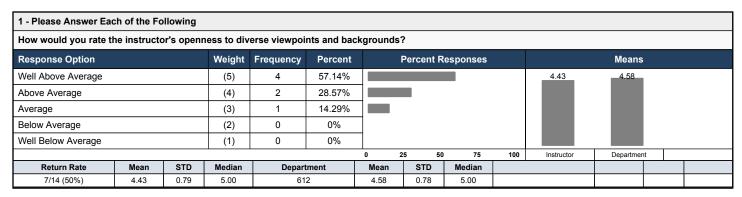
| 4 - Please Answer Ea   | ch of the Fo | llowing   |            |                  |             |       |           |           |     |            |            |  |
|------------------------|--------------|-----------|------------|------------------|-------------|-------|-----------|-----------|-----|------------|------------|--|
| Classroom facilities a | ınd resourc  | es were a | dequate fo | r the teachin    | g of the co | urse. |           |           |     |            |            |  |
| Response Option        |              |           | Weight     | Frequency        | Percent     |       | Percent F | Responses |     |            | Means      |  |
| Almost Always          |              |           | (5)        | 8                | 88.89%      |       |           |           |     | 4.89       | 4.73       |  |
| Often                  |              |           | (4)        | 1                | 11.11%      |       |           |           |     |            |            |  |
| Sometimes              |              |           | (3)        | 0                | 0%          |       |           |           |     |            |            |  |
| Rarely                 |              |           | (2)        | 0                | 0%          |       |           |           |     |            |            |  |
| Almost Never           |              |           | (1)        | 0                | 0%          |       |           |           |     |            |            |  |
|                        | nost Nevel   |           |            |                  |             | 0     | 25 5      | 75        | 100 | Instructor | Department |  |
| Return Rate            | Mean         | STD       | Median     | edian Department |             | Mean  | STD       | Median    |     |            |            |  |
| 9/17 (52.94%)          | 4.89         | 0.33      | 5.00       | 60               | 3           | 4.73  | 0.65      | 5.00      |     |            |            |  |

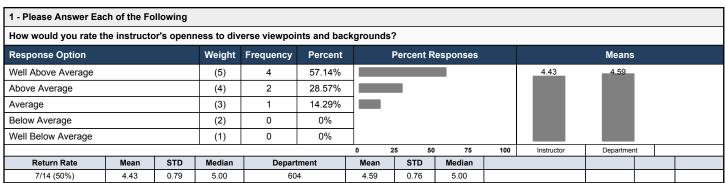
Course: MUSICTHEORYII0011172: MUTH1230-001-1172-MUTH1230 Sect 001 1172

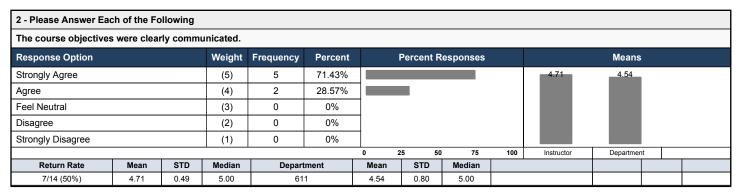
Instructor: Nathan Courtright, Michael Lively \*

- Dr. Lively presented the material in a clear and easily understandable way
- $\bullet \ I \ felt \ that \ Dr. \ Lively \ was \ a \ great \ professor \ who \ taught \ the \ material \ clearly, \ although \ he \ often \ got \ off \ topic \ on \ random \ tangents$
- $\bullet \ \text{Dr. Lively is a great professor and is very knowledgeable about music theory. This course is perfect as is.}$
- instructor is very understanding of non vocalists
- Dr. Lively is a great! Very good instructor of music Theory and made the info very understandable.

Course: MUSICIANSHIPIV0021172: MUTH2130-002-1172-MUTH2130 Sect 002 1172







| 2 - Please Answer Eac   | ch of the Fo | llowing  |            |               |            |            |           |          |     |            |            |  |
|-------------------------|--------------|----------|------------|---------------|------------|------------|-----------|----------|-----|------------|------------|--|
| The learning activities | and asses    | sment me | thods refl | ected the sta | ted course | objectives |           |          |     |            |            |  |
| Response Option         |              |          | Weight     | Frequency     | Percent    |            | Percent R | esponses |     |            | Means      |  |
| Strongly Agree          |              |          | (5)        | 5             | 71.43%     |            |           |          |     | 4.71       | 4.58       |  |
| Agree                   |              |          | (4)        | 2             | 28.57%     |            |           |          |     |            |            |  |
| Feel Neutral            |              |          | (3)        | 0             | 0%         |            |           |          |     |            |            |  |
| Disagree                |              |          | (2)        | 0             | 0%         | 7          |           |          |     |            |            |  |
| Strongly Disagree       |              |          | (1)        | 0             | 0%         | 7          |           |          |     |            |            |  |
|                         |              |          |            |               |            | 0 2        | 25 50     | 75       | 100 | Instructor | Department |  |
| Return Rate             |              |          |            |               |            |            |           | Median   |     |            |            |  |
| 7/14 (50%)              | 4.71         | 0.49     | 5.00       | 61            | 1          | 4.58       | 0.72      | 5.00     |     |            |            |  |

Course: MUSICIANSHIPIV0021172: MUTH2130-002-1172-MUTH2130 Sect 002 1172

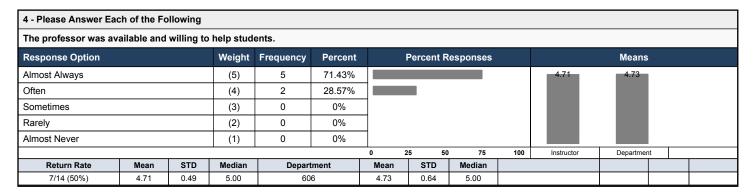
**Instructor:** Michael Lively \*

### 2 - Please Answer Each of the Following I gave my maximum effort in this course this semester. **Response Option** Weight Frequency Percent **Percent Responses** Means Strongly Agree (5) 5 71.43% 4.42 2 28.57% Agree (4) Feel Neutral (3) 0 0% 0 0% Disagree (2) Strongly Disagree (1) 0 0% Instructor 100 Department Return Rate STD Median Department Median Mean Mean STD 7/14 (50%) 4.71 0.49 5.00 608 0.86 5.00 4.42

### 3 - Briefly describe:the most significant idea(s) /skill(s) that you learned through this course this semester, andhow this course affected your artistic/intellectual growth, values, or perceptions, etc.

- Musicianship has always been very challenging for me. This course strengthened my Solfege and sight reading skills, it also helped my piano skills and transposition skills. I never thought I'd be able to sight sing a tonal music, but Dr. Lively gave us really great tips for how to achieve our goals. I always disliked atonal music, but I have a new appreciation for it, and for how strong it has made my ear when listening to and learning music.
- The added aural abilities have increased the breadth of music from which I can draw entertainment.
- I learned that atonal musicianship skills are difficult to master, and will probably have very little to do with my path as an musician....
- a. The most significant skill I learned was how to sing atonally because I had never sung such a thing beforehand. b. It affected my growth by allowing me to try new musical techniques.
- I will apply what I learned in this class to my every day musicianship.

### 4 - Please Answer Each of the Following The professor was well prepared for class meetings. Means **Response Option** Weight Frequency Percent **Percent Responses** 71.43% Almost Always (5) 5 Often (4) 2 28.57% 0 Sometimes (3) 0% Rarely (2) 0 0% Almost Never (1) 0 0% 25 50 75 100 Instructor Department STD Return Rate Mean Median Department STD Median 7/14 (50%) 0.49 5.00 609 0.58 5.00



**Course:** MUSICIANSHIPIV0021172: MUTH2130-002-1172-MUTH2130 Sect 002 1172

| 4 - Please Answer Eac | ch of the Fo | llowing     |        |           |         |      |           |          |     |            |            |  |
|-----------------------|--------------|-------------|--------|-----------|---------|------|-----------|----------|-----|------------|------------|--|
| The professor presen  | ted the mat  | erial clear | ly.    |           |         |      |           |          |     |            |            |  |
| Response Option       |              |             | Weight | Frequency | Percent |      | Percent R | esponses |     |            | Means      |  |
| Almost Always         |              |             | (5)    | 5         | 71.43%  |      |           |          |     | 4.71       | 4.64       |  |
| Often                 |              |             | (4)    | 2         | 28.57%  |      |           |          |     |            |            |  |
| Sometimes             |              |             | (3)    | 0         | 0%      |      |           |          |     |            |            |  |
| Rarely                |              |             | (2)    | 0         | 0%      |      |           |          |     |            |            |  |
| Almost Never          |              |             | (1)    | 0         | 0%      |      |           |          |     |            |            |  |
|                       |              |             |        |           |         | 0    | 25 50     | 75       | 100 | Instructor | Department |  |
| Return Rate           | Mean         | STD         | Median | Depart    | ment    | Mean | STD       | Median   |     |            |            |  |
| 7/14 (50%)            | 4.71         | 0.49        | 5.00   | 61        | 0       | 4.64 | 0.77      | 5.00     |     |            |            |  |

| 4 - Please Answer Ea  | ch of the Fo                       | llowing |        |           |         |      |           |          |     |            |            |  |
|-----------------------|------------------------------------|---------|--------|-----------|---------|------|-----------|----------|-----|------------|------------|--|
| The professor used ti | me effective                       | ely.    |        |           |         |      |           |          |     |            |            |  |
| Response Option       |                                    |         | Weight | Frequency | Percent | I    | Percent R | esponses |     |            | Means      |  |
| Almost Always         |                                    |         | (5)    | 5         | 71.43%  |      |           |          |     | 4.71       | 4.56       |  |
| Often                 |                                    |         | (4)    | 2         | 28.57%  |      |           |          |     |            |            |  |
| Sometimes             |                                    |         | (3)    | 0         | 0%      |      |           |          |     |            |            |  |
| Rarely                |                                    |         | (2)    | 0         | 0%      |      |           |          |     |            |            |  |
| Almost Never          |                                    |         | (1)    | 0         | 0%      |      |           |          |     |            |            |  |
|                       |                                    |         |        |           |         | 0 2  | 25 50     | 75       | 100 | Instructor | Department |  |
| Return Rate           | eturn Rate Mean STD Median Departm |         |        | ment      | Mean    | STD  | Median    |          |     |            |            |  |
| 7/14 (50%)            | 4.71                               | 0.49    | 5.00   | 609       | 9       | 4.56 | 0.79      | 5.00     |     |            |            |  |

| 4 - Please Answer Ea | ch of the Fo | llowing    |                              |                |           |        |           |          |     |            |            |  |
|----------------------|--------------|------------|------------------------------|----------------|-----------|--------|-----------|----------|-----|------------|------------|--|
| The purpose, conten  | t, and organ | ization of | the cours                    | e were clearly | / communi | cated. |           |          |     |            |            |  |
| Response Option      |              |            | Weight                       | Frequency      | Percent   |        | Percent R | esponses |     |            | Means      |  |
| Almost Always        |              |            | (5) 5 71.43%<br>(4) 2 28.57% |                |           |        |           |          |     | 4.71       | 4.63       |  |
| Often                |              |            | (4)                          | 2              | 28.57%    |        |           |          |     |            |            |  |
| Sometimes            |              |            | (3)                          | 0              | 0%        |        |           |          |     |            |            |  |
| Rarely               |              |            | (2)                          | 0              | 0%        |        |           |          |     |            |            |  |
| Almost Never         |              |            | (1)                          | 0              | 0%        |        |           |          |     |            |            |  |
|                      |              |            | <u>'</u>                     |                |           | 0      | 25 50     | 75       | 100 | Instructor | Department |  |
| Return Rate          | Mean         | STD        | Median                       | Depart         | ment      | Mean   | STD       | Median   |     |            |            |  |
| 7/14 (50%)           | 4.71         | 0.49       | 5.00                         | 60             | 3         | 4.63   | 0.77      | 5.00     |     |            |            |  |

| 4 - Please Answer Ea | ch of the Fo | llowing   |           |               |                   |      |           |          |     |            |            |  |
|----------------------|--------------|-----------|-----------|---------------|-------------------|------|-----------|----------|-----|------------|------------|--|
| Class assignments a  | nd/or paper  | s were ch | allenging | and relevant. |                   |      |           |          |     |            |            |  |
| Response Option      |              |           | Weight    | Frequency     | Percent           |      | Percent R | esponses |     |            | Means      |  |
| Almost Always        |              |           | (5)       | 6             | 85.71%            |      |           |          |     | 4.86       | 4.63       |  |
| Often                |              |           | (4)       | 1             | 14.29%            |      |           |          |     |            |            |  |
| Sometimes            |              |           | (3)       | 0             | 0%                | 7    |           |          |     |            |            |  |
| Rarely               |              |           | (2)       | 0             | 0%                | 7    |           |          |     |            |            |  |
| Almost Never         |              |           | (1)       | 0             | 0%                | 7    |           |          |     |            |            |  |
|                      | iost rever   |           |           |               |                   | 0    | 25 50     | 75       | 100 | Instructor | Department |  |
| Return Rate          | Mean         | STD       | Median    | Depart        | ment              | Mean | STD       | Median   |     |            |            |  |
| 7/14 (50%)           | 4.86         | 0.38      | 5.00      | 608           | Department<br>608 |      | 0.74      | 5.00     |     |            |            |  |

**Course:** MUSICIANSHIPIV0021172: MUTH2130-002-1172-MUTH2130 Sect 002 1172

| 4 - Please Answer Eac | ch of the Fo | llowing   |        |                   |         |      |           |          |     |            |            |  |
|-----------------------|--------------|-----------|--------|-------------------|---------|------|-----------|----------|-----|------------|------------|--|
| Course materials and  | or textbool  | s were us | seful. |                   |         |      |           |          |     |            |            |  |
| Response Option       |              |           | Weight | Frequency         | Percent |      | Percent R | esponses |     |            | Means      |  |
| Almost Always         |              |           | (5)    | 5                 | 71.43%  |      |           |          |     | 4.71       | 4.58       |  |
| Often                 |              |           | (4)    | 2                 | 28.57%  |      |           |          |     |            |            |  |
| Sometimes             |              |           | (3)    | 0                 | 0%      | 7    |           |          |     |            |            |  |
| Rarely                |              |           | (2)    | 0                 | 0%      | 7    |           |          |     |            |            |  |
| Almost Never          |              |           | (1)    | 0                 | 0%      | 7    |           |          |     |            |            |  |
|                       |              |           |        |                   |         | 0 2  | 25 50     | 75       | 100 | Instructor | Department |  |
| Return Rate           | Mean         | STD       | Median | Median Department |         | Mean | STD       | Median   | _   | _          |            |  |
| 7/14 (50%)            | 4.71         | 0.49      | 5.00   |                   |         |      | 0.81      | 5.00     |     |            |            |  |

| 4 - Please Answer Ea  | ch of the Fo                       | llowing    |         |           |         |      |           |          |     |            |            |  |
|-----------------------|------------------------------------|------------|---------|-----------|---------|------|-----------|----------|-----|------------|------------|--|
| Tests reflected the m | aterial cove                       | red in the | course. |           |         |      |           |          |     |            |            |  |
| Response Option       |                                    |            | Weight  | Frequency | Percent |      | Percent R | esponses |     |            | Means      |  |
| Almost Always         |                                    |            | (5)     | 5         | 71.43%  |      |           |          |     | 4.71       | 4.72       |  |
| Often                 |                                    |            | (4)     | 2         | 28.57%  |      |           |          |     |            |            |  |
| Sometimes             |                                    |            | (3)     | 0         | 0%      |      |           |          |     |            |            |  |
| Rarely                |                                    |            | (2)     | 0         | 0%      |      |           |          |     |            |            |  |
| Almost Never          |                                    |            | (1)     | 0         | 0%      |      |           |          |     |            |            |  |
|                       | ost Never (                        |            |         |           |         | 0 :  | 25 50     | 75       | 100 | Instructor | Department |  |
| Return Rate           | Return Rate Mean STD Median Depart |            |         |           | ment    | Mean | STD       | Median   |     |            |            |  |
| 7/14 (50%)            | 4.71                               | 0.49       | 5.00    |           |         |      | 0.65      | 5.00     |     |            |            |  |

| 4 - Please Answer Ea | ch of the Fo  | llowing    |        |           |         |      |           |          |     |            |            |   |  |
|----------------------|---------------|------------|--------|-----------|---------|------|-----------|----------|-----|------------|------------|---|--|
| The grading policy w | as fair and o | learly def | ined.  |           |         |      |           |          |     |            |            |   |  |
| Response Option      |               |            | Weight | Frequency | Percent |      | Percent R | esponses |     |            | Means      |   |  |
| Almost Always        |               |            | (5)    | 4         | 66.67%  |      |           |          |     | 4.67       | 4.65       |   |  |
| Often                |               |            | (4)    | 2         | 33.33%  |      |           |          |     |            |            |   |  |
| Sometimes            |               |            | (3)    | 0         | 0%      |      |           |          |     |            |            |   |  |
| Rarely               |               |            | (2)    | 0         | 0%      |      |           |          |     |            |            |   |  |
| Almost Never         |               |            | (1)    | 0         | 0%      |      |           |          |     |            |            |   |  |
|                      |               |            |        |           |         | 0    | 25 50     | 75       | 100 | Instructor | Department |   |  |
| Return Rate          | Mean          | STD        | Median | Depart    | ment    | Mean | STD       | Median   |     |            |            | · |  |
| 6/14 (42.86%)        | 4.67          | 0.52       | 5.00   | 60        | 6       | 4.65 | 0.73      | 5.00     |     |            |            |   |  |

| 4 - Please Answer Eac  | ch of the Fo | llowing   |            |               |             |       |           |          |     |            |            |  |
|------------------------|--------------|-----------|------------|---------------|-------------|-------|-----------|----------|-----|------------|------------|--|
| Classroom facilities a | nd resourc   | es were a | dequate fo | r the teachin | g of the co | urse. |           |          |     |            |            |  |
| Response Option        |              |           | Weight     | Frequency     | Percent     |       | Percent R | esponses |     |            | Means      |  |
| Almost Always          |              |           | (5)        | 4             | 57.14%      |       |           |          |     | 4.57       | 4.73       |  |
| Often                  |              |           | (4)        | 3             | 42.86%      |       |           |          |     |            |            |  |
| Sometimes              |              |           | (3)        | 0             | 0%          |       |           |          |     |            |            |  |
| Rarely                 |              |           | (2)        | 0             | 0%          | 7     |           |          |     |            |            |  |
| Almost Never           |              |           | (1)        | 0             | 0%          | 7     |           |          |     |            |            |  |
|                        |              |           |            |               |             | 0 2   | 25 50     | 75       | 100 | Instructor | Department |  |
| Return Rate            |              |           |            |               |             |       |           | Median   |     |            |            |  |
| 7/14 (50%)             | 4.57         | 0.53      | 5.00       | 608           | 3           | 4.73  | 0.65      | 5.00     |     |            |            |  |

Course: MUSICIANSHIPIV0021172: MUTH2130-002-1172-MUTH2130 Sect 002 1172

**Instructor:** Michael Lively \*

- The Professor was great at communicating with us both in class and out of class. He was always willing to explain something in a different way if we didn't understand, and or class was always engaged in learning. He was fun and made the heavy course content light and fun to learn, even though it was extremely challenging.
- · Going over how to practice for in-class exams helped greatly in determining how to go about studying for each of these weekly exams.
- Professor Lively is a great teacher. Every topic that was required of us to learn, I feel, was accomplished in a timely and efficient manner. He is very professional, and although a little nervous around new people sometimes, has a great teacher personality. I like the way he keeps track of time during class as that makes it feel really thoroughly planned out. Sometimes I wish the 'hunger games' method of testing random students before an exam wasn't a thing, but I get it. It's just very stressful and potentially embarrassing.
- Dr. Lively was a fantastic instructor who truly knew the course and its subject matter.
- The instructor made the course feel easy because he taught things so clearly. If we struggled to understand material, he would find a new way to teach it so that we could all succeed.

**Course:** MUSICTHEORYIV0021172: MUTH2230-002-1172-MUTH2230 Sect 002 1172

| 1 - Please Answer Eac | ch of the Fo    | llowing   |            |                   |             |          |           |          |     |            |            |  |
|-----------------------|-----------------|-----------|------------|-------------------|-------------|----------|-----------|----------|-----|------------|------------|--|
| How would you rate th | ne instructo    | r's openn | ess to div | erse viewpoi      | nts and bad | kgrounds | ?         |          |     |            |            |  |
| Response Option       |                 |           | Weight     | Frequency         | Percent     |          | Percent R | esponses |     |            | Means      |  |
| Well Above Average    |                 |           | (5)        | 5                 | 83.33%      |          |           |          |     | 4.83       | 4.58       |  |
| Above Average         |                 |           | (4)        | 1                 | 16.67%      |          |           |          |     |            |            |  |
| Average               |                 |           | (3)        | 0                 | 0%          |          |           |          |     |            |            |  |
| Below Average         |                 |           | (2)        | 0                 | 0%          | 7        |           |          |     |            |            |  |
| Well Below Average    |                 |           | (1)        | 0                 | 0%          | 7        |           |          |     |            |            |  |
|                       | I Below Average |           |            |                   |             | 0 2      | 25 50     | 75       | 100 | Instructor | Department |  |
| Return Rate           | Mean            | STD       | Median     | Median Department |             | Mean     | STD       | Median   |     |            |            |  |
| 6/13 (46.15%)         | 4.83            | 0.41      | 5.00       | 61:               | 2           | 4.58     | 0.78      | 5.00     |     |            |            |  |

| 1 - Please Answer Eac | ch of the Fo  | llowing   |                   |              |             |          |           |          |     |            |            |  |
|-----------------------|---------------|-----------|-------------------|--------------|-------------|----------|-----------|----------|-----|------------|------------|--|
| How would you rate to | ne instructo  | r's openn | ess to div        | erse viewpoi | nts and bad | kgrounds | ?         |          |     |            |            |  |
| Response Option       |               |           | Weight            | Frequency    | Percent     |          | Percent R | esponses |     |            | Means      |  |
| Well Above Average    |               |           | (5)               | 5            | 83.33%      |          |           |          |     | 4.83       | 4.59       |  |
| Above Average         |               |           | (4)               | 1            | 16.67%      |          |           |          |     |            |            |  |
| Average               |               |           | (3)               | 0            | 0%          |          |           |          |     |            |            |  |
| Below Average         |               |           | (2)               | 0            | 0%          | 7        |           |          |     |            |            |  |
| Well Below Average    |               |           | (1)               | 0            | 0%          | 7        |           |          |     |            |            |  |
|                       | Below Average |           |                   |              |             | 0        | 25 50     | 75       | 100 | Instructor | Department |  |
| Return Rate           | Mean          | STD       | Median Department |              |             | Mean     | STD       | Median   |     |            |            |  |
| 6/13 (46.15%)         | 4.83          | 0.41      | 5.00              | 60-          | 4           | 4.59     | 0.76      | 5.00     |     |            |            |  |

| 2 - Please Answer Eac | ch of the Fo | llowing  |           |           |            |     |            |            |  |       |      |  |  |
|-----------------------|--------------|----------|-----------|-----------|------------|-----|------------|------------|--|-------|------|--|--|
| The course objectives | s were clear | ly commu | ınicated. |           |            |     |            |            |  |       |      |  |  |
| Response Option       |              |          | Weight    | Frequency | Percent    |     | Percent R  | esponses   |  | Means |      |  |  |
| Strongly Agree        |              |          | (5)       | 5         | 83.33%     |     |            |            |  | 4.83  | 4.54 |  |  |
| Agree                 |              |          | (4)       | 1         | 16.67%     |     |            |            |  |       |      |  |  |
| Feel Neutral          |              |          | (3)       | 0         | 0%         |     |            |            |  |       |      |  |  |
| Disagree              |              |          | (2)       | 0         | 0%         |     |            |            |  |       |      |  |  |
| Strongly Disagree     |              |          | (1)       | 0         | 0%         |     |            |            |  |       |      |  |  |
|                       |              |          | 0 :       | 25 50     | 75         | 100 | Instructor | Department |  |       |      |  |  |
| Return Rate           | Mean         | STD      | Median    | Depart    | Department |     | STD        | Median     |  |       |      |  |  |
| 6/13 (46.15%)         | 4.83         | 0.41     | 5.00      | 61        | 611        |     | 0.80       | 5.00       |  | •     |      |  |  |

| 2 - Please Answer Ead   | ch of the Fo | llowing  |            |               |            |            |           |            |            |       |      |  |  |
|-------------------------|--------------|----------|------------|---------------|------------|------------|-----------|------------|------------|-------|------|--|--|
| The learning activities | and asses    | sment me | thods refl | ected the sta | ted course | objectives |           |            |            |       |      |  |  |
| Response Option         |              |          | Weight     | Frequency     | Percent    | 1          | Percent R | lesponses  |            | Means |      |  |  |
| Strongly Agree          |              |          | (5)        | 4             | 66.67%     |            |           |            |            | 4.67  | 4.58 |  |  |
| Agree                   |              |          | (4)        | 2             | 33.33%     |            |           |            |            |       |      |  |  |
| Feel Neutral            |              |          | (3)        | 0             | 0%         | 7          |           |            |            |       |      |  |  |
| Disagree                |              |          | (2)        | 0             | 0%         |            |           |            |            |       |      |  |  |
| Strongly Disagree       |              |          | (1)        | 0             | 0%         | 7          |           |            |            |       |      |  |  |
|                         |              |          |            | 0 2           | 25 50      | 75         | 100       | Instructor | Department |       |      |  |  |
| Return Rate             | Mean         | STD      | Median     | Department    |            | Mean       | STD       | Median     |            | _     |      |  |  |
| 6/13 (46.15%)           | 4.67         | 0.52     | 5.00       | 61            | 1          | 4.58       | 0.72      | 5.00       |            |       |      |  |  |

Course: MUSICTHEORYIV0021172: MUTH2230-002-1172-MUTH2230 Sect 002 1172

**Instructor:** Michael Lively \*

### 2 - Please Answer Each of the Following I gave my maximum effort in this course this semester. **Response Option** Weight Frequency Percent **Percent Responses** Means Strongly Agree (5) 4 66.67% 4.42 2 33.33% Agree (4) Feel Neutral (3) 0 0% 0 0% Disagree (2) Strongly Disagree (1) 0 0% 100 Instructor Department Return Rate Median Mean STD Median Department STD Mean 6/13 (46.15%) 4.67 0.52 5.00 608 0.86 5.00 4.42

### 3 - Briefly describe: the most significant idea(s) /skill(s) that you learned through this course this semester, andhow this course affected your artistic/intellectual growth, values, or perceptions, etc.

- I learned how to analyze music with a lot of non-chord tones, and how to apply new scales. This course was very challenging for me, but I greatly enjoyed it! This class has really helped my artistic growth with partwriting as well as being able to approach my music from a theoretical stand point instead of just thinking there was no rhyme or reason to what was on the page as far as non-chord tones.
- Everything learned was immediately put to use in my own compositions (not a part of any instruction, just a thing I do a lot) immediately upon learning which made each thing applicable and easy to learn.
- a) the most significant skill I learned was how to write tone rows. b) this course affected my growth by showing me skills I had never experienced before.
- I learned how to better analyze music, which I can apply to my everyday playing.

### 4 - Please Answer Each of the Following The professor was well prepared for class meetings. **Response Option** Percent Percent Responses Means Weight Frequency Almost Always 5 83.33% (5) 16.67% Often (4) 1 0 Sometimes (3) 0% Rarely (2) 0 0% Almost Never (1) 0 0% 75 100 Instructor Department Return Rate Mean STD Median Department Mean STD Median 6/13 (46.15%) 0.41 5.00 609 4.83 4.76 0.58 5.00

| The professor was a  | ne professor was available and willing to help students. |      |        |            |        |      |            |            |  |      |      |  |  |  |
|--|--|------|--------|------------|--------|------|------------|------------|--|------|------|--|--|--|
| Response Option Weight Frequency Percent Percent Responses Means |  |      |        |            |        |      |            |            |  |      |      |  |  |  |
| Almost Always  |  |      | (5)    | 5          | 83.33% |      |            |            |  | 4.83 | 4.73 |  |  |  |
| Often  |  |      | (4)    | 1          | 16.67% |      |            |            |  |      |      |  |  |  |
| Sometimes  |  |      | (3)    | 0          | 0%     |      |            |            |  |      |      |  |  |  |
| Rarely   |  |      | (2)    | 0          | 0%     |      |            |            |  |      |      |  |  |  |
| Almost Never   |  |      | (1)    | 0          | 0%     |      |            |            |  |      |      |  |  |  |
|  |  |      | 0      | 25 50      | 75     | 100  | Instructor | Department |  |      |      |  |  |  |
| Return Rate  | Mean   | STD  | Median | Department |        | Mean | STD        | Median     |  |      |      |  |  |  |
| 6/13 (46.15%)  | 4.83   | 0.41 | 5.00   | 606        |        | 4.73 | 0.64       | 5.00       |  |      |      |  |  |  |

**Course:** MUSICTHEORYIV0021172: MUTH2230-002-1172-MUTH2230 Sect 002 1172

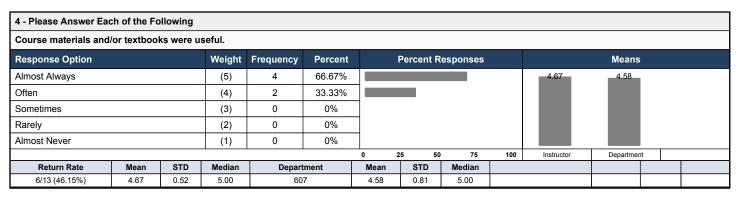
| 4 - Please Answer Eac | ch of the Fo | llowing     |        |            |        |       |      |        |            |            |      |  |  |
|-----------------------|--------------|-------------|--------|------------|--------|-------|------|--------|------------|------------|------|--|--|
| The professor presen  | ted the mat  | erial clear | ly.    |            |        |       |      |        |            |            |      |  |  |
| Response Option       | Means        |             |        |            |        |       |      |        |            |            |      |  |  |
| Almost Always         |              |             | (5)    | 4          | 66.67% |       |      |        |            | 4.67       | 4.64 |  |  |
| Often                 |              |             | (4)    | 2          | 33.33% |       |      |        |            |            |      |  |  |
| Sometimes             |              |             | (3)    | 0          | 0%     |       |      |        |            |            |      |  |  |
| Rarely                |              |             | (2)    | 0          | 0%     |       |      |        |            |            |      |  |  |
| Almost Never          |              |             | (1)    | 0          | 0%     |       |      |        |            |            |      |  |  |
|                       |              |             |        |            | 0      | 25 50 | 75   | 100    | Instructor | Department |      |  |  |
| Return Rate           | Mean         | STD         | Median | Department |        | Mean  | STD  | Median |            | _          |      |  |  |
| 6/13 (46.15%)         | 4.67         | 0.52        | 5.00   | 610        |        | 4.64  | 0.77 | 5.00   |            |            |      |  |  |

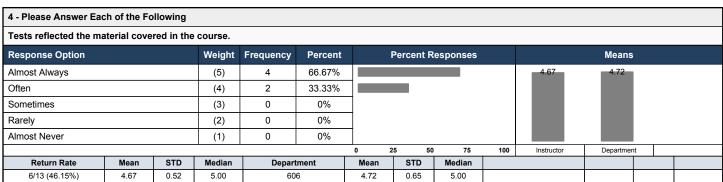
| 4 - Please Answer Ea  | - Please Answer Each of the Following |      |        |            |         |      |                   |            |  |      |      |       |  |  |
|-----------------------|---------------------------------------|------|--------|------------|---------|------|-------------------|------------|--|------|------|-------|--|--|
| The professor used to | me effective                          | ely. |        |            |         |      |                   |            |  |      |      |       |  |  |
| Response Option       |                                       |      | Weight | Frequency  | Percent |      | Percent Responses |            |  |      |      | Means |  |  |
| Almost Always         |                                       |      | (5)    | 4          | 80%     |      |                   |            |  | 4.80 | 4.56 |       |  |  |
| Often                 |                                       |      | (4)    | 1          | 20%     |      |                   |            |  |      |      |       |  |  |
| Sometimes             |                                       |      | (3)    | 0          | 0%      |      |                   |            |  |      |      |       |  |  |
| Rarely                |                                       |      | (2)    | 0          | 0%      |      |                   |            |  |      |      |       |  |  |
| Almost Never          |                                       |      | (1)    | 0          | 0%      |      |                   |            |  |      |      |       |  |  |
|                       |                                       |      | 0 2    | 25 50      | 75      | 100  | Instructor        | Department |  |      |      |       |  |  |
| Return Rate           | Mean                                  | STD  | Median | Department |         | Mean | STD               | Median     |  |      |      |       |  |  |
| 5/13 (38.46%)         | 4.80                                  | 0.45 | 5.00   | 60         | 9       | 4.56 | 0.79              | 5.00       |  |      |      |       |  |  |

| 4 - Please Answer Ea | - Please Answer Each of the Following |            |           |                |            |        |            |            |  |       |      |  |  |  |
|----------------------|---------------------------------------|------------|-----------|----------------|------------|--------|------------|------------|--|-------|------|--|--|--|
| The purpose, content | , and organ                           | ization of | the cours | e were clearly | , communi  | cated. |            |            |  |       |      |  |  |  |
| Response Option      |                                       |            | Weight    | Frequency      | Percent    |        | Percent R  | esponses   |  | Means |      |  |  |  |
| Almost Always        |                                       |            | (5)       | 4              | 66.67%     |        |            |            |  | 4.67  | 4.63 |  |  |  |
| Often                |                                       |            | (4)       | 2              | 33.33%     |        |            |            |  |       |      |  |  |  |
| Sometimes            |                                       |            | (3)       | 0              | 0%         |        |            |            |  |       |      |  |  |  |
| Rarely               |                                       |            | (2)       | 0              | 0%         |        |            |            |  |       |      |  |  |  |
| Almost Never         |                                       |            | (1)       | 0              | 0%         |        |            |            |  |       |      |  |  |  |
|                      |                                       |            | 0         | 25 50          | 75         | 100    | Instructor | Department |  |       |      |  |  |  |
| Return Rate          | Mean                                  | STD        | Median    | Depart         | Department |        | STD        | Median     |  |       |      |  |  |  |
| 6/13 (46.15%)        | 4.67                                  | 0.52       | 5.00      | 60             | 8          | 4.63   | 0.77       | 5.00       |  |       |      |  |  |  |

| 4 - Please Answer Eac | ch of the Fo   | llowing    |             |               |            |      |      |            |            |      |      |  |  |  |
|-----------------------|--|------------|-------------|---------------|------------|------|------|------------|------------|------|------|--|--|--|
| Class assignments ar  | nd/or papers   | s were cha | allenging a | and relevant. |            |      |      |            |            |      |      |  |  |  |
| Response Option       | Response Option Weight Frequency Percent Percent Responses Means |            |             |               |            |      |      |            |            |      |      |  |  |  |
| Almost Always         |  |            | (5)         | 6             | 100%       |      |      |            |            | 5.00 | 4.63 |  |  |  |
| Often                 |  |            | (4)         | 0             | 0%         |      |      |            |            |      |      |  |  |  |
| Sometimes             |  |            | (3)         | 0             | 0%         |      |      |            |            |      |      |  |  |  |
| Rarely                |  |            | (2)         | 0             | 0%         | 7    |      |            |            |      |      |  |  |  |
| Almost Never          |  |            | (1)         | 0             | 0%         | 7    |      |            |            |      |      |  |  |  |
|                       |  |            |             | 0             | 25 50      | 75   | 100  | Instructor | Department |      |      |  |  |  |
| Return Rate           | Mean   | STD        | Median      | Depart        | Department |      | STD  | Median     |            |      |      |  |  |  |
| 6/13 (46.15%)         | 5.00   | 0.00       | 5.00        | 608           | 3          | 4.63 | 0.74 | 5.00       |            |      |      |  |  |  |

Course: MUSICTHEORYIV0021172: MUTH2230-002-1172-MUTH2230 Sect 002 1172





| 4 - Please Answer Eac | ch of the Fo  | llowing    |        |           |            |                   |            |            |  |       |      |  |  |
|-----------------------|---------------|------------|--------|-----------|------------|-------------------|------------|------------|--|-------|------|--|--|
| The grading policy wa | as fair and o | learly def | ined.  |           |            |                   |            |            |  |       |      |  |  |
| Response Option       |               |            | Weight | Frequency | Percent    | Percent Responses |            |            |  | Means |      |  |  |
| Almost Always         |               |            | (5)    | 5         | 83.33%     |                   |            |            |  | 4.83  | 4.65 |  |  |
| Often                 |               |            | (4)    | 1         | 16.67%     |                   |            |            |  |       |      |  |  |
| Sometimes             |               |            | (3)    | 0         | 0%         |                   |            |            |  |       |      |  |  |
| Rarely                |               |            | (2)    | 0         | 0%         |                   |            |            |  |       |      |  |  |
| Almost Never          |               |            | (1)    | 0         | 0%         |                   |            |            |  |       |      |  |  |
|                       |               |            | 0 2    | 25 50     | 75         | 100               | Instructor | Department |  |       |      |  |  |
| Return Rate           | Mean          | STD        | Median | Depart    | Department |                   | STD        | Median     |  |       |      |  |  |
| 6/13 (46.15%)         | 4.83          | 0.41       | 5.00   | 60        | 606        |                   | 0.73       | 5.00       |  |       |      |  |  |

| 4 - Please Answer Eac  | ch of the Fo | llowing   |            |               |             |       |      |        |            |            |      |  |  |
|--|--------------|-----------|------------|---------------|-------------|-------|------|--------|------------|------------|------|--|--|
| Classroom facilities a   | nd resourc   | es were a | dequate fo | r the teachin | g of the co | urse. |      |        |            |            |      |  |  |
| Response Option Weight Frequency Percent Percent Responses Means |              |           |            |               |             |       |      |        |            |            |      |  |  |
| Almost Always  |              |           | (5)        | 3             | 50%         |       |      | ]      |            | 4.50       | 4.73 |  |  |
| Often  |              |           | (4)        | 3             | 50%         |       |      | l      |            |            |      |  |  |
| Sometimes  |              |           | (3)        | 0             | 0%          |       |      |        |            |            |      |  |  |
| Rarely   |              |           | (2)        | 0             | 0%          | 7     |      |        |            |            |      |  |  |
| Almost Never   |              |           | (1)        | 0             | 0%          | 7     |      |        |            |            |      |  |  |
| -  |              |           |            |               | 0 2         | 25 50 | 75   | 100    | Instructor | Department |      |  |  |
| Return Rate  | Mean         | STD       | Median     | Department    |             | Mean  | STD  | Median |            | _          |      |  |  |
| 6/13 (46.15%)  | 4.50         | 0.55      | 4.50       | 608           |             | 4.73  | 0.65 | 5.00   |            |            |      |  |  |

Course: MUSICTHEORYIV0021172: MUTH2230-002-1172-MUTH2230 Sect 002 1172

**Instructor:** Michael Lively \*

- I think Dr. Lively is a phenomenal teacher as a person that has always struggled with music theory, he made it pretty easy for me to succeed in this course!
- The added tangental information was always interesting. The instructor definitely knew what he was talking about on every topic and the math/intellectually based music reached near the end of the course was new and interesting.
- Dr. Lively is a fantastic instructor who truly knew the course and its subject matter.
- In the past, I have struggled with theory. However, this instructor taught things so simply and clearly, which made the material seem easy. I am extremely thankful for this great instruction. Very beneficial.
- While it may be too advanced for this class, I wished we had analyzed full pieces (or large chunks) of 12 tone music to see how composers arrangements the tone row throughout the piece, rather than just creating the matrix.