Q1 What section of town do you live in?

North Baldwin

West Baldwin

East Baldwin

Non-Resident

10%

20%

30%

40%

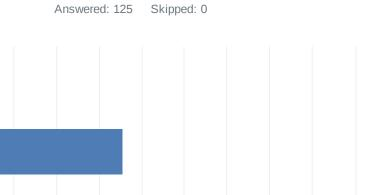
50%

60%

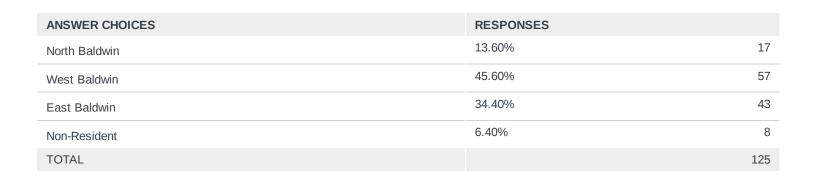
70%

80%

0%

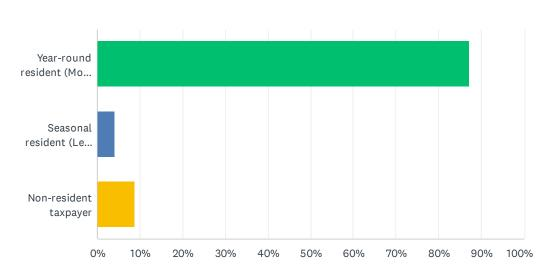


90% 100%



Q2 What is your residency status in Baldwin?

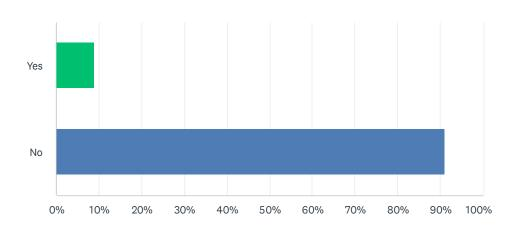




ANSWER CHOICES	RESPONSES	
Year-round resident (More than 6 months/year)	87.20%	109
Seasonal resident (Less than 6 months/year)	4.00%	5
Non-resident taxpayer	8.80%	11
TOTAL		125

Q3 Do you own a Business in Baldwin?

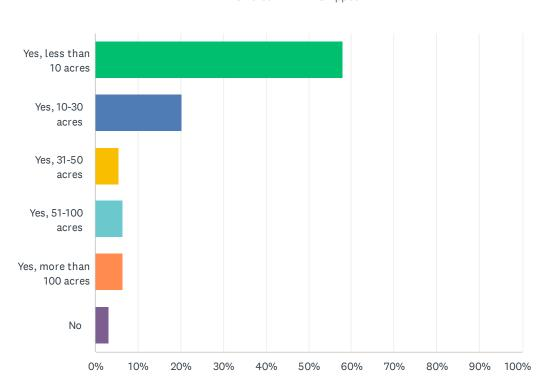
Answered: 124 Skipped: 1



ANSWER CHOICES	RESPONSES	
Yes	8.87%	11
No	91.13%	113
TOTAL		124

Q4 Do you own land in Baldwin? If so, how many acres?

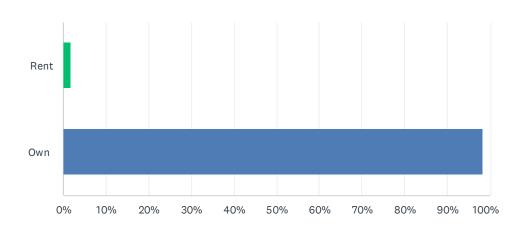
Answered: 124 Skipped: 1



ANSWER CHOICES	RESPONSES
Yes, less than 10 acres	58.06% 72
Yes, 10-30 acres	20.16% 25
Yes, 31-50 acres	5.65% 7
Yes, 51-100 acres	6.45% 8
Yes, more than 100 acres	6.45% 8
No	3.23% 4
TOTAL	124

Q5 Do you rent or own your home?

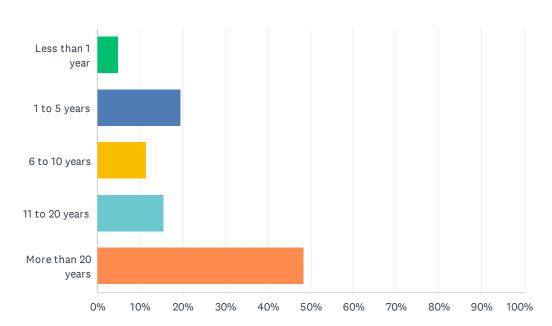
Answered: 121 Skipped: 4



ANSWER CHOICES	RESPONSES	
Rent	1.65%	2
Own	98.35%	119
TOTAL		121

Q6 How long have you lived in Baldwin?

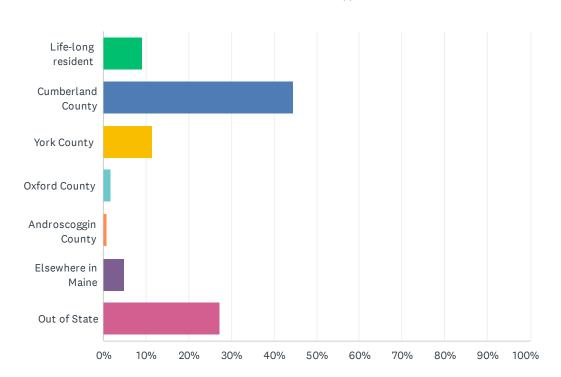
Answered: 122 Skipped: 3



ANSWER CHOICES	RESPONSES	
Less than 1 year	4.92%	6
1 to 5 years	19.67%	24
6 to 10 years	11.48%	14
11 to 20 years	15.57%	19
More than 20 years	48.36%	59
TOTAL		122

Q7 Where did you live prior to living in Baldwin?

Answered: 121 Skipped: 4

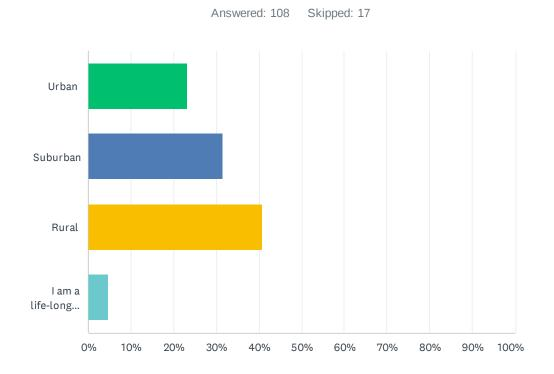


ANSWER CHOICES	RESPONSES
Life-long resident	9.09% 11
Cumberland County	44.63% 54
York County	11.57% 14
Oxford County	1.65% 2
Androscoggin County	0.83% 1
Elsewhere in Maine	4.96% 6
Out of State	27.27% 33
TOTAL	121

Q8 If you moved to Baldwin, what city/state did you previously live in?

Answered: 95 Skipped: 30

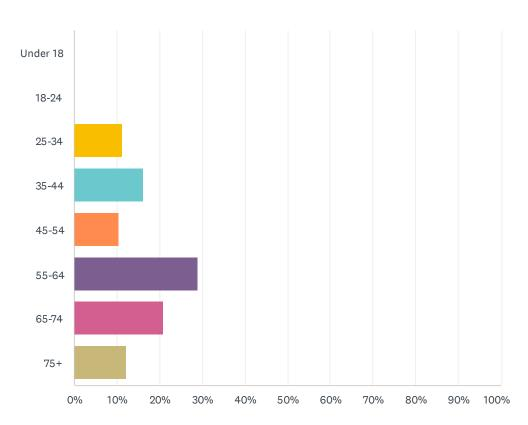
Q9 If you moved to Baldwin, how would you characterize your previous community?



ANSWER CHOICES	RESPONSES	
Urban	23.15%	25
Suburban	31.48%	34
Rural	40.74%	44
I am a life-long resident	4.63%	5
TOTAL		108

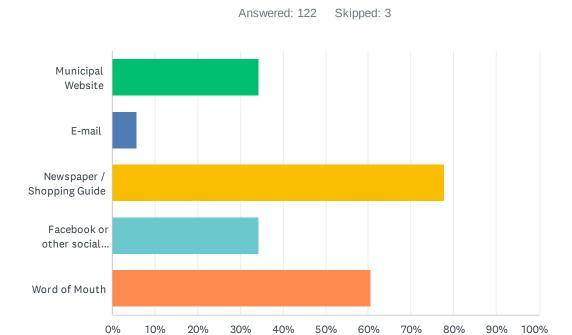
Q10 What is your present age?

Answered: 124 Skipped: 1



ANSWER CHOICES	RESPONSES	
Under 18	0.00%	0
18-24	0.00%	0
25-34	11.29%	14
35-44	16.13%	20
45-54	10.48%	13
55-64	29.03%	36
65-74	20.97%	26
75+	12.10%	15
TOTAL		124

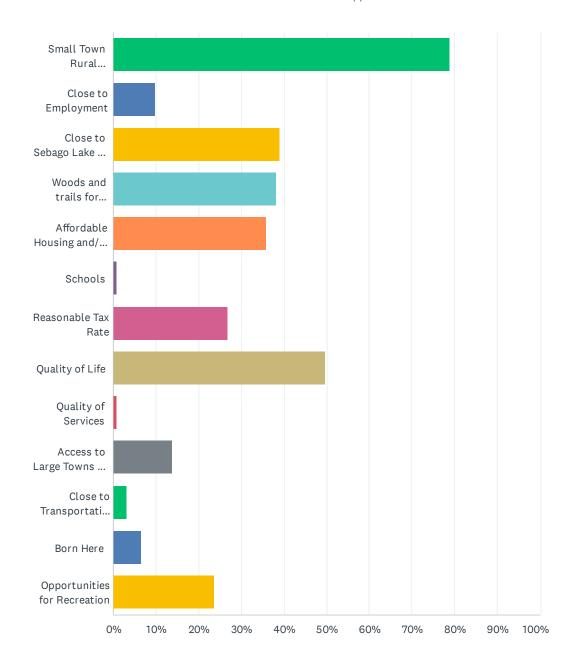
Q11 How do you hear about town business, events, or happenings? Select all that apply.



ANSWER CHOICES	RESPONSES	
Municipal Website	34.43%	42
E-mail	5.74%	7
Newspaper / Shopping Guide	77.87%	95
Facebook or other social media	34.43%	42
Word of Mouth	60.66%	74
Total Respondents: 122		

Q12 What do you enjoy about living in Baldwin? (Select your top 3)



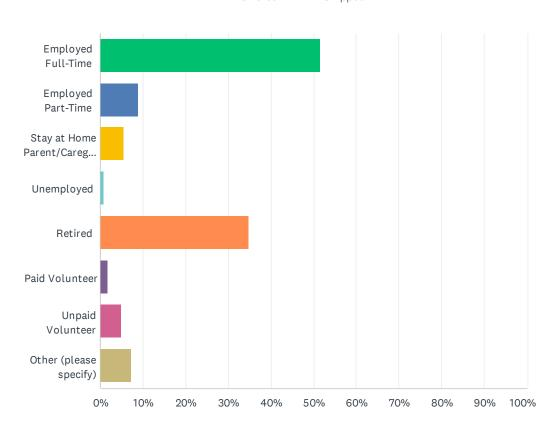


Baldwin Comprehensive Plan Survey

ANSWER CHOICES	RESPONSES	
Small Town Rural Atmosphere	78.86%	97
Close to Employment	9.76%	12
Close to Sebago Lake and White Mountains	39.02%	48
Woods and trails for hiking, ATVs and snowmobiles	38.21%	47
Affordable Housing and/or Land	35.77%	44
Schools	0.81%	1
Reasonable Tax Rate	26.83%	33
Quality of Life	49.59%	61
Quality of Services	0.81%	1
Access to Large Towns or Service Centers	13.82%	17
Close to Transportation Corridors	3.25%	4
Born Here	6.50%	8
Opportunities for Recreation	23.58%	29
Total Respondents: 123		

Q13 What is your employment status?

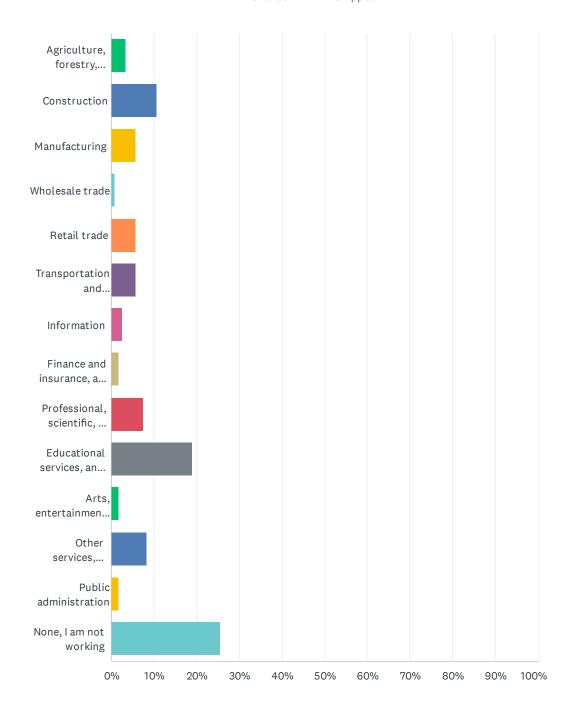
Answered: 124 Skipped: 1



ANSWER CHOICES	RESPONSES	
Employed Full-Time	51.61%	64
Employed Part-Time	8.87%	11
Stay at Home Parent/Caregiver	5.65%	7
Unemployed	0.81%	1
Retired	34.68%	43
Paid Volunteer	1.61%	2
Unpaid Volunteer	4.84%	6
Other (please specify)	7.26%	9
Total Respondents: 124		

Q14 Which industry do you work in?

Answered: 121 Skipped: 4

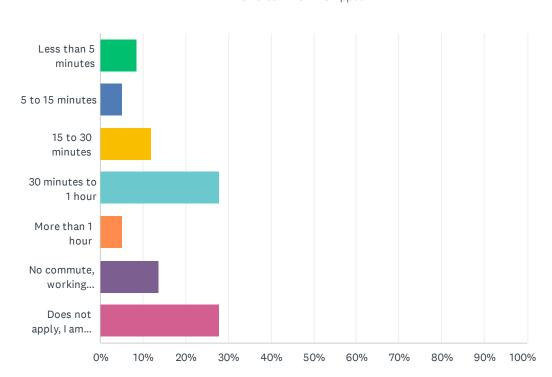


Baldwin Comprehensive Plan Survey

ANSWER CHOICES	RESPONSE	S
Agriculture, forestry, fishing and hunting, and mining	3.31%	4
Construction	10.74%	13
Manufacturing	5.79%	7
Wholesale trade	0.83%	1
Retail trade	5.79%	7
Transportation and warehousing, and utilities	5.79%	7
Information	2.48%	3
Finance and insurance, and real estate and rental and leasing	1.65%	2
Professional, scientific, and management, and administrative and waste management services	7.44%	9
Educational services, and health care and social assistance	19.01%	23
Arts, entertainment, and recreation, and accommodation and food services	1.65%	2
Other services, except public administration	8.26%	10
Public administration	1.65%	2
None, I am not working	25.62%	31
TOTAL		121

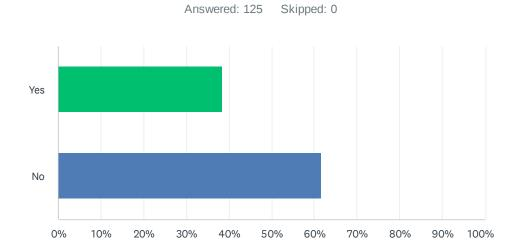
Q15 How long is your commute to work?

Answered: 118 Skipped: 7



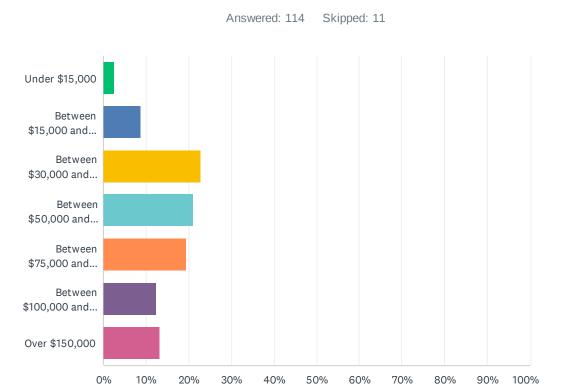
ANSWER CHOICES	RESPONSES	
Less than 5 minutes	8.47%	10
5 to 15 minutes	5.08%	6
15 to 30 minutes	11.86%	14
30 minutes to 1 hour	27.97%	33
More than 1 hour	5.08%	6
No commute, working remotely/at home	13.56%	16
Does not apply, I am retired or not working	27.97%	33
TOTAL		118

Q16 Do you have other family outside of your household living in Baldwin?



ANSWER CHOICES	RESPONSES	
Yes	38.40%	48
No	61.60%	77
TOTAL		125

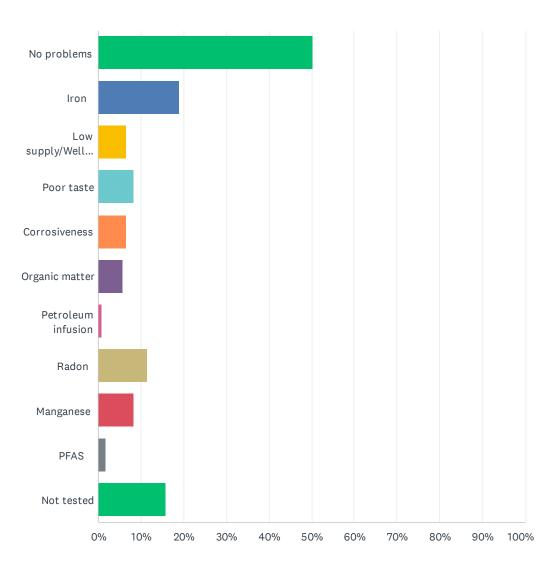
Q17 What is your approximate household income from all sources in 2022 (including bartering and trade)?



ANSWER CHOICES	RESPONSES	
Under \$15,000	2.63%	3
Between \$15,000 and \$29,999	8.77%	10
Between \$30,000 and \$49,999	22.81%	26
Between \$50,000 and \$74,999	21.05%	24
Between \$75,000 and \$99,999	19.30%	22
Between \$100,000 and \$150,000	12.28%	14
Over \$150,000	13.16%	15
TOTAL		114

Q18 Are you currently experiencing any problems with drinking water in Baldwin? (Select all that apply)



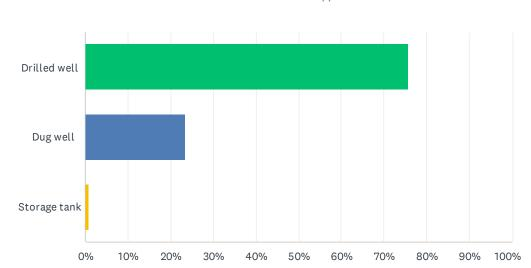


Baldwin Comprehensive Plan Survey

ANSWER CHOICES	RESPONSES	
No problems	50.41%	61
Iron	19.01%	23
Low supply/Well running dry	6.61%	8
Poor taste	8.26%	10
Corrosiveness	6.61%	8
Organic matter	5.79%	7
Petroleum infusion	0.83%	1
Radon	11.57%	14
Manganese	8.26%	10
PFAS	1.65%	2
Not tested	15.70%	19
Total Respondents: 121		

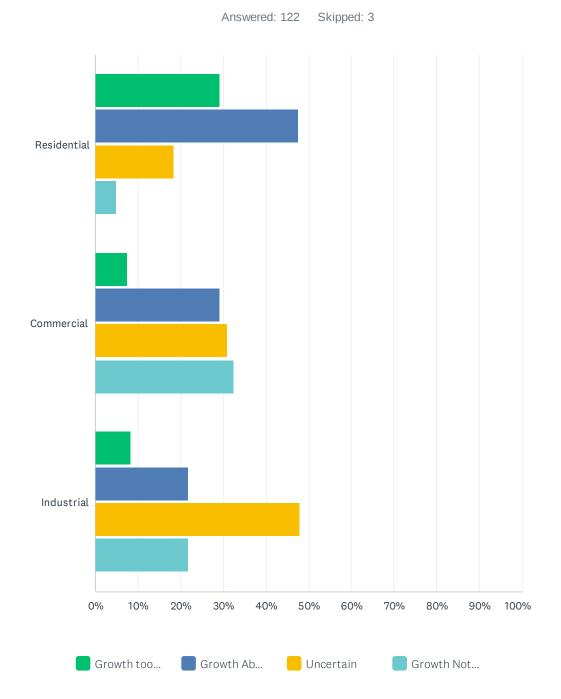
Q19 What is the source of your water?





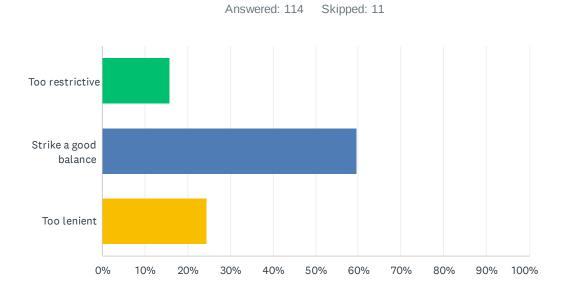
ANSWER CHOICES	RESPONSES	
Drilled well	75.68%	84
Dug well	23.42%	26
Storage tank	0.90%	1
TOTAL		111

Q20 How do you feel about Baldwin's rate of growth over the past 10 years?



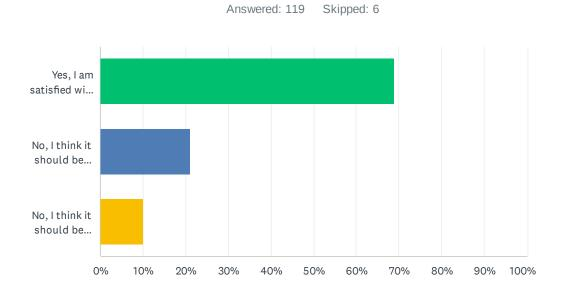
	GROWTH TOO RAPID	GROWTH ABOUT RIGHT	UNCERTAIN	GROWTH NOT FAST ENOUGH	TOTAL	WEIGHTED AVERAGE
Residential	29.17% 35	47.50% 57	18.33% 22	5.00% 6	120	1.99
Commercial	7.50% 9	29.17% 35	30.83% 37	32.50% 39	120	2.88
Industrial	8.40% 10	21.85% 26	47.90% 57	21.85% 26	119	2.83

Q21 How do you feel about Baldwin's land use regulations (zoning)?



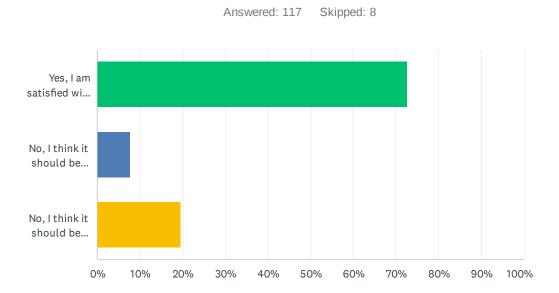
ANSWER CHOICES	RESPONSES	
Too restrictive	15.79%	18
Strike a good balance	59.65%	68
Too lenient	24.56%	28
TOTAL		114

Q22 Are you satisfied with Baldwin's current 2-acre minimum lot size for residential development in the Rural district?



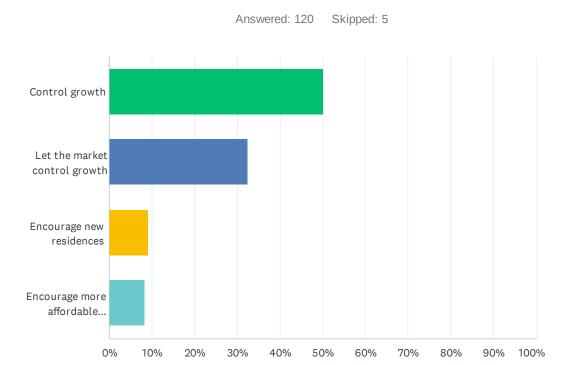
ANSWER CHOICES	RESPONSES	
Yes, I am satisfied with the size of lots	68.91%	82
No, I think it should be increased to a larger minimum lot size	21.01%	25
No, I think it should be decreased to allow a smaller minimum lot size	10.08%	12
TOTAL		119

Q23 Are you satisfied with Baldwin's current 2-acre minimum lot size for residential development in the Village Commercial district?



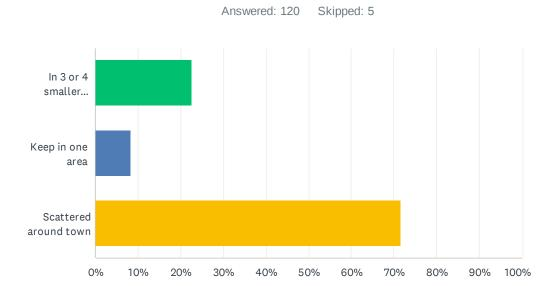
ANSWER CHOICES	RESPONSES	
Yes, I am satisfied with the size of lots	72.65%	85
No, I think it should be increased to a larger minimum lot size	7.69%	9
No, I think it should be decreased to allow a smaller minimum lot size	19.66%	23
TOTAL		117

Q24 Do you believe Baldwin should encourage residential growth?



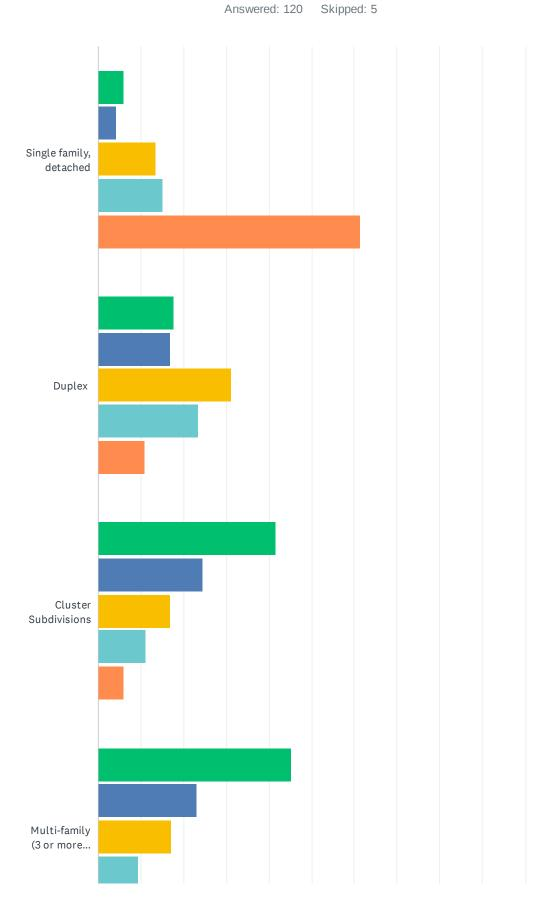
ANSWER CHOICES	RESPONSES	
Control growth	50.00%	60
Let the market control growth	32.50%	39
Encourage new residences	9.17%	11
Encourage more affordable housing and rentals	8.33%	10
TOTAL		120

Q25 Where should new residential growth be located?

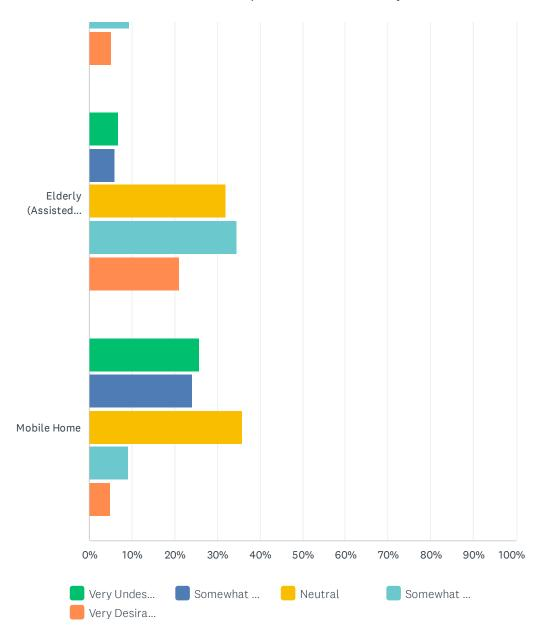


ANSWER CHOICES	RESPONSES	
In 3 or 4 smaller villages (North, West, and/or East Baldwin)	22.50%	27
Keep in one area	8.33%	10
Scattered around town	71.67%	86
Total Respondents: 120		

Q26 How desirable are each of the following types of housing?

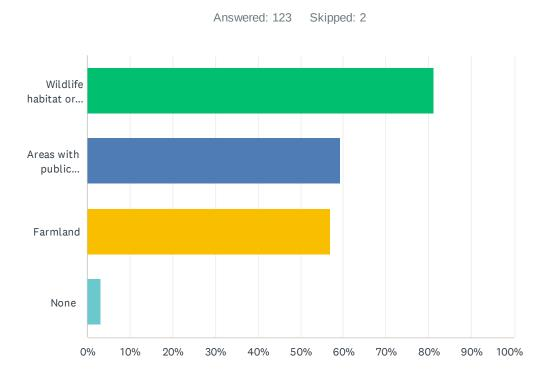


Baldwin Comprehensive Plan Survey



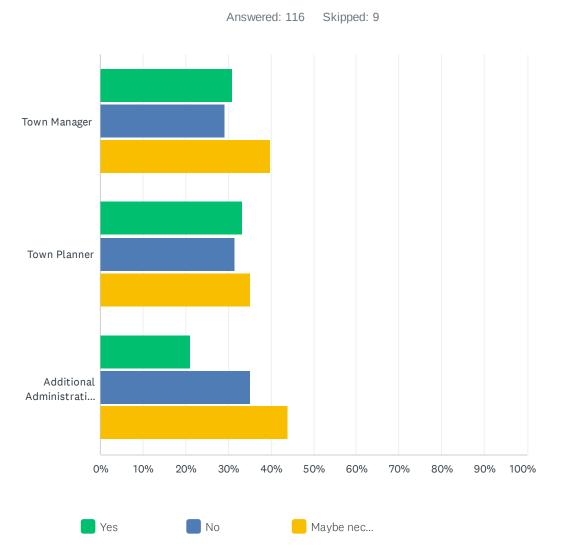
	VERY UNDESIRABLE	SOMEWHAT UNDESIRABLE	NEUTRAL	SOMEWHAT DESIRABLE	VERY DESIRABLE	TOTAL	WEIGHTED AVERAGE
Single family, detached	5.88% 7	4.20% 5	13.45% 16	15.13% 18	61.34% 73	119	4.22
Duplex	17.65% 21	16.81% 20	31.09% 37	23.53% 28	10.92% 13	119	2.93
Cluster Subdivisions	41.53% 49	24.58% 29	16.95% 20	11.02% 13	5.93% 7	118	2.15
Multi-family (3 or more units)	45.30% 53	23.08% 27	17.09% 20	9.40% 11	5.13% 6	117	2.06
Elderly (Assisted Living)	6.72% 8	5.88% 7	31.93% 38	34.45% 41	21.01% 25	119	3.57
Mobile Home	25.83% 31	24.17% 29	35.83% 43	9.17% 11	5.00% 6	120	2.43

Q27 If the town has the opportunity to encourage or facilitate the conservation of land, what areas should be prioritized? (Select all that apply)



ANSWER CHOICES	RESPONSES	
Wildlife habitat or woodlands/forested areas	81.30%	100
Areas with public recreation opportunities	59.35%	73
Farmland	56.91%	70
None	3.25%	4
Total Respondents: 123		

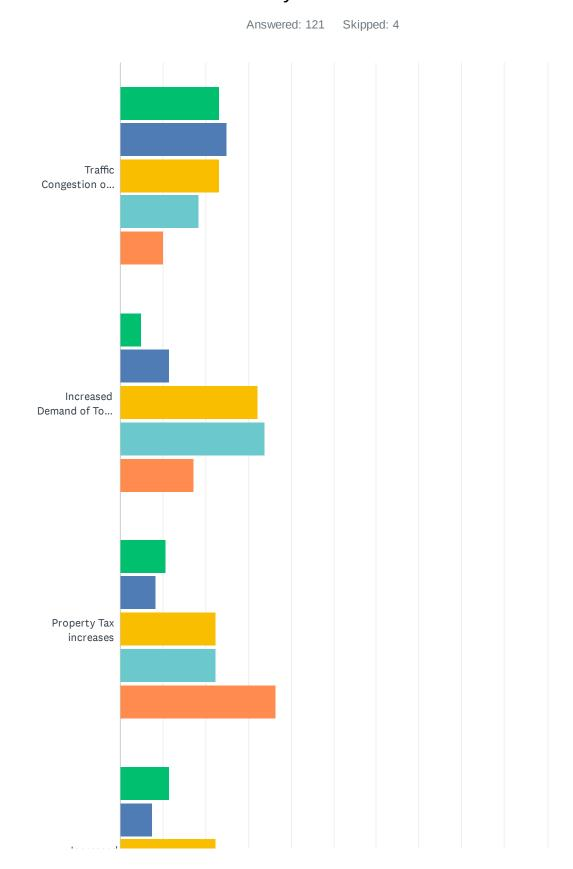
Q28 Do you think the town should budget to hire more professional staff?

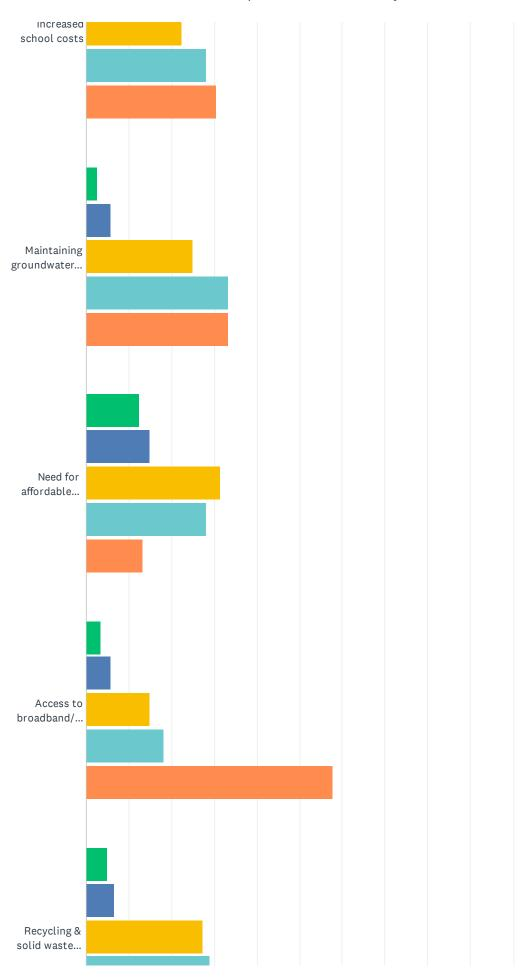


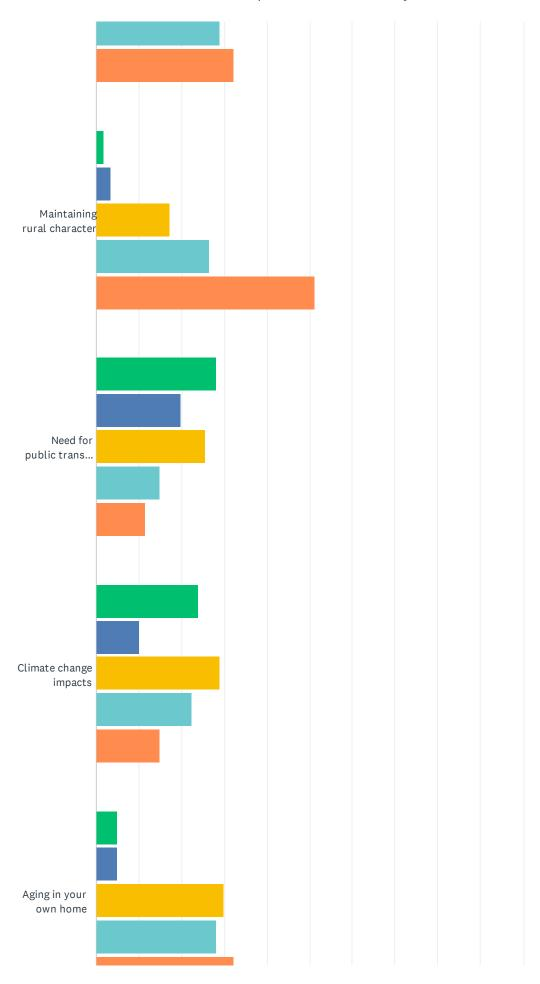
	YES	NO	MAYBE NECESSARY IN 5-10 YEARS	TOTAL
Town Manager	30.97% 35	29.20% 33	39.82% 45	113
Town Planner	33.33% 37	31.53% 35	35.14% 39	111
Additional Administrative Staff	21.05% 24	35.09% 40	43.86% 50	114

Q29 Please rate how you feel about the following statement:

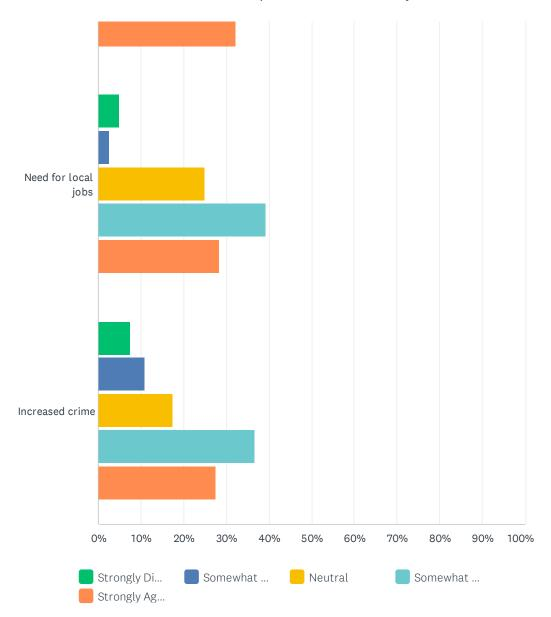
'_____ is a serious challenge facing Baldwin in the next 5
years."





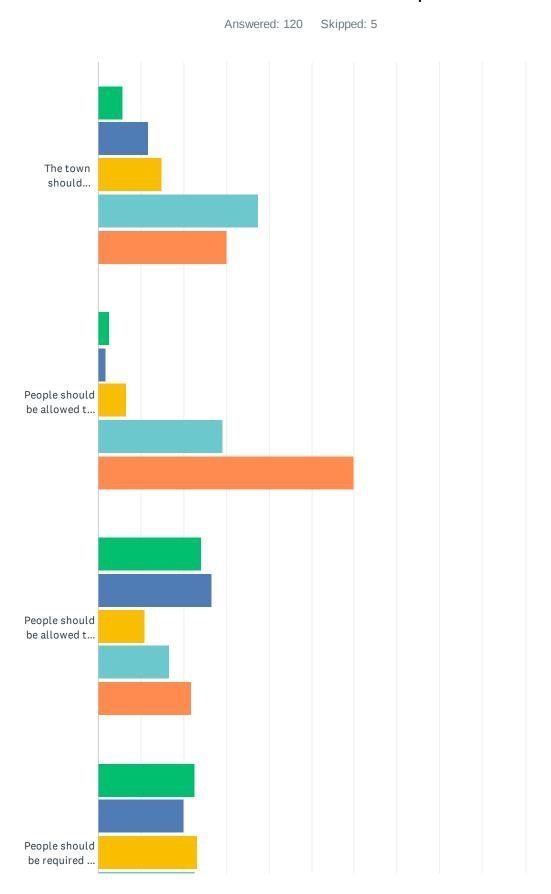


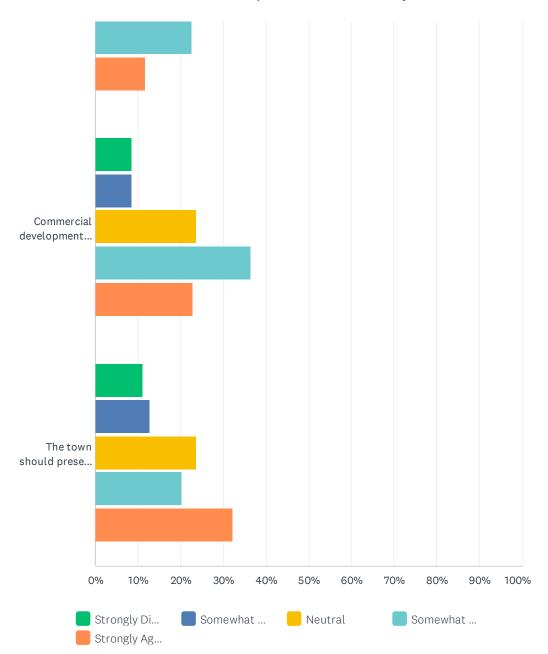
Baldwin Comprehensive Plan Survey



	STRONGLY DISAGREE	SOMEWHAT DISAGREE	NEUTRAL	SOMEWHAT AGREE	STRONGLY AGREE	TOTAL	WEIGHTED AVERAGE
Traffic Congestion or Safety	23.33% 28	25.00% 30	23.33% 28	18.33% 22	10.00% 12	120	2.67
Increased Demand of Town Services	4.96% 6	11.57% 14	32.23% 39	33.88% 41	17.36% 21	121	3.47
Property Tax increases	10.74% 13	8.26% 10	22.31% 27	22.31% 27	36.36% 44	121	3.65
Increased school costs	11.57% 14	7.44% 9	22.31% 27	28.10% 34	30.58% 37	121	3.59
Maintaining groundwater quality	2.50% 3	5.83% 7	25.00% 30	33.33% 40	33.33% 40	120	3.89
Need for affordable housing	12.40% 15	14.88% 18	31.40% 38	28.10% 34	13.22% 16	121	3.15
Access to broadband/ affordable internet services	3.31% 4	5.79% 7	14.88% 18	18.18% 22	57.85% 70	121	4.21
Recycling & solid waste disposal	4.96% 6	6.61% 8	27.27% 33	28.93% 35	32.23% 39	121	3.77
Maintaining rural character	1.65% 2	3.31%	17.36% 21	26.45% 32	51.24% 62	121	4.22
Need for public transit options	28.10% 34	19.83% 24	25.62% 31	14.88% 18	11.57% 14	121	2.62
Climate change impacts	23.97% 29	9.92% 12	28.93% 35	22.31% 27	14.88% 18	121	2.94
Aging in your own home	4.96% 6	4.96% 6	29.75% 36	28.10% 34	32.23% 39	121	3.78
Need for local jobs	5.00%	2.50%	25.00% 30	39.17% 47	28.33%	120	3.83
Increased crime	7.50%	10.83%	17.50% 21	36.67% 44	27.50% 33	120	3.66

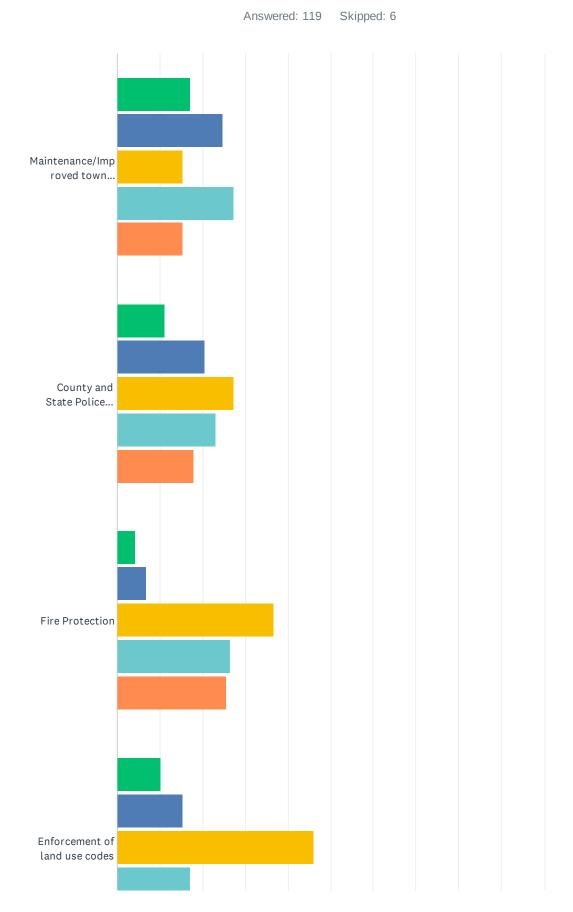
Q30 Please rank how you feel about the following statements regarding business and commercial development:

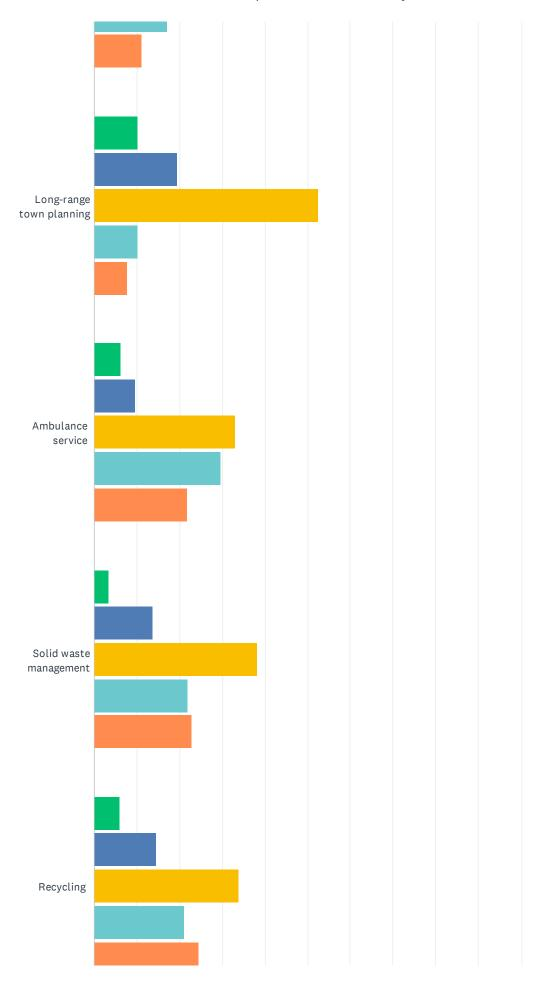


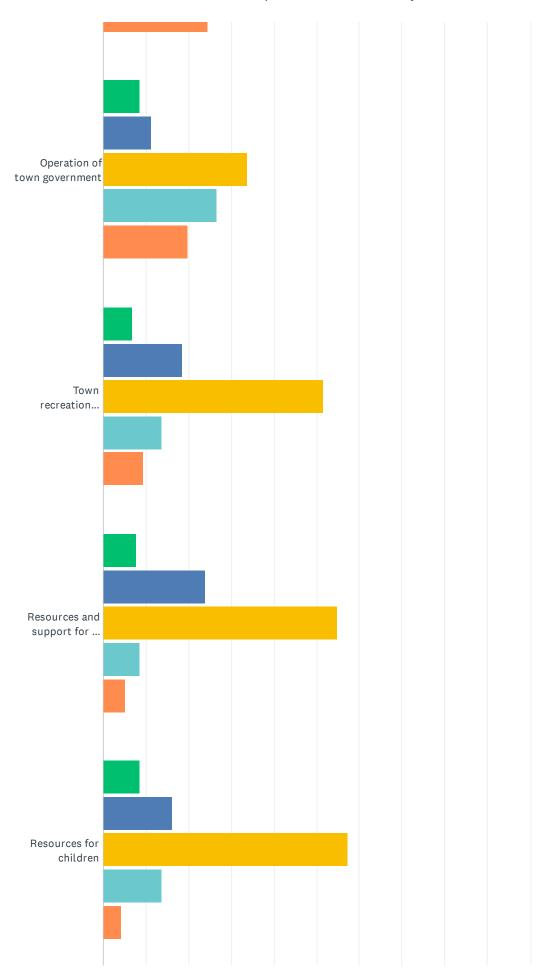


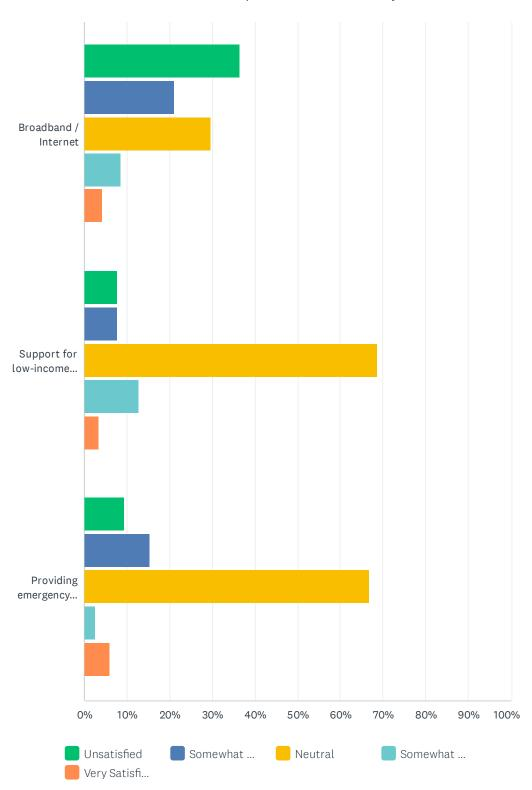
	STRONGLY DISAGREE	SOMEWHAT DISAGREE	NEUTRAL	SOMEWHAT AGREE	STRONGLY AGREE	TOTAL
The town should encourage new businesses to provide jobs	5.83% 7	11.67% 14	15.00% 18	37.50% 45	30.00% 36	120
People should be allowed to have a small business in their homes as long as they meet standards	2.50%	1.67% 2	6.67%	29.17% 35	60.00% 72	120
People should be allowed to have any business on their own property	24.17% 29	26.67% 32	10.83% 13	16.67% 20	21.67% 26	120
People should be required to have all businesses, except for home occupations, in areas specifically designated for commercial use	22.50% 27	20.00%	23.33%	22.50% 27	11.67% 14	120
Commercial development should be encouraged in the Village Commercial Districts	8.47% 10	8.47% 10	23.73% 28	36.44% 43	22.88% 27	118
The town should preserve the residential and retail/service business character in East, West, and North Baldwin, and not allow manufacturing and industrial uses	11.02% 13	12.71% 15	23.73% 28	20.34% 24	32.20% 38	118

Q31 Please rate your overall satisfaction with the following public services:



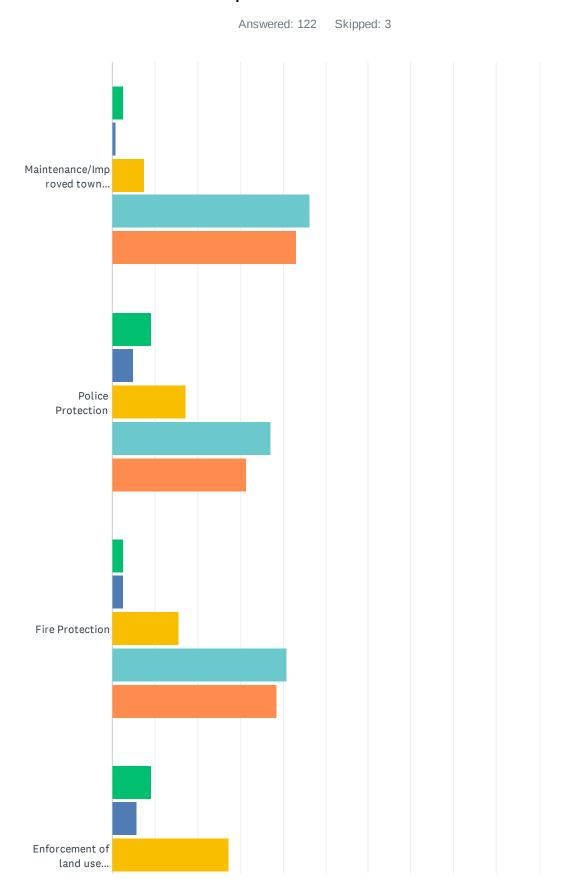


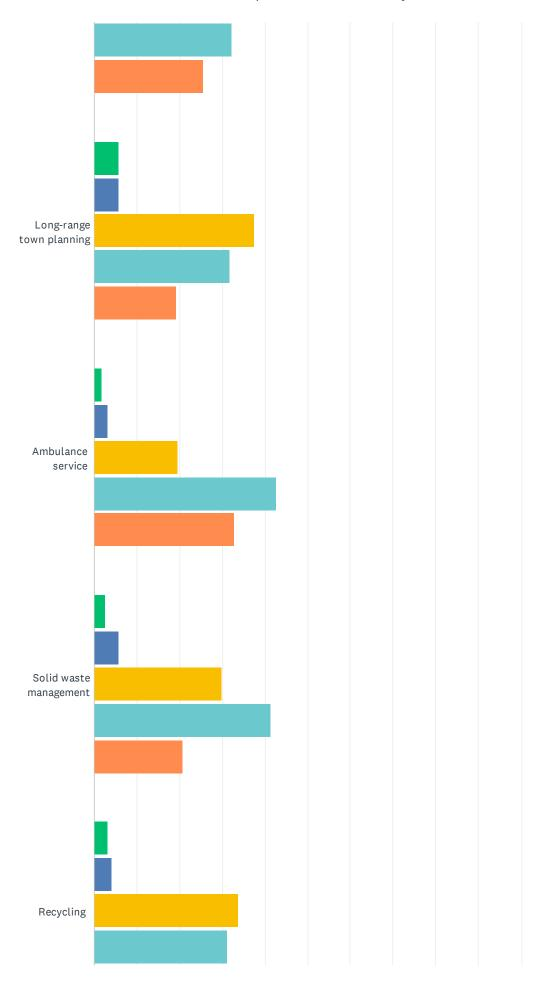


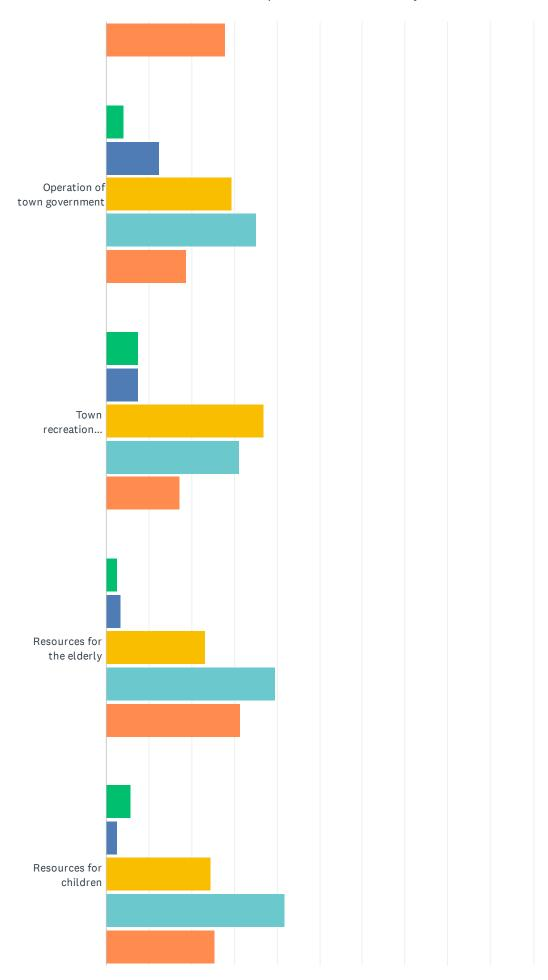


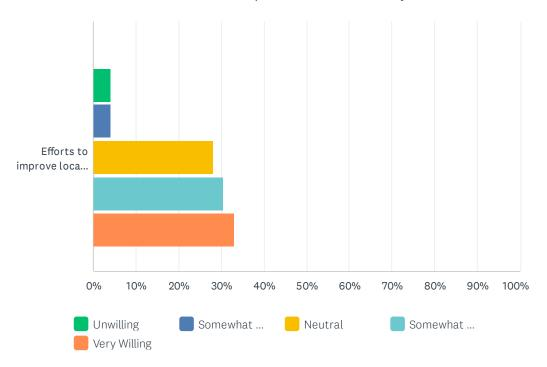
	UNSATISFIED	SOMEWHAT UNSATISFIED	NEUTRAL	SOMEWHAT SATISFIED	VERY SATISFIED	TOTAL	WEIGHTED AVERAGE
Maintenance/Improved town roads	17.09% 20	24.79% 29	15.38% 18	27.35% 32	15.38% 18	117	2.99
County and State Police Protection	11.11% 13	20.51% 24	27.35% 32	23.08% 27	17.95% 21	117	3.16
Fire Protection	4.27% 5	6.84% 8	36.75% 43	26.50% 31	25.64% 30	117	3.62
Enforcement of land use codes	10.26% 12	15.38% 18	46.15% 54	17.09% 20	11.11% 13	117	3.03
Long-range town planning	10.17% 12	19.49% 23	52.54% 62	10.17% 12	7.63% 9	118	2.86
Ambulance service	6.09% 7	9.57% 11	33.04% 38	29.57% 34	21.74% 25	115	3.51
Solid waste management	3.39% 4	13.56% 16	38.14% 45	22.03% 26	22.88% 27	118	3.47
Recycling	5.93% 7	14.41% 17	33.90% 40	21.19% 25	24.58% 29	118	3.44
Operation of town government	8.62% 10	11.21% 13	33.62% 39	26.72% 31	19.83% 23	116	3.38
Town recreation services	6.78% 8	18.64% 22	51.69% 61	13.56% 16	9.32% 11	118	3.00
Resources and support for the elderly	7.69% 9	23.93% 28	54.70% 64	8.55% 10	5.13% 6	117	2.79
Resources for children	8.55% 10	16.24% 19	57.26% 67	13.68% 16	4.27% 5	117	2.89
Broadband / Internet	36.44% 43	21.19% 25	29.66% 35	8.47% 10	4.24% 5	118	2.23
Support for low-income families	7.63% 9	7.63% 9	68.64% 81	12.71% 15	3.39%	118	2.97
Providing emergency shelter	9.40% 11	15.38% 18	66.67% 78	2.56%	5.98% 7	117	2.80

Q32 Please rate your overall willingness to allocate taxes to the following public services:



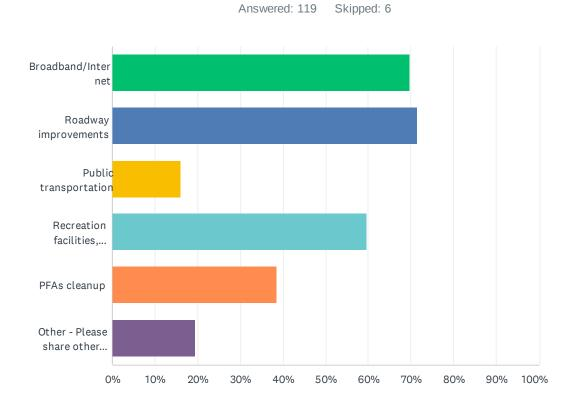






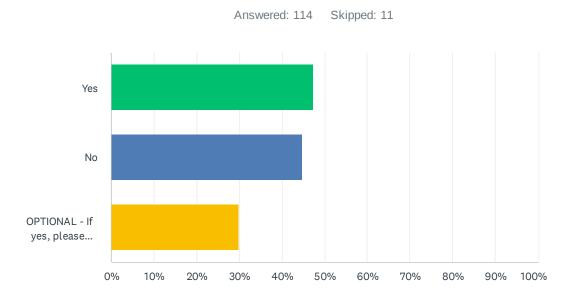
	UNWILLING	SOMEWHAT UNWILLING	NEUTRAL	SOMEWHAT WILLING	VERY WILLING	TOTAL
Maintenance/Improved town roads	2.48%	0.83% 1	7.44% 9	46.28% 56	42.98% 52	121
Police Protection	9.09% 11	4.96% 6	17.36% 21	37.19% 45	31.40% 38	121
Fire Protection	2.46%	2.46%	15.57% 19	40.98% 50	38.52% 47	122
Enforcement of land use ordinances	9.09% 11	5.79% 7	27.27% 33	32.23% 39	25.62% 31	121
Long-range town planning	5.83%	5.83% 7	37.50% 45	31.67% 38	19.17% 23	120
Ambulance service	1.64%	3.28%	19.67% 24	42.62% 52	32.79% 40	122
Solid waste management	2.48%	5.79% 7	29.75% 36	41.32% 50	20.66% 25	121
Recycling	3.28%	4.10%	33.61% 41	31.15% 38	27.87% 34	122
Operation of town government	4.10%	12.30% 15	29.51% 36	35.25% 43	18.85%	122
Town recreation services	7.38%	7.38%	36.89% 45	31.15% 38	17.21% 21	122
Resources for the elderly	2.48%	3.31%	23.14%	39.67% 48	31.40% 38	121
Resources for children	5.74% 7	2.46%	24.59% 30	41.80% 51	25.41% 31	122
Efforts to improve local water quality	4.13% 5	4.13%	28.10% 34	30.58%	33.06% 40	121

Q33 The town may be able to obtain grants from various foundations for projects and/or services that improve the quality of life for the people of Baldwin. Please select your top 3 from the projects/services below:



ANSWER CHOICES	RESPONSES
Broadband/Internet	69.75% 83
Roadway improvements	71.43% 85
Public transportation	15.97% 19
Recreation facilities, walking trails, and/or bike paths	59.66% 71
PFAs cleanup	38.66% 46
Other - Please share other ideas	19.33% 23
Total Respondents: 119	

Q34 Over the past few years, Baldwin has seen a significant decline in volunteer participation. Are you willing to volunteer time to support town functions such as the library, town recreation, community auxiliary, fire company, etc.?



ANSWER CHOICES	RESPONSES	
Yes	47.37%	54
No	44.74%	51
OPTIONAL - If yes, please share your preferred contact information	29.82%	34
Total Respondents: 114		

Q35 Are there other issues, questions, or concerns that you would like to raise for consideration in the Comprehensive Plan?

Answered: 50 Skipped: 75