

Singapore Company Update

6 April 2017

Consumer Cyclical | Entertainment

Buy (Maintained)

Target Price: SGD0.27
Price: SGD0.16
Market Cap: USD52.6m
Bloomberg Ticker: SEG SP

Share Data

Avg Daily Turnover (SGD/USD)	3.97m/2.80m
52-wk Price low/high (SGD)	0.08 - 0.20
Free Float (%)	27
Shares outstanding (m)	463
Estimated Return	70%

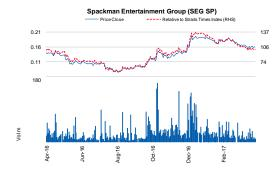
Shareholders (%)

Spackman Equities Group	38.8
Lee Yoo Jin	5.8
Havenport Asset Management Pte Ltd	3.6

Share Performance (%)

	טוז	1111	3111	6111	12111
Absolute	(17.2)	(6.5)	(17.2)	29.3	14.4
Relative	(27.6)	(8.3)	(26.0)	19.1	2.3

Source: Bloomberg



Source: Bloomberg

Spackman Entertainment

Positive M&A Cements Outlook For a Superb 1Q17F

Spackman has acquired Frame Pictures – a leading Korean movie equipment business with a FY16 NPAT of USD0.8m – for SGD1.12m and 0.497m shares of SMG. We feel that this is a positive move that also cements the credibility of the value of SMG's stock, which it intends to list in Hong Kong in 2018. The proceeds from its movie, *MASTER*, would also help to ensure that it books record earnings in 1Q17. As such, we maintain our BUY call. Our TP dips to SGD0.27 (from SGD0.32) due to the dilution stemming from the placement of 64.2m new shares recently.

Positive acquisition of Frame Pictures. Spackman Entertainment Group (Spackman) has acquired Frame Pictures – a leading Korean movie equipment business that recorded a FY16 NPAT of USD0.8m – for SGD1.12m and 0.497m shares of Spackman Media Group (SMG). We believe this acquisition is positive and would be earnings-accretive for Spackman. Frame Pictures would also provide it with a more recurring business stream on top of its current movie production business.

Adding credibility To SMG's value. Its associate, SMG, aims to be listed on the Hong Kong Exchange in 2018. SMG is a hidden gem that may be worth around USD45m, or USD7 per share, after comparing it to its peers and against acquisitions completed in the past 2-3 years. The Frame Pictures acquisition would further add more credibility to SMG's value if we assume the acquisition is priced at 4-6x FY16P/E. If this is so, SMG's value per share would be between USD4.70 and USD8.00.

MASTER ensures record 1Q17 profit. Most of the profits from *MASTER* would actually be booked in 1Q17 and not in 4Q16, due to the timing of the movie hitting the big screens. Also, as Spackman is not the movie's presenter or distributor, it would only be able to get a share of the movie's consolidated earnings after the screenings end. This also means that Spackman's earnings should spike in 1Q17, as most of the profits from *MASTER*, including its ancillary income (worldwide sales), would likely kick in by then. We expect *MASTER* to generate around USD5m of profit for the company.

BUY, as 2017 is an inflection point. We expect Spackman to bounce back into strong profitability in FY17. This would be driven by earnings from *MASTER* as well as the release of its next potential hit, *Golden Slumber*, and other movies slated for this year. In addition, it also raised SGD5.95m from issuing 38.1m new shares at SGD0.161 per share. With these proceeds, coupled with the income received from *MASTER*, it would be able to invest and produce more movies, going forward. In addition, Spackman would also continue to aggressively pursue similar strategic acquisitions to develop a more consistent revenue stream. As a result, we maintain BUY. Our TP is now slightly lower, at SGD0.27, mainly due to the dilution stemming from new shares issued. Our TP, premised on 18x FY17F P/E, is corroborated by a DCF valuation.

Forecasts and Valuations	Dec-15	Dec-16	Dec-17F	Dec-18F	Dec-19F
Total turnover (USDm)	17.8	14.5	47.5	37.0	37.7
Reported net profit (USDm)	(1.27)	(3.24)	4.93	5.58	6.33
Recurring net profit (USDm)	(1.62)	(3.24)	4.93	5.58	6.33
Recurring net profit growth (%)	(80.0)	100.2	0.0	13.2	13.4
Recurring EPS (USD)	(0.00)	(0.01)	0.01	0.01	0.01
DPS (USD)	na	na	0.001	0.001	0.001
Recurring P/E (x)	na	na	10.7	9.4	8.3
P/B (x)	3.01	3.83	3.24	2.47	1.95
P/CF (x)	na	9.61	9.99	8.22	8.01
Dividend Yield (%)	na	na	0.9	1.1	1.2
EV/EBITDA (x)	na	na	5.63	4.23	3.06
Return on average equity (%)	(8.1)	(24.1)	35.1	29.7	26.2
Net debt to equity	net cash				
Our vs consensus EPS (adjusted)					

Source: Company data, RHB

Analyst
Jarick Seet
+65 6232 3891
jarick.seet@rhbgroup.com





Financial Exhibits

Financial model updated on: 2017-03-03.

Asia Singapore Consumer Cyclical Spackman

Bloomberg SEG SP

Buy

Valuation basis

18x FY17F P/E, backed by DCF.

Key drivers

- i. Upcoming movies turning out to be successful;
- ii. Partnership deals.

Key risks

Reception of movies produced being directly linked to ticket sales.

Company Profile

Spackman Entertainment's businesses span theatrical motion pictures, documentaries, talent management as well as studio photography. With three film production labels at the core operations of the business, the company is primarily involved in producing, presenting and distributing motion pictures.

Financial summary	Dec-15	Dec-16	Dec-17F	Dec-18F	Dec-19F
Recurring EPS (USD)	(0.00)	(0.01)	0.01	0.01	0.01
EPS (USD)	(0.00)	(0.01)	0.01	0.01	0.01
DPS (USD)	0.000	0.000	0.001	0.001	0.001
BVPS (USD)	0.04	0.03	0.04	0.05	0.06
Weighted avg adjusted shares (m)	399	463	463	463	463

Valuation metrics	Dec-15	Dec-16	Dec-17F	Dec-18F	Dec-19F
Recurring P/E (x)	na	na	10.7	9.4	8.3
P/E (x)	na	na	10.7	9.4	8.3
P/B (x)	3.01	3.83	3.24	2.47	1.95
FCF Yield (%)	(42.7)	8.5	9.6	11.8	12.1
Dividend Yield (%)	0.0	0.0	0.9	1.1	1.2
EV/EBITDA (x)	na	na	5.63	4.23	3.06
EV/EBIT (x)	na	na	5.86	4.38	3.16

Income statement (USDm)	Dec-15	Dec-16	Dec-17F	Dec-18F	Dec-19F
Total turnover	17.8	14.5	47.5	37.0	37.7
Gross profit	7.8	1.3	8.8	9.4	10.2
EBITDA	(0.9)	(2.5)	6.4	7.2	8.1
Depreciation and amortisation	(0.1)	(0.2)	(0.2)	(0.2)	(0.2)
Operating profit	(1.0)	(2.7)	6.1	6.9	7.9
Net interest	(0.1)	(0.1)	(0.1)	(0.1)	(0.1)
Exceptional income - net	0.2	0.0	0.0	0.0	0.0
Pre-tax profit	(0.9)	(2.8)	6.0	6.8	7.7
Taxation	(0.4)	(0.4)	(1.1)	(1.2)	(1.4)
Recurring net profit	(1.6)	(3.2)	4.9	5.6	6.3

Cash flow (USDm)	Dec-15	Dec-16	Dec-17F	Dec-18F	Dec-19F
Change in working capital	(19.7)	8.4	(0.0)	0.4	(0.1)
Cash flow from operations	(16.6)	5.5	5.3	6.4	6.6
Capex	(2.8)	(1.0)	(0.2)	(0.2)	(0.2)
Cash flow from investing activities	(7.9)	(1.0)	(0.2)	(0.2)	(0.2)
Dividends paid	0.0	0.0	(0.5)	(0.6)	(0.6)
Cash flow from financing activities	16.7	(0.1)	0.4	0.3	(0.8)
Cash at beginning of period	12.2	4.1	8.5	13.9	20.4
Net change in cash	(7.7)	4.4	5.5	6.5	5.6
Ending balance cash	4.1	8.5	13.9	20.4	26.0

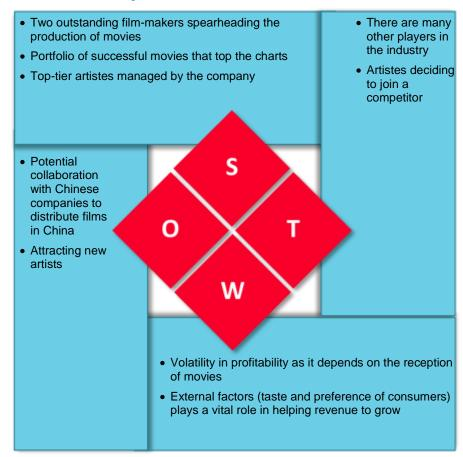
Balance sheet (USDm)	Dec-15	Dec-16	Dec-17F	Dec-18F	Dec-19F
Total cash and equivalents	11.0	15.4	20.8	27.3	32.9
Tangible fixed assets	3.3	4.1	4.1	4.0	4.0
Intangible assets	0.8	0.8	0.8	8.0	0.8
Total investments	3.6	3.6	3.6	3.6	3.6
Total other assets	1.8	1.8	1.8	1.8	1.8
Total assets	57.3	51.6	57.3	59.5	65.1
Short-term debt	3.1	3.1	4.1	5.1	5.1
Total long-term debt	2.0	2.0	2.0	2.0	2.0
Other liabilities	0.0	0.0	0.0	0.0	0.0
Total liabilities	40.6	38.1	39.4	36.5	36.5
Shareholders' equity	15.1	11.8	16.3	21.3	27.0
Minority interests	1.6	1.6	1.6	1.6	1.6
Total equity	16.7	13.5	17.9	22.9	28.6
Net debt	(5.9)	(10.3)	(14.7)	(20.2)	(25.8)
Total liabilities & equity	57.3	51.6	57.3	59.5	65.1

Key metrics	Dec-15	Dec-16	Dec-17F	Dec-18F	Dec-19F
Revenue growth (%)	13.9	(18.4)	227.5	(22.1)	1.9
Recurrent EPS growth (%)	(80.0)	72.4	0.0	13.2	13.4
Gross margin (%)	44.1	8.8	18.6	25.6	27.0
Operating EBITDA margin (%)	(5.1)	(17.6)	13.4	19.5	21.5
Net profit margin (%)	(7.2)	(22.3)	10.4	15.1	16.8
Capex/sales (%)	15.7	6.9	0.4	0.5	0.5
Interest cover (x)	(13.7)	(27.0)	50.4	49.0	55.5

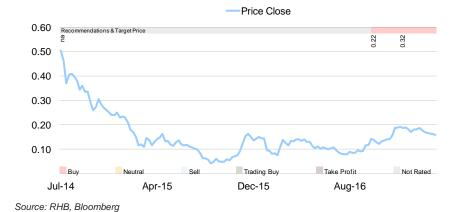
Source: Company data, RHB



SWOT Analysis



Recommendation Chart



Source: RHB, Bloomberg

Date	Recommendation	Target Price	Price
2017-01-08	Buy	0.32	0.19
2016-12-27	Buy	0.32	0.19
2016-10-12	Buy	0.22	0.11

Consumer Cyclical | Entertainment

RHB Guide to Investment Ratings

Buy: Share price may exceed 10% over the next 12 months

Trading Buy: Share price may exceed 15% over the next 3 months, however longer-term outlook remains uncertain

Neutral: Share price may fall within the range of +/- 10% over the next 12 months **Take Profit:** Target price has been attained. Look to accumulate at lower levels

Sell: Share price may fall by more than 10% over the next 12 months

Not Rated: Stock is not within regular research coverage

Investment Research Disclaimers

RHB has issued this report for information purposes only. This report is intended for circulation amongst RHB and its affiliates' clients generally or such persons as may be deemed eligible by RHB to receive this report and does not have regard to the specific investment objectives, financial situation and the particular needs of any specific person who may receive this report. This report is not intended, and should not under any circumstances be construed as, an offer or a solicitation of an offer to buy or sell the securities referred to herein or any related financial instruments.

This report may further consist of, whether in whole or in part, summaries, research, compilations, extracts or analysis that has been prepared by RHB's strategic, joint venture and/or business partners. No representation or warranty (express or implied) is given as to the accuracy or completeness of such information and accordingly investors should make their own informed decisions before relying on the same.

This report is not directed to, or intended for distribution to or use by, any person or entity who is a citizen or resident of or located in any locality, state, country or other jurisdiction where such distribution, publication, availability or use would be contrary to the applicable laws or regulations. By accepting this report, the recipient hereof (i) represents and warrants that it is lawfully able to receive this document under the laws and regulations of the jurisdiction in which it is located or other applicable laws and (ii) acknowledges and agrees to be bound by the limitations contained herein. Any failure to comply with these limitations may constitute a violation of applicable laws.

All the information contained herein is based upon publicly available information and has been obtained from sources that RHB believes to be reliable and correct at the time of issue of this report. However, such sources have not been independently verified by RHB and/or its affiliates and this report does not purport to contain all information that a prospective investor may require. The opinions expressed herein are RHB's present opinions only and are subject to change without prior notice. RHB is not under any obligation to update or keep current the information and opinions expressed herein or to provide the recipient with access to any additional information. Consequently, RHB does not guarantee, represent or warrant, expressly or impliedly, as to the adequacy, accuracy, reliability, fairness or completeness of the information and opinion contained in this report. Neither RHB (including its officers, directors, associates, connected parties, and/or employees) nor does any of its agents accept any liability for any direct, indirect or consequential losses, loss of profits and/or damages that may arise from the use or reliance of this research report and/or further communications given in relation to this report. Any such responsibility or liability is hereby expressly disclaimed.

Whilst every effort is made to ensure that statement of facts made in this report are accurate, all estimates, projections, forecasts, expressions of opinion and other subjective judgments contained in this report are based on assumptions considered to be reasonable and must not be construed as a representation that the matters referred to therein will occur. Different assumptions by RHB or any other source may yield substantially different results and recommendations contained on one type of research product may differ from recommendations contained in other types of research. The performance of currencies may affect the value of, or income from, the securities or any other financial instruments referenced in this report. Holders of depositary receipts backed by the securities discussed in this report assume currency risk. Past performance is not a guide to future performance. Income from investments may fluctuate. The price or value of the investments to which this report relates, either directly or indirectly, may fall or rise against the interest of investors.

This report does not purport to be comprehensive or to contain all the information that a prospective investor may need in order to make an investment decision. The recipient of this report is making its own independent assessment and decisions regarding any securities or financial instruments referenced herein. Any investment discussed or recommended in this report may be unsuitable for an investor depending on the investor's specific investment objectives and financial position. The material in this report is general information intended for recipients who understand the risks of investing in financial instruments. This report does not take into account whether an investment or course of action and any associated risks are suitable for the recipient. Any recommendations contained in this report must therefore not be relied upon as investment advice based on the recipient's personal circumstances. Investors should make their own independent evaluation of the information contained herein, consider their own investment objective, financial situation and particular needs and seek their own financial, business, legal, tax and other advice regarding the appropriateness of investing in any securities or the investment strategies discussed or recommended in this report.

This report may contain forward-looking statements which are often but not always identified by the use of words such as "believe", "estimate", "intend" and "expect" and statements that an event or result "may", "will" or "might" occur or be achieved and other similar expressions. Such forward-looking statements are based on assumptions made and information currently available to RHB and are subject to known and unknown risks, uncertainties and other factors which may cause the actual results, performance or achievement to be materially different from any future results, performance or achievement, expressed or implied by such forward-looking statements. Caution should be taken with respect to such statements and recipients of this



Singapore Company Update

Consumer Cyclical | Entertainment

report should not place undue reliance on any such forward-looking statements. RHB expressly disclaims any obligation to update or revise any forward-looking statements, whether as a result of new information, future events or circumstances after the date of this publication or to reflect the occurrence of unanticipated events.

The use of any website to access this report electronically is done at the recipient's own risk, and it is the recipient's sole responsibility to take precautions to ensure that it is free from viruses or other items of a destructive nature. This report may also provide the addresses of, or contain hyperlinks to, websites. RHB takes no responsibility for the content contained therein. Such addresses or hyperlinks (including addresses or hyperlinks to RHB own website material) are provided solely for the recipient's convenience. The information and the content of the linked site do not in any way form part of this report. Accessing such website or following such link through the report or RHB website shall be at the recipient's own risk.

This report may contain information obtained from third parties. Third party content providers do not guarantee the accuracy, completeness, timeliness or availability of any information and are not responsible for any errors or omissions (negligent or otherwise), regardless of the cause, or for the results obtained from the use of such content. Third party content providers give no express or implied warranties, including, but not limited to, any warranties of merchantability or fitness for a particular purpose or use. Third party content providers shall not be liable for any direct, indirect, incidental, exemplary, compensatory, punitive, special or consequential damages, costs, expenses, legal fees, or losses (including lost income or profits and opportunity costs) in connection with any use of their content.

The research analysts responsible for the production of this report hereby certifies that the views expressed herein accurately and exclusively reflect his or her personal views and opinions about any and all of the issuers or securities analysed in this report and were prepared independently and autonomously. The research analysts that authored this report are precluded by RHB in all circumstances from trading in the securities or other financial instruments referenced in the report, or from having an interest in the company(ies) that they cover.

RHB and/or its affiliates and/or their directors, officers, associates, connected parties and/or employees, may have, or have had, interests in the securities or qualified holdings, in subject company(ies) mentioned in this report or any securities related thereto and may from time to time add to or dispose of, or may be materially interested in, any such securities. Further, RHB and/or its affiliates may have, or have had, business relationships with the subject company(ies) mentioned in this report and may from time to time seek to provide investment banking or other services to the subject company(ies) referred to in this research report. As a result, investors should be aware that a conflict of interest may exist.

The contents of this report is strictly confidential and may not be copied, reproduced, published, distributed, transmitted or passed, in whole or in part, to any other person without the prior express written consent of RHB and/or its affiliates. This report has been delivered to RHB and its affiliates' clients for information purposes only and upon the express understanding that such parties will use it only for the purposes set forth above. By electing to view or accepting a copy of this report, the recipients have agreed that they will not print, copy, videotape, record, hyperlink, download, or otherwise attempt to reproduce or re-transmit (in any form including hard copy or electronic distribution format) the contents of this report. RHB and/or its affiliates accepts no liability whatsoever for the actions of third parties in this respect.

The contents of this report are subject to copyright. Please refer to Restrictions on Distribution below for information regarding the distributors of this report. Recipients must not reproduce or disseminate any content or findings of this report without the express permission of RHB and the distributors.

The securities mentioned in this publication may not be eligible for sale in some states or countries or certain categories of investors. The recipient of this report should have regard to the laws of the recipient's place of domicile when contemplating transactions in the securities or other financial instruments referred to herein. The securities discussed in this report may not have been registered in such jurisdiction. Without prejudice to the foregoing, the recipient is to note that additional disclaimers, warnings or qualifications may apply based on geographical location of the person or entity receiving this report.

RESTRICTIONS ON DISTRIBUTION

Malaysia

This report is issued and distributed in Malaysia by RHB Research Institute Sdn Bhd. The views and opinions in this report are our own as of the date hereof and is subject to change. If the Financial Services and Markets Act of the United Kingdom or the rules of the Financial Conduct Authority apply to a recipient, our obligations owed to such recipient therein are unaffected. RHB Research Institute Sdn Bhd has no obligation to update its opinion or the information in this report.

Thailand

This report is issued and distributed in the Kingdom of Thailand by RHB Securities (Thailand) PCL, a licensed securities company that is authorised by the Ministry of Finance, regulated by the Securities and Exchange Commission of Thailand and is a member of the Stock Exchange of Thailand. The Thai Institute of Directors Association has disclosed the Corporate Governance Report of Thai Listed Companies made pursuant to the policy of the Securities and Exchange Commission of Thailand. RHB Securities (Thailand) PCL does not endorse, confirm nor certify the result of the Corporate Governance Report of Thai Listed Companies.



Consumer Cyclical | Entertainment

Indonesia

This report is issued and distributed in Indonesia by PT RHB Securities Indonesia. This research does not constitute an offering document and it should not be construed as an offer of securities in Indonesia. Any securities offered or sold, directly or indirectly, in Indonesia or to any Indonesian citizen or corporation (wherever located) or to any Indonesian resident in a manner which constitutes a public offering under Indonesian laws and regulations must comply with the prevailing Indonesian laws and regulations.

Singapore

This report is issued and distributed in Singapore by RHB Research Institute Singapore Pte Ltd and it may only be distributed in Singapore to accredited investors, expert investors and institutional investors as defined in the Financial Advisers Regulations and the Securities and Futures Act (Chapter 289), as amended from time to time. By virtue of distribution to these categories of investors, RHB Research Institute Singapore Pte Ltd and its representatives are not required to comply with Section 36 of the Financial Advisers Act (Chapter 110) (Section 36 relates to disclosure of RHB Research Institute Singapore Pte Ltd 's interest and/or its representative's interest in securities). Recipients of this report in Singapore may contact RHB Research Institute Singapore Pte Ltd in respect of any matter arising from or in connection with the report.

RHB Securities Singapore Pte. Ltd. is the Sub-placement agent for the new shares issued of Spackman Entertainment Group listed on 22 March 2017

Hong Kong

This report is issued and distributed in Hong Kong by RHB Securities Hong Kong Limited (興業金融證券有限公司) (CE No.: ADU220) ("RHBSHK") which is licensed in Hong Kong by the Securities and Futures Commission for Type 1 (dealing in securities) and Type 4 (advising on securities) regulated activities. Any investors wishing to purchase or otherwise deal in the securities covered in this report should contact RHB Securities Hong Kong Limited.

United States

This report was prepared by RHB and is being distributed solely and directly to "major" U.S. institutional investors as defined under, and pursuant to, the requirements of Rule 15a-6 under the U.S. Securities and Exchange Act of 1934, as amended (the "Exchange Act"). RHB is not registered as a broker-dealer in the United States and does not offer brokerage services to U.S. persons. Any order for the purchase or sale of the securities discussed herein that are listed on Bursa Malaysia Securities Berhad must be placed with and through Auerbach Grayson ("AG"). Any order for the purchase or sale of all other securities discussed herein must be placed with and through such other registered U.S. broker-dealer as appointed by RHB from time to time as required by the Exchange Act Rule 15a-6.

This report is confidential and not intended for distribution to, or use by, persons other than the recipient and its employees, agents and advisors, as applicable.

Additionally, where research is distributed via Electronic Service Provider, the analysts whose names appear in this report are not registered or qualified as research analysts in the United States and are not associated persons of Auerbach Grayson AG or such other registered U.S. broker-dealer as appointed by RHB from time to time and therefore may not be subject to any applicable restrictions under Financial Industry Regulatory Authority ("FINRA") rules on communications with a subject company, public appearances and personal trading.

Investing in any non-U.S. securities or related financial instruments discussed in this research report may present certain risks. The securities of non-U.S. issuers may not be registered with, or be subject to the regulations of, the U.S. Securities and Exchange Commission. Information on non-U.S. securities or related financial instruments may be limited. Foreign companies may not be subject to audit and reporting standards and regulatory requirements comparable to those in the United States.

The financial instruments discussed in this report may not be suitable for all investors.

Transactions in foreign markets may be subject to regulations that differ from or offer less protection than those in the United States.

OWNERSHIP AND MATERIAL CONFLICTS OF INTEREST

Malaysia

RHB does not have qualified shareholding (1% or more) in the subject company (ies) covered in this report except for:

a) -

RHB and/or its subsidiaries are not liquidity providers or market makers for the subject company (ies) covered in this report except for:

a) -

RHB and/or its subsidiaries have not participated as a syndicate member in share offerings and/or bond issues in securities covered in this report in the last 12 months except for:

a) -



Consumer Cyclical | Entertainment

RHB has not provided investment banking services to the company/companies covered in this report in the last 12 months except for:

a) -

Thailand

RHB Securities (Thailand) PCL and/or its directors, officers, associates, connected parties and/or employees, may have, or have had, interests and/or commitments in the securities in subject company(ies) mentioned in this report or any securities related thereto. Further, RHB Securities (Thailand) PCL may have, or have had, business relationships with the subject company(ies) mentioned in this report. As a result, investors should exercise their own judgment carefully before making any investment decisions.

Indonesia

PT RHB Securities Indonesia is not affiliated with the subject company(ies) covered in this report both directly or indirectly as per the definitions of affiliation above.

Pursuant to the Capital Market Law (Law Number 8 Year 1995) and the supporting regulations thereof, what constitutes as affiliated parties are as follows:

- 1. Familial relationship due to marriage or blood up to the second degree, both horizontally or vertically;
- 2. Affiliation between parties to the employees, Directors or Commissioners of the parties concerned;
- 3. Affiliation between 2 companies whereby one or more member of the Board of Directors or the Commissioners are the same;
- 4. Affiliation between the Company and the parties, both directly or indirectly, controlling or being controlled by the Company;
- 5. Affiliation between 2 companies which are controlled, directly or indirectly, by the same party; or
- 6. Affiliation between the Company and the main Shareholders.

PT RHB Securities Indonesia is not an insider as defined in the Capital Market Law and the information contained in this report is not considered as insider information prohibited by law.

Insider means:

- a. a commissioner, director or employee of an Issuer or Public Company;
- b. a substantial shareholder of an Issuer or Public Company;
- c. an individual, who because of his position or profession, or because of a business relationship with an Issuer or Public Company, has access to inside information; and
- d. an individual who within the last six months was a Person defined in letters a, b or c, above.

Singapore

RHB Research Institute Singapore Pte Ltd and/or its subsidiaries and/or associated companies do not make a market in any securities covered in this report, except for:

(a) -

The staff of RHB Research Institute Singapore Pte Ltd and its subsidiaries and/or its associated companies do not serve on any board or trustee positions of any issuer whose securities are covered in this report, except for:

(a) -

RHB Research Institute Singapore Pte Ltd and/or its subsidiaries and/or its associated companies do not have and have not within the last 12 months had any corporate finance advisory relationship with the issuer of the securities covered in this report or any other relationship (including a shareholding of 1% or more in the securities covered in this report) that may create a potential conflict of interest, except for:

(a) Spackman Entertainment Group

Hong Kong

RHBSHK or any of its group companies may have financial interests in in relation to an issuer or a new listing applicant (as the case may be) the securities in respect of which are reviewed in the report, and such interests aggregate to an amount equal to or more than (a) 1% of the subject company's market capitalization (in the case of an issuer as defined under paragraph 16 of the Code of Conduct for Persons Licensed by or Registered with the Securities and Futures Commission (the "Code of Conduct"); and/or (b) an amount equal to or more than 1% of the subject company's issued share capital, or issued units, as applicable (in the case of a new listing applicant as defined in the Code of Conduct). Further, the analysts named in this report or their associates



Singapore Company Update

Consumer Cyclical | Entertainment

may have financial interests in relation to an issuer or a new listing applicant (as the case may be) in the securities which are reviewed in the report.

RHBSHK or any of its group companies may make a market in the securities covered by this report.

RHBSHK or any of its group companies may have analysts or their associates, individual(s) employed by or associated with RHBSHK or any of its group companies serving as an officer of the company or any of the companies covered by this report.

RHBSHK or any of its group companies may have received compensation or a mandate for investment banking services to the company or any of the companies covered by this report within the past 12 months.

Note: The reference to "group companies" above refers to a group company of RHBSHK that carries on a business in Hong Kong in (a) investment banking; (b) proprietary trading or market making; or (c) agency broking, in relation to securities listed or traded on The Stock Exchange of Hong Kong Limited.

Kuala Lumpur

Hong Kong

Singapore

RHB Research Institute Sdn Bhd Level 3A, Tower One, RHB Centre Jalan Tun Razak Kuala Lumpur 50400 Malaysia

Tel: +(60) 3 9280 8888 Fax: +(60) 3 9200 2216 RHB Securities Hong Kong Ltd. 12th Floor

World-Wide House 19 Des Voeux Road Central, Hong Kong Tel: +(852) 2525 1118

Fax: +(852) 2810 0908

RHB Research Institute Singapore

Pte Ltd. 10 Collyer Quay #09-08 Ocean Financial Centre Singapore 049315

Tel: +(65) 6533 1818 Fax: +(65) 6532 6211

Jakarta

Shanghai

Bangkok

PT RHB Securities Indonesia

Wisma Mulia, 20th Floor Jl. Jenderal Gatot Subroto No. 42 Jakarta 12710, Indonesia Tel: +(6221) 2783 0888

Fax: +(6221) 2783 0777

RHB (China) Investment Advisory Co. Ltd.

Suite 4005, CITIC Square 1168 Nanjing West Road Shanghai 20041 China

Tel: +(8621) 6288 9611 Fax: +(8621) 6288 9633 **RHB Securities (Thailand) PCL**

10th Floor, Sathorn Square Office Tower 98. North Sathorn Road, Silom Bangrak, Bangkok 10500 Thailand

Tel: +(66) 2 862 9999 Fax: +(66) 2 862 9799

