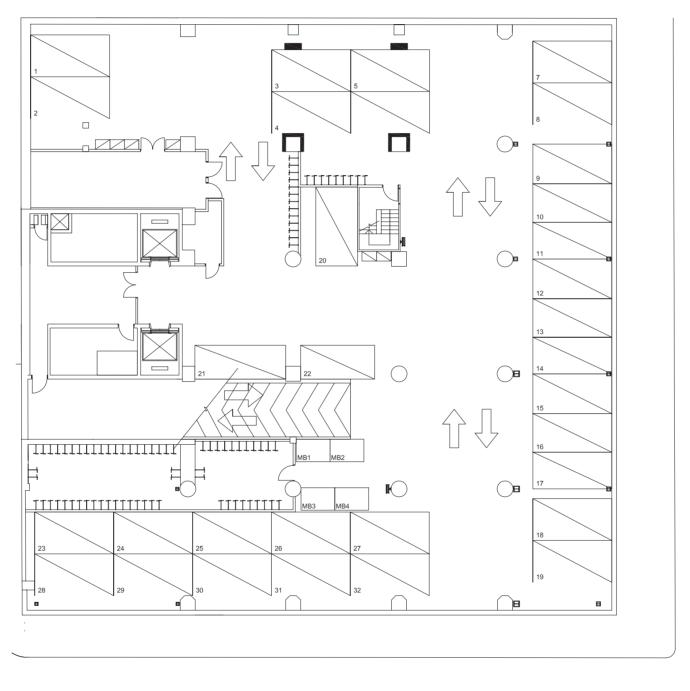


#### WILLIAM STREET RESIDENCES TYPICAL FLOORPLATE BASEMENT





WILLIAM STREET

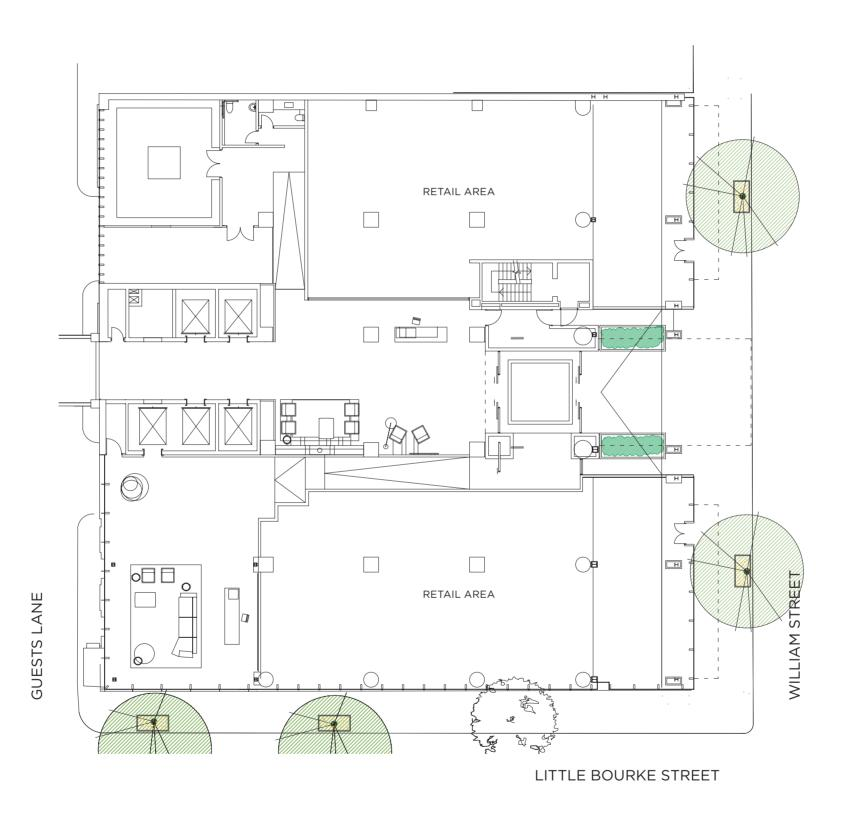
LITTLE BOURKE STREET

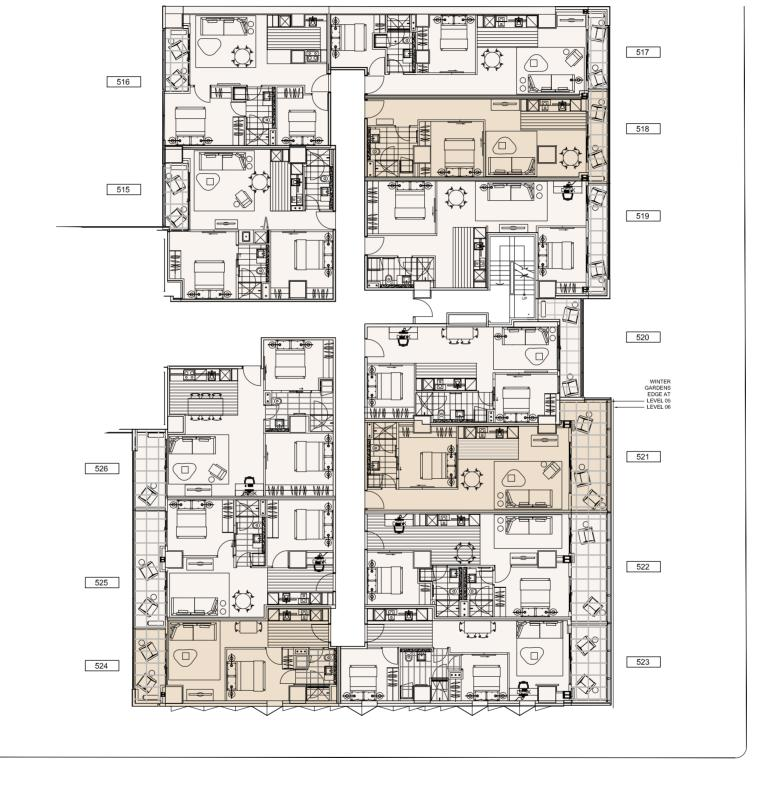




3/11/11 9:25:37 AM 10134\_HENA\_199\_William\_sales\_pres\_text\_FA3.indd 4





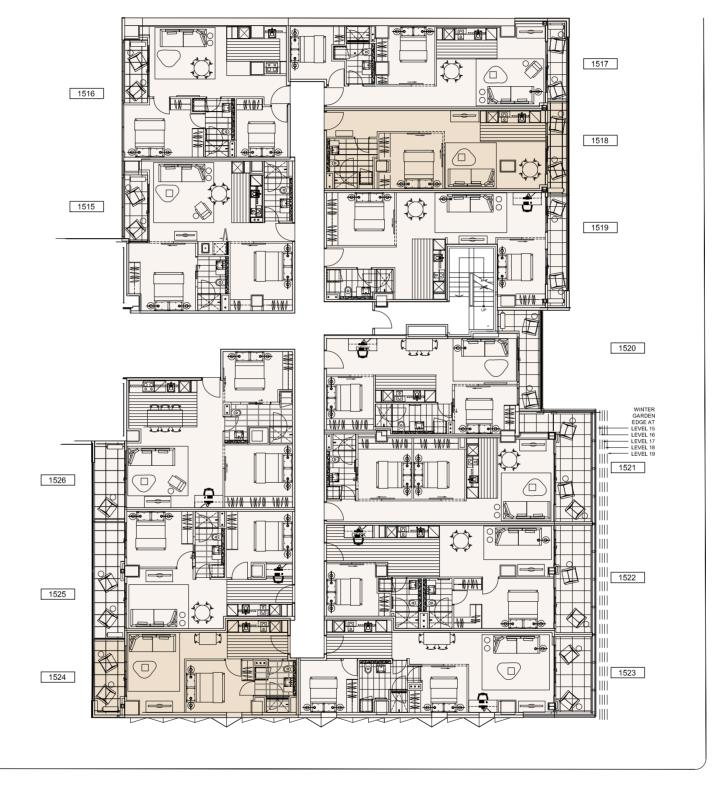


LITTLE BOURKE STREET

10134\_HENA\_199\_William\_sales\_pres\_text\_FA3.indd 6 3/11/11 9:25:38 AM

WILLIAM STREET

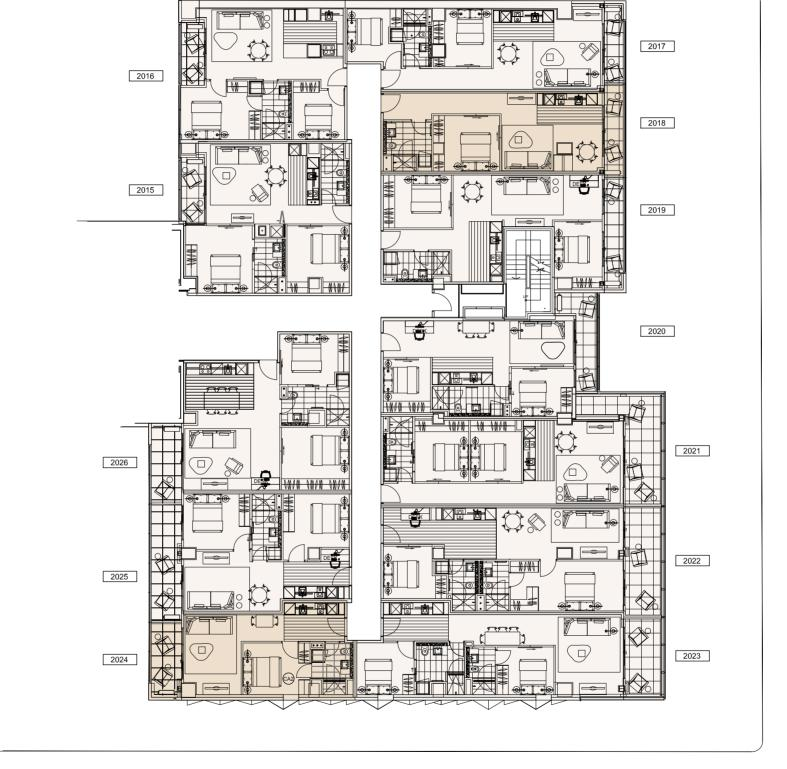
LITTLE BOURKE STREET



**WILLIAM STREET** 

LITTLE BOURKE STREET

10134\_HENA\_199\_William\_sales\_pres\_text\_FA3.indd 6 3/11/11 9:25:38 AM

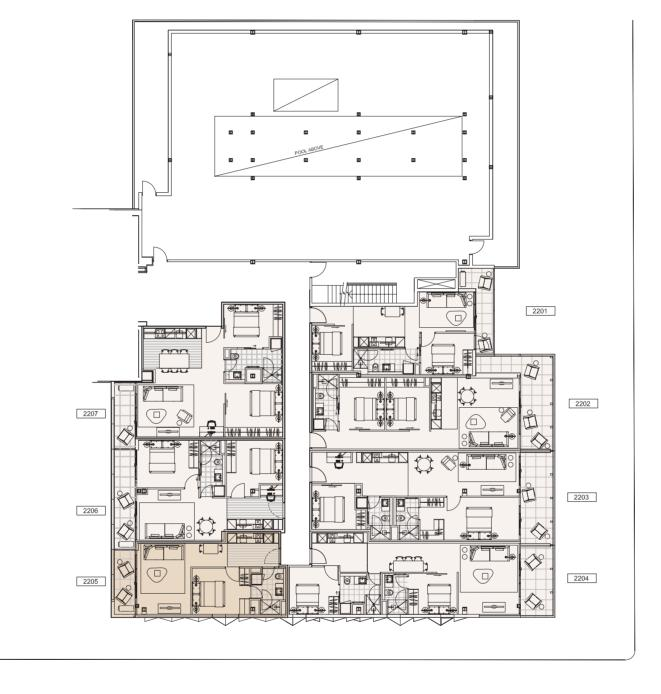


LITTLE BOURKE STREET

WILLIA

LITTLE BOURKE STREET



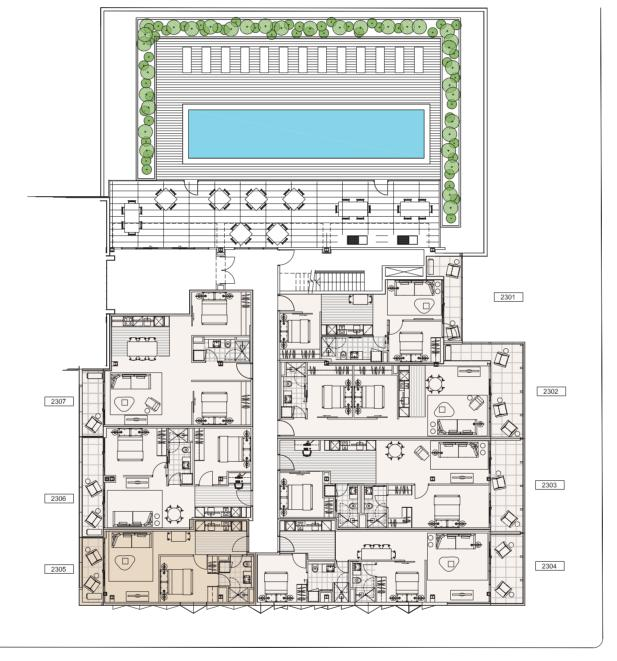


WILLIAM STREET

LITTLE BOURKE STREET

3/11/11 9:25:42 AM 10134\_HENA\_199\_William\_sales\_pres\_text\_FA3.indd 11





LITTLE BOURKE STREET

WILLIAM STREET

10134\_HENA\_199\_William\_sales\_pres\_text\_FA3.indd 12 3/11/11 9:25:42 AM

LVL 05-21

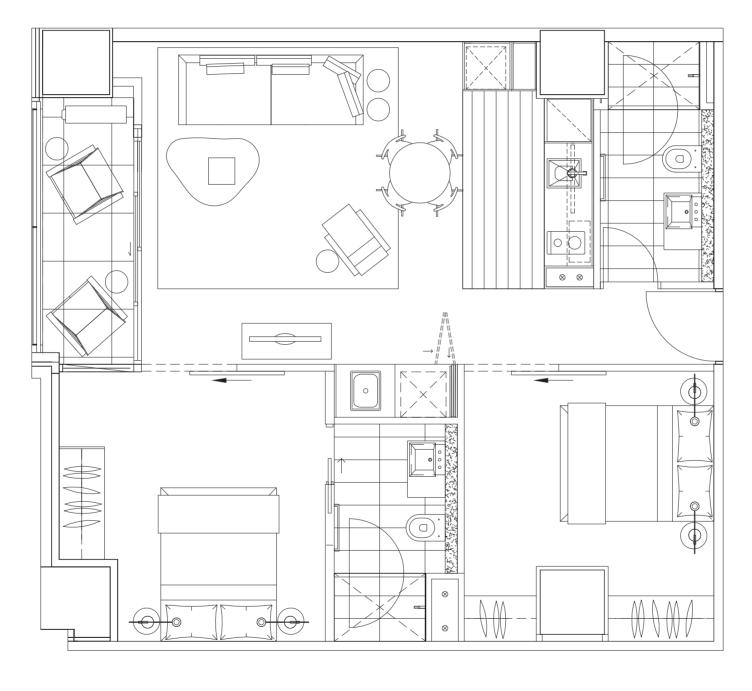
APT 515-2115

2 BEDROOM 2 BATHROOM

FLOOR AREA 67.7 SQM

BALCONY AREA 6.3 SQM

TOTAL AREA 74.0 SQM





All drawings, layouts and area calculations are indicative only and are subject to approval by relevant authority and alterations due to design development. Areas calculated in accordance with plan method of measurement for residential property. Furniture is indicative for display purposes only.

LVL 04-21

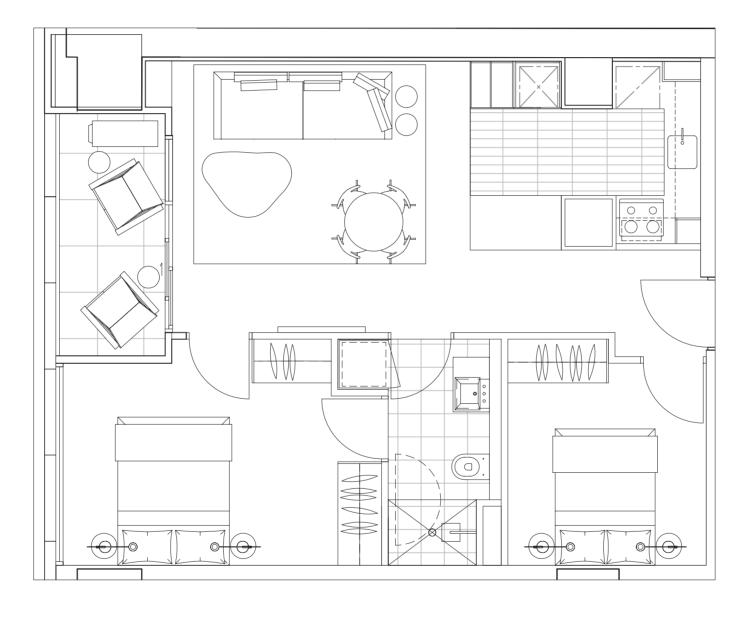
#### APT 416-2116

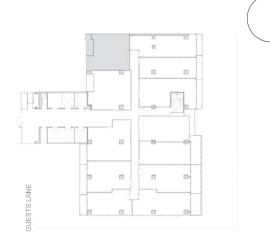
2 BEDROOM 1 BATHROOM

FLOOR AREA 60.7 SQM

BALCONY AREA 6.4 SQM

TOTAL AREA 67.1 SQM





All drawings, layouts and area calculations are indicative only and are subject to approval by relevant authority and alterations due to design development. Areas calculated in accordance with plan method of measurement for residential property. Furniture is indicative for display purposes only.

LVL 04-21

#### **APT 417-2117**

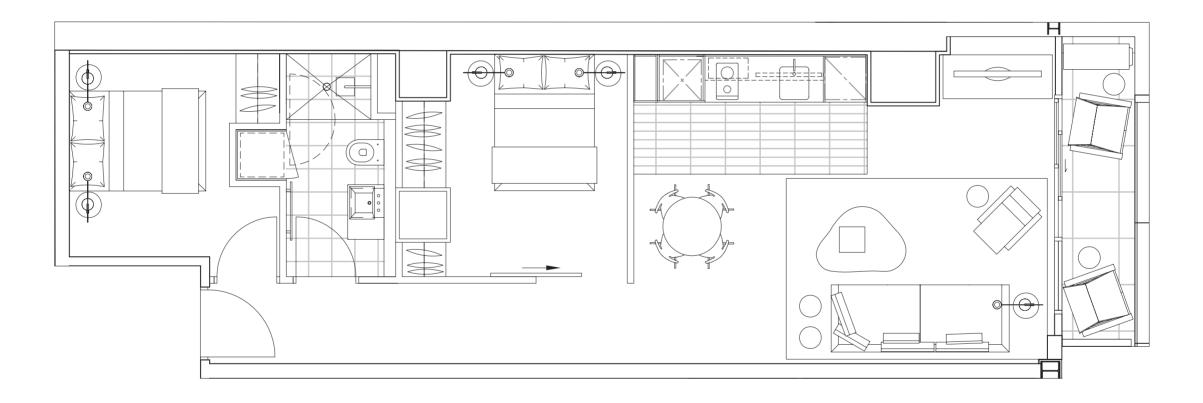
2 BEDROOM 1 BATHROOM

FLOOR AREA 63.0 SQM

BALCONY AREA 5.3 SQM

TOTAL AREA 68.3 SQM





All drawings, layouts and area calculations are indicative only and are subject to approval by relevant authority and alterations due to design development. Areas calculated in accordance with plan method of measurement for residential property. Furniture is indicative for display purposes only.

LVL 04-21

#### **APT 418-2118**

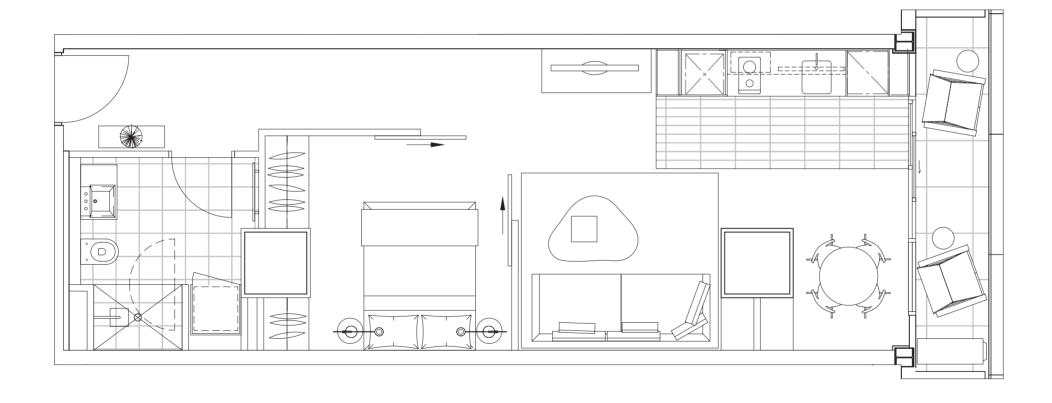
1 BEDROOM 1 BATHROOM

FLOOR AREA 51.1 SQM

BALCONY AREA 5.9 SQM

TOTAL AREA 57.0 SQM





All drawings, layouts and area calculations are indicative only and are subject to approval by relevant authority and alterations due to design development. Areas calculated in accordance with plan method of measurement for residential property. Furniture is indicative for display purposes only.

LVL 04-20

#### **APT 419-2019**

2 BEDROOM 1 STUDY

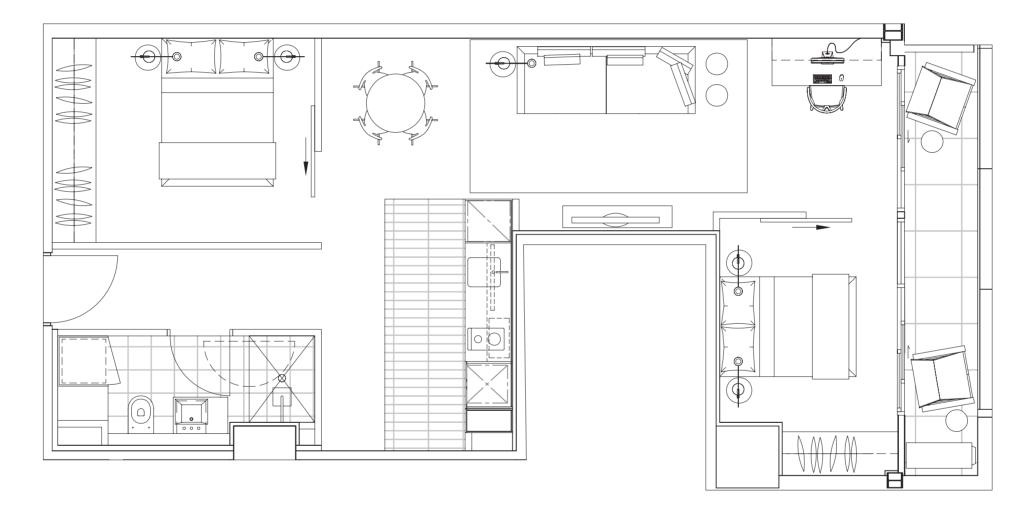
1 BATHROOM

FLOOR AREA 62.1 SQM

BALCONY AREA 7.3 SQM

TOTAL AREA 69.4 SQM





All drawings, layouts and area calculations are indicative only and are subject to approval by relevant authority and alterations due to design development. Areas calculated in accordance with plan method of measurement for residential property. Furniture is indicative for display purposes only.

LVL 04-20

#### **APT 420-2020**

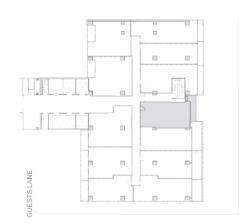
2 BEDROOM 1 STUDY

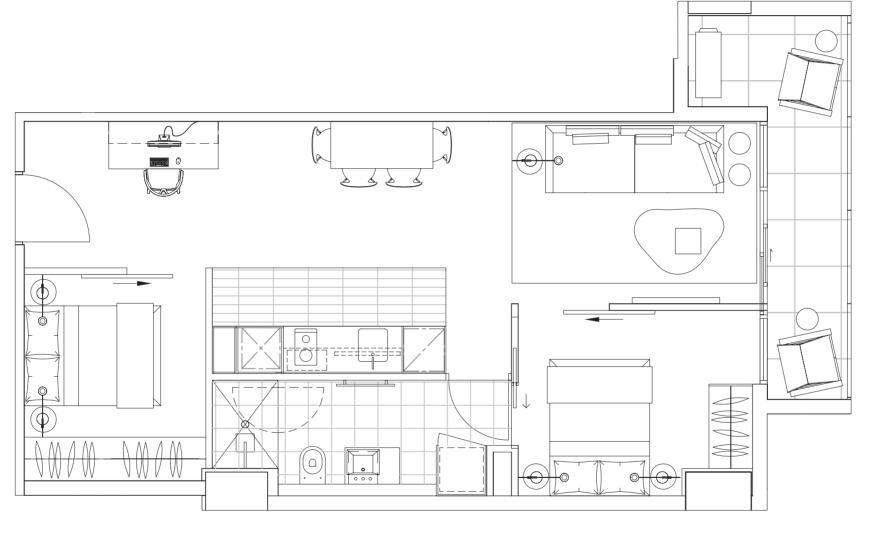
1 BATHROOM

FLOOR AREA 54.3 SQM

BALCONY AREA 7.5 SQM

TOTAL AREA 61.8 SQM





All drawings, layouts and area calculations are indicative only and are subject to approval by relevant authority and alterations due to design development. Areas calculated in accordance with plan method of measurement for residential property. Furniture is indicative for display purposes only.

LVL 04-06

#### **APT 421-621**

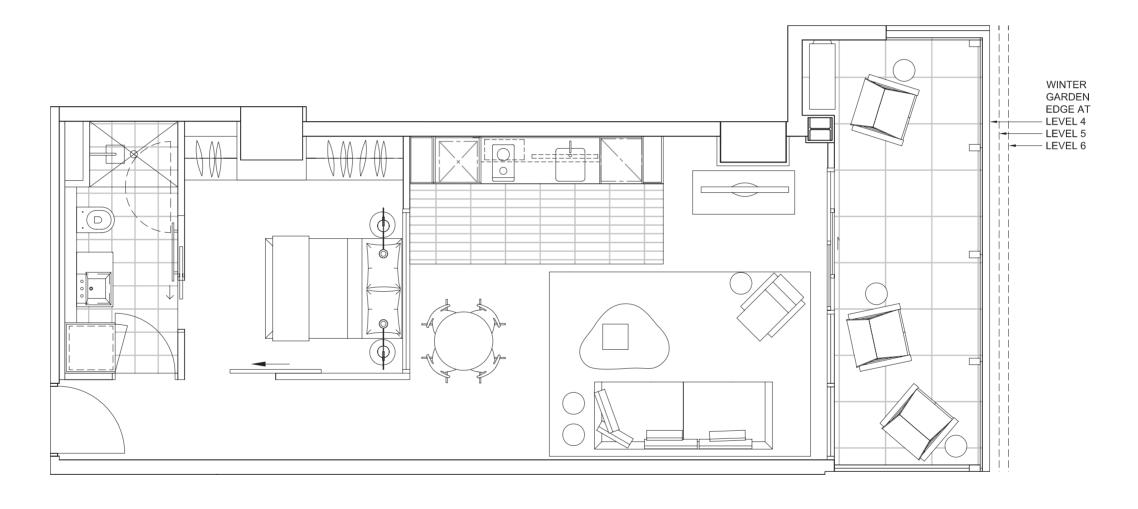
1 BEDROOM 1 BATHROOM

FLOOR AREA 50.5-51.8 SQM

WINTER GARDEN AREA 13.2-13.6 SQM

TOTAL AREA 63.0-65.4 SQM





All drawings, layouts and area calculations are indicative only and are subject to approval by relevant authority and alterations due to design development. Areas calculated in accordance with plan method of measurement for residential property. Furniture is indicative for display purposes only.

LVL 04-06

#### **APT 422-622**

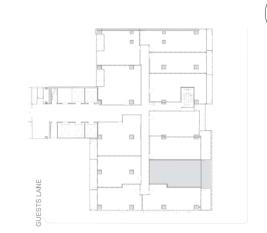
2 BEDROOM 1 STUDY

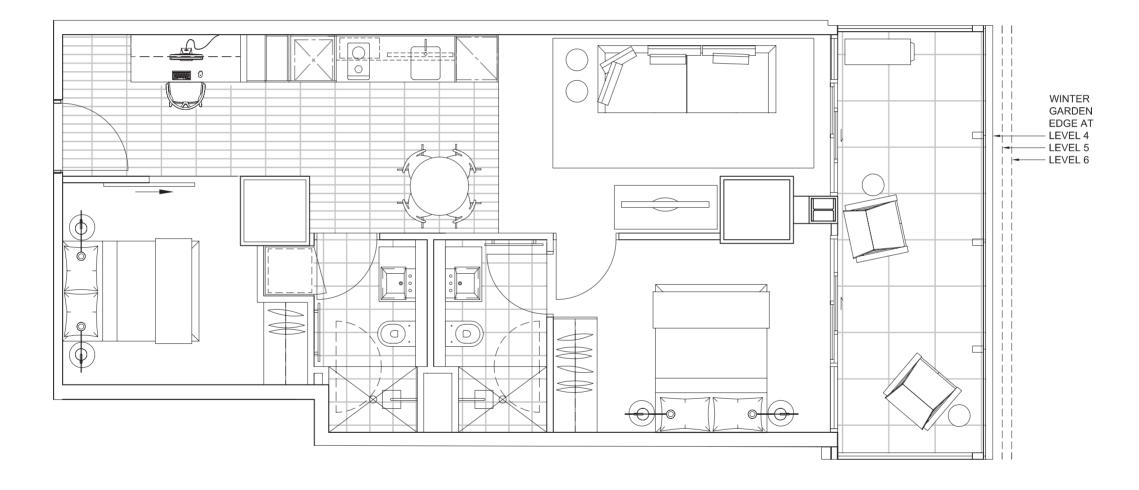
2 BATHROOM

FLOOR AREA 57.6-59.8 SQM

WINTER GARDEN AREA 12.5 SQM

TOTAL AREA 70.1-72.3 SQM





All drawings, layouts and area calculations are indicative only and are subject to approval by relevant authority and alterations due to design development. Areas calculated in accordance with plan method of measurement for residential property. Furniture is indicative for display purposes only.

LVL 04-06

#### **APT 423-623**

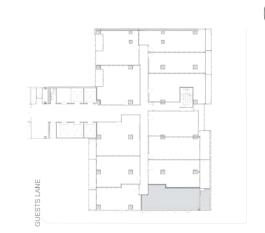
2 BEDROOM 1 STUDY

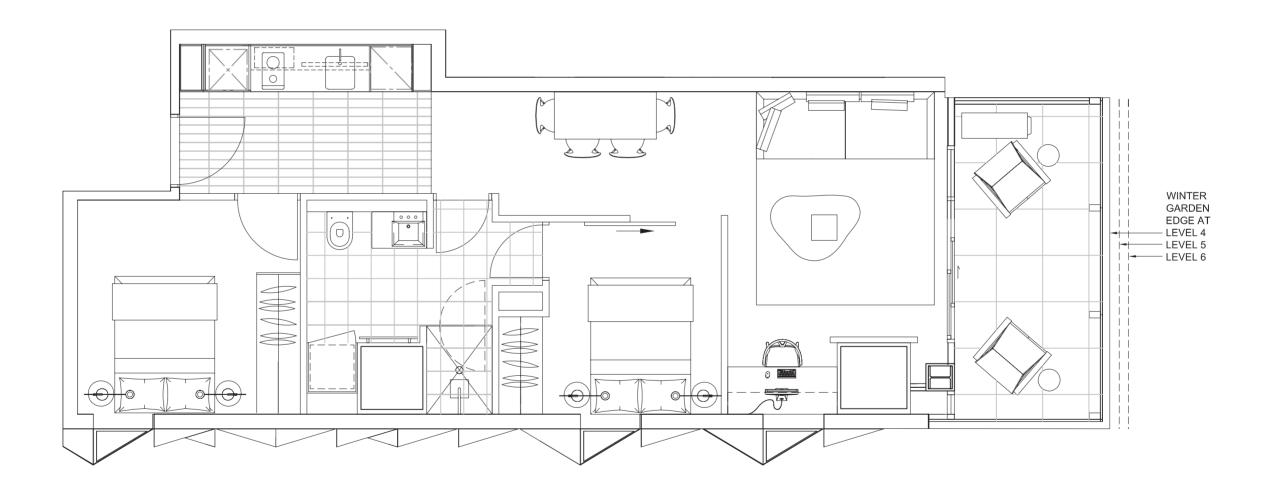
1 STUDY 1 BATHROOM

FLOOR AREA 57.0-58.8 SQM

WINTER GARDEN AREA 9.6 SQM

TOTAL AREA 66.6-68.4 SQM





All drawings, layouts and area calculations are indicative only and are subject to approval by relevant authority and alterations due to design development. Areas calculated in accordance with plan method of measurement for residential property. Furniture is indicative for display purposes only.

LVL 04-23

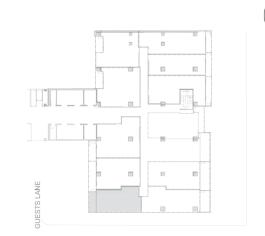
# APT 424-2124, 2205, 2305

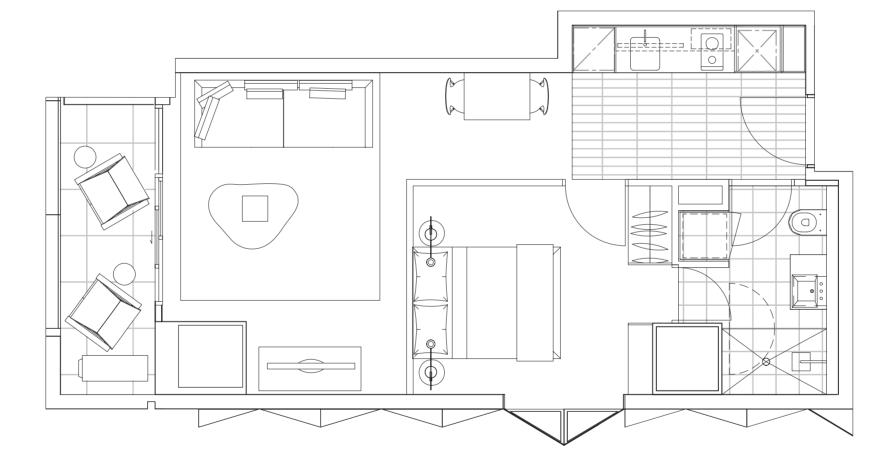
1 BEDROOM 1 BATHROOM

FLOOR AREA 46.2 SQM

BALCONY AREA 6.3 SQM

TOTAL AREA 52.5 SQM





All drawings, layouts and area calculations are indicative only and are subject to approval by relevant authority and alterations due to design development. Areas calculated in accordance with plan method of measurement for residential property. Furniture is indicative for display purposes only.

10134\_HENA\_199\_William\_sales\_pres\_text\_FA3.indd 22 3/11/11 9:25:47 AM

LVL 04-23

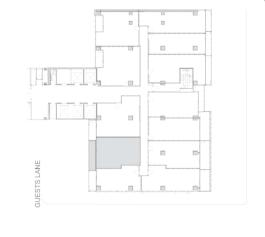
### APT 425-2125, 2206, 2306

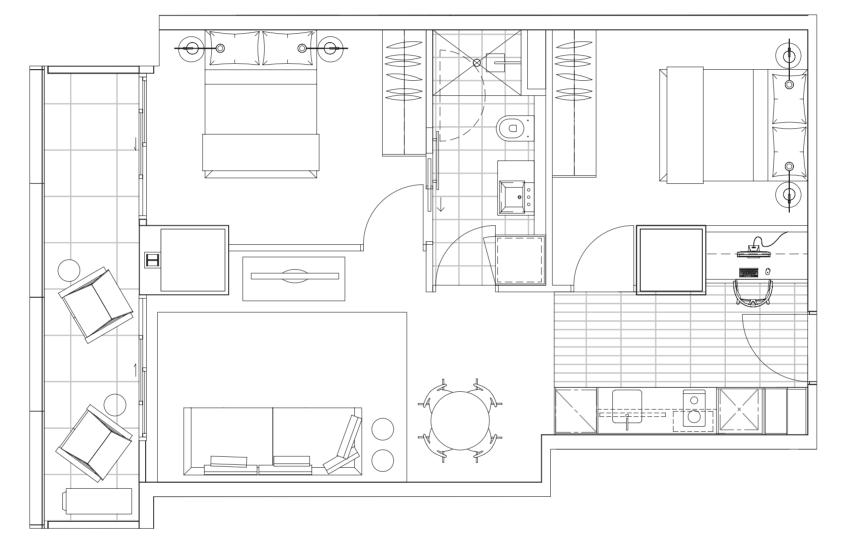
2 BEDROOM 1 STUDY 1 BATHROOM

FLOOR AREA 57.1 SQM

BALCONY AREA 9.4 SQM

TOTAL AREA 66.5 SQM





All drawings, layouts and area calculations are indicative only and are subject to approval by relevant authority and alterations due to design development. Areas calculated in accordance with plan method of measurement for residential property. Furniture is indicative for display purposes only.

LVL 04-22

# APT 426-2126, 2207

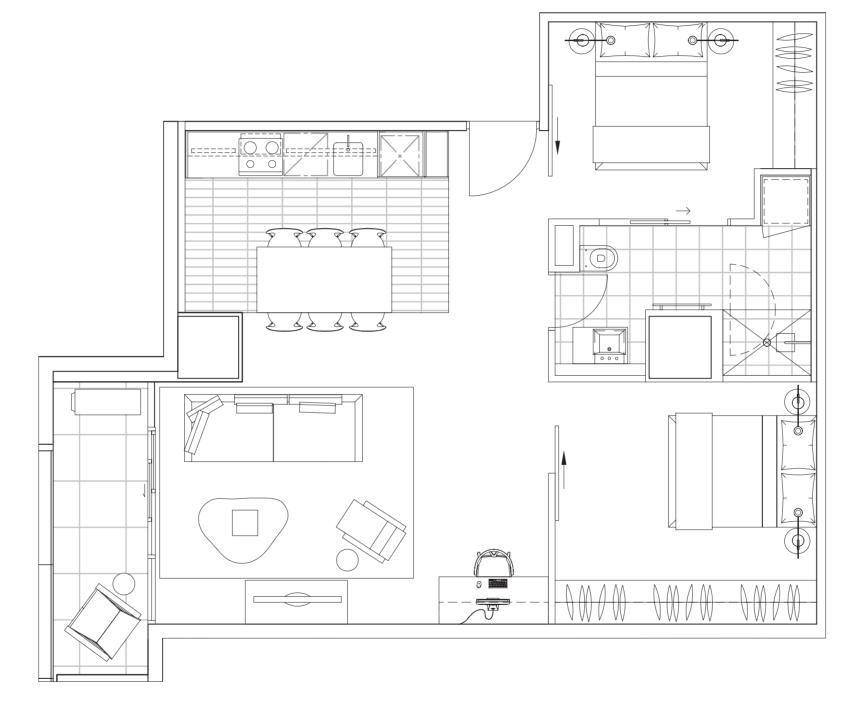
2 BEDROOM 1 STUDY

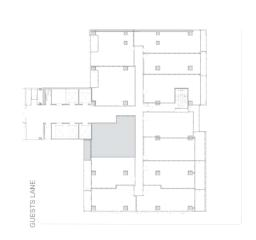
1 BATHROOM

FLOOR AREA 69.4 SQM

BALCONY AREA 6.3 SQM

TOTAL AREA 75.7 SQM





All drawings, layouts and area calculations are indicative only and are subject to approval by relevant authority and alterations due to design development. Areas calculated in accordance with plan method of measurement for residential property. Furniture is indicative for display purposes only.

10134\_HENA\_199\_William\_sales\_pres\_text\_FA3.indd 24 3/11/11 9:25:47 AM

LVL 07-14

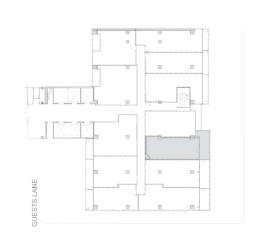
#### **APT 721-1421**

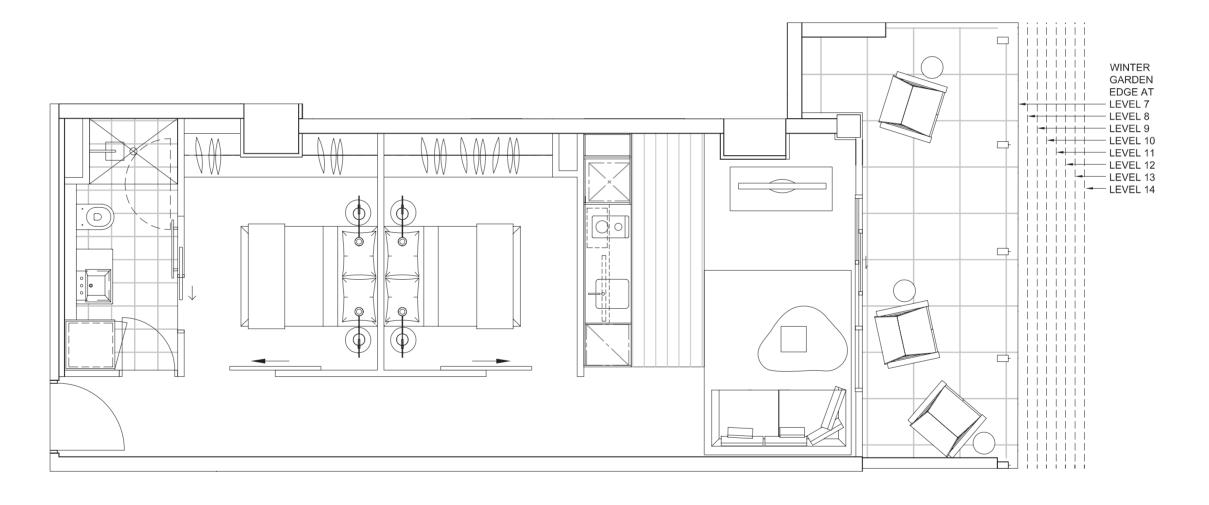
2 BEDROOM 1 BATHROOM

FLOOR AREA 52.4-56.8 SQM

WINTER GARDEN AREA 13.7-14.8 SQM

TOTAL AREA 66.1-71.6 SQM





All drawings, layouts and area calculations are indicative only and are subject to approval by relevant authority and alterations due to design development. Areas calculated in accordance with plan method of measurement for residential property. Furniture is indicative for display purposes only.

LVL 07-14

#### **APT 722-1422**

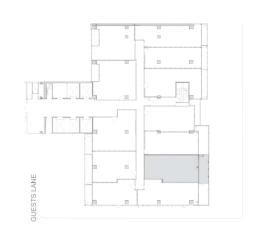
2 BEDROOM 1 STUDY

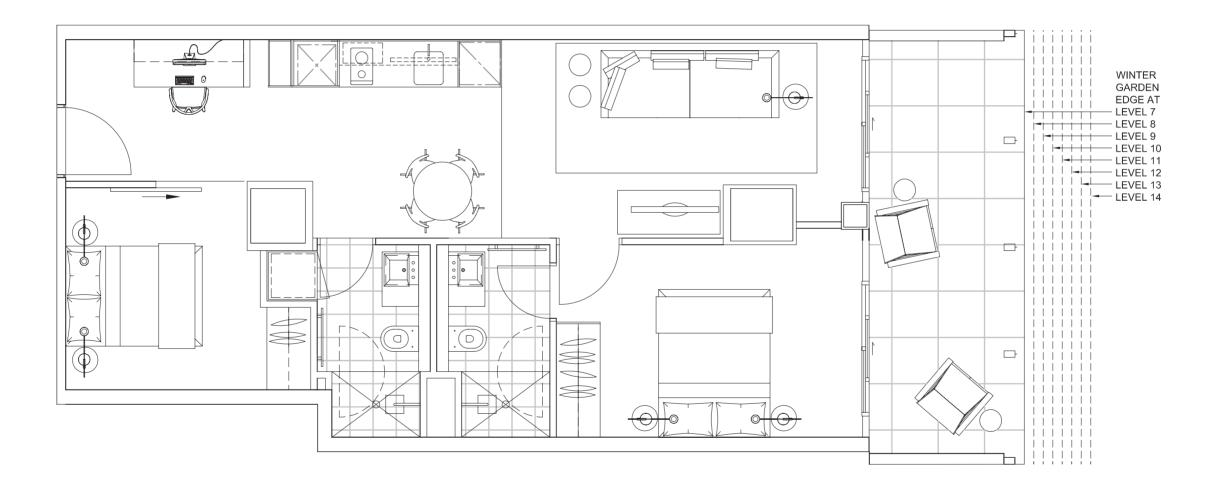
2 BATHROOM

FLOOR AREA 60.6-65.7 SQM

WINTER GARDEN AREA 12.5 SQM

TOTAL AREA 73.1-78.2 SQM





All drawings, layouts and area calculations are indicative only and are subject to approval by relevant authority and alterations due to design development. Areas calculated in accordance with plan method of measurement for residential property. Furniture is indicative for display purposes only.

LVL 07-14

#### **APT 723-1423**

2 BEDROOM 1 STUDY

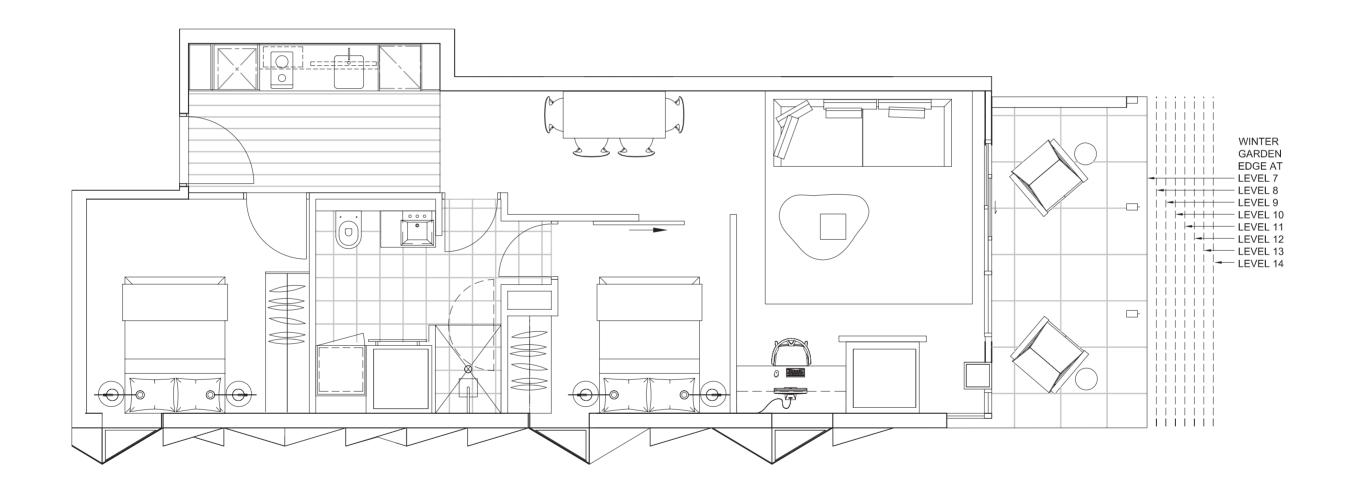
1 BATHROOM

FLOOR AREA 59.4-63.7 SQM

WINTER GARDEN AREA 9.6 SQM

TOTAL AREA 69.0-73.3 SQM





All drawings, layouts and area calculations are indicative only and are subject to approval by relevant authority and alterations due to design development. Areas calculated in accordance with plan method of measurement for residential property. Furniture is indicative for display purposes only.

LVL 15-19

#### **APT 1521-1921**

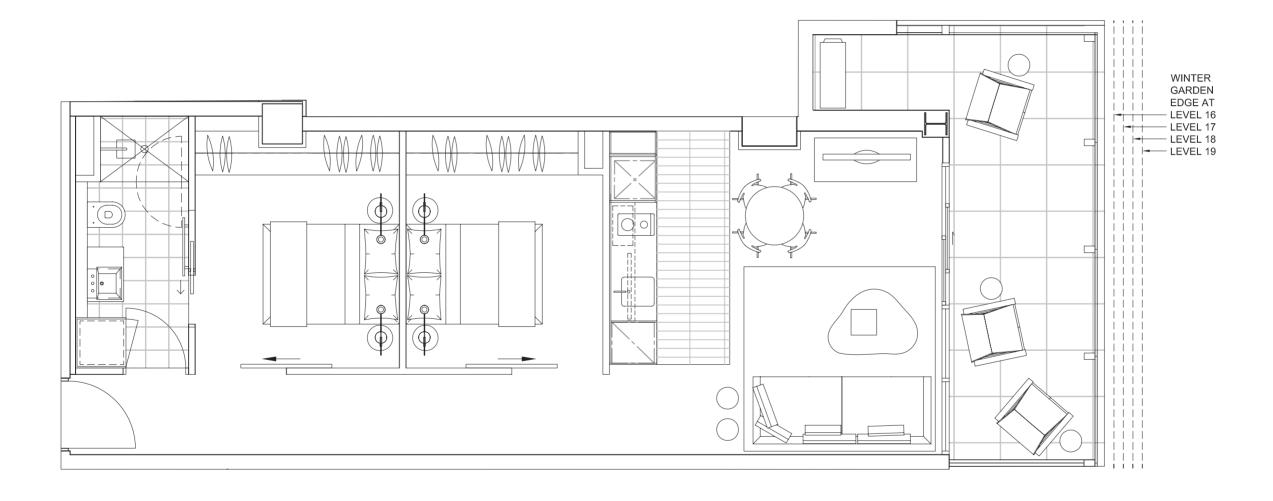
2 BEDROOM 1 BATHROOM

FLOOR AREA 57.4-60.0 SQM

WINTER GARDEN AREA 15.0-15.4 SQM

TOTAL AREA 72.4-75.4 SQM





All drawings, layouts and area calculations are indicative only and are subject to approval by relevant authority and alterations due to design development. Areas calculated in accordance with plan method of measurement for residential property. Furniture is indicative for display purposes only.

LVL 15-19

#### APT 1522-1922

2 BEDROOM 1 STUDY

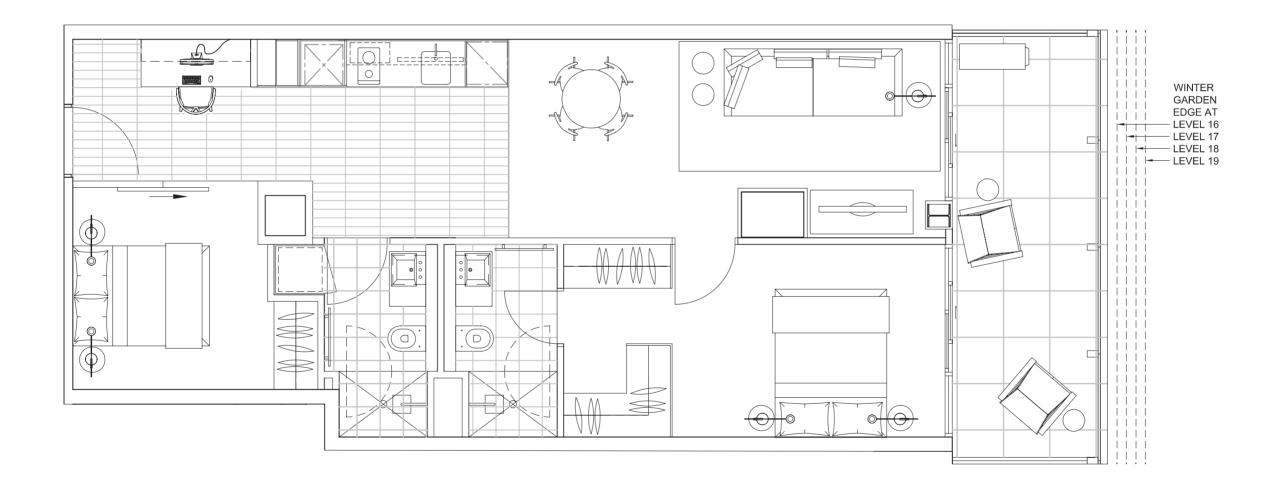
2 BATHROOM

FLOOR AREA 66.4-69.4 SQM

WINTER GARDEN AREA 12.5 SQM

TOTAL AREA 78.9-81.9 SQM





All drawings, layouts and area calculations are indicative only and are subject to approval by relevant authority and alterations due to design development. Areas calculated in accordance with plan method of measurement for residential property. Furniture is indicative for display purposes only.

LVL 15-19

#### **APT 1523-1923**

2 BEDROOM 1 STUDY

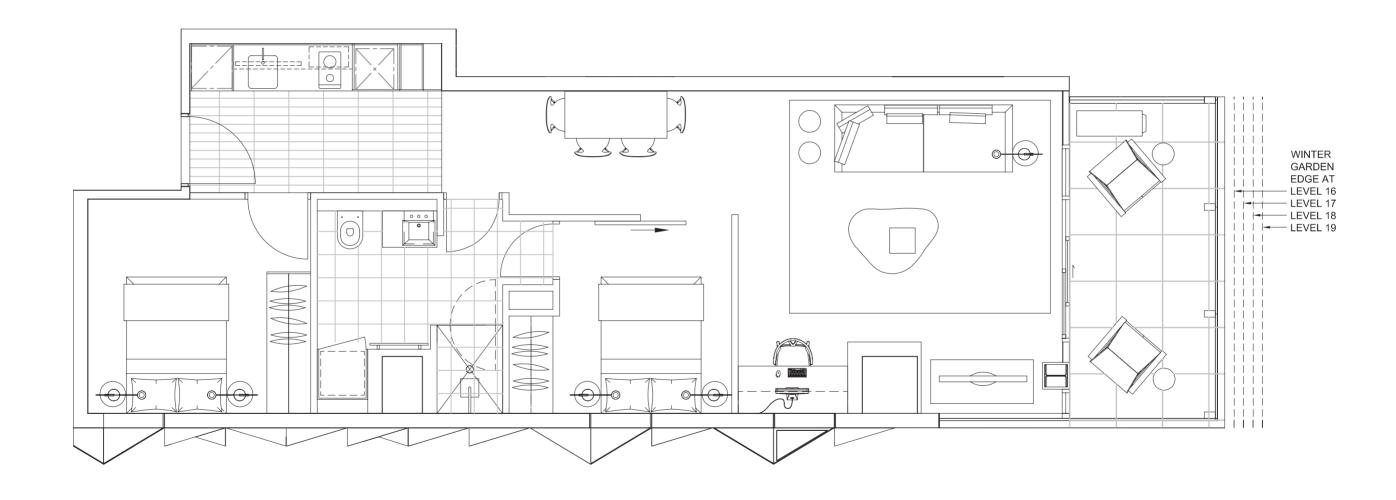
1 BATHROOM

FLOOR AREA 64.4-66.8 SQM

WINTER GARDEN AREA 9.6 SQM

TOTAL AREA 74.0-76.4 SQM





All drawings, layouts and area calculations are indicative only and are subject to approval by relevant authority and alterations due to design development. Areas calculated in accordance with plan method of measurement for residential property. Furniture is indicative for display purposes only.

LVL 20

#### **APT 2021**

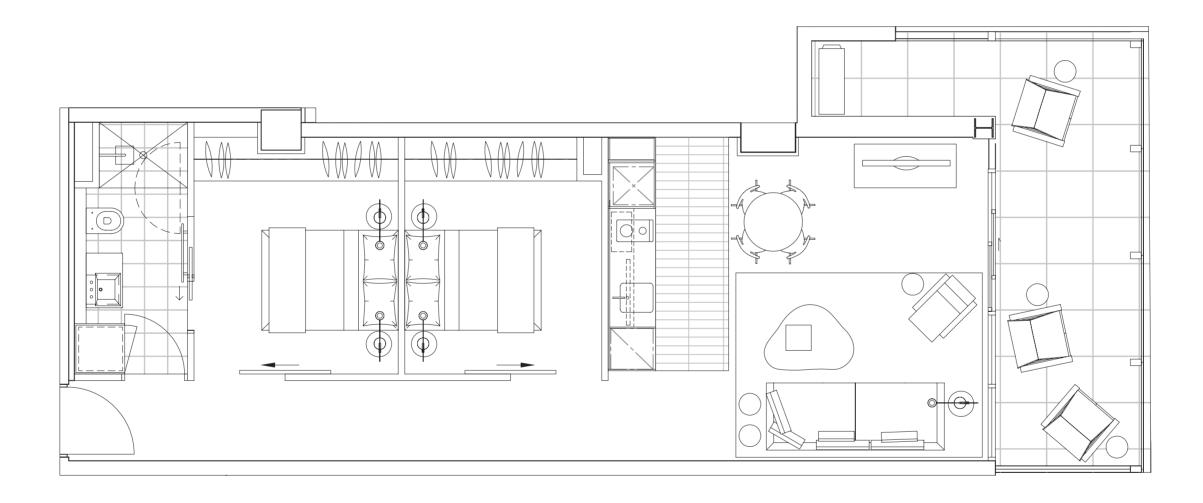
2 BEDROOM 1 BATHROOM

FLOOR AREA 60.6 SQM

WINTER GARDEN AREA 15.6 SQM

TOTAL AREA 76.2 SQM





All drawings, layouts and area calculations are indicative only and are subject to approval by relevant authority and alterations due to design development. Areas calculated in accordance with plan method of measurement for residential property. Furniture is indicative for display purposes only.

LVL 20

#### **APT 2022**

2 BEDROOM 1 STUDY

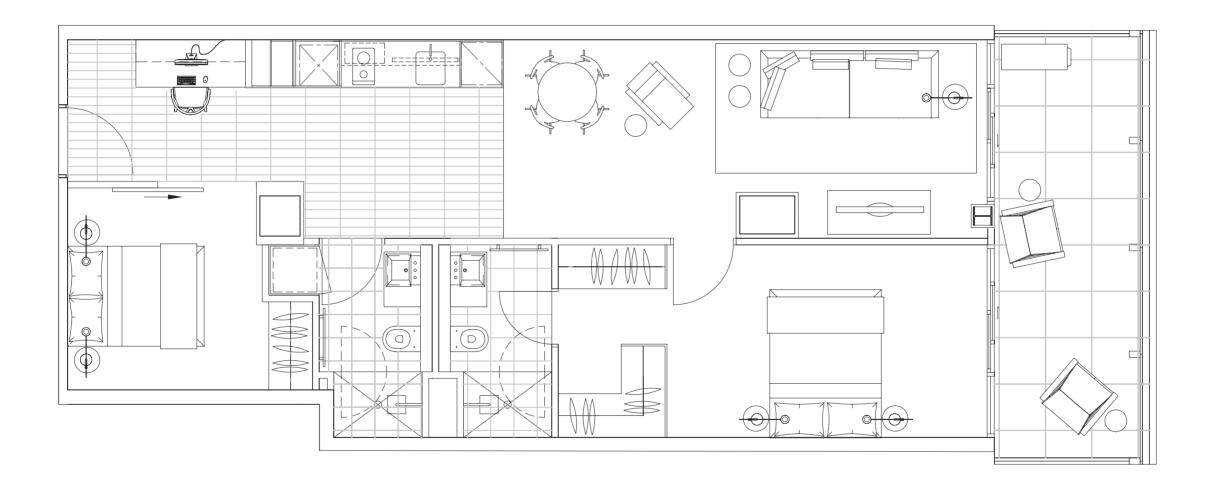
2 BATHROOM

FLOOR AREA 70.1 SQM

WINTER GARDEN AREA 12.5 SQM

TOTAL AREA 82.6 SQM





All drawings, layouts and area calculations are indicative only and are subject to approval by relevant authority and alterations due to design development. Areas calculated in accordance with plan method of measurement for residential property. Furniture is indicative for display purposes only.

LVL 20

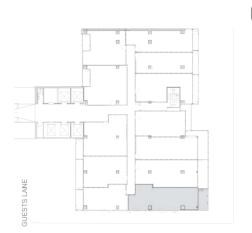
#### **APT 2023**

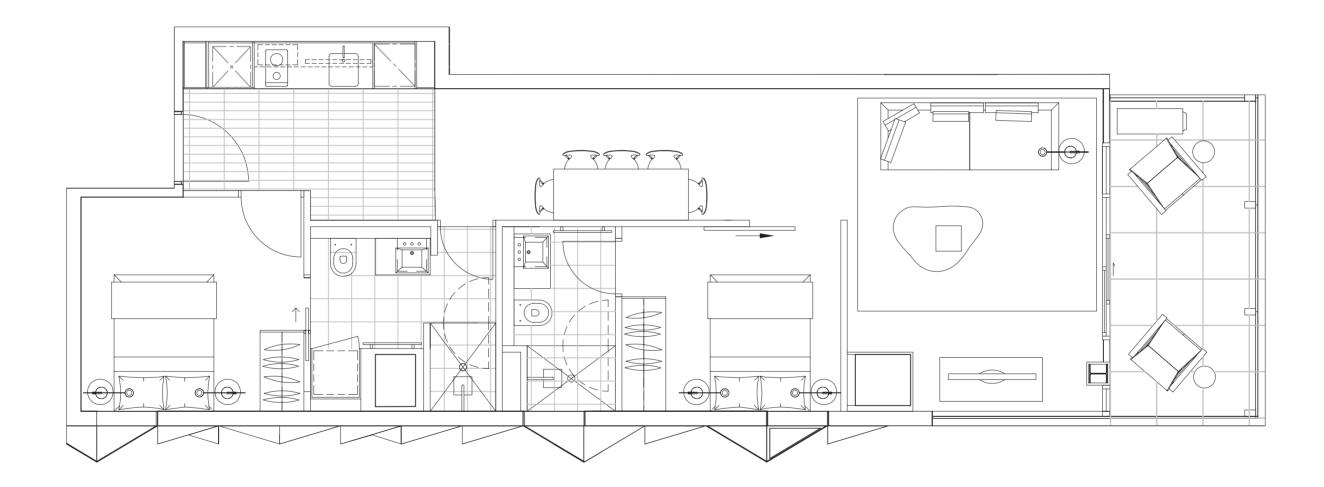
2 BEDROOM 2 BATHROOM

FLOOR AREA 67.4 SQM

WINTER GARDEN AREA 9.6 SQM

TOTAL AREA 77.0 SQM





All drawings, layouts and area calculations are indicative only and are subject to approval by relevant authority and alterations due to design development. Areas calculated in accordance with plan method of measurement for residential property. Furniture is indicative for display purposes only.

LVL 21-23

# APT 2120, 2201-2301

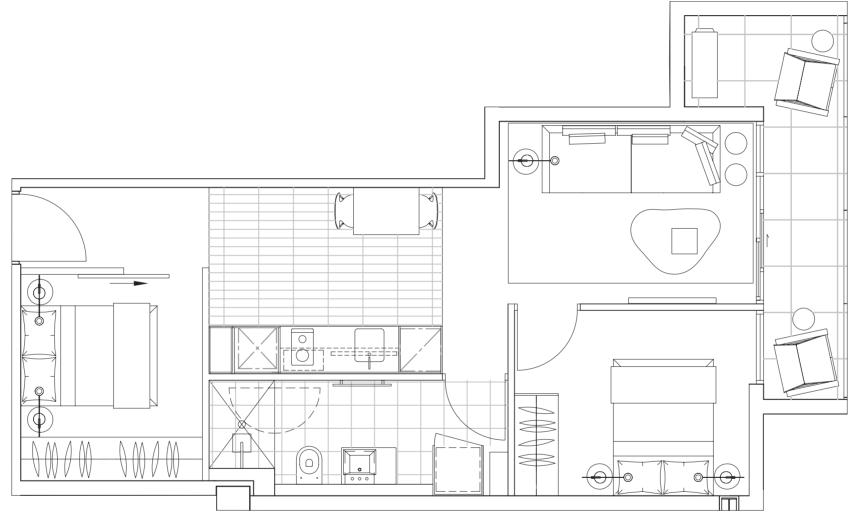
2 BEDROOM 1 BATHROOM

FLOOR AREA 47.4 SQM

BALCONY AREA 7.5 SQM

TOTAL AREA 54.9 SQM





All drawings, layouts and area calculations are indicative only and are subject to approval by relevant authority and alterations due to design development. Areas calculated in accordance with plan method of measurement for residential property. Furniture is indicative for display purposes only.

LVL 21-23

# APT 2121, 2202-2302

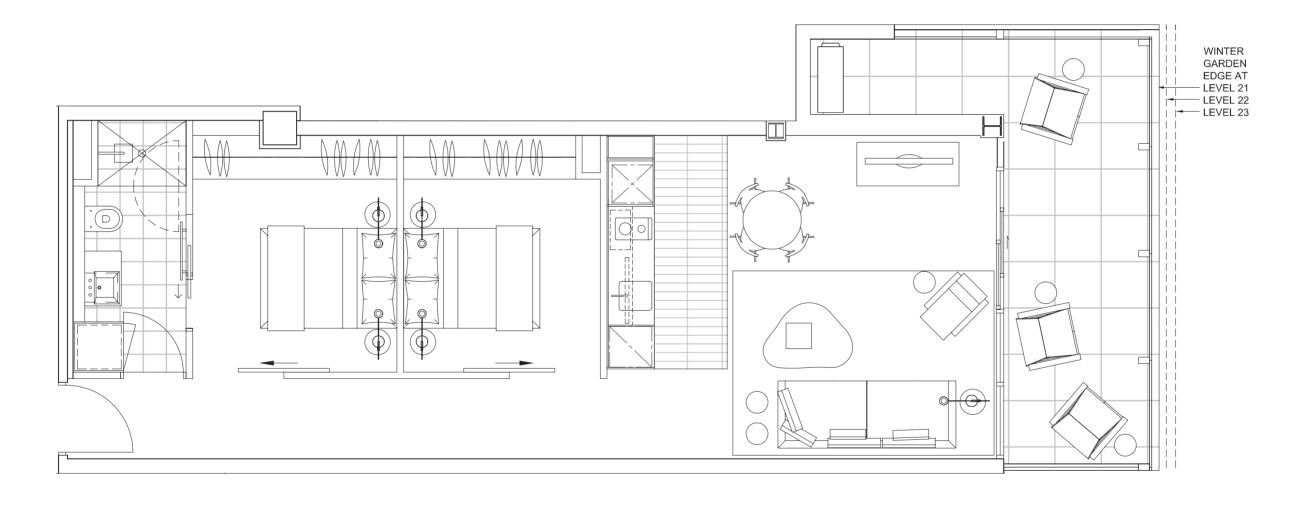
2 BEDROOM 1 BATHROOM

FLOOR AREA 61.2-62.4 SQM

WINTER GARDEN AREA 15.7-16.0 SQM

TOTAL AREA 76.9-78.4 SQM





All drawings, layouts and area calculations are indicative only and are subject to approval by relevant authority and alterations due to design development. Areas calculated in accordance with plan method of measurement for residential property. Furniture is indicative for display purposes only.

LVL 21-23

# APT 2122, 2203-2303

2 BEDROOM 1 STUDY

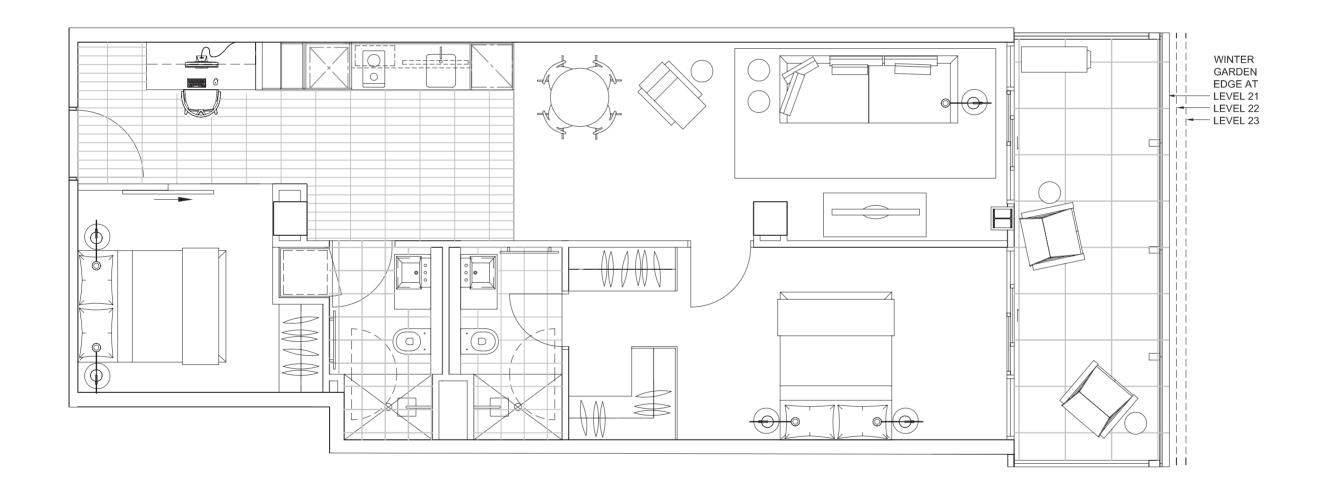
2 BATHROOM

FLOOR AREA 70.8-72.3 SQM

WINTER GARDEN AREA 12.5 SQM

TOTAL AREA 83.3-84.8 SQM





All drawings, layouts and area calculations are indicative only and are subject to approval by relevant authority and alterations due to design development. Areas calculated in accordance with plan method of measurement for residential property. Furniture is indicative for display purposes only.

LVL 21-23

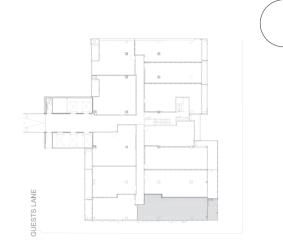
# APT 2123, 2204-2304

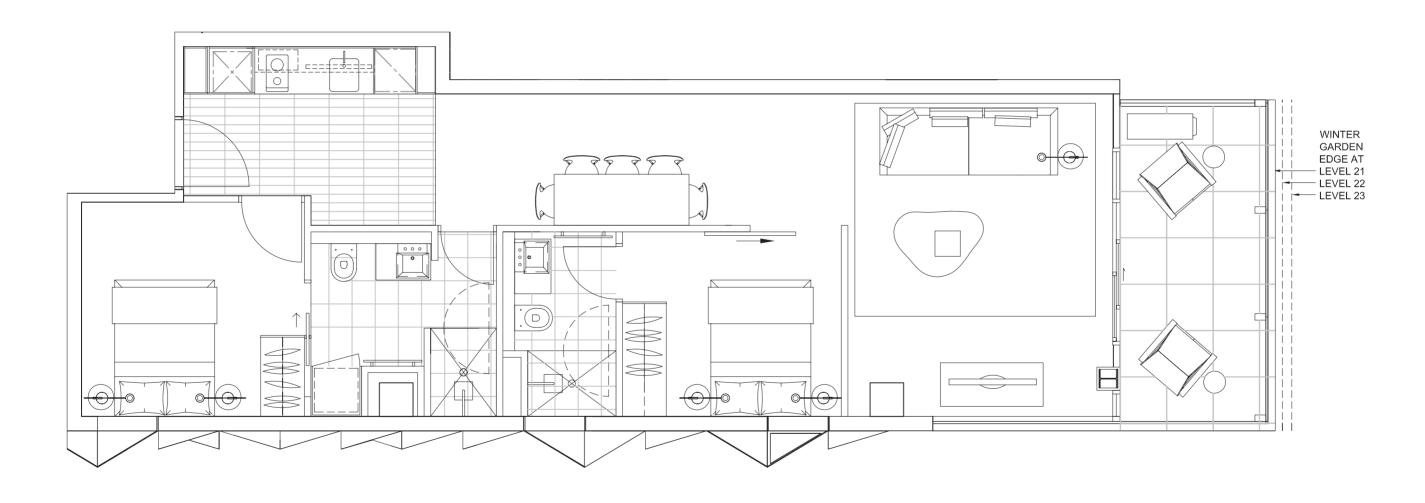
2 BEDROOM 2 BATHROOM

FLOOR AREA 68.0-69.3 SQM

WINTER GARDEN AREA 9.6 SQM

TOTAL AREA 77.6-78.9 SQM





All drawings, layouts and area calculations are indicative only and are subject to approval by relevant authority and alterations due to design development. Areas calculated in accordance with plan method of measurement for residential property. Furniture is indicative for display purposes only.

LVL 23

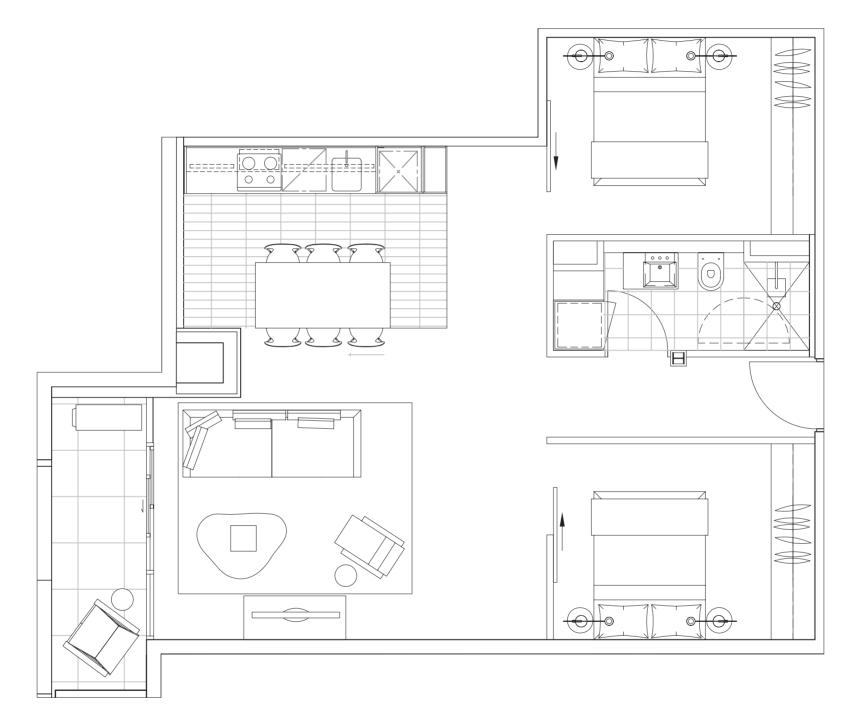
#### **APT 2307**

2 BEDROOM 1 BATHROOM

FLOOR AREA 69.4 SQM

BALCONY AREA 6.3 SQM

TOTAL AREA 75.7 SQM







ILLIAM STREET

All drawings, layouts and area calculations are indicative only and are subject to approval by relevant authority and alterations due to design development. Areas calculated in accordance with plan method of measurement for residential property. Furniture is indicative for display purposes only.