## AWT JT302

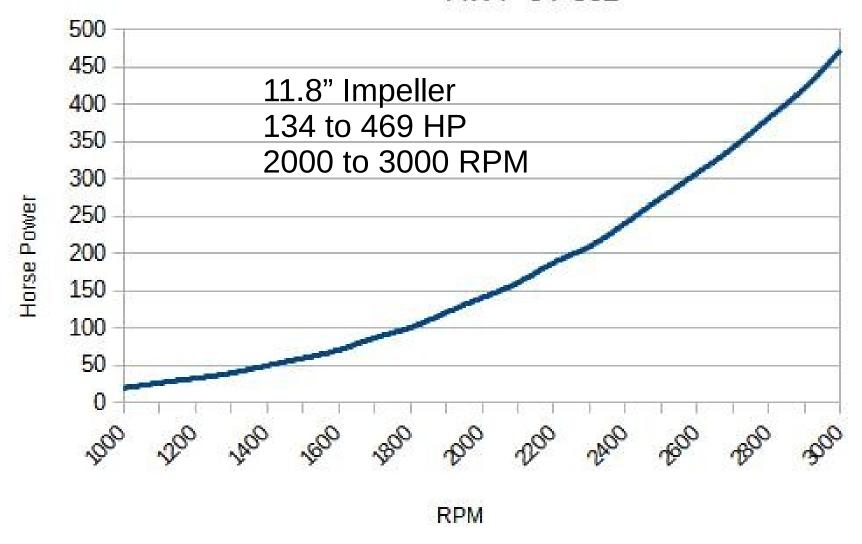
The JT302 is a single stage axial flow pump incorporating the latest computer generated mixed flow impeller technology.

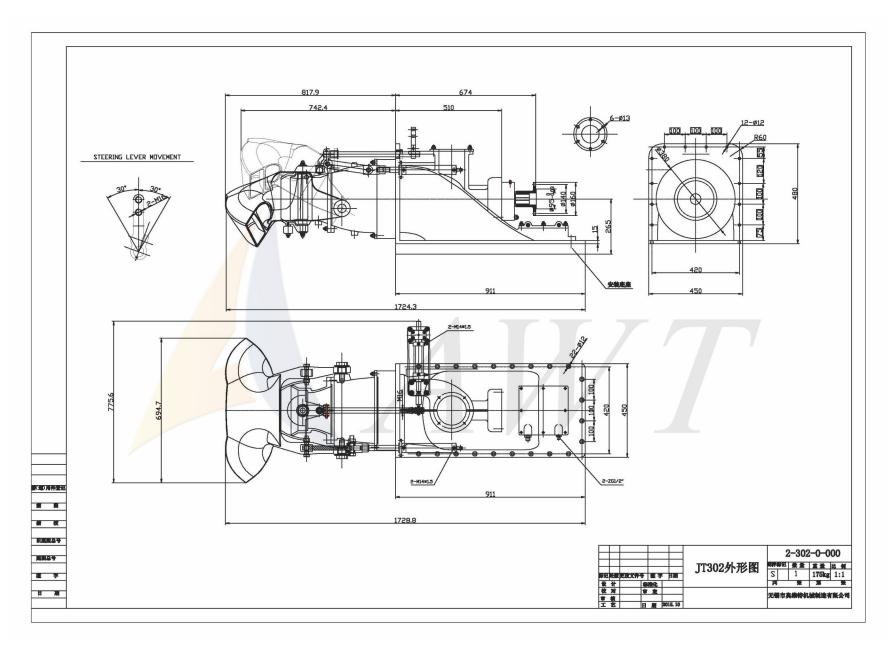


\*Rear Thordon bearing \*Greased Front thrust bearing \*68" Length \*383 lbs \*Hydraulic steering


The four bladed impeller will be matched to the power curve of the selected engine, gearbox and craft function.

## AWT JT 302





AWT JT302 383 pounds







## **Excellent Maneuverability**

Precise steering control at all boat speeds. "Zero Speed" steering effect provides 360° thrusting ability for docking and holding stationary. Sideways movement possible with multiple jet installations.

The standard steering deflector is a balanced design which can be operated by a normal hydraulic helm pump or an electro-hydraulic steering control system.

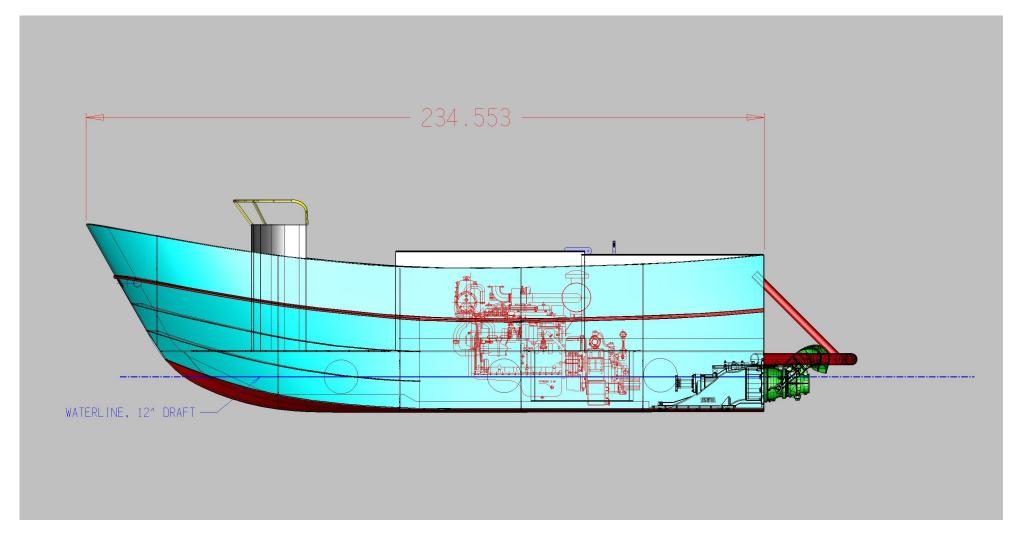








AWT JT 302



19.5 FT KMC Aluminum Skiff \* 400 hp, 5.9 Cummings \* AWT JT 272