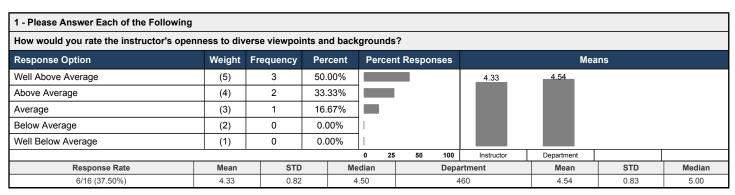
Course: MUSICIANSHIPII0021182: MUTH1130-002-1182-MUTH1130 Sect 002 1182: Michael Lively



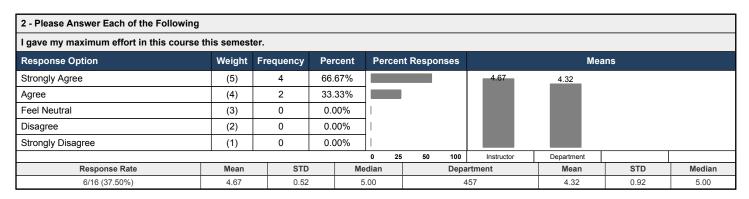
1 - Please Answer Each of the Following													
How would you rate the instructor's openness to diverse viewpoints and backgrounds?													
Response Option	Weight	Frequency	Per	cent	Percer	t Response	es		Меа	ins			
Well Above Average	(5)	3	50.	00%				4.33	4.55				
Above Average	(4)	2	33.	33%									
Average	(3)	1	16.	67%									
Below Average	(2)	0	0.0	00%	1								
Well Below Average	(1)	0	0.0	00%	1								
					0 25	50	100	Instructor	Department				
Response Rate	Mean	STD		Me	dian		)ера	rtment	Mean	STD	Median		
6/16 (37.50%)	4.33	0.82	2		4.50 4		149	4.55	0.83	5.00			

2 - Please Answer Each of the Following														
The course objectives were clearly comn	The course objectives were clearly communicated.													
Response Option									Mea	ans				
Strongly Agree	(5)	3	50.	00%				4.50	4.49					
Agree	(4)	3	50.	00%										
Feel Neutral	(3)	0	0.0	00%	1									
Disagree	(2)	0	0.0	00%	1									
Strongly Disagree	(1)	0	0.0	00%										
					0 2	5 50	100	Instructor	Department					
Response Rate	Mean	STD		Me	dian		Depa	artment	Mean	STD	Median			
6/16 (37.50%)	4.50	0.55		4	.50			161	4.49	0.84	5.00			

2 - Please Answer Each of the Following														
The learning activities and assessment n	The learning activities and assessment methods reflected the stated course objectives.													
Response Option	Weight	Frequency	Per	cent	Percer	t Respons	es		Mea	ins				
Strongly Agree	(5)	3	50.	00%				4.50	4.50					
Agree	(4)	3	50.	00%										
Feel Neutral	(3)	0	0.0	00%										
Disagree	(2)	0	0.0	00%										
Strongly Disagree	(1)	0	0.0	00%										
	•			•	0 25	50	100	Instructor	Department					
Response Rate	Mean	STD		Med	dian	-	Depa	artment	Mean	STD	Median			
6/16 (37.50%)	4.50	0.55		4.	50		4	156	4.50	0.83	5.00			

Course: MUSICIANSHIPII0021182: MUTH1130-002-1182-MUTH1130 Sect 002 1182: Michael Lively

Instructor: Michael Lively \*
Response Rate: 6/16 (37.50 %)



3 - Briefly describe:the most significant idea(s) /skill(s) that you learned through this course this semester, andhow this course affected your artistic/intellectual growth, values, or perceptions, etc.

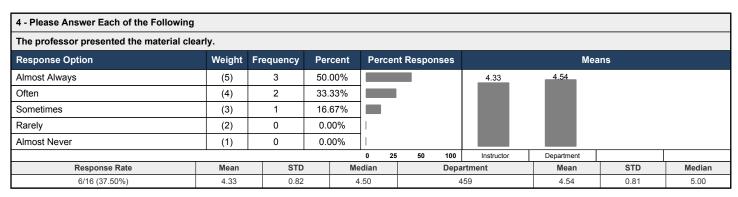
Response Rate 1/16 (6.25%)

• Continued aural development

4 - Please Answer Each of the Following														
The professor was well prepared for class	The professor was well prepared for class meetings.													
Response Option	Weight	Frequency	Per	cent	Perce	nt Respon	ses		Mea	ans				
Almost Always	(5)	4	66.	67%				4.67	4.75					
Often	(4)	2	33.	33%		1								
Sometimes	(3)	0	0.0	00%	1									
Rarely	(2)	0	0.0	00%	1									
Almost Never	(1)	0	0.0	00%	1									
	•				0 2	5 50	100	Instructor	Department					
Response Rate	Mean	STD		Ме	dian		Depa	rtment	Mean	STD	Median			
6/16 (37.50%)	4.67	0.52	2		5.00		458		4.75	0.57	5.00			

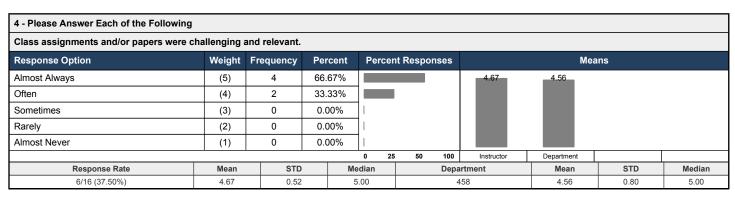
4 - Please Answer Each of the Following											
The professor was available and willing t	o help stud	ents.									
Response Option									Me	ans	
Almost Always	(5)	5	83.3	33%				4.83	4.69		
Often	(4)	1	16.6	67%							
Sometimes	(3)	0	0.0	00%							
Rarely	(2)	0	0.0	00%							
Almost Never	(1)	0	0.0	00%							
					0 25	50	100	Instructor	Department		
Response Rate	Mean	STD		Med	dian		Сера	rtment	Mean	STD	Median
6/16 (37.50%)	4.83	0.41	1		5.00 4		159	4.69	0.70	5.00	

Course: MUSICIANSHIPII0021182: MUTH1130-002-1182-MUTH1130 Sect 002 1182: Michael Lively

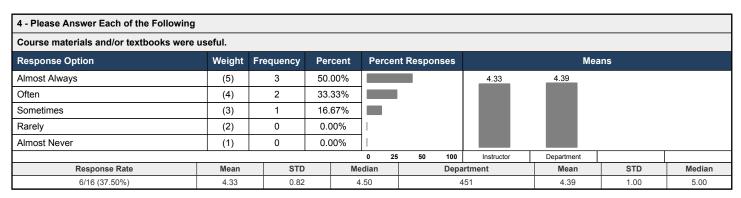


4 - Please Answer Each of the Following											
The professor used time effectively.											
Response Option	Weight	Frequency	Per	cent	Percer	nt Respons	es		Mea	ans	
Almost Always	(5)	5	83.	33%				4.83	4.59		
Often	(4)	1	16.	67%							
Sometimes	(3)	0	0.0	00%							
Rarely	(2)	0	0.0	00%							
Almost Never	(1)	0	0.0	00%							
					0 25	5 50	100	Instructor	Department		
Response Rate	Mean	STD		Me	dian		Оера	artment	Mean	STD	Median
6/16 (37.50%)	4.83	0.41		5.	.00		4	157	4.59	0.74	5.00

4 - Please Answer Each of the Following														
The purpose, content, and organization of	The purpose, content, and organization of the course were clearly communicated.													
Response Option	Weight	Frequency	Per	ercen	t Respor	ises		Ме	ans					
Almost Always	(5)	4	66.6	67%				4.67	4.56					
Often	(4)	2	33.3	33%										
Sometimes	(3)	0	0.0	00%										
Rarely	(2)	0	0.0	00%										
Almost Never	(1)	0	0.0	00%										
	•			0	25	50	100	Instructor	Department					
Response Rate	Mean	STD		Media	n		Depa	artment	Mean	STD	Median			
6/16 (37.50%)	4.67	0.52		5.00			4	157	4.56	0.84	5.00			



Course: MUSICIANSHIPII0021182: MUTH1130-002-1182-MUTH1130 Sect 002 1182: Michael Lively



4 - Please Answer Each of the Following													
Fests reflected the material covered in the course.													
Response Option									Mea	ins			
Almost Always	(5)	3	50.	00%				4.33	4.63				
Often	(4)	2	33.	33%									
Sometimes	(3)	1	16.	67%									
Rarely	(2)	0	0.0	00%	1								
Almost Never	(1)	0	0.0	00%	1								
					0 2	5 50	100	Instructor	Department				
Response Rate	Mean	STD		Me	dian		Depa	artment	Mean	STD	Median		
6/16 (37.50%)	4.33	0.82		4	.50			450	4.63	0.77	5.00		

4 - Please Answer Each of the Following											
The grading policy was fair and clearly d	efined.										
Response Option	Weight	Frequency	Perc	cent	Percer	nt Response	s		Меа	ans	
Almost Always	(5)	5	83.3	33%				4.83	4.57		
Often	(4)	1	16.6	67%							
Sometimes	(3)	0	0.00	0%							
Rarely	(2)	0	0.00	0%							
Almost Never	(1)	0	0.00	0%							
					0 25	50 1	00	Instructor	Department		
Response Rate	Mean	STD		Med	dian	D	ера	rtment	Mean	STD	Median
6/16 (37.50%)	4.83	0.41		5.	00		4	157	4.57	0.85	5.00

4 - Please Answer Each of the Following													
Classroom facilities and resources were adequate for the teaching of the course.													
Response Option	Weight	Frequency	Per	cent	Percer	nt Respon	ses		Ме	ans			
Almost Always	(5)	5	83.3	33%				4.83	4.67				
Often	(4)	1	16.6	67%									
Sometimes	(3)	0	0.0	0%									
Rarely	(2)	0	0.0	0%									
Almost Never	(1)	0	0.0	0%									
	•			•	0 25	50	100	Instructor	Department				
Response Rate	Mean	STD		Med	dian		Depa	rtment	Mean	STD	Median		
6/16 (37.50%)	4.83	0.41		5.	00		4	159	4.67	0.74	5.00		

Course: MUSICIANSHIPII0021182: MUTH1130-002-1182-MUTH1130 Sect 002 1182: Michael Lively

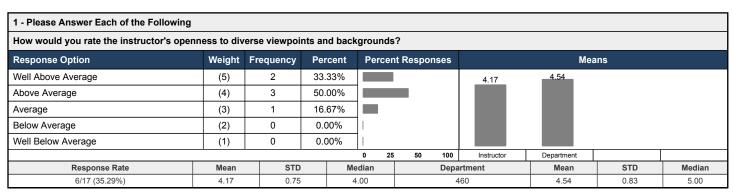
Instructor: Michael Lively \*
Response Rate: 6/16 (37.50 %)

### 5 - Please comment on the strengths/weaknesses of the instructor and/or offer any suggestions for improving the course.

**Response Rate** 2/16 (12.5%)

- Excellent instruction abilities and knowledge of material. He presents concepts in an easy way and does a lot to reinforce the learning.
- The text book we had to purchase for the class was really only used by the class a handful of times. I even question why exactly purchasing or event renting this textbook was relevant to the class. The assignments were challenging, and I would like some more explanation as to how exactly we could use all these skills in our professional careers. I hate to be a downer, but so far I highly doubt I'll use most of the material covered in the class.

Course: MUSICTHEORYII0021182: MUTH1230-002-1182-MUTH1230 Sect 002 1182: Michael Lively



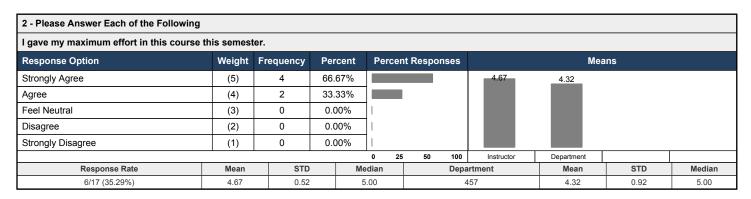
1 - Please Answer Each of the Following														
How would you rate the instructor's open	How would you rate the instructor's openness to diverse viewpoints and backgrounds?													
Response Option	Weight	Frequency	Per	cent	Percer	t Respons	ses		Mea	ins				
Well Above Average	(5)	3	50.	00%				4.33	4.55					
Above Average	(4)	2	33.	33%										
Average	(3)	1	16.	67%										
Below Average	(2)	0	0.0	00%										
Well Below Average	(1)	0	0.0	00%										
					0 25	50	100	Instructor	Department					
Response Rate	Mean	STD		Ме	dian		Depa	artment	Mean	STD	Median			
6/17 (35.29%)	4.33	0.82	2		4.50 4		449	4.55	0.83	5.00				

2 - Please Answer Each of the Following	_					_					
The course objectives were clearly comm	nunicated.										
Response Option									Mea	ans	
Strongly Agree	(5)	3	50.	00%				4.50	4.49		
Agree	(4)	3	50.	00%							
Feel Neutral	(3)	0	0.0	00%	1						
Disagree	(2)	0	0.0	00%	1						
Strongly Disagree	(1)	0	0.0	00%							
					0 2	5 50	100	Instructor	Department		
Response Rate	Mean	STD		Me	dian		Depa	artment	Mean	STD	Median
6/17 (35.29%)	4.50	0.55		4	.50			461	4.49	0.84	5.00

2 - Please Answer Each of the Following											
The learning activities and assessment m	ethods ref	ected the sta	ted co	ourse o	bjective	s.					
Response Option	Weight	Frequency	Per	cent	Percer	nt Respons	es		Mea	ins	
Strongly Agree	(5)	3	50.	00%				4.50	4.50		
Agree	(4)	3	50.	00%							
Feel Neutral	(3)	0	0.0	00%							
Disagree	(2)	0	0.0	00%							
Strongly Disagree	(1)	0	0.0	00%							
					0 25	5 50	100	Instructor	Department		
Response Rate	Mean	STD		Me	dian		Depa	artment	Mean	STD	Median
6/17 (35.29%)	4.50	0.55		4	.50		4	456	4.50	0.83	5.00

Course: MUSICTHEORYII0021182: MUTH1230-002-1182-MUTH1230 Sect 002 1182: Michael Lively

Instructor: Michael Lively \*
Response Rate: 6/17 (35.29 %)



3 - Briefly describe:the most significant idea(s) /skill(s) that you learned through this course this semester, andhow this course affected your artistic/intellectual growth, values, or perceptions, etc.

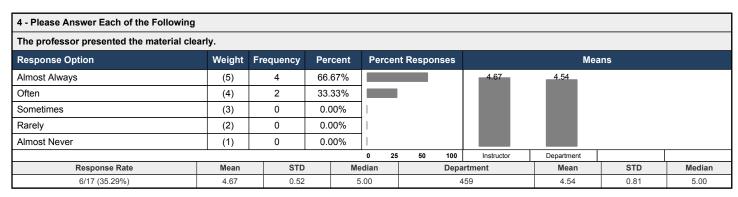
Response Rate 1/17 (5.88%)

Continued development in theory.

4 - Please Answer Each of the Following											
The professor was well prepared for class	s meetings.										
Response Option	Weight	Frequency	Per	cent	Perce	nt Respon	ses		Меа	ans	
Almost Always	(5)	4	66.	67%				4.67	4.75		
Often	(4)	2	33.	33%							
Sometimes	(3)	0	0.0	00%							
Rarely	(2)	0	0.0	00%							
Almost Never	(1)	0	0.0	00%							
	•				0 2	5 50	100	Instructor	Department		
Response Rate	Mean	STD		Me	dian		Depa	rtment	Mean	STD	Median
6/17 (35.29%)	4.67	0.52		5	5.00		4	158	4.75	0.57	5.00

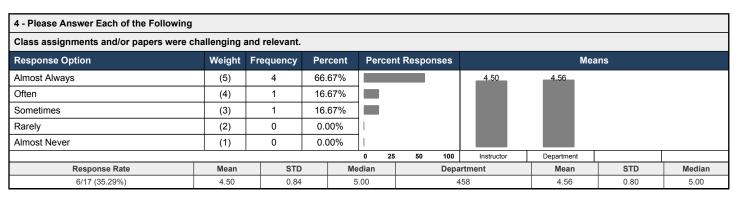
4 - Please Answer Each of the Following											
The professor was available and willing t	o help stud	ents.									
Response Option	Weight	Frequency	Per	cent	Percer	nt Respon	ses		Mea	ans	
Almost Always	(5)	4	66.	67%				4.67	4.69		
Often	(4)	2	33.	33%							
Sometimes	(3)	0	0.0	00%	1						
Rarely	(2)	0	0.0	00%	1						
Almost Never	(1)	0	0.0	00%	1						
					0 25	50	100	Instructor	Department		
Response Rate	Mean	STD		Me	dian		Depa	artment	Mean	STD	Median
6/17 (35.29%)	4.67	0.52		5	.00		4	459	4.69	0.70	5.00

Course: MUSICTHEORYII0021182: MUTH1230-002-1182-MUTH1230 Sect 002 1182: Michael Lively

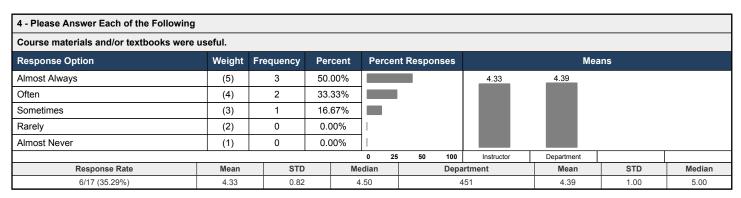


4 - Please Answer Each of the Following											
The professor used time effectively.											
Response Option	Weight	Frequency	Per	cent	Percer	nt Response	es		Mea	ans	
Almost Always	(5)	5	83.	33%				4.83	4.59		
Often	(4)	1	16.	67%							
Sometimes	(3)	0	0.0	00%	1						
Rarely	(2)	0	0.0	00%	1						
Almost Never	(1)	0	0.0	00%	1						
					0 25	50 1	100	Instructor	Department		
Response Rate	Mean	STD		Me	dian		)epai	rtment	Mean	STD	Median
6/17 (35.29%)	4.83	0.41		5	.00		4	57	4.59	0.74	5.00

4 - Please Answer Each of the Following											
The purpose, content, and organization of	f the cours	e were clearly	/ comi	municate	d.						
Response Option	Weight	Frequency	Per	cent F	ercer	ıt Respor	nses		Ме	ans	
Almost Always	(5)	4	66.6	67%				4.67	4.56		
Often	(4)	2	33.3	33%							
Sometimes	(3)	0	0.0	00%							
Rarely	(2)	0	0.0	00%							
Almost Never	(1)	0	0.0	00%							
				0	25	50	100	Instructor	Department		
Response Rate	Mean	STD		Media	n		Depa	artment	Mean	STD	Median
6/17 (35.29%)	4.67	0.52		5.00			4	457	4.56	0.84	5.00



Course: MUSICTHEORYII0021182: MUTH1230-002-1182-MUTH1230 Sect 002 1182: Michael Lively



4 - Please Answer Each of the Following											
Tests reflected the material covered in th	e course.										
Response Option	Weight	Frequency	Per	cent	Perce	nt Respon	ses		Mea	ans	
Almost Always	(5)	5	83.	33%				4.83	4.63		
Often	(4)	1	16.	67%							
Sometimes	(3)	0	0.0	00%							
Rarely	(2)	0	0.0	00%							
Almost Never	(1)	0	0.0	00%							
					0 2	5 50	100	Instructor	Department		
Response Rate	Mean	STD		Ме	dian		Depa	artment	Mean	STD	Median
6/17 (35.29%)	4.83	0.41		5	.00			450	4.63	0.77	5.00

4 - Please Answer Each of the Following											
The grading policy was fair and clearly do	fined.										
Response Option	Weight	Frequency	Per	cent	Percer	nt Respon	ses		Me	ans	
Almost Always	(5)	4	66.6	67%				4.67	4.57		
Often	(4)	2	33.3	33%							
Sometimes	(3)	0	0.0	00%							
Rarely	(2)	0	0.0	00%							
Almost Never	(1)	0	0.0	00%							
					0 25	50	100	Instructor	Department		
Response Rate	Mean	STD		Me	dian		Depa	artment	Mean	STD	Median
6/17 (35.29%)	4.67	0.52		5.	00		4	157	4.57	0.85	5.00

4 - Please Answer Each of the Following											
Classroom facilities and resources were	adequate fo	r the teachin	g of th	e course.							
Response Option	Weight	Frequency	Perc	cent P	ercen	t Respon	ses		Ме	ans	
Almost Always	(5)	5	83.3	33%				4.83	4.67		
Often	(4)	1	16.6	67%							
Sometimes	(3)	0	0.0	0%							
Rarely	(2)	0	0.0	0%							
Almost Never	(1)	0	0.0	0%							
	•			0	25	50	100	Instructor	Department		
Response Rate	Mean	STD		Media	1		Depa	rtment	Mean	STD	Median
6/17 (35.29%)	4.83	0.41		5.00				159	4.67	0.74	5.00

Course: MUSICTHEORYII0021182: MUTH1230-002-1182-MUTH1230 Sect 002 1182: Michael Lively

5 - Please comment on the strengths	weaknesses of the instructor and/or offer any suggestions for improving the course.
Response Rate	1/17 (5.88%)
Very well taught course, everything w	ras explained in depth and very well.

Course: MUSICIANSHIPIV0011182: MUTH2130-001-1182-MUTH2130 Sect 001 1182: Michael Lively

1 - Please Answer Each of the Following											
How would you rate the instructor's open	ness to div	erse viewpoi	nts an	d back	grounds	?					
Response Option	Weight	Frequency	Per	cent	Percer	ıt Respor	ises		Ме	ans	
Well Above Average	(5)	4	100	.00%				5.00	4.54		
Above Average	(4)	0	0.0	00%	1						
Average	(3)	0	0.0	00%	1						
Below Average	(2)	0	0.0	00%							
Well Below Average	(1)	0	0.0	00%							
					0 25	50	100	Instructor	Department		
Response Rate	Mean	STD		Me	dian		Depa	rtment	Mean	STD	Median
4/16 (25.00%) 5.00 0.00							4	160	4.54	0.83	5.00

1 - Please Answer Each of the Following											
How would you rate the instructor's open	ness to div	erse viewpoi	nts and	d backg	rounds	?					
Response Option	Weight	Frequency	Perc	cent	Percer	ıt Respor	ıses		Ме	ans	
Well Above Average	(5)	4	100.	00%				5.00	4.55		
Above Average	(4)	0	0.0	0%							
Average	(3)	0	0.0	0%							
Below Average	(2)	0	0.0	0%							
Well Below Average	(1)	0	0.0	0%							
					0 25	50	100	Instructor	Department		
Response Rate	Mean	STD		Med	ian		Depa	rtment	Mean	STD	Median
4/16 (25.00%)	5.00	4/16 (25.00%) 5.00 0.00							4.55	0.83	5.00

2 - Please Answer Each of the Following											
The course objectives were clearly comn	nunicated.										
Response Option	Weight	Frequency	Per	cent	Perce	nt Respon	ses		Mea	ans	
Strongly Agree	(5)	4	100	.00%				5.00	4.49		
Agree	(4)	0	0.0	00%							
Feel Neutral	(3)	0	0.0	00%							
Disagree	(2)	0	0.0	00%							
Strongly Disagree	(1)	0	0.0	00%							
					0 2	5 50	100	Instructor	Department		
Response Rate	Mean	STD		Me	dian		Dep	artment	Mean	STD	Median
4/16 (25.00%)	5.00	0.00		5.	.00			461	4.49	0.84	5.00

2 - Please Answer Each of the Following													
The learning activities and assessment methods reflected the stated course objectives.													
Response Option Weight Frequency Percent Percent Responses Means													
Strongly Agree	(5)	4	100	.00%					5.00	4.50			
Agree	(4)	0	0.0	00%									
Feel Neutral	(3)	0	0.0	00%									
Disagree	(2)	0	0.0	00%	1								
Strongly Disagree	(1)	0	0.0	00%	1								
	•				0 :	25	50	100	Instructor	Department			
Response Rate	Mean	STD		Me	dian			Depa	artment	Mean	STD	Median	
4/16 (25.00%)	5.00	0.00		5	5.00			4	156	4.50	0.83	5.00	

Course: MUSICIANSHIPIV0011182: MUTH2130-001-1182-MUTH2130 Sect 001 1182: Michael Lively

Instructor: Michael Lively \*
Response Rate: 4/16 (25.00 %)

2 - Please Answer Each of the Following	2 - Please Answer Each of the Following													
I gave my maximum effort in this course this semester.														
Response Option	Weight	Frequency	Per	cent	Perce	ent Respo	nses		Mea	ans				
Strongly Agree	(5)	4	100	.00%				5.00	4.32					
Agree	(4)	0	0.0	00%	1									
Feel Neutral	(3)	0	0.0	00%	1									
Disagree	(2)	0	0.0	00%	1									
Strongly Disagree	(1)	0	0.0	00%	1									
					0 2	25 50	100	Instructor	Department					
Response Rate	Mean	STD		Ме	dian		Dep	artment	Mean	STD	Median			
4/16 (25.00%)	5.00	0.00		5	.00			457	4.32	0.92	5.00			

### 3 - Briefly describe:the most significant idea(s) /skill(s) that you learned through this course this semester, andhow this course affected your artistic/intellectual growth, values, or perceptions, etc.

Response Rate 4/16 (25%)

- My listening skills were sharpened, which is always helpful for performing music.
- · Great professor, I learned a lot
- · Music Theory
- I learned how to sing atonal music, which is very challenging. This course affected my artistic growth by training my ears to hear odd, difficult intervals that are not very common in music.

### 4 - Please Answer Each of the Following The professor was well prepared for class meetings. **Response Option** Weight Frequency Percent **Percent Responses** Means Almost Always (5) 100.00% 5.00 0 0.00% Often (4) Sometimes (3) 0 0.00% 0 (2) 0.00% Rarely Almost Never (1) 0 0.00% 25 50 100 Instructor Department Response Rate Mean STD STD Median Median Department Mean 4/16 (25.00%) 5.00 0.00 5.00 458 4.75 0.57 5.00

4 - Please Answer Each of the Following														
The professor was available and willing to	The professor was available and willing to help students.													
Response Option	Weight	Frequency	Per	cent	Perce	nt Respoi	ıses		Mea	ans				
Almost Always	(5)	4	100.	00%				5.00	4.69					
Often	(4)	0	0.0	0%										
Sometimes	(3)	0	0.0	0%	1									
Rarely	(2)	0	0.0	0%	1									
Almost Never	(1)	0	0.0	0%	1									
					0 25	5 50	100	Instructor	Department					
Response Rate	Mean	STD	D Me		dian		Depa	rtment	Mean	STD	Median			
4/16 (25.00%)	5.00	0.00		5	.00			159	4.69	0.70	5.00			

Course: MUSICIANSHIPIV0011182: MUTH2130-001-1182-MUTH2130 Sect 001 1182: Michael Lively

4 - Please Answer Each of the Following	4 - Please Answer Each of the Following													
The professor presented the material clea	rly.													
Response Option	Weight	Frequency	Per	cent	Percer	nt Respons	es		Me	ans				
Almost Always	(5)	4	100.	.00%				5.00	4.54					
Often	(4)	0	0.0	0%										
Sometimes	(3)	0	0.0	0%										
Rarely	(2)	0	0.0	0%										
Almost Never	(1)	0	0.0	0%										
					0 25	50	100	Instructor	Department					
Response Rate	Mean	STD		Me	dian		Depa	rtment	Mean	STD	Median			
4/16 (25.00%)	5.00	0.00		5.	00		4	59	4.54	0.81	5.00			

4 - Please Answer Each of the Following											
The professor used time effectively.											
Response Option	Weight	Frequency	Per	rcent	Perce	nt Respor	ises		Меа	ans	
Almost Always	(5)	4	100	.00%				5.00	4.59		
Often	(4)	0	0.0	00%	1						
Sometimes	(3)	0	0.0	00%	l						
Rarely	(2)	0	0.0	00%							
Almost Never	(1)	0	0.0	00%							
	•				0 2	25 50	100	Instructor	Department		
Response Rate	Mean	STD		Med	ian		Dep	artment	Mean	STD	Median
4/16 (25.00%)	5.00	0.00		5.0	00			457	4.59	0.74	5.00

4 - Please Answer Each of the Following	4 - Please Answer Each of the Following												
The purpose, content, and organization of the course were clearly communicated.													
Response Option	Weight	Frequency	Per	cent	Percer	nt Respon	ses		Ме	ans			
Almost Always	(5)	4	100.	.00%				5.00	4.56				
Often	(4)	0	0.0	00%									
Sometimes	(3)	0	0.0	00%									
Rarely	(2)	0	0.0	00%									
Almost Never	(1)	0	0.0	00%									
				-	0 25	50	100	Instructor	Department				
Response Rate	Mean	STD		Med	ian		Depa	artment	Mean	STD	Median		
4/16 (25.00%)	5.00	0.00		5.0	0		4	157	4.56	0.84	5.00		

4 - Please Answer Each of the Following													
Class assignments and/or papers were challenging and relevant.													
Response Option	Weight	Frequency	Perc	ent Perce	ent Response	s		Me	ans				
Almost Always	(5)	4	100.0	0%			5.00	4.56					
Often	(4)	0	0.00	%									
Sometimes	(3)	0	0.00	%									
Rarely	(2)	0	0.00	%									
Almost Never	(1)	0	0.00	%									
	•			0 :	25 50 1	00	Instructor	Department					
Response Rate	Mean	STD		Median	D	epartme	nt	Mean	STD	Median			
4/16 (25.00%)	5.00	0.00		5.00		458		4.56	0.80	5.00			

Course: MUSICIANSHIPIV0011182: MUTH2130-001-1182-MUTH2130 Sect 001 1182: Michael Lively

4 - Please Answer Each of the Following											
Course materials and/or textbooks were	ıseful.										
Response Option	Weight	Frequency	Per	cent	Percer	nt Respons	es		Me	ans	
Almost Always	(5)	4	100.	.00%				5.00	4.39		
Often	(4)	0	0.0	00%							
Sometimes	(3)	0	0.0	00%							
Rarely	(2)	0	0.0	00%							
Almost Never	(1)	0	0.0	00%							
	•			•	0 25	50	100	Instructor	Department		
Response Rate	Mean	STD		Med	lian		Оера	rtment	Mean	STD	Median
4/16 (25.00%)	5.00	0.00		5.0	00		4	51	4.39	1.00	5.00

4 - Please Answer Each of the Following													
Tests reflected the material covered in the course.													
Response Option	Weight	Frequency	Per	cent	Perce	ent Resp	onses		Mea	ans			
Almost Always	(5)	4	100	.00%				5.00	4.63				
Often	(4)	0	0.0	00%	1								
Sometimes	(3)	0	0.0	00%									
Rarely	(2)	0	0.0	00%									
Almost Never	(1)	0	0.0	00%									
	ŀ				0 2	25 50	100	Instructor	Department				
Response Rate	Mean	STD		Me	dian		Dep	artment	Mean	STD	Median		
4/16 (25.00%)	5.00	0.00		5	.00			450	4.63	0.77	5.00		

4 - Please Answer Each of the Following	4 - Please Answer Each of the Following												
The grading policy was fair and clearly defined.													
Response Option	Weight	Frequency	Per	cent	Percer	nt Respons	es		Ме	ans			
Almost Always	(5)	4	100.	.00%				5.00	4.57				
Often	(4)	0	0.0	00%									
Sometimes	(3)	0	0.0	00%									
Rarely	(2)	0	0.0	00%									
Almost Never	(1)	0	0.0	00%									
				•	0 25	50	100	Instructor	Department				
Response Rate	Mean	STD		Med	dian		Depa	ırtment	Mean	STD	Median		
4/16 (25.00%)	5.00	0.00		5.	00		4	157	4.57	0.85	5.00		

4 - Please Answer Each of the Following												
Classroom facilities and resources were adequate for the teaching of the course.												
Response Option	Weight	Frequency	Perc	ent	Percer	nt Respons	ses		Me	ans		
Almost Always	(5)	4	100.0	00%				5.00	4.67			
Often	(4)	0	0.00	0%								
Sometimes	(3)	0	0.00	0%	1							
Rarely	(2)	0	0.00	0%	1							
Almost Never	(1)	0	0.00	0%								
	•				0 25	5 50	100	Instructor	Department			
Response Rate	Mean	STD		Med	lian		Depa	artment	Mean	STD	Median	
4/16 (25.00%)	5.00	0.00		5.0	00			159	4.67	0.74	5.00	

Course: MUSICIANSHIPIV0011182: MUTH2130-001-1182-MUTH2130 Sect 001 1182: Michael Lively

Instructor: Michael Lively \*
Response Rate: 4/16 (25.00 %)

### 5 - Please comment on the strengths/weaknesses of the instructor and/or offer any suggestions for improving the course.

Response Rate

4/16 (25%)

- Dr. Lively has been a pleasure to take classes from, doesn't make content more difficult than is necessary, and genuinely cares about his students. He is certainly one of the best instructors at SMU.
- Thank you for a great two years Dr. Lively
- Nice
- Dr. Lively has no weaknesses. Seriously. I love this professor and I love his class. All of the homework, tests, and other assignments tie in together. Can't find a single thing to complain about. Ready to have him again next semester.

Course: MUSICTHEORYIV0011182: MUTH2230-001-1182-MUTH2230 Sect 001 1182: Michael Lively

Instructor: Michael Lively \*
Response Rate: 4/15 (26.67 %)

1 - Please Answer Each of the Following														
How would you rate the instructor's open	How would you rate the instructor's openness to diverse viewpoints and backgrounds?													
Response Option	Weight	Frequency	Per	cent	Perce	nt Respo	nses		Mea	ans				
Well Above Average	(5)	4	100	.00%				5.00	4.54					
Above Average	(4)	0	0.0	00%	1									
Average	(3)	0	0.0	00%	1									
Below Average	(2)	0	0.0	00%	1									
Well Below Average	(1)	0	0.0	00%										
	•				0 2	5 50	100	Instructor	Department					
Response Rate	Mean	STD		Ме	dian		Depa	artment	Mean	STD	Median			
4/15 (26.67%)	5.00	0.00		5	.00		4	460	4.54	0.83	5.00			

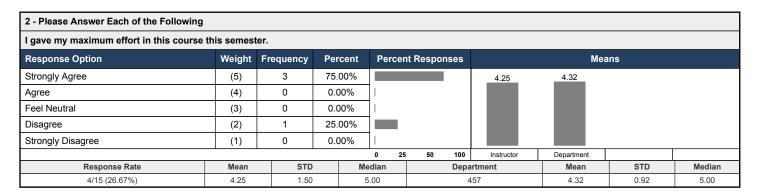
1 - Please Answer Each of the Following											
How would you rate the instructor's open	ness to div	erse viewpoi	nts an	d back	grounds	s?					
Response Option	Weight	Frequency	Perc	cent	Perce	nt Respon	ses		Mea	ins	
Well Above Average	(5)	4	100.	00%				5.00	4.55		
Above Average	(4)	0	0.0	0%	1						
Average	(3)	0	0.0	0%							
Below Average	(2)	0	0.0	0%							
Well Below Average	(1)	0	0.0	0%							
	•				0 25	5 50	100	Instructor	Department		
Response Rate	Mean	STD		Me	dian		Depa	rtment	Mean	STD	Median
4/15 (26.67%)	5.00	0.00		5.	.00		4	149	4.55	0.83	5.00

2 - Please Answer Each of the Following										
The course objectives were clearly comm	unicated.									
Response Option	Weight	Frequency	Perce	ent Perc	ent Respo	nses		Mea	ans	
Strongly Agree	(5)	4	100.0	0%			5.00	4.49		
Agree	(4)	0	0.00	%						
Feel Neutral	(3)	0	0.00	%						
Disagree	(2)	0	0.00	%						
Strongly Disagree	(1)	0	0.00	%						
	•			0	25 50	100	Instructor	Department		
Response Rate	Mean	STD		Median		Depa	rtment	Mean	STD	Median
4/15 (26.67%)	5.00	0.00		5.00		4	61	4.49	0.84	5.00

[											
2 - Please Answer Each of the Following											
The learning activities and assessment n	ethods refl	ected the sta	ted co	urse o	bjective	s.					
Response Option	Weight	Frequency	Per	cent	Perce	nt Respor	ises		Mea	ans	
Strongly Agree	(5)	4	100.	.00%				5.00	4.50		
Agree	(4)	0	0.0	0%							
Feel Neutral	(3)	0	0.0	0%							
Disagree	(2)	0	0.0	0%							
Strongly Disagree	(1)	0	0.0	0%							
					0 2	5 50	100	Instructor	Department		
Response Rate	Mean	STD		Me	dian		Depa	artment	Mean	STD	Median
4/15 (26.67%)	5.00	0.00		5	5.00		4	456	4.50	0.83	5.00

Course: MUSICTHEORYIV0011182: MUTH2230-001-1182-MUTH2230 Sect 001 1182: Michael Lively

Instructor: Michael Lively \*
Response Rate: 4/15 (26.67 %)



### 3 - Briefly describe:the most significant idea(s) /skill(s) that you learned through this course this semester, andhow this course affected your artistic/intellectual growth, values, or perceptions, etc.

Response Rate 3/15 (20%)

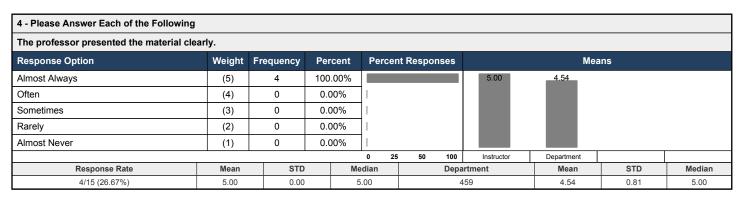
- Understanding how music is composed and it's structure assists in understanding how to read and perform it. I also learned that particular textbook authors have questionable accuracy and possibly even present mildly bogus information.
- What is a scale?
- The most significant skill I learned was how to do research on a composer. This course greatly increased my ability to analyze difficult pieces of music.

4 - Please Answer Each of the Following												
The professor was well prepared for clas	s meetings	•										
Response Option	Weight	Frequency	Per	cent	Perce	ent Resp	onses			Mea	ans	
Almost Always	(5)	4	100.	.00%					5.00	4.75		
Often	(4)	0	0.0	0%	1			ш				
Sometimes	(3)	0	0.0	0%	1			ш				
Rarely	(2)	0	0.0	0%	1			ш				
Almost Never	(1)	0	0.0	0%	1							
					0 2	25 50	100		Instructor	Department		
Response Rate	Mean	STD		Me	dian		Dep	artme	nt	Mean	STD	Median
4/15 (26.67%)	5.00	0.00		5	.00			458		4.75	0.57	5.00

4 - Please Answer Each of the Following										
The professor was available and willing to	help stud	ents.								
Response Option	Weight	Frequency	Perc	ent Perce	nt Respons	ses		Mea	ans	
Almost Always	(5)	4	100.0	00%			5.00	4.69		
Often	(4)	0	0.00	)%						
Sometimes	(3)	0	0.00	)%						
Rarely	(2)	0	0.00	)%						
Almost Never	(1)	0	0.00	0%						
	•			0 2	25 50	100	Instructor	Department		
Response Rate	Mean	STD		Median		Depa	rtment	Mean	STD	Median
4/15 (26.67%)	5.00	0.00		5.00		4	159	4.69	0.70	5.00

Course: MUSICTHEORYIV0011182: MUTH2230-001-1182-MUTH2230 Sect 001 1182: Michael Lively

Instructor: Michael Lively \*
Response Rate: 4/15 (26.67 %)



4 - Please Answer Each of the Following										
The professor used time effectively.										
Response Option	Weight	Frequency	Perc	cent Perce	nt Respons	es		Mea	ans	
Almost Always	(5)	3	75.0	00%			4.75	4.59		
Often	(4)	1	25.0	00%						
Sometimes	(3)	0	0.0	0%						
Rarely	(2)	0	0.0	0%						
Almost Never	(1)	0	0.0	0%						
	•			0 2	5 50	100	Instructor	Department		
Response Rate	Mean	STD		Median		Depa	rtment	Mean	STD	Median
4/15 (26.67%)	4.75	0.50		5.00		4	57	4.59	0.74	5.00

4 - Please Answer Each of the Following											
The purpose, content, and organization of	f the cours	e were clearly	/ comi	municate	d.						
Response Option	Weight	Frequency	Per	cent	Percer	nt Respon	ises		Ме	ans	
Almost Always	(5)	4	100.	.00%				5.00	4.56		
Often	(4)	0	0.0	00%							
Sometimes	(3)	0	0.0	00%							
Rarely	(2)	0	0.0	00%							
Almost Never	(1)	0	0.0	00%							
				0	25	5 50	100	Instructor	Department		
Response Rate	Mean	STD		Medi	an		Depa	ırtment	Mean	STD	Median
4/15 (26.67%)	5.00	0.00		5.00	)		4	157	4.56	0.84	5.00

4 - Please Answer Each of the Following									
Class assignments and/or papers were cl	allenging	and relevant.							
Response Option	Weight	Frequency	Perc	ent Perce	nt Responses		Me	ans	
Almost Always	(5)	4	100.0	0%		5.00	4.56		
Often	(4)	0	0.00	%					
Sometimes	(3)	0	0.00	%					
Rarely	(2)	0	0.00	%					
Almost Never	(1)	0	0.00	%					
	•			0 2	5 50 100	Instructor	Department		
Response Rate	Mean	STD		Median	De	partment	Mean	STD	Median
4/15 (26.67%)	5.00	0.00		5.00		458	4.56	0.80	5.00

**Course:** MUSICTHEORYIV0011182: MUTH2230-001-1182-MUTH2230 Sect 001 1182: Michael Lively

Instructor: Michael Lively \*
Response Rate: 4/15 (26.67 %)

4 - Please Answer Each of the Following											
Course materials and/or textbooks were	useful.										
Response Option	Weight	Frequency	Per	cent	Percer	nt Respon	ses		Mea	ans	
Almost Always	(5)	4	100.	.00%				5.00	4.39		
Often	(4)	0	0.0	00%							
Sometimes	(3)	0	0.0	00%							
Rarely	(2)	0	0.0	00%							
Almost Never	(1)	0	0.0	00%							
	'				0 25	50	100	Instructor	Department		
Response Rate	Mean	STD		Med	dian		Depa	artment	Mean	STD	Median
4/15 (26.67%)	5.00	0.00		5.	00			451	4.39	1.00	5.00

4 - Please Answer Each of the Following												
Tests reflected the material covered in th	e course.											
Response Option	Weight	Frequency	Per	cent	Perce	ent R	espons	es		Mea	ans	
Almost Always	(5)	4	100	.00%					5.00	4.63		
Often	(4)	0	0.0	00%	1							
Sometimes	(3)	0	0.0	00%								
Rarely	(2)	0	0.0	00%								
Almost Never	(1)	0	0.0	00%								
	· ·				0 2	25	50	100	Instructor	Department		
Response Rate	Mean	STD		Me	dian			Depa	artment	Mean	STD	Median
4/15 (26.67%)	5.00	0.00		5	.00			4	450	4.63	0.77	5.00

4 - Please Answer Each of the Following											
The grading policy was fair and clearly de	efined.										
Response Option	Weight	Frequency	Per	cent	Percer	nt Respon	ses		Ме	ans	
Almost Always	(5)	4	100.	.00%				5.00	4.57		
Often	(4)	0	0.0	00%							
Sometimes	(3)	0	0.0	00%							
Rarely	(2)	0	0.0	00%							
Almost Never	(1)	0	0.0	00%							
					0 25	50	100	Instructor	Department		
Response Rate	Mean	STD		Med	lian		Depa	ırtment	Mean	STD	Median
4/15 (26.67%)	5.00	0.00		5.0	00		4	157	4.57	0.85	5.00

4 - Please Answer Each of the Following									
Classroom facilities and resources were	dequate fo	or the teachin	g of the	course.					
Response Option	Weight	Frequency	Perc	ent Perce	nt Responses		Me	ans	
Almost Always	(5)	4	100.0	0%		5.00	4.67		
Often	(4)	0	0.00	%					
Sometimes	(3)	0	0.00	%					
Rarely	(2)	0	0.00	%					
Almost Never	(1)	0	0.00	%					
	•			0 2	5 50 10	) Instructor	Department		
Response Rate	Mean	STD		Median	De	partment	Mean	STD	Median
4/15 (26.67%)	5.00	0.00		5.00		459	4.67	0.74	5.00

Course: MUSICTHEORYIV0011182: MUTH2230-001-1182-MUTH2230 Sect 001 1182: Michael Lively

Instructor: Michael Lively \*
Response Rate: 4/15 (26.67 %)

### 5 - Please comment on the strengths/weaknesses of the instructor and/or offer any suggestions for improving the course.

Response Rate

3/15 (20%)

• Dr. Lively has been a pleasure to take classes from, doesn't make content more difficult than is necessary, and genuinely cares about his students. He is certainly one of the best instructors at SMU.

- · Raised really good stakes
- Once again, zero complaints bout this class. Dr. Lively is the best at what he does. Ready to have him again next semester.