Black Jack Ridge Production Sale



October 20, 2016 9:00 a.m. Milton Beard Family Santa Fe, TN

TRADITION AUCTION SERVICE, LLC FIRM# 5762

Terms and Conditions

TERMS: The terms of the sale are cash, check, or wire transfer for the full purchase price in U.S. funds on sale day. Parties unkown to the seller or sale management must furnish a statement or letter from his/her bank or a certified check. The seller, sponsor, or sale manager reserves the right to require payment by wire transfer, certified check, or in cash. If other arrangements for payment are made with the seller, a written agreement acknowledging such terms and signed by both parties must be filed with the sale clerk prior to release. All payments must be made to the sale clerk. No release will be given prior to a satisfactory settlement, whereupon a signed order from the clerk must be presented to the loading supervisor. Seller retains title until payment has been honored unless other arrangements are made. Buyers are entitled to warranties as listed below only after full compliance with these terms.

SALE POSITIVE: The highest bidder shall be the buyer. Every animal is pledged to absolute sale unless withdrawn for cause as determined by the sale manager. In case of dispute the animal shall again be put up for advance bids, and if there be no advance bid, the animal shall be sold to the person from whom the auctioneer accepted the last bid. If two or more claim the bid, the auctioneer shall indicate the party whose bid was recognized. Other claimants will be given an opportunity to increase the bid. Bidding directly or indirectly on an animal in which the bidder or any person for whom the bid is made has an ownership interest is prohibited unless the intention to bid is disclosed specific to each animal in the catalog or announced from the auction stand.

CATALOG INFORMATION: The material in the sale catalog has been carefully edited. Any errors, omissions, or information noted after printing of the catalog will be announced from the auction stand. Such announcements will take precedence over printed matter in the catalog. In any event, neither the sponsor nor the sale manager shall be responsible for errors or omissions.

RISK: All animals are at the buyer's risk as soon as struck off, but will be cared for at no cost for 24 hours. Buyers must make arrangements for care of their purchases beyond the 24 hour period. Animals are solely at the seller's risk prior to being struck off, including that time while under the care and supervision of the sponsor or sale manager.

BREEDING WARRANTY: All animals are sold "as is" in regard to pregnancy or breeding status. No animals are guaranteed pregnant, to breed, to deliver normal calves, or to carry calves to term. However, all animals that have been bred for a reasonable period of time will be checked by a licensed veterinarian before the sale and his diagnosis will be announced, but not guaranteed.

WARRANTY: The seller warrants clear title to the animal and other items sold and the right to sell the same. The seller makes no other warranties, express or implied, including without limitation, merchantability or fitness for a particular purpose. All warranties cease when an animal is resold or transferred by the original purchaser.

HEALTH CERTIFICATE: The seller will provide to the buyer an official health certificate for interstate shipment of each animal. No warranty is made as to the condition or health of the animal or the result of any future health test or as to the condition of an animal's udder following calving.

SHIPPING: Assistance will be given in loading and shipping animals after the sale but no risk is assumed by anyone associated with the sale when such assistance is given. All costs, risks and responsibilities are borne by the buyer, and transportation charges on all animals subject to adjustment shall be paid by the buyer, unless other arrangements are made.

ABSENTEE BIDDERS: While it is preferable for prospective bidders to attend the sale in person, for the convenience of those not present, members of the sales force will represent you at the sale. Others handling bids for absentee buyers should identify themselves to the sponsor or sale manager before the sale to ensure that the terms of the sale are complied with. Any person handling a bid for an absentee buyer does so as agent only and is not responsible to the buyer for any animal he may purchase in that capacity.

RESPONSIBILITY: The seller is solely responsible for all warranties, as to animals or other property offered for sale. The sale manager, auctioneer and sponsor are acting as agents only and are not responsible for the title, condition, quality, fitness, or productiveness of any animals or other items sold. Examination of all purchases should be made immediately after purchase, and any complaint must be reported to the sale manager before the close of the sale. Neither the sale manager, the sponsor, the seller, the auctioneer, nor anyone associated with the sale shall be responsible for accident, injury or property loss to anyone attending the sale. The sale manager, sponsor, and auctioneer shall not be liable for payment of the purchase price of any animal or other item sold. In submitting entries and/or selling animals or other items, the seller agrees to the terms and conditions set forth herein and assumes full responsibility of his or her animals.

PTPT

+1478

+1643

1073 07/07/2011 FEMALE

BLK-J-RIDGE CADET 1073 USA 70228926 100%RHA-NA

BLACKJACK RIDGE DAIRY 7500 G LAWRENCE RD SANTA FE, TN 38482-3393

931/682-2221

PTA +51M# -3F# -8P# 34%R 8/2016 PTA +2.1PL# 2.90SCS# +.8DPR# 8.1%DCE# PTA +.17T# +.23UDC# -.62FLC# 30%R 8/2016

AGE X DAYS MILK DCRM % FAT % PRT DCRC

HD GTPI +1477G

> ртрт +1345

* 3-08 3 305 28090 97 3.3 926 2.9 808 90 FUSTEAD EMORY BLITZ-ET -----USA 17013604 100%RHA-NA TV TL 12-06 95 EEEE GM 2/05

03/02/1996

Fresh 7-1-16 103 lb 3.7 3.3 2-6 26,812 3.8 2.7

3-8 28,091 3.3 2.9

Bred 9-15-16 200HD2792

-3P 99%R 8/2016 -2F PTA +1466M PTA -100NM -.20%F -.17%P 49%US
PTA -.5PL 3.11SCS -3.8DPR 8.7%DCE
PTA +.33T +.15UDC +.08FLC 99%R 8/2016

CTPT +1518 BY-MY PRESCOTT CASSIE

USA 17206003 100%RHA-NA TV 3-02 90 VEVVE GMD DOM

10/01/1996

+10F -12P 85%R 8/2016 PTA -378M PTA +36NM +.09%F +.00%P

PTA +2.2PL 2.88SCS +1.2DPR 10.0%DCE

PTA -.68T -1.25UDC -1.14FLC 85%R 8/2016

AGE X DAYS MILK DCRM % FAT % PRT DCRC *** 1-10 2 305 28790 95 3.8 1080 3.0 851 95 365 33680 95 3.7 1261 3.0 1002 95

50K GTPI *** 3-00 2 305 34130 95 4.1 1408 2.9 982 95 +1819G 365 39090 95 4.1 1597 2.9 1145 95

BY-MY BLITZ CADET-ET USA 60182858 100%RHA-NA TR TV TL TY TD 05/04/2002 5-09 91 EEEV

PTA +715M +12F +2P 99%R PTA +177NM -.05%F -.07%P 81%US +2P 99%R 8/2016 PTA +3.6PL 2.85SCS +.7DPR 7.1%DCE

PTA +.34T +.48UDC -.73FLC 99%R 8/2016

BLK-J-RIDGE HB1 RUBENS 574 USA 65984717 100%RHA-NA 04/05/2009

PTA -614M# -17F# -17P# 35%R 8/2016 PTA +.6PL# 2.95SCS# +.8DPR# 9.0%DCE# PTA +.00T# -.02UDC# -.51FLC# 20%R 8/2016

VT-POND-VIEW BLKJRDG HB1-ET USA 137993594 100%RHA-NA PTPI 09/07/2005

> PTA -1509M -33P 81%R 8/2016 -25F PTA -233NM +.12%F +.05%P100%US

> PTA -1.5PL 2.96SCS +.9DPR PTA +.21T# +.28UDC# -.49FLC# 45%R 8/2016

PTPT +1615 BLK-J-RIDGE POTTER 76

USA 63331939 100%RHA-NA 12/02/2006

+0P 59%R 8/2016 PTA +282M -8F +84NM -.07%F -.03%P PTA

PTA +2.7PL 2.94SCS +.6DPR 8.0%DCE PTA -.21T# -.31UDC# -.52FLC# 34%R 8/2016

AGE X DAYS MILK DCRM % FAT % PRT DCRC * 2-04 3 305 26740 96 4.3 1151 2.9 774 85 * 3-03 3 305 24570 97 4.4 1082 3.0 736 89 * 5-11 3 305 35700 85 3.2 1129 2.7 972 79 * 8-08 3 305 21410 97 3.3 713 2.8 589 87 LIFE 2344 204330 3.8 7700 2.8 5773



PTPI +1640

1102 08/24/2011 FEMALE

BLK-J-RIDGE OLIN 1102 USA 70759350 99%RHA-I

BLACKJACK RIDGE DAIRY 7500 G LAWRENCE RD SANTA FE, TN 38482-3393 931/682-2221

-----USA 123066734 100%RHA-NA TV TL TY

PTA +705M# -17F# +16P# 35%R 8/2016 PTA -.7PL# 2.93SCS# -.9DPR# 7.4%DCE#

PTA +.12T# +.44UDC# +.34FLC# 32%R 8/2016

AGE X DAYS MILK DCRM % FAT % PRT DCRC * 3-04 3 305 31010 96 3.1 953 3.0 942 89 HARTLINE TITANIC-ET HD GTPI

+1529G

HD GTPI +1740G

PTPT

+1381

Fresh 7-7-16

109 lbs

2-4 23,017 3.1 3.0 SULLY-G ADDISON OPIUM-ET USA 131128031 99%RHA-I CV TL 2-08 87 +VVVV GMD DOM

3-4 31,006 3.1 3.0

Bred 9-29-16 - 7HO11419

PTA +310M +4F +10P 99%R PTA -102NM -.03%F +.00%P 7%US +10P 99%R 8/2016

PTA -3.6PL 3.08SCS -3.2DPR 12.4%DCE PTA +.60T +.42UDC +1.64FLC 99%R 8/2016

GM 8/08 05/03/1998

+1749G

02/11/2001

PTA +901M +0F +22P PTA +103NM -.12%F -.02%P +22P 88%R 8/2016

PTA -1.0PL 2.77SCS -1.0DPR 6.2%DCE PTA +.18T -.04UDC +.96FLC 86%R 8/2016

AGE X DAYS MILK DCRM % FAT % PRT DCRC * 2-01 3 305 27300 99 4.4 1190 3.4 925 89

50K GTPT

+1723G

+1560

MR M-P ALTAOLIN-ET USA 136665906 99%RHA-I TV TL TY 04/30/2005

+23P 98%R 8/2016

PTA +1092M -36F +23P 98%R 8/
PTA +50NM -.27%F -.04%P 40%US
PTA +.9PL 2.84SCS -.2DPR 7.4%DCE

PTA +.25T +.79UDC +1.09FLC 94%R 8/2016

BLK-J-RIDGE MICKEY 659 USA 68578254 100%RHA-NA 09/30/2009

PTA +317M# +3F# +8P# 40%R 8/2016 PTA -2.3PL# 3.01SCS# -1.5DPR# 7.3%DCE# PTA -.02T# +.09UDC# -.42FLC# 33%R 8/2016 KED MERCHANT MICKEI USA 134774688 100%RHA-NA TR TV TL TY TD KED MERCHANT MICKEY

09/09/2003 PTPI 9-01 90 VEEV

PTA +950M +13F +32P 99%R 8/2016 PTA +99NM -.08%F +.01%P 53%US PTA -1.8PL 3.13SCS -3.0DPR 6.3%DCE

PTA +.33T +.40UDC +.07FLC 99%R 8/2016

BLK-J-RIDGE TOYSTORY 105-ET

USA 63853090 100%RHA-NA 01/13/2007

-16P 61%R 8/2016 -8F PTA -317M

-.02%P +.01%F PTA -165NM

PTA -2.7PL 2.88SCS +.0DPR 8.2%DCE


PTA -.37T# -.23UDC# -.90FLC# 31%R 8/2016

AGE X DAYS MILK DCRM % FAT % PRT DCRC

* 2-08 3 305 23030 97 3.8 877 3.0 690 90

* 3-09 3 305 30830 97 4.7 1464 2.8 873 90 * 5-10 3 305 34200 85 3.4 1170 2.6 888 79

LIFE 1298 118890 4.0 4741 2.8 3358



PTPI +1743 10/11/2011 FEMALE

BLK-J-RIDGE IOTA 1159 USA 70759407 87%RHA-NA

BLACKJACK RIDGE DAIRY 7500 G LAWRENCE RD SANTA FE, TN 38482-3393

931/682-2221

PTA +2M# +20F# +9P# 38%R 8/2016 PTA -2.0PL# 3.12SCS# +.2DPR# 6.0%DCE# PTA +.53T# +.44UDC# +.19FLC# 37%R 8/2016

Fresh 9-22-16 92 1bs 2-1 25,023 4.0 2.9 4-0 33,325 4.0 2.9

HD GTPT O-BEE MANFRED JUSTICE-ET +1961G USA 122358313 100%RHA-NA TR TV TL TD 7-07 94 EEEE GM 12/11 03/08/1998

+28P 99%R 8/2016 +40F PTA +248M

+1635G REGANCREST ITO ISA

2-09 86 +E+VV GMD

-26F -5P 88%R 8/2016 PTA -403M

PTA -2.0PL 3.01SCS +2.0DPR 5.8%DCE PTA +.38T +.83UDC -.18FLC 87%R 8/2016

*** 2-00 2 305 26180 103 3.7 978 3.3 867 95 365 31510 103 3.6 1143 3.3 1051 95

50K GTPI -----+2179G

REGANCREST ALTAIOTA-ET USA 61898306 100%RHA-NA TV TL TY TD

GM 12/14 06/12/2005

PTA +490M +52F +32P 99%R PTA +383NM +.12%F +.06%P 18%US +52F +32P 99%R 8/2016 PTA +.OPL 3.00SCS +1.4DPR 5.6%DCE

PTA +1.33T +1.14UDC +.96FLC 99%R 8/2016 CTPI

BLK-J-RIDGE ROBERVL 1481-TW USA 64860082 75%RHA-NA

* 4-06 3 241 10170

09/11/2008 3-05 80 +VGFG -12F

PTA -486M PTA -290NM +.02%F +.00%P PTA -4.0PL 3.24SCS -1.0DPR 6.4%DCE

PTA -.28T -.26UDC -.58FLC 48%R 8/2016 USA 61361485 50%RHA-NA

-15P 53%R 8/2016

+1300

AGE X DAYS MILK DCRM % FAT % PRT DCRC * 2-01 3 186 9840 3.7 363 3.0 299 PTA -560M

3.6 370 3.0 307

PTA +371NM +.12%F +.08%P 60%US PTA +2.8PL 2.85SCS +2.7DPR 6.6%DCE PTA -1.13T -1.30UDC +.17FLC 99%R 8/2016 IMP GTPI

USA 60870571 100%RHA-NA 05/05/2002

PTA -67NM -.04%F +.03%P

50K GTPI +1542G

AVENHAM-I ROBERVAL-ET CAN 7528915 100%RHA-NA TV TL 04/10/2006

> -77M -2P 94%R 8/2016 +11F PTA PTA -61NM +.05%F +.00%P100%US PTA -.6PL 3.16SCS -1.0DPR 9.6%DCE PTA +.34T -.10UDC -.55FLC 92%R 8/2016

BLK-J-RIDGE AARON 1368 ± 1220 10/29/2003

-29F -14P 52%R 8/2016

-.03%F +.01%P PTA -316NM -PTA -4.1PL 3.10SCS -1.4DPR 6.4%DCE PTA -1.02T -.72UDC -.01FLC 34%R 8/2016

AGE X DAYS MILK DCRM % FAT % PRT DCRC * 1-10 3 305 23990 97 4.2 998 2.9 684 90

* 4-10 3 305 26530 98 4.5 1200 3.0 784 90



PTPI

+1751G

1160 10/13/2011 FEMALE

50K GTPI

+1527G

PTPI

+1480

BLK-J-RIDGE ALEXANDER 1160 USA 70759408 99%RHA-NA

+1623 BLACKJACK RIDGE DAIRY 7500 G LAWRENCE RD

SANTA FE, TN 38482-3393 931/682-2221

PTA +59M# +21F# -3P# 34%R 8/2016 PTA -1.5PL# 2.99SCS# -2.3DPR# 8.6%DCE# PTA +.72T# +.56UDC# +.16FLC# 32%R 8/2016

> HD GTPI +1459G COMESTAR STORMATIC-ET CAN 6947936 100%RHA-NA TV TL

115 165

Fresh 9-13-16

2-5 27,197 3.5 2.7

3-11 29,855 3.5 2.7

09/07/1997 CAN EX GM 2/07

-9P 99%R 8/2016 PTA +28M -19F PTA +28M -19F -9P 99%R PTA -158NM -.08%F -.04%P 11%US PTA -.9PL 3.22SCS -1.8DPR 8.7%DCE

PTA +.74T -.24UDC +1.70FLC 99%R 8/2016

50K GTPI +1601G NEU-WAY PATRON ALLIE-ET

USA 17216847 100%RHA-NA CV TM 2-08 87 VE+VV GMD DOM

01/13/1997

PTA +188M +46F +12P 94%R 8/ PTA +116NM +.14%F +.02%P PTA -.8PL 3.14SCS -1.9DPR 8.5%DCE +12P 94%R 8/2016

PTA -.46T -.90UDC -1.41FLC 93%R 8/2016

AGE X DAYS MILK DCRM % FAT % PRT DCRC *** 1-11 2 305 30460 100 3.9 1185 3.1 930 100 365 35440 100 3.9 1398 3.1 1101 100

HD GTPI -----

GOLDEN-OAKS ST ALEXANDER-ET USA 61133837 100%RHA-NA TR TV TL TY TD

06/19/2003 8-02 94 EEEE

+2P 99%R 8/2016

PTA +163M +51F +2P 99%R 8/
PTA +132NM +.16%F -.01%P 51%US
PTA -.5PL 3.08SCS -3.1DPR 9.2%DCE

PTA +1.04T +.49UDC +.87FLC 99%R 8/2016

PTPI BLK-J-RIDGE HAGEN 649 +1497USA 68578244 99%RHA-NA 09/23/2009

-10F# -7P# 38%R 8/2016 PTA -45M# PTA -2.4PL# 2.90SCS# -1.5DPR# 7.9%DCE#

PTA +.39T# +.63UDC# -.56FLC# 27%R 8/2016

AGE X DAYS MILK DCRM % FAT % PRT DCRC 5-07 3 305 28980 97 3.5 1021 2.6 739 90 LIFE 1456 125240 3.7 4680 2.8 3538

SANDY-VALLEY HAGEN-ET USA 62188742 100%RHA-NA

08/24/2006

PTA -172M -26F -4P 92%R 8/ PTA -126NM -.07%F +.01%P100%US PTA -2.7PL 2.82SCS -1.7DPR 7.1%DCE -4P 92%R 8/2016

PTA +.68T +1.27UDC -.57FLC 78%R 8/2016

BLK-J-RIDGE MARCONI 719 USA 62046330 99%RHA-NA 05/09/2005

-9P 58%R 8/2016 PTA +82M +6F -PTA

-PTA -83NM +.01%F -.04%P PTA -2.1PL 2.97SCS -1.2DPR 8.6%DCE PTA +.10T# -.02UDC# -.54FLC# 30%R 8/2016

AGE X DAYS MILK DCRM % FAT % PRT DCRC * 1-10 3 305 26030 97 4.3 1109 2.7 701 90

PTPT +1522

1170 10/28/2011 FEMALE

BLK-J-RIDGE HB31 1170 USA 70759418 99%RHA-NA

BLACKJACK RIDGE DAIRY 7500 G LAWRENCE RD

SANTA FE, TN 38482-3393 931/682-2221

PTA +108M# +12F# -7P# 30%R 8/2016 PTA -.8PL# 3.14SCS# -1.5DPR# 8.0%DCE#

PTA +.29T# -.12UDC# +.11FLC# 18%R 8/2016

50K GTPI +1917G

AGE X DAYS MILK DCRM % FAT % PRT DCRC * 3-04 3 305 34140 97 3.5 1185 2.6 888 90 EMERALD-ACR-SA T-BAXTER

-----USA 132973942 100%RHA-NA B/R TV TL TY TD 04/07/2002

Fresh 6-23-16 100 lbs 3.1 2.5 1-10 29,505 3.3 2.4 3-4 34,140 3.5 2.6

+14P 99%R 8/2016 PTA +1207M +48F PTA +292NM +.01%F -.08%P 19%US
PTA +3.1PL 3.05SCS -2.5DPR 7.7%DCE
PTA +.92T +.49UDC +1.02FLC 99%R 8/2016 CTPT

BLK-J-RIDGE WINCHESTER 262 USA 60568810 100%RHA-NA

+1417

PRT DCRC

50K GTPI +1615G

PTPI

+1247

3-05 84 +VVV+

11/20/2001

+17F -8P 66%R 8/2016 PTA +86M PTA -21NM +.05%F -.04%P PTA +.1PL 3.04SCS +.2DPR 8.7%DCE

PTA -1.35T -1.84UDC -1.32FLC 52%R 8/2016

* 4-01 3 281 28060 96 5.1 1433 2.7 762 89 * 4-11 3 305 30650 97 4.4 1338 2.8 848 91 * 6-00 3 305 30930 97 4.3 1317 2.6 817 90 PTPI * 7-00 3 305 33080 97 4.5 1482 2.7 881 88 +1620 LIFE 1991 183970 4.5 8258 2.7 4991

BLK-J-RIDGE BAXTER NO 31 USA 140631427 100%RHA-NA 11/28/2008

-2P 80%R 8/2016

Bred 9-10-16 200402828

PTA +449M +35F -2P 80%R PTA +119NM +.07%F -.06%P100%US PTA +1.3PL 3.10SCS -1.5DPR

PTA -.22T# -.68UDC# -.15FLC# 38%R 8/2016

BLK-J-RIDGE JAYZ 643 USA 68578238 98%RHA-NA

09/19/2009 4-09 87 VEFVV -12F# -12P# 38%R 8/2016 PTA -233M#

PTA -2.8PL# 3.18SCS# -1.5DPR# 7.9%DCE# PTA +.79T# +.44UDC# +.37FLC# 33%R 8/2016

AGE X DAYS MILK DCRM % FAT % PRT DCRC * 3-04 3 305 27010 93 4.2 1123 2.9 780 85 * 5-07 3 305 29000 97 4.0 1170 3.1 896 90 PTA -586M LIFE 1557 130680 4.2 5475 3.0 3884

...--------

USA 134154363 100%RHA-NA TV TL TY 12/01/2002

HORNLAND JAYZ-ET

USA 64860142 96%RHA-NA

PTPI

+1422

+0P 99%R 8/2016 PTA +120M +3F PTA -50NM -.01%F -.01%P 35%US PTA -1.8PL 3.08SCS -2.9DPR 7.6%DCE PTA +1.58T +1.03UDC +1.30FLC 99%R 8/2016

BLK-J-RIDGE ROY 241

10/06/2007 -23P 52%R 8/2016 -26F PTA -303NM -.02%F -.02%P

-PTA -3.8PL 3.28SCS +.0DPR 8.2%DCE PTA +.00T# -.15UDC# -.56FLC# 34%R 8/2016

AGE X DAYS MILK DCRM % FAT % PRT DCRC * 1-11 3 93 2990 4.4 132 3.2 96 _____ _____




100% Registered Holstein Ancestry (RHA-NA) 11/23/2011 FEMALE BLK-J-RIDGE CADET 1201 ± 1595 BLACKJACK RIDGE DAIRY USA 71113529 100%RHA-NA 7500 G LAWRENCE RD SANTA FE, TN 38482-3393 PTA +112M# -8F# -4P# 35%R 8/2016 PTA +1.2PL# 2.90SCS# -.2DPR# 7.6%DCE# 931/682-2221 PTA +.19T# +.07UDC# -.24FLC# 32%R 8/2016 HD GTPI AGE X DAYS MILK DCRM % FAT % PRT DCRC * 3-06 3 288 24180 97 3.6 882 2.9 710 89 FUSTEAD EMORY BLITZ-ET +1477G -----USA 17013604 100%RHA-NA TV TL 03/02/1996 12-06 95 EEEE GM 2/05 Fresh 8-2-16 PTA +1466M -2F -3P 99%R PTA -100NM -.20%F -.17%P 49%US -3P 99%R 8/2016 101 lbs 3.0 3.1 PTA -.5PL 3.11SCS -3.8DPR 8.7%DCE PTA +.33T +.15UDC +.08FLC 99%R 8/2016 CTPT +1518 BY-MY PRESCOTT CASSIE 1-11 25,666 3.6 2.8° USA 17206003 100%RHA-NA TV 3-02 90 VEVVE GMD DOM 10/01/1996 3-6 24,176 3.6 2.8 PTA -378M +10F -12P 85%R 8/
PTA +36NM +.09%F +.00%P
PTA +2.2PL 2.88SCS +1.2DFR 10.0%DCE -12P 85%R 8/2016 PTA -.68T -1.25UDC -1.14FLC 85%R 8/2016 AGE X DAYS MILK DCRM % FAT % PRT DCRC *** 1-10 2 305 28790 95 3.8 1080 3.0 851 95 365 33680 95 3.7 1261 3.0 1002 95 50K GTPI *** 3-00 2 305 34130 95 4.1 1408 2.9 982 95 +1819G 365 39090 95 4.1 1597 2.9 1145 95 BY-MY BLITZ CADET-ET USA 60182858 100%RHA-NA TR TV TL TY TD 5-09 91 EEEV 05/04/2002
 PTA
 +715M
 +12F
 +2P
 99%R
 8/PTA

 PTA
 +177NM
 -.05%F
 -.07%P
 81%US

 PTA
 +3.6PL
 2.85SCS
 +.7DPR
 7.1%DCE
 +2P 99%R 8/2016 50K GTPI +1444G RI-VAL-RE BUCKEYE NEYO USA 63203820 100%RHA-NA TV TL PTA +.34T +.48UDC -.73FLC 99%R 8/2016 12/28/2006 PTPI +1386 BLK-J-RIDGE NEYO 722 PTA -203M -14F -4P 95%R PTA -66NM -.02%F +.01%P100%US -4P 95%R 8/2016 USA 68578317 100%RHA-NA 11/22/2009 PTA +.3PL 2.93SCS -.8DPR 7.8%DCE PTA -.40T -.89UDC +.20FLC 87%R 8/2016 PTA -491M# -27F# -9P# 39%R 8/2016 PTPT PTA -1.3PL# 2.94SCS# -1.1DPR# 8.0%DCE# +1328 PTA +.04T# -.34UDC# +.26FLC# 30%R 8/2016 BLK-J-RIDGE DURHAM 17 USA 63331880 100%RHA-NA 09/13/2006 PTA -778M -39F -14P 59%R 8/2016 PTA -//8M -39F -14P 595R 8/
PTA -264NM -.04%F +.04%P
PTA -2.8PL 2.95SCS -1.4DPR 8.2%DCE PTA +.47T# +.21UDC# +.31FLC# 34%R 8/2016 FAT % PRT DCRC AGE X DAYS MILK DCRM % * 2-00 3 305 21430 97 4.0 848 3.0 641 90 * 3-02 3 305 19350 98 4.6 884 3.1 608 91 * 4-03 3 305 29270 96 3.8 1109 3.0 874 89

LIFE 1899 143150 3.8 5434 3.0 4309



PTPT

+1500

12/02/2011 FEMALE

BLK-J-RIDGE CADET 1208 USA 71113536 96%RHA-NA +1.656 BLACKJACK RIDGE DAIRY 7500 G LAWRENCE RD

SANTA FE, TN 38482-3393 931/682-2221

PTA +192M# +4F# -8P# 35%R 8/2016 PTA +1.3PL# 2.98SCS# +.6DPR# 8.6%DCE#

PTA +.44T# +.48UDC# -.33FLC# 33%R 8/2016

AGE X DAYS MILK DCRM % FAT % PRT DCRC * 3-06 3 305 30420 97 4.1 1243 2.9 874 89 FUSTEAD EMORY BLITZ-ET HD GTPI +1477G

+1585G

PTPT +1405

-----USA 17013604 100%RHA-NA TV TL 12-06 95 EEEE GM 2/05

03/02/1996

Fresh 8-6-16

112 16s 23 3.2 1-10 26,833 3.6 2.5 3-6 30,422 4.1 2.9

-3P 99%R 8/2016 PTA +1466M -2F PTA +1466M -2F -3P 99%R PTA -100NM -.20%F -.17%P 49%US PTA -.5PL 3.11SCS -3.8DPR 8.7%DCE PTA +.33T +.15UDC +.08FLC 99%R 8/2016

CTPI +1518

BY-MY PRESCOTT CASSIE USA 17206003 100%RHA-NA TV 3-02 90 VEVVE GMD DOM

10/01/1996

PTA -378M +10F -12P 85%R 8/ PTA +36NM +.09%F +.00%P PTA +2.2PL 2.88SCS +1.2DPR 10.0%DCE -12P 85%R 8/2016

PTA -.68T -1.25UDC -1.14FLC 85%R 8/2016

AGE X DAYS MILK DCRM % FAT % PRT DCRC *** 1-10 2 305 28790 95 3.8 1080 3.0 851 95 365 33680 95 3.7 1261 3.0 1002 95

50K GTPI *** 3-00 2 305 34130 95 4.1 1408 2.9 982 95 +1819G 365 39090 95 4.1 1597 2.9 1145 95

BY-MY BLITZ CADET-ET USA 60182858 100%RHA-NA TR TV TL TY TD 05/04/2002 5-09 91 EEEV

PTA +715M +12F +2P 99%R 8/2016 PTA +177NM -.05%F -.07%P 81%US PTA +3.6PL 2.85SCS +.7DPR 7.1%DCE PTA +.34T +.48UDC -.73FLC 99%R 8/2016

BLK-J-RIDGE ADVENT 726 USA 68578321 93%RHA-NA RC 11/26/2009

PTA -331M# -4F# -17P# 39%R 8/2016 PTA -1.0PL# 3.11SCS# +.4DPR#10.0%DCE# PTA +.53T# +.47UDC# +.08FLC# 33%R 8/2016

50K GTPI KHW KITE ADVENT-RED-ET

KHW KITE ADVENT-KED-E1
USA 133002953 100%RHA-NA TV TL TD PTPI 5-00 94 EEEE 12/02/2001

PTA -1205M -22F -28P 99%R 8/2016 PTA -133NM +.09%F +.03%P 79%US PTA +1.1PL 3.10SCS +2.3DPR 11.0%DCE

PTA +1.70T +1.50UDC +1.18FLC 99%R 8/2016

BLK-J-RIDGE BLITZ 1431

USA 62035031 87%RHA-NA 10/13/2005

~6P .57%R 8/2016 PTA +544M +14F PTA +544M +14F -6F 57%R 8/
PTA -115NM -.02%F -.08%P
PTA -3.1PL 3.12SCS -1.6DPR 9.0%DCE

PTA -.65T# -.56UDC#-1.03FLC# 32%R 8/2016

AGE X DAYS MILK DCRM % FAT % PRT DCRC * 2-00 3 305 24740 97 4.4 1090 2.8 682 90 * 3-01 3 300 29080 97 4.7 1367 2.8 801 87

* 4-01 3 141 13570 5.1 686 2.6 359 ______



PTPT

+1583

1222 12/12/2011 FEMALE

BLK-J-RIDGE LARRY 1222 USA 71113550 100%RHA-NA

BLACKJACK RIDGE DAIRY 7500 G LAWRENCE RD SANTA FE, TN 38482-3393

931/682-2221

PTA -97M# +2F# +1P# 39%R 8/2016 PTA -.4PL# 3.07SCS# -.9DPR# 7.6%DCE#

PTA -.01T# +.13UDC# -.04FLC# 33%R 8/2016

AGE X DAYS MILK DCRM % FAT % PRT DCRC

HD GTPI +1752G

> HD GTPI +1478G

> > CTPI +1076

* 2-06 3 305 25970 83 3.1 813 2.8 728 78 AGGRAVATION LAWN BOY P-RED * 3-07 3 305 26740 97 3.5 947 3.1 841 87 USA 133080890 100%RHA-NA PO TV TL TY TD

7-07 93 EEEE GM 8/08 04/03/2002

Fresh 9-23-16 91 165 4.6 3.9 2-6 25,968 3.1 2.8 3-7 26,741 3.5 3.1

+10P 99%R 8/2016 -20F PTA -129M PTA +144NM -.06%F +.05%P 49%US PTA +3.8PL 3.10SCS +1.4DPR 7.2%DCE PTA +.06T +.56UDC +.02FLC 99%R 8/2016

50K GTPI +1797G

CRANEHILL LOU LAURALEE-ET USA 63788907 100%RHA-NA TV

3-03 86 VV++V 06/02/2007

-1F +10P 85%R 8/2016 PTA +410M

PTA +80NM -.06%F -.01%P PTA -.1PL 2.90SCS -.7DPR 8.0%DCE PTA +1.40T +1.34UDC +.41FLC 86%R 8/2016

AGE X DAYS MILK DCRM % FAT % PRT DCRC *** 2-03 2 305 24460 102 3.4 830 3.1 751 95

SOK GTPT

VISION-GEN LAWNBOY LARRY +1899G USA 66631850 100%RHA-NA RC PC TV TL TY TD 09/24/2009

PTA +221M +7F +18P 95%R PTA +214NM +.00%F +.04%P100%US +7F +18P 95%R 8/2016

PTA +2.1PL 3.03SCS +.2DPR 6.7%DCE PTA +.88T +.96UDC +.43FLC 93%R 8/2016

PTPI GM 8/06 12/08/1999 +1271 BLK-J-RIDGE MR SAM 855 USA 62729555 100%RHA-NA 02/13/2006

-16P 60%R 8/2016 PTA -414M -4F PTA -183NM +.04%F -.01%P PTA -2.9PL 3.10SCS -2.0DPR 8.4%DCE

PTA -.89T# -.70UDC# -.50FLC# 37%R 8/2016

PTA -482M +3F -10P 99%K 0/2010 PTA -82NM +.08%F +.02%P 48%US PTA -1.8PL 3.06SCS -3.3DPR 6.8%DCE PTA +.52T +.35UDC +.92FLC 99%R 8/2016

REGANCREST-MR DRHAM SAM-ET

REGANCREST-MR DKHAM SAM-EL USA 207184639 100%RHA-NA TR TV TL

BLK-J-RIDGE FOUR STAR 415 USA 61220566 100%RHA-NA 03/29/2003 2-01 68 PGFGF

AGE X DAYS MILK DCRM % FAT % PRT DCRC

* 2-03 3 305 21400 97 4.3 924 2.8 603 90 PTA -444M -18F -22P 63%R 8/

* 3-07 3 305 22170 97 5.0 1100 3.0 672 90 PTA -280NM -.01%F -.03%P

* 4-08 3 305 29530 97 5.2 1521 2.9 854 90 PTA -2.6PL 3.20SCS -.3DPR 10.0%DCE

LIFE 1521 115350 4.6 5279 2.9 3357 PTA -2.30T -1.74UDC -1.91FLC 50%R 8/2016

-22P 63%R 8/2016

AGE X DAYS MILK DCRM % FAT % PRT DCRC * 1-08 3 305 21470 97 4.5 961 2.6 566 90 * 2-10 3 305 25750 97 5.2 1336 2.6 679 89

* 3-10 3 160 14390 5.2 743 2.7 392

12/15/2011 FEMALE

HD GTPT

+1686G

CTPI

+1388

PRT DCRC

HD GTPI

PTPT

+1523G

+1102M

100% Registered Holstein Ancestry (RHA-NA)

PTPT

+1481

BLACKJACK RIDGE DAIRY 7500 G LAWRENCE RD

SANTA FE, TN 38482-3393 931/682-2221

PTA -206M# -1F# -7P# 25%R 8/2016 PTA -2.0PL# 3.06SCS# -1.2DPR# 9.8%DCE#

PTA +.46T# +.37UDC# +.49FLC# 21%R 8/2016

AGE X DAYS MILK DCRM % FAT % PRT DCRC 3-02 3 305 27620 97 3.5 975 3.0 834 90 SILDAHL AIRRAID

_____USA 131688542 100%RHA-NA TV TL TD 7-09 94 EEEE 06/25/2001

Fresh 8-21-16

109 16 3.3 2.7

BLK-J-RIDGE HB33 1226

USA 71113554 100%RHA-NA

2-1 22,810 3.6 2.9

3-2 27,619 3.5 3.0

PTA +505M +39F +5P 99%R PTA +29NM +.07%F -.04%P 52%US +5P 99%R 8/2016

PTA -1.3PL 3.07SCS -1.8DPR 12.1%DCE PTA +.94T +.88UDC +1.52FLC 99%R 8/2016

BLK-J-RIDGE EMERSON 297 USA 60568845 100%RHA-NA

04/13/2002 3-00 85 V+V+V

-4F -10P 63%R 8/2016 PTA -496M PTA -496M -4F -10F PTA -114NM +.05%F +.02%P

PTA -1.7PL 2.90SCS -.7DPR 8.7%DCE PTA -.94T -.65UDC -.81FLC 53%R 8/2016

AGE X DAYS MILK DCRM % FAT % * 5-08 3 305 27210 97 4.3 1169 2.9 784 89 * 6-07 3 305 26890 97 5.0 1347 3.0 796 87 * 7-07 3 305 29550 97 4.3 1266 3.0 875 91

PTPT * 8-08 3 305 35910 95 4.9 1757 2.9 1057 88 +1535 LIFE 2360 212000 4.5 9510 2.9 6243

BLK-J-RIDGE AIRRAID NO 33 USA 140631436 100%RHA-NA 12/09/2008

BLK-J-RIDGE DURHAM 745

-3P# 41%R 8/2016 PTA +5M# +18F#

PTA -1.5PL# 2.99SCS# -1.3DPR#

PTA +.00T# +.12UDC# +.36FLC# 38%R 8/2016

REGANCREST ELTON DURHAM-ET CTPI USA 2250783 100%RHA-NA TR CV TL

03/13/1994 +1440 7-06 90 EEEV GM 8/01

USA 62046356 100%RHA-NA PTA -697M -50F -9P 99%R 8/2016 09/05/2005 2-04 85 +V++V

-10P 58%R 8/2016 -20F PTA -416M PTA -201NM -.02%F +.01%P

PTA -2.5PL 3.12SCS -1.0DPR 9.2%DCE PTA +.92T +.62UDC +.62FLC 46%R 8/2016

2nd MID-E FALL NAT SR MILKING YR HFR 2007

PTA -193NM -.09%F +.05%P 82%US PTA -1.2PL 2.99SCS +.0DPR 7.3%DCE

PTA +1.52T +1.31UDC +1.33FLC 99%R 8/2016

BLK-J-RIDGE LEDUC 441 USA 61220592 100%RHA-NA 09/01/2003 4-04 81 VV+F+

-12F

AGE X DAYS MILK DCRM % FAT % PRT DCRC * 2-00 3 305 26810 97 3.9 1055 2.9 768 86 * 4-02 3 305 32310 97 4.6 1492 2.8 916 91 PTA -720M

PTA -12UM -12F -24F 58%R 8, -PTA -367NM +.06%F -.01%P PTA -3.3PL 3.34SCS -1.0DPR 11.4%DCE

MACE TYPE EVALUATION

PTA -.93T#-1.31UDC#-1.21FLC# 32%R 8/2016

PRT DCRC AGE X DAYS MILK DCRM % FAT % * 2-00 3 305 24360 97 4.5 1102 2.9 708 90 * 3-08 3 305 22370 97 4.6 1019 3.0 671 90

* 5-09 3 211 10360 4.4 461 3.0 308

-24P 58%R 8/2016



+1665

1242 01/05/2012 FEMALE

BLK-J-RIDGE IOTA 1242 USA 71113570 100%RHA-NA

BLACKJACK RIDGE DAIRY 7500 G LAWRENCE RD SANTA FE, TN 38482-3393 931/682-2221

PTA -219M# +22F# +5P# 39%R 8/2016 PTA -3.0PL# 3.05SCS# -.5DPR# 8.1%DCE#

PTA +.68T# +.24UDC# +.23FLC# 34%R 8/2016

AGE X DAYS MILK DCRM % FAT % PRT DCRC * 3-01 3 305 26650 97 4.5 1190 3.3 892 90 O-BEE MANFRED JUSTICE-ET HD GTPI

----USA 122358313 100%RHA-NA TR TV TL TD

Fresh 8-23-16

7-07 94 EEEE GM 12/11 03/08/1998

103 16 4,3 2.4 2-0 24,250 4,5 3.1 3-1 26,651 4.5 3,3

 PTA
 +248M
 +40F
 +28P
 99%R
 8/2016

 PTA
 +371NM
 +.12%F
 +.08%P
 60%US

 PTA
 +2.8PL
 2.85SCS
 +2.7DPR
 6.6%DCE

 PTA
 -1.13T
 -1.30UDC
 +.17FLC
 99%R
 8/2016

IMP GTPI +1635G

50K GTPI

+1368G

CTPI

+1025

REGANCREST ITO ISA USA 60870571 100%RHA-NA 2-09 86 +E+VV GMD

05/05/2002

PTA -403M -26F -5P 88%R 8/2016

PTA -67NM -.04%F +.03%P PTA -2.0PL 3.01SCS +2.0DPR 5.8%DCE PTA +.38T +.83UDC -.18FLC 87%R 8/2016

AGE X DAYS MILK DCRM % FAT % PRT DCRC *** 2-00 2 305 26180 103 3.7 978 3.3 867 95 365 31510 103 3.6 1143 3.3 1051 95

50K GTPI -----

+2179G

REGANCREST ALTAIOTA-ET USA 61898306 100%RHA-NA TV TL TY TD

GM 12/14 06/12/2005

PTA +490M +52F +32P 99%R 8/2016

PTA +383NM +.12%F +.06%P 18%US PTA +.0PL 3.00SCS +1.4DPR 5.6%DCE

PTA +.0PL 3.00SCS +1.4DPR 5.6%DCE WILCOXVIEW JASPER-ET
PTA +1.33T +1.14UDC +.96FLC 99%R 8/2016 USA 128620869 100%RHA-NA TV TL TD

+1151 BLK-J-RIDGE JASPER 460 USA 65984603 100%RHA-NA

10/21/2008

-22P 56%R 8/2016 PTA -928M -9F PTA -395NM +.10%F +.02%P

PTA -6.0PL 3.10SCS -2.4DPR 10.5%DCE PTA +.03T# -.67UDC# -.50FLC# 38%R 8/2016

WILCOXVIEW JASPER-ET

06/05/1999

ТЧТЧ PTA -826M +10F -27P 99%R 8/2016

PTA -244NM +.15%F -.01%P 16%US PTA -2.3PL 3.16SCS -3.2DPR 11.8%DCE PTA +1.87T +1.09UDC -.03FLC 99%R 8/2016

BLK-J-RIDGE JAMES 599 USA 61635077 100%RHA-NA 09/06/2004 3-04 69 GFPFP

AGE X DAYS MILK DCRM % FAT % PRT DCRC * 2-01 3 305 20950 96 4.8 999 3.1 654 89 PTA -860M

-24F -18P 57%R 8/2016

PTA -1.82T -2.43UDC -.97FLC 51%R 8/2016

AGE X DAYS MILK DCRM % FAT % * 2-01 3 296 24740 97 4.0 991 2.9 712 90 * 3-00 3 305 21120 97 4.2 879 3.0 643 91

* 4-01 3 93 8320 5.7 472 2.8 236

PTPI +1640

1258 01/27/2012 FEMALE

BLK-J-RIDGE JORDAN 1258 USA 71113586 100%RHA-NA

BLACKJACK RIDGE DAIRY 7500 G LAWRENCE RD SANTA FE, TN 38482-3393 931/682-2221

PTA -11M# -1F# -1P# 40%R 8/2016 PTA +.5PL# 2.98SCS# +.8DPR# 7.5%DCE# PTA -.01T# +.00UDC# +.17FLC# 33%R 8/2016

AGE X DAYS MILK DCRM % FAT % PRT DCRC * 3-04 3 305 27960 98 3.6 1007 3.1 874 89 BRAEDALE GOLDWYN

50K GTPI +1880G

-----CAN 10705608 100%RHA-NA TV TL TY CAN 08Y GP 84 GM 12/11

01/03/2000

50K GTPI

+1562G

01/29/2000

Fresh 8-30-16 130 16 4.4 3.5 2-3 25,922 3.7 2.8 3-4 27,963 3.6 3.1

+1P 99%R 8/2016 PTA -358M +13F PTA +124NM +.10%F +.05%P 9%US
PTA -.2PL 2.74SCS -.7DPR 6.1%DCE
PTA +1.79T +1.51UDC +1.49FLC 99%R 8/2016 50K GTPI +1655G GILLETTE-I DURHAM JERICO CAN 8143479 100%RHA-NA TV

-80M -14F +0P 89%R 8/2016 PTA PTA +47NM -.04%F +.01%P

PTA +1.0PL 2.81SCS +1.6DPR 6.5%DCE PTA -.18T +.06UDC -.24FLC 87%R 8/2016

AGE X DAYS MILK DCRM % FAT % PRT DCRC CAN 2-00 3 365 39357 2.8 1111 3.2 1250 CAN 3-05 3 305 37983 3.7 1389 2.6 997 50K GTPI CAN 4-05 3 365 57304 4.0 2310 2.7 1536 +1837G CAN 7-11 3 365 36581 3.8 1391 3.1 1134 LIFE 1780 197036 3.7 7273 3.0 5832

GILLETTE JORDAN-ETS CAN 7588022 100%RHA-NA BY TV TL TD CAN 04Y VG 87

11/07/2005 -----

+6F

PTA -47M +6F -3P 99%R 8/2016 PTA +142NM +.03%F -.01%P 8%US PTA +.4PL 2.78SCS +1.6DPR 6.0%DCE

SHADYCREST-H MARSTON-ET SHADYCREST-H EMAGICA --USA 60180348 100%RHA-NA CV TL PTA +1.01T +1.23UDC +.75FLC 98%R 8/2016

11/22/2000 PTPT +1451

BLK-J-RIDGE MARSTON 243 USA 64860144 100%RHA-NA 10/06/2007

PTA +44NM -.05%F -.03%P 91%US PTA +1.2PL 3.09SCS -.8DPR 8.0%DCE PTA -.88T -.96UDC -.01FLC 96%R 8/2016 +2P 59%R 8/2016 PTA PTA +26M -8F -37NM -.03%F +.00%P +.6PL 3.18SCS +.0DPR 8.9%DCE BLK-J-RIDGE LEADER 521

PTPT +1280 PTA -1.02T#-1.23UDC# -.41FLC# 33%R 8/2016 USA 61634999 100%RHA-NA 11/26/2003

PTA +513M

CAN

EX

AGE X DAYS MILK DCRM % FAT % PRT DCRC

* 1-10 3 305 22580 97 4.2 946 3.1 708 90 PTA -510M -32F -10P 62%R 8/
* 3-03 3 305 28140 95 4.7 1334 3.1 872 87 PTA -206NM -.05%F +.02%P
* 5-05 3 305 28850 94 3.4 984 2.8 813 87 PTA -.1PL 3.19SCS +.9DPR 10.0%DCE LIFE 1508 119150 4.1 4915 3.0 3628 PTA -1.15T#-1.50UDC# -.81FLC# 34%R 8/2016

> FAT % PRT DCRC AGE X DAYS MILK DCRM % * 1-09 3 305 23260 3.8 876 3.0 709 * 2-10 3 305 15920 97 4.5 713 3.2 517 90 * 3-10 3 305 26050 97 3.6 925 3.2 837 90 * 5-06 3 174 8770 5.4 477 2.7 236

+7P 99%R 8/2016

-10P 62%R 8/2016



1260

+1797G

HD GTPT

05/01/1996

100% Registered Holstein Ancestry (RHA-NA)

PTPT +1695

01/31/2012 FEMALE

BLK-J-RIDGE LARRY 1260 USA 71113588 100%RHA-NA 2-05 83 ++V++

BLACKJACK RIDGE DAIRY 7500 G LAWRENCE RD SANTA FE, TN 38482-3393 931/682-2221

PTA -120M# -8F# +5P# 39%R 8/2016 PTA -.6PL# 3.13SCS# -.2DPR# 7.8%DCE# PTA +.79T +1.33UDC +.58FLC 44%R 8/2016

HD GTPI AGE X DAYS MILK DCRM % FAT % PRT DCRC * 3-04 3 305 26070 97 3.9 1029 3.2 839 88 AGGRAVATION LAWN BOY P-RED +1752G

_____USA 133080890 100%RHA-NA PO TV TL TY TD 7-07 93 EEEE GM 8/08 04/03/2002

Fresh 8-10-16 9716 2.5 2.5

-20F +10P 99%R 8/2016 PTA -129M PTA +144NM -.06%F +.05%P 49%US PTA +3.8PL 3.10SCS +1.4DPR 7.2%DCE PTA +.06T +.56UDC +.02FLC 99%R 8/2016 50K GTPI

2-0 21,642 3.7 3.1 3-4 26,074 3,9 3.2

CRANEHILL LOU LAURALEE-ET USA 63788907 100%RHA-NA TV 06/02/2007 3-03 86 VV++V

PTA +410M -1F +10P 85%R 8/2016 PTA +80NM -.06%F -.01%P PTA -.1PL 2.90SCS -.7DPR 8.0%DCE PTA +1.40T +1.34UDC +.41FLC 86%R 8/2016

AGE X DAYS MILK DCRM % FAT % PRT DCRC *** 2-03 2 305 24460 102 3.4 830 3.1 751 95

50K GTPI +1899G

VISION-GEN LAWNBOY LARRY USA 66631850 100%RHA-NA RC PC TV TL TY TD 09/24/2009

PTA +221M +7F +18P 95%R 8/2016 PTA +214NM +.00%F +.04%P100%US PTA +2.1PL 3.03SCS +.2DPR 6.7%DCE ROYLANE JORDAN-ET

+1373G ROYLANE JORDAN L.
USA 17064727 100%RHA-NA TV TL PTA +.88T +.96UDC +.43FLC 93%R 8/2016

PTPI 10-09 95 EEEE GM 2/04 +1326

BLK-J-RIDGE ROY 276 -24P 99%R 8/2016 PTA -654M -24F USA 64860177 100%RHA-NA PTA -252NM +.00%F -.01%P 27%US PTA -3.0PL 3.20SCS -.3DPR 7.5%DCE PTA +1.10T +1.03UDC -.32FLC 99%R 8/2016 12/02/2007

PTA -460M -22F -8P 59%R 8/2016 PTPI PTA -225NM -.02%F +.02%P PTA -3.3PL 3.22SCS -.6DPR 8.9%DCE +1269 BLK-J-RIDGE HB13 846 PTA -.21T# -.20UDC# -.75FLC# 29%R 8/2016 USA 62729546 100%RHA-NA

01/22/2006 AGE X DAYS MILK DCRM % FAT % PRT DCRC +0P 46%R 8/2016

PTA -1.52T#-1.42UDC#-1.17FLC# 17%R 8/2016 AGE X DAYS MILK DCRM % FAT % PRT DCRC

* 1-10 3 173 11740 3.7 433 3.0 356 ______

PTPT

1263 02/05/2012 FEMALE

50K GTPI

+1917G

PTPI +1309

BLK-J-RIDGE HB31 1263 USA 71113591 100%RHA-NA

BLACKJACK RIDGE DAIRY 7500 G LAWRENCE RD SANTA FE, TN 38482-3393 931/682-2221

PTA +447M# +20F# +5P# 30%R 8/2016 PTA +1.6PL# 3.06SCS# -1.2DPR# 8.2%DCE# PTA +.04T# -.24UDC# -.46FLC# 18%R 8/2016

Fresh 9-4-16 100 16 3.3 3.0

1-11 29,125 3.4 2.6 3-7 24,285 3.4 2.6

EMERALD-ACR-SA T-BAXTER USA 132973942 100%RHA-NA B/R TV TL TY TD 04/07/2002

+14P 99%R 8/2016 PTA +1207M +48F PTA +1207M +48F +14P 99%R 8, PTA +292NM +.01%F -.08%P 19%US PTA +3.1PL 3.05SCS -2.5DPR 7.7%DCE PTA +.92T +.49UDC +1.02FLC 99%R 8/2016 CTPT +1417

BLK-J-RIDGE WINCHESTER 262 USA 60568810 100%RHA-NA 3-05 84 +VVV+ 11/20/2001

PTA +86M +17F -8P 66%R 8/2016 PTA -21NM +.05%F -.04%P PTA +.1PL 3.04SCS +.2DPR 8.7%DCE PTA -1.35T -1.84UDC -1.32FLC 52%R 8/2016

AGE X DAYS MILK DCRM % FAT % * 4-01 3 281 28060 96 5.1 1433 2.7 762 89 * 4-11 3 305 30650 97 4.4 1338 2.8 848 91 * 6-00 3 305 30930 97 4.3 1317 2.6 817 90 * 7-00 3 305 33080 97 4.5 1482 2.7 881 88 PTPI +1620 LIFE 1991 183970 4.5 8258 2.7 4991

BLK-J-RIDGE BAXTER NO 31 USA 140631427 100%RHA-NA 11/28/2008

-2P 80%R 8/2016 PTA +449M +35F

PTA +119NM +.07%F -.06%P100%US PTA +1.3PL 3.10SCS -1.5DPR PTA -.22T# -.68UDC# -.15FLC# 38%R 8/2016

BLK-J-RIDGE PLANET 765 +1701 USA 68578360 100%RHA-NA 01/21/2010

PTA +444M# +4F# +12P# 40%R 8/2016 PTA +1.8PL# 3.01SCS# -.9DPR# 8.2%DCE# PTA +.29T# +.20UDC# -.77FLC# 34%R 8/2016

AGE X DAYS MILK DCRM % FAT % PRT DCRC * 3-05 3 305 30520 91 3.5 1075 2.7 836 84 * 4-07 3 305 34030 91 3.4 1156 3.0 1008 85 LIFE 1194 108830 3.6 3866 2.9 3149


HD GTPT ENSENADA TABOO PLANET-ET +2081G USA 60597003 100%RHA-NA TR TV TL TY TD PTPI 4-11 90 EEVV GM 12/13 03/03/2003

PTA +1622M +40F +46P 99%R 8/2016 PTA +471NM -.07%F -.01%P 62%US PTA +5.1PL 3.04SCS -1.2DPR 6.8%DCE PTA +.58T +.34UDC -1.34FLC 99%R 8/2016

BLK-J-RIDGE DUNDEE 268

USA 64860169 100%RHA-NA 11/19/2007 -23P 60%R 8/2016 PTA -734M -32F PTA -253NM -.02%F +.00%P -PTA -1.6PL 2.98SCS -.6DPR 9.6%DCE PTA +.00T# +.06UDC# -.20FLC# 36%R 8/2016

AGE X DAYS MILK DCRM % FAT % PRT DCRC * 2-02 3 289 17860 97 4.0 712 2.8 508 89 * 3-01 3 305 22520 96 4.2 949 2.9 664 89



PTPI

+1500

1270 02/18/2012 FEMALE

BLK-J-RIDGE BRAXTON 1270 USA 71113598 100%RHA-NA

MADISON GARVIN 7500 GORDON LAWRENCE RD SANTA FE, TN 38482-3393 931/682-2244

PTA +237M# -7F# -5P# 34%R 8/2016 PTA -1.9PL# 2.94SCS# -2.8DPR# 8.0%DCE# PTA +1.46T# +.46UDC#+1.09FLC# 35%R 8/2016

AGE X DAYS MILK DCRM % FAT % PRT DCRC * 3-00 3 305 28000 97 3.4 947 2.8 792 90 PICSTON SHOTTLE-ET HD GTPI +1925G

+1288G

_____GBR 598172 100%RHA-NA TV TL TY GM 12/11 07/23/1999

Fresh 9-20-16 91 16 3.8 3.3 2-0 27,091 3.4 2.5 3-0 27,996 3.4 2.8

+26F +10P 99%R 8/2016 PTA +478M PTA +209NM +.03%F -.02%P 12%US PTA +1.7PL 2.77SCS -.2DPR 8.1%DCE PTA +1.24T +.91UDC +.76FLC 99%R 8/2016 IMP GTPI

REGANCREST-PR BARBIE-ET USA 60602011 100%RHA-NA TV

7-01 92 EEEEE GMD DOM

07/24/2001

-12P 95%R 8/2016 PTA -366M -38F PTA -432NM -.09%F +.00%P PTA -6.8PL 3.17SCS -4.8DPR 8.2%DCE

PTA +2.27T +2.11UDC +1.37FLC 95%R 8/2016

*** 2-06 2 305 26720 103 3.9 1054 3.1 834 95 365 31690 103 3.9 1237 3.1 990 95 77K GTPI *** 6-08 2 197 22860 3.7 845 2.7 622 +1451G -----

REGANCREST S BRAXTON-ET USA 61898423 100%RHA-NA TR TV TL TY TD 11/12/2005 5-09 95 EEEV

H.M. ALL-AMERICAN JR 3Y COW 2004

+2P 99%R 8/2016 PTA +1012M -12F PTA +1012M -12F +2P 99%R PTA -232NM -.18%F -.10%P 51%US PTA -3.2PL 3.06SCS -5.3DPR 6.8%DCE PTA +2.59T +1.10UDC +1.47FLC 99%R 8/2016

BRAEDALE GOLDWYN CAN 10705608 100%RHA-NA TV TL TY PTPI CAN 08Y GP 84 GM 12/11 +1559

01/03/2000

PTPT +1255

50K GTPI +1880G

VT-POND-VIEW GOLD STAR-ET USA 69751610 100%RHA-NA 04/18/2010

PTA -539M# -1F# -11P# 35%R 8/2016 PTA -.5PL# 2.82SCS# -.2DPR# 9.2%DCE# PTA +.33T# -.19UDC# +.71FLC# 41%R 8/2016

+1P 99%R 8/2016 +13F -358M PTA +124NM +.10%F +.05%P 9%US PTA -.2PL 2.74SCS -.7DPR 6.1%DCE PTA +1.79T +1.51UDC +1.49FLC 99%R 8/2016

VT-POND-VIEW STM SOLITAIRE USA 133667253 100%RHA-NA 5-02 90 EEVEV 08/02/2002

-14F# -22P# 41%R 8/2016 PTA -720M# PTA -.7PL# 2.90SCS# +.3DPR#12.2%DCE# PTA -1.14T -1.88UDC -.07FLC 66%R 8/2016

AGE X DAYS MILK DCRM % FAT % PRT DCRC *** 2-09 2 305 21350 99 3.7 788 3.1 665 99 365 24550 100 3.8 930 3.2 779 100 *** 4-06 2 305 25550 99 4.1 1053 3.0 765 99 330 26840 100 4.1 1105 3.0 811 100

+1562

1283 03/15/2012 FEMALE

BLK-J-RIDGE HB31 1283 USA 71113611 99%RHA-I

Fresh 8-26-16

107 16 3.4 3.1

2-1 18,177 4.1 3.1

3-1 27,802 3.3 3.1

RENEE BEARD

7500 G LAWRENCE RD

SANTA FE, TN 38482-3393 931/682-2220

PTA -76M# +17F# -7P# 30%R 8/2016 PTA +1.2PL# 3.04SCS# -.1DPR# 8.6%DCE#

PTA -.60T# -.76UDC# -.41FLC# 18%R 8/2016

50K GTPI +1917G

EMERALD-ACR-SA T-BAXTER USA 132973942 100%RHA-NA B/R TV TL TY TD 04/07/2002

+14P 99%R 8/2016

PTA +1207M +48F PTA +292NM +.01%F -.08%P 19%US PTA +3.1PL 3.05SCS -2.5DPR 7.7%DCE

PTA +.92T +.49UDC +1.02FLC 99%R 8/2016

+1417

BLK-J-RIDGE WINCHESTER 262 USA 60568810 100%RHA-NA

11/20/2001 3-05 84 +VVV+

+86M +17F -8P 66%R 8/2016 -21NM +.05%F -.04%P +86M PTA

PTA PTA +.1PL 3.04SCS +.2DPR 8.7%DCE

PTA -1.35T -1.84UDC -1.32FLC 52%R 8/2016

AGE X DAYS MILK DCRM % FAT % PRT DCRC

* 4-01 3 281 28060 96 5.1 1433 2.7 762 89 * 4-11 3 305 30650 97 4.4 1338 2.8 848 91 * 6-00 3 305 30930 97 4.3 1317 2.6 817 90 PTPI

+1620 * 7-00 3 305 33080 97 4.5 1482 2.7 881 88

LIFE 1991 183970 4.5 8258 2.7 4991 _____

11/28/2008 PTA +449M +35F -2P 80%R
PTA +119NM +.07%F -.06%P100%US
PTA +1.3PL 3.10SCS -1.5DPR -2P 80%R 8/2016

PTA -.22T# -.68UDC# -.15FLC# 38%R 8/2016

50K GTPI CLAYTOP JS ZYDECO +1785G

+0P 94%R 8/2016

CTPI

+1221

USA 138559469 99%RHA-I TV TL 06/17/2007

PTPI

BLK-J-RIDGE ZYDECO 791 +1503

USA 68578386 99%RHA-I

BLK-J-RIDGE BAXTER NO 31

USA 140631427 100%RHA-NA

02/20/2010

PTA -601M# -2F# -12P# 39%R 8/2016 PTA +1.1PL# 2.98SCS# +1.4DPR# 9.0%DCE#

PTA -.98T# -.84UDC# -.66FLC# 35%R 8/2016

* 3-02 3 305 24630 94 4.3 1048 3.0 739 87 * 5-03 3 305 26620 97 4.1 1088 3.1 826 88

LIFE 1366 102010 4.5 4551 3.1 3160

USA 62046293 100%RHA-NA 3-00 74 PGPF+

BLK-J-RIDGE LEADER 682

01/04/2005

PTA -113M +18F +0P 94%R PTA +201NM +.09%F +.01%P100%US

PTA +3.2PL 2.95SCS +1.5DPR 7.5%DCE PTA -.45T -.18UDC -.20FLC 87%R 8/2016

PTA -1089M -21F -24P 63%R 8/2016 PTA -231NM +.08%F +.04%P -PTA -1.1PL 3.00SCS +1.2DPR 10.4%DCE

PTA -1.50T -1.50UDC -1.12FLC 53%R 8/2016

AGE X DAYS MILK DCRM % FAT % PRT DCRC * 1-11 3 305 20870 98 5.7 1190 3.1 637 91

* 2-11 3 305 23190 97 5.3 1236 3.2 740 89 * 3-11 3 305 23310 97 5.3 1239 3.3 759 87

* 5-01 3 305 26370 97 5.5 1441 3.2 852 90 * 8-06 3 164 12000 4.2 501 3.0 364 LIFE 2185 157940 5.2 8136 3.2 5091

03/23/2012 FEMALE

1287

100% Registered Holstein Ancestry (RHA-NA)

PTPI

+1457

BLK-J-RIDGE LOCKET 1287 USA 71113615 100%RHA-NA

BLACKJACK RIDGE DAIRY 7500 G LAWRENCE RD SANTA FE, TN 38482-3393 931/682-2221

PTA -108M# -16F# -3P# 33%R 8/2016 PTA -1.6PL# 3.19SCS# -1.7DPR# 9.4%DCE# PTA +.69T# +.24UDC# +.42FLC# 24%R 8/2016

AGE X DAYS MILK DCRM % FAT % PRT DCRC * 2-03 3 305 21790 85 3.9 857 2.9 638 79 LADINO PARK TALENT-IMP-ET 50K GTPI +1368G

PRT DCRC

----AUS 930377 100%RHA-NA RC TV TL 03/31/1998

Fresh 9-17-16 7 16 3.7 2.9 2-3 21,793 3.9 2.9 3-5 20,952 3.9 2.9

PTA -557M -44F -9P 99%R 8/2016 PTA -202NM -.09%F +.03%P 13%US PTA +1.2PL 3.29SCS -3.0DPR 11.4%DCE PTA +1.11T +1.25UDC +.32FLC 99%R 8/2016 TMP GTPT COMESTAR LAUSIVE MARKEM +1752G

CAN 9194940 100%RHA-NA 6-10 94 EEEEE 2E

04/25/2000

-2F +6P 79%R 8/2016 PTA +514M PTA +46NM -.08%F -.04%P PTA +.7PL 3.16SCS +1.4DPR 8.9%DCE PTA +.84T +.30UDC +1.13FLC 78%R 8/2016

AGE X DAYS MILK DCRM % FAT % *** 2-03 2 365 35200 95 3.9 1387 3.1 1074 95 *** 3-11 2 305 33950 95 4.7 1602 2.9 978 95 PTPI 365 39270 95 4.7 1835 2.9 1154 95 +1602 *** 5-11 2 365 38040 94 3.4 1280 2.9 1103 94

TY-ERIN TALENT LOCKET-ET USA 138514082 100%RHA-NA TR 05/26/2007 3-03 86 VV+V

LIFE 1810 165840 3.9 6397 3.0 5052 ______

PTA +51M -17F +7P 72%R 8/2016 PTA -42NM -.07%F +.02%P100%US PTA +.8PL 3.15SCS -1.8DPR

PTA +.98T# +.78UDC# +.73FLC# 44%R 8/2016

HD GTPT PALMCREST BLITZ BLADE-ET +1517G USA 60869180 100%RHA-NA TR TV TL TY TD 04/06/2002 CTPI 9-04 94 EEEE GM 8/07

+1320 BLK-J-RIDGE BLADE 504 USA 65984647 100%RHA-NA 12/24/2008 2-07 82 V++++ -13P 58%R 8/2016 -14F -.02%F PTA -266M

-8F +0P 99%R 8/2016 PTA +939M PTA -142NM -.15%F -.10%P 54%US PTA -3.0PL 3.19SCS -1.8DPR 7.5%DCE PTA +.88T +.56UDC +.06FLC 99%R 8/2016

-.02%P PTA -266NM PTA -4.0PL 3.22SCS -1.6DPR 8.3%DCE PTA +.39T -.30UDC +.11FLC 50%R 8/2016 USA 62046218 100%RHA-NA

CTPT +1280 BLK-J-RIDGE JAMES 607 09/13/2004

AGE X DAYS MILK DCRM % FAT % PRT DCRC * 1-11 3 305 23470 96 4.3 1019 3.0 711 89 PTA -745M -10F -10P * 4-06 3 305 25490 90 4.0 1007 2.9 740 83 PTA -233NM +.07%F +.05%P

-10P 64%R 8/2016 * 5-08 3 282 21350 90 4.1 879 3.1 655 83 PTA -3.1PL 3.07SCS -1.2DPR 9.3%DCE * 6-09 3 98 7540 3.8 287 3.1 235 PTA -.56T -1.20UDC -.54FLC 42%R 8/ PTA -.56T -1.20UDC -.54FLC 42%R 8/2016

LIFE 1503 106430 4.1 4387 3.0 3234

AGE X DAYS MILK DCRM % FAT % PRT DCRC * 2-00 3 305 23840 98 4.6 1098 3.1 735 91 * 3-02 3 305 26110 97 5.2 1360 3.1 813 91 * 4-03 3 281 20890 85 4.4 920 3.2 671 85

PTPI

03/27/2012 FEMALE

6K GTPI

50K GTPI +1644G

+1835G

BLK-J-RIDGE ALDETRT 1289-TW USA 71113617 100%RHA-NA

+1733 BLACKJACK RIDGE DAIRY

PTA -358M

7500 G LAWRENCE RD SANTA FE, TN 38482-3393 931/682-2221

SIEMERS SHOTTLE DY 9927-ET USA 62664211 100%RHA-NA

DESLACS OFFROAD-ET

CAN 9286703 100%RHA-NA TV TL

5-08 92 EEEEE GMD DOM

PTA +48M# -2F# +4P# 39%R 8/2016 PTA +.1PL# 2.90SCS# +.2DPR# 7.4%DCE#

PTA +.77T# +.50UDC# +.44FLC# 33%R 8/2016

AGE X DAYS MILK DCRM % FAT % PRT DCRC 50K GTPI * 3-01 3 305 28210 98 4.0 1119 3.0 847 90 BRAEDALE GOLDWYN +1880G

-----CAN 10705608 100%RHA-NA TV TL TY

CAN 08Y GP 84 GM 12/11

+13F

PTA +124NM +.10%F +.05%P 9%US
PTA -.2PL 2.74SCS -.7DPR 6.1%DCE
PTA +1.79T +1.51UDC +1.49FLC 99%R 8/2016

01/03/2000 +1P 99%R 8/2016

+18P 90%R 8/2016

AGE X DAYS MILK DCRM % FAT % PRT DCRC

12/04/2006

Fresh 7-13-16 78 16 3.4 2.8

2-0 18,139 4.0 3.0 3-1 28,206 4.0 3.0

DINOMI ALTADETROIT-ET

Bred 9-22-16 29140 18066

PTA +524M +20F +18P 90%R 8/ PTA +196NM +.00%F +.01%P PTA +1.1PL 2.73SCS -.1DPR 8.9%DCE PTA +.32T -.26UDC +.08FLC 88%R 8/2016

*** 2-02 2 365 43010 95 3.8 1655 3.2 1389 95

*** 4-08 2 308 39820 95 3.7 1454 3.1 1218 95

50K GTPI *** 7-00 2 305 41020 95 3.8 1574 2.9 1193 95

+2009G 365 46850 95 3.9 1847 3.0 1414 95 LIFE 1804 191040 3.9 7520 3.3 6233

USA 66133500 100%RHA-NA TV TL TY TD 11/28/2008 REGION 9 ELITE PERFORMER

PTA +77M +11F +10P 99%R 8/2016 PTA +280NM +.03%F +.03%P 40%US PTA +2.6PL 2.66SCS +1.1DPR 6.2%DCE

PTA +1.26T +1.08UDC +1.06FLC 98%R 8/2016

PTPI BLK-J-RIDGE OFFROAD 121 +1449

USA 63853106 100%RHA-NA 02/22/2007

-15F -3P 58%R 8/2016 PTA +18M PTA -151NM -.06%F -.01%P PTA -2.5PL 3.14SCS -.8DPR 8.5%DCE

PTA +.28T# -.09UDC# -.19FLC# 33%R 8/2016

PTA +929M +2F +9P 99%R PTA +34NM -.12%F -.07%P 74%US +2F +9P 99%R 8/2016 PTA +.5PL 3.08SCS -1.9DPR 8.7%DCE PTA +.66T +.24UDC -.26FLC 98%R 8/2016

09/29/2000

BLK-J-RIDGE DURHAM 535 +1219 USA 61635013 100%RHA-NA 01/16/2004

AGE X DAYS MILK DCRM % FAT % PRT DCRC

* 1-11 3 305 23710 97 4.3 1022 2.9 686 86 PTA -764M -36F -16P 57%R 8/2016 -.03%F -PTA -358NM -.03%F +.03%P PTA -4.4PL 3.25SCS -.1DPR 8.7%DCE -----PTA -358NM

PTA -.10T# -.41UDC# -.11FLC# 34%R 8/2016

AGE X DAYS MILK DCRM % FAT % PRT DCRC * 2-00 3 305 19340 97 4.1 784 3.0 589 89 * 3-01 3 279 22640 97 3.9 880 3.1 702 89

+1917G

PTPT

100% Registered Holstein Ancestry (RHA-NA)

PTPT

1295 04/06/2012 FEMALE

BLK-J-RIDGE HB31 1295 USA 71113623 100%RHA-NA

+1709

BLACKJACK RIDGE DAIRY 7500 G LAWRENCE RD SANTA FE, TN 38482-3393 931/682-2221

PTA +598M# +29F# +12P# 30%R 8/2016 PTA +1.5PL# 3.14SCS# -1.4DPR# 7.7%DCE# PTA -.08T# -.20UDC# -.60FLC# 21%R 8/2016

Fresh 7-29-16 94 16 3.4 2.8 2-1 20,770 3.0 2.9 3-0 32,742 3.0 2.9

50K GTPI EMERALD-ACR-SA T-BAXTER USA 132973942 100%RHA-NA B/R TV TL TY TD 04/07/2002

+14P 99%R 8/2016 PTA +1207M +48F PTA +292NM +.01%F -.08%P 19%US PTA +3.1PL 3.05SCS -2.5DPR 7.7%DCE PTA +.92T +.49UDC +1.02FLC 99%R 8/2016 CTPT +1417

BLK-J-RIDGE WINCHESTER 262 USA 60568810 100%RHA-NA 11/20/2001 3-05 84 +VVV+

+17F -8P 66%R 8/2016 PTA+86M PTA -21NM +.05%F -.04%P PTA +.1PL 3.04SCS +.2DPR 8.7%DCE PTA -1.35T -1.84UDC -1.32FLC 52%R 8/2016

AGE X DAYS MILK DCRM % FAT % PRT DCRC * 4-01 3 281 28060 96 5.1 1433 2.7 762 89 * 4-11 3 305 30650 97 4.4 1338 2.8 848 91 * 6-00 3 305 30930 97 4.3 1317 2.6 817 90 PTPT +1620 * 7-00 3 305 33080 97 4.5 1482 2.7 881 88 LIFE 1991 183970 4.5 8258 2.7 4991

BLK-J-RIDGE BAXTER NO 31 USA 140631427 100%RHA-NA 11/28/2008

USA 68578381 100%RHA-NA

PTA +449M +35F -2P 80%R PTA +119NM +.07%F -.06%P100%US -2P 80%R 8/2016

PTA +1.3PL 3.10SCS -1.5DPR

PTA -.22T# -.68UDC# -.15FLC# 38%R 8/2016

BLK-J-RIDGE PLANET 786

02/15/2010 2-07 81 +++G+ PTA +747M# +22F# +26P# 39%R 8/2016

PTA +1.6PL# 3.17SCS# -1.3DPR# 7.2%DCE# PTA +.07T +.28UDC -1.05FLC 45%R 8/2016

AGE X DAYS MILK DCRM % FAT % PRT DCRC * 3-01 3 305 28160 94 4.3 1214 3.2 889 87 * 4-07 3 305 31630 91 4.0 1258 3.1 977 84 PTA

HD GTPT ENSENADA TABOO PLANET-ET +2081G USA 60597003 100%RHA-NA TR TV TL TY TD PTPI 4-11 90 EEVV GM 12/13 03/03/2003

+46P 99%R 8/2016 PTA +1622M +40F PTA +471NM -.07%F -.01%P 62%US PTA +5.1PL 3.04SCS -1.2DPR 6.8%DCE PTA +.58T +.34UDC -1.34FLC 99%R 8/2016

+1489 BLK-J-RIDGE JAMESON 327

02/14/2008 +6P 57%R 8/2016 -129M +4F +6P -44NM +.03%F +.04%P -----PTA

PTA -2.0PL 3.30SCS -1.4DPR 7.6%DCE PTA -.62T# -.72UDC# +.18FLC# 31%R 8/2016

AGE X DAYS MILK DCRM % FAT % PRT DCRC * 2-00 3 305 24020 98 4.8 1156 3.1 755 90 _____

USA 64860228 100%RHA-NA

+1801

PTPI +1505

05/05/2012 FEMALE

BLK-J-RIDGE MAMMOTH 1300 USA 71113628 99%RHA-I

BLACKJACK RIDGE DAIRY 7500 G LAWRENCE RD

SANTA FE, TN 38482-3393 931/682-2221

PTA -68M# -8F# -15P# 39%R 8/2016 PTA -2.0PL# 2.94SCS# -1.6DPR# 7.9%DCE# PTA +.76T# +.73UDC#+1.05FLC# 34%R 8/2016

AGE X DAYS MILK DCRM % FAT % PRT DCRC

HD GTPI

50K GTPI

+1498G

+1478

* 2-02 3 305 22540 84 3.4 761 2.7 599 78 REGANCREST-MR DRHAM SAM-ET * 3-02 3 305 20220 97 3.6 733 3.0 600 87 USA 207184639 100%RHA-NA TR TV TL GM 8/06 12/08/1999

Fresh 7-31-16

10416 4.0 3.3

2-2 22,543 3.4 2.7 3-2 20,217 3.6 3.0

Bred 9-30-16 7HO 11314

PTA -482M +3F -10P 99%R 8/2016 PTA -82NM +.08%F +.02%P 48%US PTA -1.8PL 3.06SCS -3.3DPR 6.8%DCE PTA +.52T +.35UDC +.92FLC 99%R 8/2016

TMP GTPI +1499G EMMARK MIKLIN STORM 2-1

USA 132858403 100%RHA-NA 6-02 90 EEVEE 2E GMD DOM

01/10/2002

+10F -11P 79%R 8/2016 PTA +272M

PTA -1.4NM +.00%F -.07%P
PTA -2.4PL 2.94SCS -1.3DPR 9.1%DCE
PTA +.41T -.32UDC +1.00FLC 79%R 8/2016

AGE X DAYS MILK DCRM % FAT % PRT DCRC ** 2-07 2 323 29110 94 3.7 1067 2.9 840 94 ** 3-07 2 365 37230 95 3.5 1286 2.8 1060 95 50K GTPI ** 5-03 2 365 37300 95 3.7 1382 2.8 1052 95 +1579G ** 6-11 2 365 40700 95 3.6 1445 2.8 1140 95

LIFE 1970 176690 3.6 6360 2.9 5069 _____

EMMARK MAMMOTH

USA 137028067 100%RHA-NA TV TL TY 09/08/2005

-22M -6F -15P 99%R -86NM -.02%F -.05%P 26%US -6F -15P 99%R 8/2016 PTA

PTA PTA -1.3PL 2.87SCS -2.1DPR 7.0%DCE

PTA +1.07T +.92UDC +1.96FLC 98%R 8/2016

+1446

BLK-J-RIDGE MASTER 462 USA 65984605 99%RHA-I

10/24/2008

PTA -114M -10F -.02%F -.04%P PTA -161NM

PTA -2.6PL 3.00SCS -1.1DPR 8.7%DCE

PTA +.44T# +.54UDC# +.14FLC# 37%R 8/2016

-14P 56%R 8/2016

AGE X DAYS MILK DCRM % FAT % PRT DCRC

PTPI 7-01 91 EEEE +3M -6F -18P 99%R 8/2016

RAUSCHER MARSHALL MASTER

RAUSCHER MAKSHALL MASIEM USA 60839957 100%RHA-NA TR TV TL TY TD

PTA PTA -144NM -.02%F -.07%P 78%US PTA -1.6PL 2.77SCS -1.9DPR 8.7%DCE PTA +.97T +1.17UDC +.42FLC 98%R 8/2016

10/14/2002


CTPI BLK-J-RIDGE J STREAM 43-TW

USA 63331906 100%RHA-NA 2-05 82 +V+++ 10/05/2006

* 2-00 3 305 26930 97 3.7 995 2.6 705 90 PTA -133M +4F -2P -2P 55%R 8/2016

PTA -3.1PL 3.20SCS -.9DPR 8.8%DCE PTA -.09T -.10UDC -.15FLC 49%R 8/2016

AGE X DAYS MILK DCRM % FAT % PRT DCRC * 2-00 3 305 21740 97 4.4 964 2.8 614 90



50K GTPI

+1917G

CTPT +1417

HD GTPI +1686G

PTPI

+1524M

100% Registered Holstein Ancestry (RHA-NA)

PTPT

1315 06/20/2012 FEMALE

+14P 99%R 8/2016

BLK-J-RIDGE HB31 1315 USA 71503047 100%RHA-NA

MACE YIELD EVALUATION

BLACKJACK RIDGE DAIRY 7500 G LAWRENCE RD SANTA FE, TN 38482-3393

EMERALD-ACR-SA T-BAXTER

931/682-2221

PTA +190M# +28F# -3P# 30%R 8/2016 PTA +.7PL# 3.05SCS# -.3DPR# 9.7%DCE# PTA -.18T# -.61UDC# +.04FLC# 18%R 8/2016

Fresh 7-3-16 94 3.8 3.1

1-11 20,308 4.0 3.0

3-0 24,844 4.2 31

Red 9-15-16 2004010592

PTA +1207M PTA +1207M +48F +14P 998R 67
PTA +292NM +.01%F -.08%P 19%US
PTA +3.1PL 3.05SCS -2.5DPR 7.7%DCE PTA +.92T +.49UDC +1.02FLC 99%R 8/2016 BLK-J-RIDGE WINCHESTER 262 USA 60568810 100%RHA-NA 3-05 84 +VVV+ 11/20/2001

USA 132973942 100%RHA-NA B/R TV TL TY TD 04/07/2002

+48F

PTA +86M +17F -8P 66%R 8/2016 PTA -21NM +.05%F -.04%P PTA +.1PL 3.04SCS +.2DPR 8.7%DCE

PTA -1.35T -1.84UDC -1.32FLC 52%R 8/2016 AGE X DAYS MILK DCRM % FAT %

* 4-01 3 281 28060 96 5.1 1433 2.7 762 89 * 4-11 3 305 30650 97 4.4 1338 2.8 848 91 * 6-00 3 305 30930 97 4.3 1317 2.6 817 90 PTPI * 7-00 3 305 33080 97 4.5 1482 2.7 881 88 +1620 LIFE 1991 183970 4.5 8258 2.7 4991

BLK-J-RIDGE BAXTER NO 31 USA 140631427 100%RHA-NA 11/28/2008

PTA +449M +35F -2P 80%R 8/201 PTA +119NM +.07%F -.06%P100%US PTA +1.3PL 3.10SCS -1.5DPR -2P 80%R 8/2016

PTA -.22T# -.68UDC# -.15FLC# 38%R 8/2016

BLK-J-RIDGE AIRRAID 730 USA 68578325 100%RHA-NA

11/27/2009 MACE YIELD EVALUATION

PTA -70M# +20F# -3P# 39%R 8/2016 PTA +.1PL# 2.99SCS# +.9DPR#11.3%DCE#

PTA -.13T# -.53UDC# +.23FLC# 34%R 8/2016

AGE X DAYS MILK DCRM % FAT % PRT DCRC * 5-08 3 305 25840 97 4.3 1115 3.4 873 87

PTPI 7-09 94 EEEE +1606M

PTA +505M +39F +5P 99%R 8, PTA +29NM +.07%F -.04%P 52%US PTA -1.3PL 3.07SCS -1.8DPR 12.1%DCE +5P 99%R 8/2016

SILDAHL AIRRAID

USA 131688542 100%RHA-NA TV TL TD

PTA +.94T +.88UDC +1.52FLC 99%R 8/2016

06/25/2001

BLK-J-RIDGE RADIUS 876 USA 62729576 100%RHA-NA RC 04/08/2006

MACE YIELD EVALUATION

PTA -645M +0F -11P 58%R 8/2016

PTA +6NM +.09%F +.03%P PTA +1.5PL 2.91SCS +3.6DPR 10.5%DCE

PTA -1.20T#-1.94UDC#-1.07FLC# 36%R 8/2016

AGE X DAYS MILK DCRM % FAT % PRT DCRC * 1-10 3 295 21300 97 4.9 1038 3.1 655 90 * 2-09 3 283 19110 96 5.2 1000 3.4 649 85 * 3-07 3 296 25100 97 5.5 1378 3.5 883 90 * 4-06 3 291 27860 97 6.1 1699 2.9 806 89

LIFE 1505 115350 5.3 6167 3.3 3766

PTPT

1336 07/18/2012 FEMALE

+10P 99%R 8/2016

11/07/2003

HD GTPI

+1925G

+1534G

HD GTPI

+1686G

PTPT

+1346M

BLK-J-RIDGE FORCE 1336 USA 71503068 100%RHA-NA

MACE YIELD EVALUATION

+1596M

CHRIS W. BEARD 6233 BEARD RD

SANTA FE, TN 38482-3401

931/682-2220

PTA +35M# +9F# -3P# 35%R 8/2016 PTA -.4PL# 3.10SCS# +.5DPR# 8.9%DCE#

PTA +.33T# +.07UDC# -.07FLC# 32%R 8/2016

AGE X DAYS MILK DCRM % FAT % PRT DCRC

* 2-00 3 305 27110 86 3.6 983 2.9 797 80 PICSTON SHOTTLE-ET

* 3-01 3 267 23080 4.1 939 3.1 717 GBR 598172 100%RHA-NA TV TL TY

PTA +478M +26F +10P 99%R 8/
PTA +209NM +.03%F -.02%P 12%US
PTA +1.7PL 2.77SCS -.2DPR 8.1%DCE

PTA +1.24T +.91UDC +.76FLC 99%R 8/2016

GM 12/11 07/23/1999

Fresh 8-1-16

8516 4.2 2.7

2-0 27,108 3.6 2.9 3-1 23,079 3.6 2.9

PTA -556M +4F -19P 92%R 8/2016 PTA -157NM +.09%F -.01%P PTA -3.2PL 3.22SCS -.3DPR 7.4%DCE

9-05 97 EEEEE 3E GMD

HARVUE ROY FROSTY USA 52378753 100%RHA-NA

PTA +1.70T +1.31UDC +1.04FLC 92%R 8/2016

AGE X DAYS MILK DCRM % FAT % PRT DCRC

** 3-10 2 365 37496 95 4.5 1679 2.9 1103 95 ** 5-07 2 365 44710 95 5.0 2222 2.8 1248 95 50K GTPI *** 6-08 2 365 40600 94 5.3 2154 2.9 1170 94

DUCKETT-SA SHOT FORCE-ET USA 139940510 100%RHA-NA TV TL 01/16/2009

+5F -3P 98%R +.01%F -.02%P 66%US -3P 98%R 8/2016 PTA +90M PTA -.2PL 3.09SCS +1.2DPR 6.5%DCE +19NM PTA

PTA +.84T +.73UDC -.31FLC 96%R 8/2016

BLK-J-RIDGE AIRRAID 542 USA 65984685 100%RHA-NA

02/25/2009 MACE YIELD EVALUATION

PTA -20M# +12F# -2P# 40%R 8/2016 PTA -.5PL# 3.10SCS# -.2DPR#11.3%DCE# PTA -.18T# -.59UDC# +.17FLC# 33%R 8/2016

AGE X DAYS MILK DCRM % FAT % PRT DCRC PTA +29NM +.07%F -.04%P 52%US

* 1-11 3 305 26610 93 3.9 1048 3.0 800 86 PTA -1.3PL 3.07SCS -1.8DPR 12.1%DCE

* 4-04 3 305 30690 91 3.4 1057 2.9 885 84 PTA +.94T +.88UDC +1.52FLC 99%R 8/2016

LIFE 1177 101310 3.8 3807 3.0 3061

+1690G *** 8-05 2 365 41280 95 4.8 2001 2.8 1173 95 LIFE 2285 217250 4.810507 3.0 6447 _____ ALL-AMERICAN 6Y+ COW 2010 ALL-AMERICAN SR 3Y COW 2007

H.M. ALL-AMERICAN 6Y+ COW 2012 1st INTERNATIONAL 5Y+, SR & GR CH 2009 1st INTERNATIONAL 6Y+, SR & GR CH 2010 PTPI 1st INTERNATIONAL SR 3Y, INT & RES GR 2007 +1510M 5th INTERNATIONAL 6Y+ COW 2012 1st E FALL NATL SR 2Y COW 2006

> SILDAHL AIRRAID USA 131688542 100%RHA-NA TV TL TD 7-09 94 EEEE 06/25/2001

-----BLK-J-RIDGE RADIUS 880 USA 62729580 100%RHA-NA RC

04/15/2006 MACE YIELD EVALUATION

PTA -544M -16F -8P 59%R 8/2016

PTA -136NM +.02%F +.03%P PTA +.4PL 3.12SCS +1.5DPR 10.4%DCE PTA -1.30T#-2.05UDC#-1.19FLC# 34%R 8/2016

AGE X DAYS MILK DCRM % FAT % PRT DCRC * 1-10 3 305 22410 97 4.3 957 3.1 691 90 * 2-10 3 305 24190 96 4.3 1038 3.2 768 85 * 4-04 3 305 25600 97 4.7 1203 3.2 825 88 LIFE 1534 109590 4.3 4739 3.2 3542

PTPI

1338 07/20/2012 FEMALE

BLK-J-RIDGE GARMAN 1338 USA 71503070 100%RHA-NA +1755M

BLACKJACK RIDGE DAIRY 7500 G LAWRENCE RD SANTA FE, TN 38482-3393 931/682-2221

PTA -1M# +18F# +1P# 31%R 8/2016 PTA +.7PL# 3.15SCS# +1.8DPR# 7.6%DCE# MACE TYPE EVALUATION

PTA +.15T# -.05UDC# +.42FLC# 28%R 8/2016

HD GTPI +1664G

+1910G

PTPI

+1416M

AGE X DAYS MILK DCRM % FAT % PRT DCRC PENN-ENGLAND GARRISON-ET * 1-11 3 305 25700 84 4.1 1041 3.1 790 78 USA 60000320 100%RHA-NA TV TL TY

----- 8-03 91 EEVV GM 1/08 06/19/2000

Fresh 9-14-16 115 16 3.0 2.3 1-11 25,700 4.1 3.1 3-1 20,464 3.8 3.3

PTA -100M +9F +3P 99%R 8/
PTA +15NM +.05%F +.02%P 30%US
PTA -1.2PL 3.27SCS -.4DPR 7.7%DCE +3P 99%R 8/2016 PTA +.36T +.09UDC +1.25FLC 99%R 8/2016 IMP GTPI

PINE-TREE MISSY MIMI-ET USA 61733084 100%RHA-NA 3-09 86 VVEVV DOM

03/20/2004

PTA -3M +6F +17P 88%R 8/2016 PTA +226NM +.02%F +.06%P PTA +3.3PL 3.08SCS +3.2DPR 7.4%DCE

PTA +.19T -.13UDC +.24FLC 87%R 8/2016 AGE X DAYS MILK DCRM % FAT % PRT DCRC

*** 2-02 2 365 22070 100 4.1 895 3.2 717 100 *** 3-04 2 365 32830 99 4.1 1334 3.3 1081 99

50K GTPI *** 5-06 2 365 30680 100 4.0 1226 3.3 1020 100

+2055G *** 7-06 2 365 31970 100 3.8 1210 3.1 995 100

WA-DEL GARMAN-ET USA 137430820 100%RHA-NA TV TL TY TD 5-01 86 E+GV GM 12/11 03/23/2006

LIFE 1810 134960 4.0 5409 3.3 4433 _____

PTA +92M +35F +8P 99%R 8/
PTA +301NM +.11%F +.02%P 82%US
PTA +2.6PL 3.19SCS +4.0DPR 5.9%DCE +8P 99%R 8/2016 PTA +.62T +.40UDC +1.19FLC 97%R 8/2016

PTPI BLK-J-RIDGE TOYSTORY 9-ET +1478 USA 139891441 100%RHA-NA 09/13/2007

BLK-J-RIDGE BELLE TOY 9 700 USA 68578295 100%RHA-NA 11/05/2009

PTPI

+1445M

PTA -188M# -3F# -11P# 33%R 8/2016 PTA -.8PL# 3.07SCS# +.2DPR# PTA -.11T# -.23UDC# +.08FLC# 32%R 8/2016

+1F# -7P# 23%R 8/2016 PTA -93M# PTA -1.2PL# 3.11SCS# -.4DPR# 9.3%DCE# MACE TYPE EVALUATION PTA -.32T# -.50UDC# -.36FLC# 16%R 8/2016

BLK-J-RIDGE LHEROS 247 USA 64860148 100%RHA-NA 10/09/2007

PTA +2M +4F -2P 57%R 8/2016 PTA -107NM +.01%F -.01%P PTA -1.6PL 3.15SCS -1.0DPR 9.8%DCE

MACE TYPE EVALUATION PTA -.52T# -.76UDC# -.80FLC# 33%R 8/2016

AGE X DAYS MILK DCRM % FAT % PRT DCRC * 2-00 3 305 26590 97 4.8 1289 3.0 789 90



1342 PTPI 07/23/2012 FEMALE BLK-J-RIDGE LAND 1342 +1612C BLACKJACK RIDGE DAIRY USA 71503074 100%RHA-NA RC 7500 G LAWRENCE RD 2-06 80 ++G+G SANTA FE, TN 38482-3393 CONVERTED YIELD EVALUATION PTA -372M# +6F# -3P# 39%R 8/2016 931/682-2221 PTA -.9PL# 2.95SCS# -.3DPR# 7.2%DCE# PTA +.32T +.23UDC -.02FLC 51%R 8/2016 50K GTPI AGE X DAYS MILK DCRM % FAT % PRT DCRC +1951G * 2-00 3 305 22550 87 4.3 972 3.2 720 81 SCIENTIFIC DESTRY-ET ----USA 138122625 100%RHA-NA RC TV TL TY 8-05 92 EEVE 12/23/2006 Fresh 9-23-16 PTA -670M -20F +OP 99%R 8/2016 PTA +128NM +.02%F +.08%P 36%US PTA +2.2PL 2.86SCS +3.0DPR 6.8%DCE PTA +2.05T +2.15UDC +.57FLC 99%R 8/2016 81 16 4.3 3.7 50K GTPI +1604G 2-0 22,545 4.3 3.2 TIGER-LILY LAWNBOY LULU-RED USA 65658065 100%RHA-NA TL 05/03/2008 2-08 87 VV+VV +1F 3-1 26,938 4.3 3.4 -11P 90%R 8/2016 PTA -1157M PTA -7NM +.17%F +.09%P +.5PL 3.10SCS +.0DPR 8.2%DCE +.62T +.93UDC -.14FLC 89%R 8/2016 PTA PTA AGE X DAYS MILK DCRM % FAT % PRT DCRC
** 2-01 3 305 20930 90 4.4 923 3.4 721 90 365 24750 90 4.4 1084 3.5 857 90 50K GTPI ** 4-07 3 305 32020 90 4.5 1441 3.2 1015 +1852G 365 37720 90 4.5 1705 3.3 1226 90 TIGER-LILY DTRY LAND-RED-ET USA 69405979 100%RHA-NA TV TL TD 3-00 87 EV+V 05/19/2010 CONVERTED YIELD EVALUATION PTA -1061M +25F -7P 95%R 8/2016 PTA +155NM +.25%F +.10%P100%US HD GTPI CALBRETT-I H H CHAMPION-ET +1481G PTA +.8PL 2.94SCS +.9DPR 6.2%DCE CALBRETT-1 H 1 CMM-1-1 TV TL CAN 6961162 100%RHA-NA BY TV TL PTA +1.29T +1.32UDC +.31FLC 91%R 8/2016 08/06/1997 CTPI CAN EX GM 1/08 BLK-J-RIDGE CHAMPION 791 +1325 PTA +524M -1F +5P 99%R 8/2016 USA 62046402 100%RHA-NA PTA -91NM -.08%F -.04%P 14%US 10/27/2005 2-03 69 GFGGP PTA -1.8FL 2.95SCS -2.1DPR 7.1%DCE PTA +.27T -.65UDC -.80FLC 99%R 8/2016 PTA +318M -13F +2P PTA -168NM -.09%F -.03%P +2P 61%R 8/2016 CTPT BLK-J-RIDGE AARON 237 +1056 PTA -2.5PL 2.95SCS -1.4DPR 8.1%DCE USA 60568785 100%RHA-NA PTA -1.12T -1.70UDC -.58FLC 55%R 8/2016 3-06 73 GGFGF 10/30/2001 AGE X DAYS MILK DCRM % FAT % PRT DCRC * 1-10 3 305 25750 97 4.2 1082 2.9 734 90 PTA -504M -44F -16P 64%R 8/2016 * 3-00 3 305 31180 97 4.0 1254 2.7 834 88 PTA -364NM -.10%F +.00%P * 4-02 3 305 32750 97 3.9 1279 2.7 899 90 PTA -2.8PL 3.07SCS -1.3DPR 9.5%DCE LIFE 1588 146190 4.0 5787 2.8 4109 PTA -2.03T -1.81UDC -.29FLC 54%R 8/2016

PRT DCRC

100% Registered Holstein Ancestry (RHA-NA) PTPI 07/24/2012 FEMALE +1420 BLK-J-RIDGE SANCHO 1344 BLACKJACK RIDGE DAIRY USA 71503076 100%RHA-NA 7500 G LAWRENCE RD SANTA FE, TN 38482-3393 PTA -520M# -4F# -13P# 39%R 8/2016 PTA +.2PL# 3.02SCS# -.9DPR#10.8%DCE# 931/682-2221 PTA -.08T# -.32UDC# -.23FLC# 28%R 8/2016 HD GTPI AGE X DAYS MILK DCRM % FAT % PRT DCRC * 1-11 3 305 19570 85 4.4 864 3.2 635 79 COMESTAR LEE-ET +1394G * 2-11 3 305 26180 97 3.9 1021 3.2 842 88 CAN 5757117 100%RHA-NA TV TL 10/26/1992 ----CAN EX GM 8/03 -16P 99%R 8/2016 Fresh 9-20-16 PTA -757M +6F PTA -115NM +.13%F +.03%P 7%US PTA +.2PL 3.00SCS -3.2DPR 10.6%DCE 121 15 3.7 3.0 PTA +.21T -.21UDC +.26FLC 99%R 8/2016 CTPI 1-11 19,570 4.4 3.3 VT-POND-VIEW BROKER STACI USA 14730610 100%RHA-NA +1313 12/02/1991 2-11 26,183 3.9 3.0 PTA -1333M -16F -45P PTA -167NM +.13%F -.02%P -45P 79%R 8/2016 PTA +2.3PL 3.00SCS +2.0DPR 10.3%DCE PTA -.73T -.89UDC -.36FLC 69%R 8/2016 AGE X DAYS MILK DCRM % FAT % PRT DCRC DHR 4-07 2 343 25270 4.3 1075 3.1 773 *** 5-09 2 365 28260 99 4.1 1163 3.1 866 99 TPI *** 7-00 2 365 27320 99 4.4 1190 3.0 832 99 +1553 *** 8-09 2 365 30320 100 4.4 1319 3.1 928 100 VT-POND-VIEW LEE SANCHO-ET LIFE 2582 181940 4.2 7632 3.1 5618 USA 130110332 100%RHA-NA 03/17/2000 6-04 95 EEEE PTA -698M +16F -17P 97%R 8/2016 PTA +26NM +.16%F +.02%P100%US PTA +2.0PL 2.90SCS -.6DPR PTPT MS ERICA ASTRON EDDIE-ET +1093 USA 136725448 100%RHA-NA PTA -.11T -.14UDC -.14FLC 87%R 8/2016 09/26/2004 PTPI +1292 BLK-J-RIDGE HB43 122 PTA -888M -47F -26P 80%R PTA -471NM -.05%F +.00%P100%US -26P 80%R 8/2016 USA 63853107 100%RHA-NA 02/22/2007 PTA -2.6PL 3.18SCS -.4DPR PTA +.05T# -.63UDC# +.01FLC# 38%R 8/2016 -24F -8P 57%R 8/2016 PTA -341M PTA -245NM -.04%F +.01%P PTA -1.7PL 3.14SCS -1.2DPR 11.3%DCE BLK-J-RIDGE RUBENS-RC 665 +1369 USA 62046276 100%RHA-NA PTA -.05T# -.50UDC# -.32FLC# 23%R 8/2016 12/18/2004 2-06 81 G+G++ AGE X DAYS MILK DCRM % FAT % PRT DCRC * 2-08 3 305 23690 97 3.9 934 2.9 684 90 PTA -378M -18F -6P * 3-11 3 305 29830 94 4.7 1408 3.0 887 87 PTA -144NM -.01%F +.02%P -6P 60%R 8/2016 * 3-11 3 305 29830 94 4.7 1408 3.0 887 87 PTA -144NM -.01%F +.02%P * 6-04 3 305 26140 91 3.4 882 2.9 763 84 PTA -.8PL 3.15SCS -1.2DPR 9.4%DCE * 7-06 3 256 28930 3.1 908 2.8 803 PTA -.15T -.37UDC -.64FLC 53%R 8/ PTA -.15T -.37UDC -.64FLC 53%R 8/2016 LIFE 1793 158790 3.8 5963 2.9 4629 AGE X DAYS MILK DCRM % FAT % PRT DCRC

* 2-02 3 293 22990 97 4.7 1086 3.0 698 90 * 3-01 3 305 22490 97 3.8 855 3.1 699 89 * 4-02 3 305 22520 96 4.4 994 3.2 711 86

```
99% Registered Holstein Ancestry (RHA-NA)
                                                                                                        1349
                                                  PTPI
                                                                                        07/29/2012 FEMALE
  BLK-J-RIDGE ALLBULL 1349
                                                 +1640
                                                       CHRIS W. BEARD
  USA 71503081 99%RHA-NA
                                                       6233 BEARD RD
                                                       SANTA FE, TN 38482-3401
                +39F +16P 49%R 8/2016
                                                       931/682-2220
  PTA +554M
  PTA +354M +39F +16F 496K 67

PTA +108NM +.07%F +.00%P

PTA -2.5PL 3.04SCS -2.0DPR 8.7%DCE
   PTA -.19T# -.48UDC# -.63FLC# 30%R 8/2016
                                                                                                    HD GTPT
        AGE X DAYS MILK DCRM % FAT % PRT DCRC KED OUTSIDE JEEVES-ET
                                                                                                     +1931G
    * 2-05 3 305 31210 97 3.6 1123 2.8 869 89 USA 134438230 100%RHA-NA TV TL TY
                                                             GM 12/11 05/22/2003
  Fresh 7-22-16
                                                       PTA +93M
                                                                                  +4P 99%R 8/2016
                                                                        +13F
                                                       PTA +294NM +.04%F +.01%P 26%US
                                                      PTA +6.1PL 3.03SCS +3.7DPR 11.4%DCE
PTA +.24T +.03UDC +.82FLC 99%R 8/2016
  109 lb 4.5 3.5
                                                                                                   50K GTPI
                                                                                                     +2068G
                                                      NEU-WAY JOSE ALLIE-ET
2-5 31,205 3.6 2.8
                                                      USA 139559006 99%RHA-NA
                                                         8-02 88 EEV+E DOM
                                                                                       09/17/2007
                                                       PTA +654M +91F +30P 89%R 8/2016
PTA +448NM +.24%F +.04%P
                                                       PTA +.3PL 3.03SCS -1.2DPR 6.6%DCE
                                                       PTA +.42T +.14UDC -.08FLC 88%R 8/2016
                                                             AGE X DAYS MILK DCRM % FAT % PRT DCRC
                                                        *** 2-05 2 305 22050 95 5.2 1141 2.9 650 95 365 26520 95 5.2 1390 3.1 811 95
                                              50K GTPI -----
  TEEMAR ALTAALLBULL-ET
                                                +2017G
  USA 140393732 99%RHA-NA TV TL TY
                  01/25/2010
  PTA +744M +73F +29P 99%R
PTA +385NM +.16%F +.03%P 88%US
                          +29P 99%R 8/2016
                                                                                                    HD GTPI
                                                   STOUDER MORTY-ET
USA 17349617 100%RHA-NA TV TL TY
                                                                                                        +1482G
  PTA +1.0PL 3.02SCS -.5DPR 7.1%DCE
  PTA +.30T -.02UDC -.31FLC 85%R 8/2016
                                                  PTPI GM 2/06 05/25/1997
  BLK-J-RIDGE MORTY 4
                                                 +1231
                                                                       +0F
                                                       PTA +874M +0F +12P 99%R
PTA -145NM -.12%F -.05%P 38%US
                                                                               +12P 99%R 8/2016
  USA 63331867 100%RHA-NA
                   09/08/2006
                                                       PTA -4.4PL 3.20SCS -3.3DPR 9.7%DCE
                                                      PTA +.62T +.28UDC +.43FLC 99%R 8/2016
  PTA -104M
                   -8F
                            -8P 61%R 8/2016
  PTA -269NM -.02%F -.02%P
PTA -3.9PL 3.11SCS -2.4DPR 10.6%DCE
                                                                                                       PTPI
                                                         BLK-J-RIDGE CHRIS 284
                                                                                                           +817
  PTA -.68T# -.94UDC# -.94FLC# 33%R 8/2016 USA 60568832 100%RHA-NA
                                                                         02/25/2002
    AGE X DAYS MILK DCRM % FAT % PRT DCRC

* 1-11 3 305 21530 97 4.1 884 3.0 646 90 PTA -1683M -44F -43P 60%R 8/

* 3-01 3 305 24770 97 4.4 1094 3.0 751 90 PTA -519NM +.07%F +.03%P

* 6-10 3 305 27790 89 3.7 1042 2.9 794 81 PTA -3.4PL 2.97SCS -1.2DPR 11.9%DCE
                                                                                 -43P 60%R 8/2016
    * 8-02 3 305 35370 95 3.9 1392 2.8 988 88 PTA -1.97T#-2.16UDC#-2.30FLC# 33%R 8/2016
       LIFE 2207 184350 4.1 7484 3.0 5446
                                                             AGE X DAYS MILK DCRM % FAT % PRT DCRC
                                                         * 2-00 3 305 16470 97 4.9 800 3.1 509 90

* 3-02 3 305 19010 97 4.2 801 3.2 604 89

* 4-06 3 194 11310 4.8 539 3.6 404
```

08/03/2012 FEMALE

BLK-J-RIDGE STORMATIC 1357 USA 71503089 99%RHA-I

+1496 BLACKJACK RIDGE DAIRY 7500 G LAWRENCE RD

SANTA FE, TN 38482-3393 931/682-2221

PTA +120M -13F -5P 52%R 8/2016 PTA -125NM -.06%F -.03%P PTA -1.8PL 3.16SCS -.6DPR 9.0%DCE

PTA +.36T# -.09UDC# +.91FLC# 33%R 8/2016

HD GTPI +1445G

AGE X DAYS MILK DCRM % FAT % PRT DCRC MAUGHLIN STORM-ET
* 2-01 3 302 26240 92 3.4 902 2.8 735 85 CAN 5457798 100%RHA-NA B/R TV TL

08/26/1991 -----CAN EX GM 8/04

Fresh 9-17-16 10/16 3.5 2.8 2-1 26,242 3.4 2.9

3-1 25,399 3.4 2.9

+8F -17P 99%R 8/2016 PTA -515M PTA -515M +8F -1/P 99%R 8/2016 PTA -83NM +.10%F -.01%P 11%US PTA -.7PL 2.83SCS -1.7DPR 13.1%DCE PTA +.09T -.33UDC +.72FLC 99%R 8/2016 IMP GTPI +1472G

COMESTAR LAUSAN BLACK-ET CAN 5319830 100%RHA-NA CAN 06Y VG 87

12/23/1990

-29F -19P 89%R 8/2016 PTA -1007M PTA -111NM +.03%F +.04%P PTA +.9PL 3.12SCS +2.7DPR 8.2%DCE PTA -.34T -.19UDC -.38FLC 87%R 8/2016

AGE X DAYS MILK DCRM % FAT % PRT DCRC

CAN 2-01 2 305 18825 4.0 756 3.3 621 CAN 3-03 2 305 18997 4.1 780 3.6 678 305 32725 4.2 1389 3.3 1078 365 37039 4.3 1587 3.4 1248 LIFE 1818 108246 4.4 4735 HD GTPI CAN 5-04 2 305 32725 +1459G 4.4 4735 3.6 3945

COMESTAR STORMATIC-ET CAN 6947936 100%RHA-NA TV TL EX GM 2/07

+1561

09/07/1997 -----

PTA +28M -19F -9P 99%R 8/2016 PTA -158NM -.08%F -.04%P 11%US PTA -.9PL 3.22SCS -1.8DPR 8.7%DCE

PTA +.74T -.24UDC +1.70FLC 99%R 8/2016

PTA -56M# -1F# +1P# 39%R 8/2016 PTA -1.7PL# 3.12SCS# +.1DPR# 9.7%DCE#

PTA -.02T# +.07UDC# +.11FLC# 31%R 8/2016

APPLOUIS JET STREAM-ET APPLOUIS JET SIREOU ZZ USA 130558361 100%RHA-NA TV TL PTPI 5-09 87 EV++ GM 1/10

11/06/2000

50K GTPI

+1827G

PTPI +1289

BLK-J-RIDGE JET STREAM 855 USA 69404687 98%RHA-I

08/26/2010

+24P 99%R 8/2016 +26F PTA +632M PTA +169NM +.01%F +.02%P 64%US

PTA +.6PL 3.33SCS +.2DPR 8.9%DCE PTA -.02T +.16UDC +.20FLC 99%R 8/2016

BLK-J-RIDGE 50 148 USA 63853133 100%RHA-NA 04/08/2007

AGE X DAYS MILK DCRM % FAT % PRT DCRC * 2-11 3 293 29710 88 3.3 992 2.8 844 80 * 3-10 3 305 27300 85 3.4 930 2.9 787 79 PTA -744M

-28F -23P 56%R 8/2016 -PTA -319NM +.00%F +.00%P

PTA -4.0PL 2.91SCS +.0DPR 10.5%DCE PTA -.02T# -.02UDC# +.01FLC# 23%R 8/2016

AGE X DAYS MILK DCRM % FAT % PRT DCRC * 2-05 3 305 24230 97 4.3 1035 3.1 755 90

PTPT

08/11/2012 FEMALE

BLK-J-RIDGE PLANET 1363 USA 71503095 100%RHA-NA +1731 BLACKJACK RIDGE DAIRY

7500 G LAWRENCE RD SANTA FE, TN 38482-3393 931/682-2221

+17F +20P 53%R 8/2016 PTA +828M

PTA +116NM -.05%F -.02%P

PTA +.1PL 3.17SCS -1.1DPR 8.6%DCE

PTA +.49T# +.23UDC# -.61FLC# 33%R 8/2016

HD GTPT +1506G

50K GTPI

+1311G

+1368

AGE X DAYS MILK DCRM % FAT % PRT DCRC ROSE-BAUM TABOO-ET
* 2-03 3 282 26410 95 3.8 1004 2.9 763 88 USA 17121203 100%RHA-NA TV TL

7-01 87 EVV+ GM 8/05 07/16/1996

Fresh 8-15-16

85 16 3.7 3.2

2-3 26,413 3.7 3.2 PLUSHANSKI AMEL PATTY-ET USA 130161039 100%RHA-NA TV 9-05 93 EEEEE 3E GMD DOM 3-2 27,596 3.7 3.2 PTA +1480M +13F +31P PTA +270NM -.15%F -.05%P PTA +4.3PL 2 86808 1 0000

+3P 99%R 8/2016 PTA +6M +5F PTA +21NM +.02%F +.01%P 62%US PTA +.4PL 2.89SCS -1.5DPR 7.9%DCE PTA -.92T -.94UDC -1.82FLC 99%R 8/2016 PTA IMP GTPI +1784G

11/20/1998

+31P 94%R 8/2016 PTA +4.3PL 2.86SCS -1.0DPR 7.9%DCE PTA -.35T -.99UDC -.75FLC 94%R 8/2016

AGE X DAYS MILK DCRM % FAT % PRT DCRC ** 2-03 2 365 38133 100 3.5 1340 2.9 1095 100

** 4-09 2 365 44880 99 3.3 1468 2.9 1295 99

HD GTPI *** 6-10 2 365 46120 100 3.2 1494 2.7 1239 100

#2081G *** 8-11 2 365 49670 100 3.2 1494 2.7 1239 100
#2081G *** 8-11 2 365 49670 100 3.1 1555 2.6 1299 100
#2081G *** 8-11 90 FEWL CM 10/12

4-11 90 EEVV GM 12/13 03/03/2003

PTA +1622M +40F +46P 99%R 8/2016 PTA +471NM -.07%F -.01%P 62%US

PTA +5.1PL 3.04SCS -1.2DPR 6.8%DCE REGANCREST-LH MODEST-ET REGANCREST-Ln MODIO, __ USA 207124561 100%RHA-NA TV TL PTA +.58T +.34UDC -1.34FLC 99%R 8/2016

09/14/1999 PTPT MS BLK-J-RIDGE MODEST 80-ET +1295M PTA -159M -35F -6P 99%R PTA -334NM -.11%F -.01%P 10%US

USA 63331943 100%RHA-NA 12/05/2006 MACE YIELD EVALUATION PTA -156M -28F -12P 62%R 8/2016 -.08%F -.03%P PTA -318NM

PTA -3.6PL 3.17SCS -1.7DPR 10.6%DCE PTA +.39T# +.11UDC# +.12FLC# 33%R 8/2016

AGE X DAYS MILK DCRM % FAT % PRT DCRC

* 2-02 3 305 18620 96 4.0 745 2.7 500 86 PTA -33M#

* 3-08 3 282 24320 97 4.2 1016 2.8 670 88 PTA -2.2PL# 3 LIFE 1431 104150 4.1 4230 2.9 2989

PTA +.93T +.53UDC +.25FLC 99%R 8/2016 LESPEREE MORTY MICKY

CAN 101664308 100%RHA-NA 03/03/2003 6-07 90 EEVEE

PTA -3.4PL 2.97SCS -3.2DPR 12.1%DCE

PTA -33M# -15F# -12P# 33%R 8/2016 PTA -2.2PL# 3.12SCS# -.9DPR# 9.8%DCE# PTA -.15T# -.32UDC# -.01FLC# 33%R 8/2016

AGE X DAYS MILK DCRM % FAT % PRT DCRC CAN 1-11 2 305 22749 3.5 789 2.8 631 365 27288 3.5 956 2.8 765 3.3 575 2.7 465 CAN 4-03 2 207 17418

-6P 99%R 8/2016

1368

50K GTPI

50K GTPI +1975G

PTPT

+1507

+1.880G 01/03/2000

08/17/2012 FEMALE

100% Registered Holstein Ancestry (RHA-NA) PTPT BLK-J-RIDGE ESCAPE 1368 +1777M CHRIS W. BEARD USA 71503100 100%RHA-NA 6233 BEARD RD SANTA FE, TN 38482-3401 MACE YIELD EVALUATION PTA +342M +18F +11P 48%R 8/2016 PTA +118NM +.02%F +.00%P 931/682-2220 PTA -.3PL 2.86SCS -2.2DPR 7.1%DCE PTA +.86T# +.95UDC# +.58FLC# 30%R 8/2016

AGE X DAYS MILK DCRM % FAT % PRT DCRC BRAEDALE GOLDWYN
* 2-04 3 305 26420 97 3.7 977 3.1 808 89 CAN 10705608 100%RHA-NA TV TL TY -----CAN 08Y GP 84 GM 12/11 Fresh 8-5-16 PTA ~358M +1P 99%R 8/2016 +13F PTA +124NM +.10%F +.05%P 9%US
PTA -.2PL 2.74SCS -.7DPR 6.1%DCE
PTA +1.79T +1.51UDC +1.49FLC 99%R 8/2016 100 16 2.7 2.9 WABASH-WAY EMILYANN-ET USA 137044405 100%RHA-NA 12/20/2005

+1968G

2-4 26,415 3.7 3.1 2-04 88 VVEVV DOM PTA +781M +22F +19P 94%R 8/2016 PTA +223NM -.03%F -.02%P m.E 23,596 PTA +.7PL 2.91SCS +1.8DPR 6.1%DCE PTA +.94T +1.00UDC +.17FLC 93%R 8/2016

> AGE X DAYS MILK DCRM % FAT % PRT DCRC *** 2-01 2 305 32910 94 3.9 1276 3.2 1056 94 365 38610 94 3.9 1497 3.2 1251 94 50K GTPI -----

WABASH-WAY ESCAPE-ET USA 66183749 100%RHA-NA TY 08/31/2009

PTA +421M +20F +12P 94%R PTA +238NM +.01%F +.00%P 29%US +12P 94%R 8/2016 PTA +1.4PL 2.69SCS -.4DPR 6.3%DCE PTA +1.08T +1.61UDC +.68FLC 87%R 8/2016 PTPT

+1560 BLK-J-RIDGE JAYZ 533

USA 65984676 100%RHA-NA 02/11/2009 +5F# +6P# 40%R 8/2016 PTA +371M#

PTA -1.9PL# 3.05SCS# -2.5DPR# 8.6%DCE# PTA +.64T# +.28UDC# +.47FLC# 33%R 8/2016 AGE X DAYS MILK DCRM % FAT % PRT DCRC

* 2-01 3 305 28040 91 3.8 1064 3.0 835 84 * 4-05 3 305 30210 89 4.0 1195 3.0 902 81 PTA +622M +6F +12P * 5-06 3 305 29310 89 3.5 1035 3.0 873 82 PTA -47NM -.06%F -.03%P * 5-06 3 305 29310 89 3.5 1035 3.0 873 82 * 6-07 3 199 21130 4.0 852 2.9 609

3.9 5973 3.0 4657 LIFE 1684 154520

50K GTPI +1615G HORNLAND JAYZ-ET HORNLAND UALA-BA USA 134154363 100%RHA-NA TV TL TY

12/01/2002 +0P 99%R 8/2016 PTA +120M +3F PTA -50NM -.01%F -.01%P 35%US PTA -1.8PL 3.08SCS -2.9DPR 7.6%DCE PTA +1.58T +1.03UDC +1.30FLC 99%R 8/2016

BLK-J-RIDGE MARION 107 USA 63853092 100%RHA-NA 01/18/2007

PTA -1.9PL 3.02SCS -2.1DPR 9.5%DCE PTA -.31T# -.48UDC# -.36FLC# 31%R 8/2016

AGE X DAYS MILK DCRM % FAT % PRT DCRC * 2-00 3 305 19210 97 4.0 763 2.9 557 86 * 3-09 3 305 31110 97 4.2 1294 2.9 887 89 LIFE 1234 107250 3.8 4066 2.9 3114

+12P 60%R 8/2016

PTPI +1603

1369 08/17/2012 FEMALE

ROCKY-TOP DESTRY 1369 USA 71503101 100%RHA-NA 2-05 78 FGGF+

JUSTIN W BEARD 7500 GORDON LAWRENCE RD SANTA FE, TN 38482-3393 931/682-2220

-27F# -24P# 38%R 8/2016 PTA -1321M# PTA +1.3PL# 2.92SCS# +1.7DPR# 9.6%DCE# PTA +.97T +1.76UDC +.22FLC 54%R 8/2016

AGE X DAYS MILK DCRM % FAT % PRT DCRC * 2-11 3 305 23440 97 4.1 963 3.2 746 87 BRAEDALE GOLDWYN 50K GTPI +1880G

-----CAN 10705608 100%RHA-NA TV TL TY CAN 08Y GP 84 GM 12/11

01/03/2000

Fresh 8-20-16 10616 3.2 3.3 2-0 9,542 4.1 3.2 2-11 23,442 4.1 3.2

+1P 99%R 8/2016 -358M +13F PTA PTA +124NM +.10%F +.05%P 9%US PTA -.2PL 2.74SCS -.7DPR 6.1%DCE PTA +1.79T +1.51UDC +1.49FLC 99%R 8/2016 IMP GTPI

SCIENTIFIC DEBUTANTE RAE-ET USA 132416603 100%RHA-NA RC CV 4-00 92 EEEEE GMD DOM

+1569G

07/26/2001

PTA -1047M -10F -6P PTA -189NM +.11%F +.10%P -6P 94%R 8/2016

PTA -2.3PL 3.40SCS -.1DPR 9.4%DCE PTA +1.85T +1.36UDC +.85FLC 94%R 8/2016

PRT DCRC AGE X DAYS MILK DCRM % FAT % *** 2-02 2 305 27000 94 4.4 1191 3.2 863 94 365 32930 94 4.4 1440 3.2 1070 94

50K GTPI *** 3-10 2 208 19350 5.5 1066 2.9 560 +1951G -----

> 1st INTERNATIONAL 4Y, R SR & R GR CH 2005 1st MID-W SPR NAT JR 3Y INT & R GR CH 2004

H.M. ALL-AMERICAN JR 3Y COW 2004

SCIENTIFIC DESTRY-ET USA 138122625 100%RHA-NA RC TV TL TY 8-05 92 EEVE 12/23/2006

+0P 99%R 8/2016 PTA -670M -20F PTA +128NM +.02%F +.08%P 36%US

PTA +2.2PL 2.86SCS +3.0DPR 6.8%DCE PTA +2.05T +2.15UDC +.57FLC 99%R 8/2016

SUNNYLODGE LINJET CAN 5578386 100%RHA-NA TV TL CTPI CAN EX +1215

ALL-AMERICAN 4Y COW 2005

+1282G 04/01/1992

BRISTOL LINJET STAR-ET USA 136173184 100%RHA-NA 7-02 91 EEV+E 2E 12/02/2004 PTA -1972M -34F -48P 53%R 8/2016

PTA +.26T +.36UDC +.09FLC 63%R 8/2016

+.16%F

+.4PL 2.98SCS

PTA -322NM

PTA

PTA -1766M -35F -43P 99%R PTA -314NM +.12%F +.04%P 52%US -43P 99%R 8/2016 PTA +1.2PL 2.85SCS +.0DPR 14.2%DCE PTA +.88T +.58UDC +.47FLC 99%R 8/2016

CTPI +996 BLUETOP SKY STAR II-ET CAN 6692751 100%RHA-NA 03/02/1996 7-08 93 EEEEE 2E

AGE X DAYS MILK DCRM % FAT % PRT DCRC 2-02 2 305 19060 98 4.3 829 3.4 639 98 PTA -2384M 315 19510 98 4.4 853 3.4 659 98 3-02 2 305 22000 98 4.3 946 3.3 724 98 365 25020 98 4.3 1079 3.4 843 98

+.05%P

+.4DPR 12.3%DCE

*** 4-06 2 305 25220 95 4.7 1191 3.1 794 * 6-08 3 299 20550 96 4.2 868 3.2 654 95 95 LIFE 1817 124540 4.5 5568 3.3 4094

-62P 66%R 8/2016 ~56F +.13%F +.04%P PTA -528NM

PTA -2.2PL 3.10SCS +1.4DPR 10.8%DCE

2616527

PTA -.09T -.27UDC +.13FLC 74%R 8/2016

50K GTPI

+1379M

+1904G

PTPI `

99% Registered Holstein Ancestry (RHA-I)

PTPI +1698M

1377 08/21/2012 FEMALE

BLK-J-RIDGE ALEXANDER 1377 USA 71503109 99%RHA-I

MACE YIELD EVALUATION

BLACKJACK RIDGE DAIRY 7500 G LAWRENCE RD SANTA FE, TN 38482-3393

931/682-2221

PTA +154M# +36F# +9P# 35%R 8/2016

PTA +.1PL# 3.06SCS# -2.2DPR# 9.1%DCE#

PTA +.20T# -.04UDC# +.25FLC# 33%R 8/2016

AGE X DAYS MILK DCRM % FAT % PRT DCRC

HD GTPI +1459G

* 2-09 3 305 25860 97 4.1 1059 3.4 871 89 COMESTAR STORMATIC-ET -----CAN 6947936 100%RHA-NA TV TL

GM 2/07 CAN EX

Fresh 9-12-16 109 16 3.6 2.9

1-10 21,858 4.1 3.4 NEU-WAY PATRON ALLIE-ET USA 17216847 100%RHA-NA 2-08 87 VE+VV GMD DO PTA +188M +46F

09/07/1997

PTA +28M -19F -9P 99%R 8/2016 PTA -158NM -.08%F -.04%P 11%US PTA -.9PL 3.22SCS -1.8DPR 8.7%DCE PTA +.74T -.24UDC +1.70FLC 99%R 8/2016

50K GTPI +1601G

USA 17216847 100%RHA-NA CV TM

01/13/1997 2-08 87 VE+VV GMD DOM

+12P 94%R 8/2016 PTA +188M

PTA +116NM +.14%F +.02%P
PTA -.8PL 3.14SCS -1.9DPR 8.5%DCE
PTA -.46T -.90UDC -1.41FLC 93%R 8/2016

AGE X DAYS MILK DCRM % FAT % PRT DCRC *** 1-11 2 305 30460 100 3.9 1185 3.1 930 100 365 35440 100 3.9 1398 3.1 1101 100

HD GTPI -----+1751G

GOLDEN-OAKS ST ALEXANDER-ET USA 61133837 100%RHA-NA TR TV TL TY TD 06/19/2003 8-02 94 EEEE

PTA +163M +51F +2P 99%R PTA +132NM +.16%F -.01%P 51%US +2P 99%R 8/2016

PTA -.5PL 3.08SCS -3.1DPR 9.2%DCE

PTA +1.04T +.49UDC +.87FLC 99%R 8/2016

PTPT +1647M BLK-J-RIDGE NEHI 851

USA 69404683 99%RHA-I 08/23/2010

MACE YIELD EVALUATION

PTA +144M# +21F# +15P# 39%R 8/2016

PTA +.6PL# 3.04SCS# -1.2DPR# 8.9%DCE# PTA -.64T# -.56UDC# -.37FLC# 31%R 8/2016

AGE X DAYS MILK DCRM % FAT % PRT DCRC * 4-05 3 305 26600 97 3.7 991 3.0 790 90

C&M-R-RUN BAXTER NEHI

USA 64653029 100%RHA-NA TR TV TL TD

02/04/2008

PTA +67M +21P 95%R 8/2016 +40F

PTA +323NM +.14%F +.07%P100%US PTA +2.7PL 2.98SCS -.2DPR 7.8%DCE PTA -.23T +.12UDC +.34FLC 89%R 8/2016

BLK-J-RIDGE STARSKY 157 USA 63853142 100%RHA-NA

04/24/2007

MACE YIELD EVALUATION

-PTA +220M +2F PTA -109NM -.02%F +. +8P 59%R 8/2016

PTA -109NM -.02%F +.00%P PTA -1.6PL 3.09SCS -2.2DPR 10.0%DCE

PTA -1.05T#-1.23UDC#-1.08FLC# 35%R 8/2016

FAT % PRT DCRC AGE X DAYS MILK DCRM %

* 1-10 3 305 25900 97 4.3 1119 3.0 777 86

* 3-03 3 305 29280 97 4.6 1347 3.1 901 88 * 5-08 3 305 30140 92 2.9 873 2.7 808 85

LIFE 1694 156380 3.7 5789 2.9 4589

99% Registered Holstein Ancestry (RHA-I) 08/21/2012 FEMALE BLK-J-RIDGE R2 1378 +1750 BLACKJACK RIDGE DAIRY USA 71503110 99%RHA-I 7500 G LAWRENCE RD SANTA FE, TN 38482-3393 PTA +726M# +10F# +11P# 35%R 8/2016 PTA +1.0PL# 2.90SCS# -.3DPR# 7.6%DCE# 931/682-2221 PTA +.22T# -.03UDC# +.28FLC# 36%R 8/2016 AGE X DAYS MILK DCRM % FAT % PRT DCRC * 1-10 3 305 25060 85 3.7 919 3.1 769 79 VEAZLAND MARION-ET 50K GTPI +1654G * 3-00 3 305 27060 97 4.0 1080 3.3 880 85 USA 130153294 100%RHA-NA TV TL TY TD _____ 10-11 94 EEEE GM 8/08 08/10/2000 Fresh 8-18-16 PTA +1968M +36F +35P 99%R 8/
PTA +77NM -.13%F -.09%P 42%US
PTA -2.5PL 3.04SCS -3.7DPR 10.1%DCE +35P 99%R 8/2016 107 16 4,6 3.0 PTA -.09T -.45UDC +.01FLC 99%R 8/2016 50K GTPI 1-10 25,056 3.7 3.1 CLEAR-ECHO 822 RAMO 1200-ET USA 61765028 998RHA-I TY +1915G 10/17/2004 3-0 27,056 4.0 3.3 PTA +465M -1F +14P 96%R 8/
PTA +177NM -.07%F +.00%P
PTA +2.8PL 2.87SCS +2.2DPR 7.1%DCE -1F +14P 96%R 8/2016 PTA +1.08T +.22UDC +.57FLC 95%R 8/2016 AGE X DAYS MILK DCRM % FAT % PRT DCRC *** 1-11 3 365 28790 96 4.1 1188 3.2 924 96 *** 4-04 3 365 39570 95 4.5 1782 3.0 1177 95 50K GTPI *** 7-00 3 305 36120 93 3.8 1359 3.4 1214 93 +2066G *** 9-07 3 355 44150 96 4.3 1879 3.0 1323 96 CLEAR-ECHO ALTAR2-ET LIFE 2331 207750 4.2 8631 3.2 6663 USA 62916235 99%RHA-I TV TL TY TD GM 8/12 07/30/2006

 PTA
 +1253M
 +26F
 +23P
 99%R
 8/2016

 PTA
 +402NM
 -.07%F
 -.05%P
 32%US

 PTA
 +4.5PL
 2.64SCS
 +1.9DPR
 6.0%DCE

 50K GTPI +1739G GILLETTE WHILEEN CAN 8932164 100%RHA-NA TY GILLETTE WHITEFACE-ETS PTA +.22T -.21UDC +.16FLC 98%R 8/2016 05/02/2007 PTPI +1433 BLK-J-RIDGE WHITEFACE 684
 PTA
 +1224M
 +20F
 +19P
 98%R
 8/F

 PTA
 +68NM
 -.09%F
 -.07%P
 75%US

 PTA
 -1.1PL
 3.28SCS
 -3.7DPR
 8.5%DCE
 +19P 98%R 8/2016 USA 68578279 100%RHA-NA 10/28/2009 2-04 79 G+++G PTA +1.51T +1.49UDC +.72FLC 96%R 8/2016 -6F# -1P# 39%R 8/2016 PTA +199M# PTPT PTA -2.6PL# 3.15SCS# -2.4DPR# 9.2%DCE# BLK-J-RIDGE STRAW LEE 810 +1152 PTA +.21T +.15UDC +.39FLC 45%R 8/2016 USA 62729510 100%RHA-NA AGE X DAYS MILK DCRM % FAT % PRT DCRC * 5-02 3 305 32890 97 3.5 1146 2.9 960 90 11/15/2005 -20P 58%R 8/2016 LIFE 1426 124540 3.8 4748 2.9 3644 PTA -827M -31F -PTA -341NM +.00%F +.02%P PTA -4.0PL 3.01SCS -1.0DPR 9.9%DCE PTA -.79T# -.88UDC# -.65FLC# 18%R 8/2016

AGE X DAYS MILK DCRM % FAT %

* 2-05 3 305 22800 97 3.7 839 2.9 667 90 * 3-11 3 305 22670 97 3.9 894 3.1 702 90 * 4-11 3 278 28490 97 4.0 1153 2.9 819 90 LIFE 1451 111810 3.9 4358 3.0 3378

```
99% Registered Holstein Ancestry (RHA-I)
                                                                                                 1384
                                               PTPI
                                                                                   08/29/2012 FEMALE
  BLK-J-RIDGE HB56 1384
                                              +1522
                                                    BLACKJACK RIDGE DAIRY
  USA 71503116 99%RHA-I
                                                    7500 G LAWRENCE RD
                                                    SANTA FE, TN 38482-3393
                                                    931/682-2221
       -138M +3F -8P 44%R 8/2016
-57NM +.03%F -.01%P
  PTA
  PTA
  PTA -.7PL 3.10SCS -.2DPR 9.7%DCE
  PTA +.21T# -.02UDC# -.32FLC# 13%R 8/2016
                                                                                             50K GTPI
                                                    WILCOXVIEW JASPER-ET
                                                                                              +1368G
  Fresh 9-11-16
                                                    USA 128620869 100%RHA-NA TV TL TD
                                                                   06/05/1999
                                                                            -27P 99%R 8/2016
  118 16 2.8 3.1
                                                    PTA -826M
                                                                  +10F
                                                    PTA -244NM +.15%F -.01%P 16%US
                                                  PTA -2.3PL 3.16SCS -3.2DPR 11.8%DCE
PTA +1.87T +1.09UDC -.03FLC 99%R 8/2016
2-0 27,524 3.5 2.9
                                                                                                PTPT
                                                                                                +1368
                                                    LESPEREE MORTY MICKY
2-11 27,208 3.5 2.9
                                                    CAN 101664308 100%RHA-NA
                                                                               03/03/2003
                                                      6-07 90 EEVEE
                                                    PTA -33M# -15F# -12P# 33%R 8/2016
PTA -2.2PL# 3.12SCS# -.9DPR# 9.8%DCE#
                                                    PTA -.15T# -.32UDC# -.01FLC# 33%R 8/2016
                                                          AGE X DAYS MILK DCRM % FAT %
                                                    CAN 1-11 2 305 22749 3.5 789 2.8 631 365 27288 3.5 956 2.8 765
                                                    365 27288
CAN 4-03 2 207 17418
                                                                            3.3 575 2.7 465
  BLK-J-RIDGE JASPER 56-ET
                                              +1362
  USA 141005894 100%RHA-NA
                  03/03/2009
  PTA -430M# -3F# -20P# 33%R 8/2016
                                                                                                   PTPI
  PTA -2.3PL# 3.14SCS# -2.1DPR#
                                                  VT-POND-VIEW BLKJRDG HB1-ET
                                                                                               +1345
  PTA +.86T# +.39UDC# -.02FLC# 33%R 8/2016
                                               PTPI USA 137993594 100%RHA-NA
                                                                    09/07/2005
  BLK-J-RIDGE HB1 RUBENS 480
                                              +1514
  USA 65984623 99%RHA-I
                                                    PTA -1509M -25F -33P 81%R
PTA -233NM +.12%F +.05%P100%US
                                                                           -33P 81%R 8/2016
                   11/21/2008
                                                    PTA -1.5PL 2.96SCS +.9DPR
                          -10P 54%R 8/2016
                 +0F
  PTA
       ~526M
                                                    PTA +.21T# +.28UDC# -.49FLC# 45%R 8/2016
  PTA -37NM +.07%F +.02%P
                                                                                                    PTPI
  PTA +.2PL 3.10SCS +1.0DPR 9.3%DCE
PTA -.44T# -.43UDC# -.61FLC# 20%R 8/2016
                                                                                                +1586
                                                    BLK-J-RIDGE JET STREAM 56
                                                    USA 63331919 100%RHA-NA
    * 2-00 3 305 22840 97 4.7 1072 3.0 682 90

* 6-02 3 301 26230 97 3.7 964 2.7 712 90 PTA
                                                                     10/23/2006
                                                                             +8P 56%R 8/2016
                                                         +155M
                                                                   +17F
                                                   PTA +66NM +.04%F +.01%P
--PTA +.9PL 3.26SCS +.7DPR 9.1%DCE
        LIFE 1613 128330 3.9 4957 2.8 3576
                                                    PTA -1.08T#-1.13UDC# -.73FLC# 36%R 8/2016
                                                         AGE X DAYS MILK DCRM % FAT % PRT DCRC
                                                      * 2-00 3 290 22250 97 5.0 1119 2.9 649 87
                                                      * 3-00 3 116 10560 4.6 482 2.9 304
```

99% Registered Holstein Ancestry (RHA-I) 1386 PTPT 09/01/2012 FEMALE BLK-J-RIDGE R2 1386 +1823 BLACKJACK RIDGE DAIRY USA 71503118 99%RHA-I 7500 G LAWRENCE RD SANTA FE, TN 38482-3393 PTA +788M# +22F# +10P# 35%R 8/2016 PTA +2.6PL# 2.85SCS# +.6DPR# 7.6%DCE# 931/682-2221 PTA +.03T# -.40UDC# -.01FLC# 33%R 8/2016 50K GTPT AGE X DAYS MILK DCRM % FAT % PRT DCRC * 1-10 3 305 26190 83 3.5 929 2.9 748 78 VEAZLAND MARION-ET +1654G * 2-11 3 305 34520 97 3.5 1216 2.9 1013 87 USA 130153294 100%RHA-NA TV TL TY TD _____ 10-11 94 EEEE GM 8/08 08/10/2000 Fresh 7-24-16 +35P 99%R 8/2016 PTA +1968M +36F +35P 99%R PTA +77NM -.13%F -.09%P 42%US PTA -2.5PL 3.04SCS -3.7DPR 10.1%DCE PTA -.09T -.45UDC +.01FLC 99%R 8/2016 113 16 4,9 2.9 +1915G CLEAR-ECHO 822 RAMO 1200-ET USA 61765028 99%RHA-I TY 1-10 26,191 3.5 2.9 9-11 94 EEEEE 3E DOM 10/17/2004 PTA +465M -1F +14P PTA +177NM -.07%F +.00%P +14P 96%R 8/2016 2-11 34,519 3.5 2.9 PTA +2.8PL 2.87SCS +2.2DPR 7.1%DCE PTA +1.08T +.22UDC +.57FLC 95%R 8/2016 AGE X DAYS MILK DCRM % FAT % PRT DCRC *** 1-11 3 365 28790 96 4.1 1188 3.2 924 96

*** 4-04 3 365 39570 95 4.5 1782 3.0 1177 95

50K GTPI *** 7-00 3 305 36120 93 3.8 1359 3.4 1214 93 +2066G *** 9-07 3 355 44150 96 4.3 1879 3.0 1323 96 CLEAR-ECHO ALTAR2-ET LIFE 2331 207750 4.2 8631 3.2 6663 USA 62916235 99%RHA-I TV TL TY TD _____ GM 8/12 07/30/2006 PTA +1253M +26F +23P 99%R 8/2016 PTA +402NM -.07%F -.05%P 32%US 50K GTPI EMERALD-ACR-SA T-BAXTER +1917G PTA +4.5PL 2.64SCS +1.9DPR 6.0%DCE USA 132973942 100%RHA-NA B/R TV TL TY TD PTA +.22T -.21UDC +.16FLC 98%R 8/2016 PTPI 04/07/2002 +1569 BLK-J-RIDGE BAXTER 633 +14P 99%R 8/2016 PTA +1207M +48F USA 68578228 99%RHA-NA PTA +1207M +48F +14P 99%R 8, PTA +292NM +.01%F -.08%P 19%US PTA +3.1PL 3.05SCS -2.5DPR 7.7%DCE 09/15/2009 PTA +.92T +.49UDC +1.02FLC 99%R 8/2016 +17F# -4P# 39%R 8/2016 PTA +322M# PTPI PTA +.6PL# 3.05SCS# -.8DPR# 9.1%DCE# BLK-J-RIDGE MANAGER 1389 +1219 PTA -.16T# -.58UDC# -.17FLC# 32%R 8/2016 USA 61361506 99%RHA-NA AGE X DAYS MILK DCRM % FAT % PRT DCRC 5-04 3 305 30380 97 3.3 1013 2.4 741 90 05/21/2004 -22P 57%R 8/2016 -15F LIFE 1482 129850 3.4 4366 2.5 3297 PTA -564M PTA -248NM +.02%F -.02%P PTA -2.0PL 3.04SCS +.9DPR 10.5%DCE PTA -1.23T#-1.65UDC#-1.35FLC# 27%R 8/2016 AGE X DAYS MILK DCRM % FAT % * 1-10 3 305 20830 96 4.4 917 2.9 607 88 * 3-00 3 305 23620 97 4.6 1082 2.9 682 90 4-03 3 305 24470 97 5.4 1323 3.0 735 92

* 5-03 3 290 16540 97 4.4 726 2.9 485 90

100% Registered Holstein Ancestry (RHA-NA) PTPI +1786 BLK-J-RIDGE SAN 1392

1392 09/06/2012 FEMALE

USA 71503124 100%RHA-NA

BLACKJACK RIDGE DAIRY 7500 G LAWRENCE RD SANTA FE, TN 38482-3393 931/682-2221

PTA +152M +32F +10P 51%R 8/2016 PTA +183NM +.10%F +.02%P PTA +.9PL 2.91SCS -1.0DPR 8.7%DCE PTA +.44T# +.00UDC# +.64FLC# 32%R 8/2016

HD GTPI +1632G

03/21/1998

PTPT

+1415

AGE X DAYS MILK DCRM % FAT % PRT DCRC GEN-MARK STMATIC SANCHEZ * 2-00 3 301 24230 91 4.3 1054 3.0 731 84 USA 134422312 100%RHA-NA TR TV TL TY TD ----- 6-07 94 EEEE 04/18/2003

Fresh 9-9-16 106 1b 2.8 2.9 2-0 24,233 4.4 3.2 3-0 25,803 4.4 3.2

-16F +8P 99%R 8/2016 PTA +515M PTA +515M -16F +8F 99%R 0/2016 PTA -89NM -.13%F -.03%P 45%US PTA -.8PL 3.20SCS -3.5DPR 6.8%DCE PTA +2.04T +1.16UDC +1.84FLC 99%R 8/2016 TMP GTPI +1879G PINE-SHELTER CHELSY SHO-ET USA 137411694 100%RHA-NA

2-06 86 VV+VV DOM 03/06/2006 PTA +449M +7F +13P 89%R 8/2016 PTA +144NM -.04%F +.00%P PTA +1.5PL 3.00SCS +.7DPR 8.5%DCE PTA +1.38T +.81UDC +1.39FLC 90%R 8/2016

AGE X DAYS MILK DCRM % FAT % PRT DCRC
*** 2-00 3 305 26060 97 3.7 955 3.0 788 97
365 32050 97 3.7 1174 3.1 978 97 50K GTPI -----

+2021G

PINE-SHELTER CESAR SAN-ET USA 68641069 100%RHA-NA TR TV TL TY TD

4-10 91 EEEE 09/14/2009 +23P 98%R 8/2016

PTA +512M +18F +23P 98%R PTA +304NM +.00%F +.03%P100%US PTA +3.3PL 2.94SCS +1.0DPR 6.3%DCE

PTA +.87T +.20UDC +1.63FLC 95%R 8/2016

BLK-J-RIDGE FREELANCE 519 +1421 USA 65984662 100%RHA-NA 01/14/2009

-4P 56%R 8/2016 PTA -154M +19F PTA -61NM +.09%F +.00%P PTA -1.5PL 2.98SCS -3.6DPR 11.4%DCE

AGE X DAYS MILK DCRM % FAT % PRT DCRC * 1-11 3 305 23230 95 4.5 1036 3.0 705 88 PTA _____PTA

50K GTPI +1398G BRAEDALE EKEELBAGE ---CAN 6962003 100%RHA-NA TV TL BRAEDALE FREELANCE-ET

PTPI CAN 03Y VG 85 +27F +4P 99%R 8/2016 PTA +170M

PTA -122NM +.08%F +.00%P 18%US
PTA -3.8PL 3.04SCS -5.0DPR 13.1%DCE
PTA +.36T -.04UDC -.08FLC 99%R 8/2016

BLK-J-RIDGE LEE 546 PTA +.01T# -.20UDC# -.35FLC# 34%R 8/2016 USA 61635024 100%RHA-NA 03/08/2004

> -12P 58%R 8/2016 -338M +6F -71NM +.07%F -.01%P PTA +.OPL 3.00SCS -1.9DPR 9.9%DCE PTA -.34T# -.36UDC# -.61FLC# 36%R 8/2016

AGE X DAYS MILK DCRM % FAT % PRT DCRC * 2-01 3 305 24580 96 4.8 1176 2.8 693 88 * 3-07 3 305 27840 97 4.6 1289 2.8 787 90 * 4-10 3 199 17720 4.0 705 2.9 516

BLK-J-RIDGE JERRICK 1396

USA 71503128 100%RHA-NA

+1778

1396 09/10/2012 FEMALE

BLACKJACK RIDGE DAIRY 7500 G LAWRENCE RD SANTA FE, TN 38482-3393

+8F# +0P# 35%R 8/2016 PTA +133M#

PTA +.7PL# 3.00SCS# +.8DPR# 6.7%DCE#

PTA +.71T#+1.05UDC# +.39FLC# 34%R 8/2016

AGE X DAYS MILK DCRM % FAT % PRT DCRC

* 1-11 3 305 23090 88 3.8 886 2.9 667 82 BRAEDALE GOLDWYN

* 2-11 3 305 24750 97 3.6 898 3.1 779 87 CAN 10705608 100%RHA-NA TV TL TY

50K GTPI +1880G

-----CAN 08Y GP 84 GM 12/11

931/682-2221

01/03/2000

Fresh 8-15-16 10416 3.5 2.8 1-11 23,090 3.8 2.9 CAN 8143479 1008RHA-NA TV CAN EX 2-11 24,753 3.6 3d PTA -80M -14F +0P 89%R 8/2016 PTA +47NM -.04%F +.01%P PTA +1.0PL 2.81SCS +1.6DPR 6.5%DCE

PTA -358M +13F +1P 99%R 8/2016 PTA +124NM +.10%F +.05%P 9%US PTA -.2PL 2.74SCS -.7DPR 6.1%DCE PTA +1.79T +1.51UDC +1.49FLC 99%R 8/2016 50K GTPI

GILLETTE-I DURHAM JERICO

+1655G

01/29/2000

PTA -.18T +.06UDC -.24FLC 87%R 8/2016

AGE X DAYS MILK DCRM % FAT % PRT DCRC CAN 2-00 3 365 39357 2.8 1111 3.2 1250 CAN 3-05 3 305 37983 3.7 1389 2.6 997
50K GTPI CAN 4-05 3 365 57304 4.0 2310 2.7 1536
+1829G CAN 7-11 3 365 36581 3.8 1391 3.1 1134 7-11 3 365 36581 3.8 1391 3.1 1134 LIFE 1780 197036 3.7 7273 3.0 5832

GILLETTE JERRICK-ETS CAN 7588018 100%RHA-NA BY TD CAN 03Y VG 85

-3P 99%R 8/2016

50K GTPT +1801G

 PTA
 -47M
 +6F
 -3P
 99%R
 8/P

 PTA
 +142NM
 +.03%F
 -.01%P
 8%US

 PTA
 +.4PL
 2.78SCS
 +1.6DPR
 6.0%DCE

PTA +1.00T +1.16UDC +.59FLC 98%R 8/2016

BLK-J-RIDGE KALAHARI 888

USA 69404720 100%RHA-NA 10/05/2010

+1725

PTA +313M# +10F# +3P# 40%R 8/2016 PTA +1.0PL# 3.21SCS# -.1DPR# 7.3%DCE#

PTA +.42T# +.94UDC# +.19FLC# 36%R 8/2016

BOMAZ KALAHARI 544-ET

BOMAZ KALAHAKI 377 E1
USA 61167016 100%RHA-NA TM TV TL TY TD PTPI 7-05 93 EEEE 02/23/2004

11/06/2005 -----

 PTA
 +250M
 +16F
 -2F
 99%R
 8/PTA

 PTA
 +131NM
 +.03%F
 -.03%P
 83%US

 PTA
 +1.7PL
 3.39SCS
 +1.8DPR
 6.7%DCE
 -2P 99%R 8/2016 PTA +.77T +1.29UDC -.06FLC 98%R 8/2016

BLK-J-RIDGE MICKEY 788 BLK-J-RIDGE MICKEL USA 62046399 100%RHA-NA 10/26/2005

CTPI +1647

AGE X DAYS MILK DCRM % FAT % PRT DCRC 2-03 82 +GG+V
* 2-09 3 128 9640 3.4 332 3.1 295

-PTA +376M +4F +8P 60%R 8/2016 PTA +61NM -.04%F -.01%P PTA +.2PL 3.03SCS -2.0DPR 7.8%DCE PTA +.06T +.58UDC +.43FLC 46%R 8/2016

AGE X DAYS MILK DCRM % FAT % PRT DCRC * 3-10 3 305 25380 97 4.8 1206 3.1 780 90 * 4-11 3 305 32040 97 4.8 1535 2.8 891 88 * 7-09 3 305 32880 88 4.0 1305 2.7 880 80 * 8-10 3 305 35580 91 3.5 1262 2.8 1010 84

CTPI +1730

1397 09/11/2012 FEMALE

BLK-J-RIDGE EMPHASIS 1397 USA 71503129 100%RHA-NA 2-04 82 ++VG+

CHRIS W. BEARD 6233 BEARD RD

SANTA FE, TN 38482-3401 931/682-2220

-6F PTA +563M +2P 52%R 8/2016

109 16s 2.8 3.1

1-11 26,515 3.2 2.7

2-11 29,486 3.2 2.7

PTA +74NM -.10%F -.05%P
PTA +.5PL 2.96SCS -.2DPR 7.7%DCE
PTA +.96T +.84UDC +1.26FLC 45%R 8/2016

HD GTPI +1529G

HD GTPI +1751G

PTPI

+1631

AGE X DAYS MILK DCRM % FAT % PRT DCRC HARTLINE TITANIC-ET
* 1-11 3 305 26520 91 3.2 843 2.7 723 84 USA 123066734 100%RHA-NA TV TL TY

* 2-11 3 298 29490 97 3.1 905 2.9 845 87

GM 8/08 05/03/1998

+4F PTA +310M +10P 99%R 8/2016 PTA -102NM -.03%F +.00%P 7%US PTA -3.6PL 3.08SCS -3.2DPR 12.4%DCE PTA +.60T +.42UDC +1.64FLC 99%R 8/2016 Fresh 7-31-16

+1694

IMP GTPI +1414G KERNDTWAY DURHAM EMILY-ET

USA 128947045 100%RHA-NA TV 10-06 92 EEEEE 2E GMD DOM

11/04/1999

-29P 87%R 8/2016 PTA -457M -60F

PTA -245NM -.16%F -.06%P

PTA +.0PL 2.90SCS +1.6DPR 6.7%DCE PTA +.99T +.75UDC +1.19FLC 87%R 8/2016

AGE X DAYS MILK DCRM % FAT % PRT DCRC

** 2-03 2 365 29190 100 3.7 1070 3.1 917 100

*** 3-08 2 365 32460 100 3.8 1233 3.1 1010 100

50K GTPI *** 5-07 2 365 34350 98 3.9 1329 3.0 1037 98 +1735G *** 7-08 2 365 33740 99 3.9 1303 3.0 1002 99 LIFE 2678 202110 3.6 7355 3.0 6090

HENKESEEN EMPHASIS-ET USA 61855137 100%RHA-NA TR TV TL TY TD

7-11 90 EEEV 11/22/2004

-32F -15P 99%R 8/2016 PTA +1.8MPTA +36NM -.12%F -.06%P 77%US

PTA +1.9PL 2.80SCS +1.1DPR 7.2%DCE PTA +1.17T +1.99UDC +2.19FLC 99%R 8/2016

BLK-J-RIDGE ALEXANDER 877 USA 69404709 100%RHA-NA 09/25/2010

PTA +71M# +23F# +4P# 37%R 8/ PTA -.4PL# 3.15SCS# -1.5DPR# 8.8%DCE# +4P# 37%R 8/2016 PTA +.79T# +.62UDC# +.21FLC# 33%R 8/2016 GOLDEN-OAKS ST ALEXANDER-ET

USA 61133837 100%RHA-NA TR TV TL TY TD 06/19/2003 PTPI 8-02 94 EEEE

> +2P 99%R 8/2016 PTA +163M +51F PTA +132NM +.16%F -.01%P 51%US PTA -.5PL 3.08SCS -3.1DPR 9.2%DCE PTA +1.04T +.49UDC +.87FLC 99%R 8/2016


BLK-J-RIDGE ACME 389 USA 64860290 100%RHA-NA 06/13/2008

+5P 50%R 8/2016 PTA -22M -6F

-.02%F +.02%P PTA -11NM

PTA -.3PL 3.22SCS +.2DPR 8.4%DCE

PTA +.53T# +.74UDC# -.46FLC# 34%R 8/2016



PTPI

1402 09/16/2012 FEMALE

BLK-J-RIDGE SHOT 1402 USA 72002653 100%RHA-NA +1620 BLACKJACK RIDGE DAIRY

7500 G LAWRENCE RD SANTA FE, TN 38482-3393 931/682-2221

PTA -39M# +16F# -5P# 40%R 8/2016 PTA -.8PL# 3.10SCS# -.1DPR# 8.5%DCE#

PTA +.34T# +.23UDC# -.18FLC# 32%R 8/2016

AGE X DAYS MILK DCRM % FAT % PRT DCRC * 2-09 3 305 24200 97 4.0 970 3.1 760 88 PICSTON SHOTTLE-ET HD GTPI +1925G

+1704G

_____GBR 598172 100%RHA-NA TV TL TY

GM 12/11 07/23/1999

Fresh 7-12-16

88 16 40 2.8

2-9 24,196 4.0 3.1

Bred 9-22-16 74011743

PTA +478M +26F +10P 99%R 8/
PTA +209NM +.03%F -.02%P 12%US
PTA +1.7PL 2.77SCS -.2DPR 8.1%DCE +10P 99%R 8/2016

PTA +1.24T +.91UDC +.76FLC 99%R 8/2016 IMP GTPI

1-9 22,061 4.4 2.8 LINCOLN-HILL ITO NIBBLES USA 60542016 100% RHA-NA

3-02 88 VEVEV GMD DOM 09/01/2001

PTA +161M +28F -6P 89%R 8/ PTA +109NM +.08%F -.04%P PTA +.8PL 3.20SCS +1.1DPR 6.3%DCE -6P 89%R 8/2016 PTA +.25T +.10UDC -.15FLC 87%R 8/2016

AGE X DAYS MILK DCRM % FAT % PRT DCRC * 2-01 2 281 31840 93 3.7 1184 2.8 905 93 * 3-00 2 305 34190 95 3.6 1225 2.9 1006 95 50K GTPI * 5-02 2 103 13340 3.4 454 2.7 358 +1926G LIFE 986 102260 3.8 3885 2.9 3006

50K GTPI LINCOLN-HILL SHOT LASER-ET

USA 62072898 100%RHA-NA TR TV TL TY TD 8-08 92 EEEE 11/20/2005

+7P 99%R 8/2016

 PTA
 +403M
 +43F
 +7P
 99%R
 8/PTA

 PTA
 +204NM
 +.10%F
 -.02%P
 68%US

 PTA
 -.5PL
 3.22SCS
 +.6DPR
 6.1%DCE
 PTA +1.56T +1.18UDC +.44FLC 99%R 8/2016

VT-POND-VIEW LEE SANCHO-ET +1553 VT-POND-VIEW LUL CONTROL OF THE USA 130110332 100%RHA-NA

03/17/2000

PTPI 6-04 95 EEEE BLK-J-RIDGE SANCHO 678 +1314 USA 62046289 100%RHA-NA 01/01/2005

PTA -480M -12F -17P 60%R 8/2016 PTA -169NM +.02%F -.01%P PTA -1.0PL 2.97SCS -.8DPR 10.8%DCE

PTA -.88T# -.72UDC# -.79FLC# 30%R 8/2016

PTA -698M +16F -17P 97%R 8/2016 PTA +26NM +.16%F +.02%P100%US PTA +2.0PL 2.90SCS -.6DPR PTA -.11T -.14UDC -.14FLC 87%R 8/2016

PTPT BLK-J-RIDGE MARSHALL 326 +1242 USA 60568874 100%RHA-NA 09/09/2002

AGE X DAYS MILK DCRM % FAT % PRT DCRC * 2-00 3 305 21260 98 4.4 929 2.7 574 91 PTA +32M -22F -5P 54%R 8/2016 * 3-01 3 305 21160 98 4.7 988 3.0 645 91 PTA -203NM -.09%F -.02%P * 4-03 3 268 17480 4.5 782 3.0 522 PTA -1.9PL 3.02SCS -1.0DPR 11.4%DCE

LIFE 1612 113010 4.4 4950 2.9 3262 AGE X DAYS MILK DCRM % FAT % PRT DCRC

* 2-03 3 122 9130 3.8 347 2.6 233



PTPI

+1628

1410 09/22/2012 FEMALE

BLK-J-RIDGE HB31 1410 USA 72002661 100%RHA-NA

BLACKJACK RIDGE DAIRY 7500 G LAWRENCE RD SANTA FE, TN 38482-3393 931/682-2221

PTA +145M# +14F# -1P# 30%R 8/2016 PTA +.9PL# 3.14SCS# -.3DPR# 7.6%DCE#

PTA -.01T# -.19UDC# +.04FLC# 18%R 8/2016

50K GTPT

+1917G

CTPI

+1417

50K GTPT

+1801G

PTPI

+1479

* 1-10 3 305 21980 85 3.7 822 2.9 645 79 EMERALD-ACR-SA T-BAXTER

AGE X DAYS MILK DCRM % FAT % PRT DCRC

-----USA 132973942 100%RHA-NA B/R TV TL TY TD 04/07/2002

Fresh 8-30-16 106 16 3.3 3.0 1-10 21,979 3.7 2.9 2-10 20,198 3.7 3.1

 PTA
 +1207M
 +48F
 +14P
 99%R
 8/2016

 PTA
 +292NM
 +.01%F
 -.08%P
 19%US
 -97
 -97
 -7.7%DCE
 -2.5DPR
 7.7%DCE
 -7.7%DCE
 -7.7%DCE
 -99%R
 8/2016
 -99%R
 8/2016
 -7.7%DCE
 -7.7%DC +14P 99%R 8/2016 +48F

BLK-J-RIDGE WINCHESTER 262

USA 60568810 100%RHA-NA 11/20/2001 3-05 84 +VVV+

-8P 66%R 8/2016 PTA +86M +17F PTA -21NM +.05%F -.04%P PTA +.1PL 3.04SCS +.2DPR 8.7%DCE PTA -1.35T -1.84UDC -1.32FLC 52%R 8/2016

* 4-01 3 281 28060 96 5.1 1433 2.7 762 89 PRT DCRC * 4-11 3 305 30650 97 4.4 1338 2.8 848 91 * 6-00 3 305 30930 97 4.3 1317 2.6 817 90 * 7-00 3 305 33080 97 4.5 1482 2.7 881 88 PTPT +1620

BLK-J-RIDGE BAXTER NO 31 USA 140631427 100%RHA-NA 11/28/2008

LIFE 1991 183970 4.5 8258 2.7 4991 _____

PTA +449M +35F -2P 80%R PTA +119NM +.07%F -.06%P100%US -2P 80%R 8/2016 PTA +1.3PL 3.10SCS -1.5DPR PTA -.22T# -.68UDC# -.15FLC# 38%R 8/2016

BOMAZ KALAHARI 544-ET USA 61167016 100%RHA-NA TM TV TL TY TD PTPI 7-05 93 EEEE 02/23/2004

BLK-J-RIDGE KALAHARI 896 +1639USA 69404728 100%RHA-NA 10/14/2010

-2P 99%R 8/2016 +16F PTA +250M PTA +131NM +.03%F -.03%P 83%US PTA +1.7PL 3.39SCS +1.8DPR 6.7%DCE PTA +.77T +1.29UDC -.06FLC 98%R 8/2016

PTA -159M# -8F# +0P# 40%R 8/2016 PTA +.5PL# 3.17SCS# +1.0DPR# 7.0%DCE# PTA +.20T# +.30UDC# +.22FLC# 34%R 8/2016 BLK-J-RIDGE MANGO 186

AGE X DAYS MILK DCRM % FAT % PRT DCRC * 2-10 3 305 26590 88 4.0 1066 3.2 844 80 * 3-10 3 305 25290 88 3.8 967 3.2 812 82 * 5-02 3 114 12920 3.8 487 2.7 349

09/01/2007 +2P 59%R 8/2016 -568M -31F PTA

USA 63853171 100%RHA-NA

PTA -508M -31F +2F 59%K 6/2016 PTA -82NM -.04%F +.07%P -PTA -.8PL 2.94SCS +.2DPR 7.3%DCE PTA -.38T# -.69UDC# +.50FLC# 36%R 8/2016

AGE X DAYS MILK DCRM % FAT % PRT DCRC 2-00 3 305 20420 98 3.8 778 3.3 684 90 * 3-01 3 295 23500 97 4.9 1141 3.2 757 89

HD GTPI

+1961G

+1702G

HD GTPI +1710G

PTPI

+1348

99% Registered Holstein Ancestry (RHA-I)

PTPI +1870

1412 09/24/2012 FEMALE

+28P 99%R 8/2016

12/30/2001

BLK-J-RIDGE FREDDIE 1412 USA 72002663 99%RHA-I

BLACKJACK RIDGE DAIRY 7500 G LAWRENCE RD SANTA FE, TN 38482-3393

931/682-2221

PTA +539M# +10F# +13P# 35%R 8/2016 PTA +2.7PL# 2.92SCS# +1.8DPR# 7.2%DCE# PTA -.09T# -.08UDC# +.69FLC# 33%R 8/2016

AGE X DAYS MILK DCRM % FAT % PRT DCRC

* 1-10 3 305 25070 87 3.9 971 2.9 729 81 O-BEE MANFRED JUSTICE-ET

* 2-10 3 305 28880 97 3.8 1102 3.1 908 87 USA 122358313 100%RHA-NA TR TV TL TD

----- 7-07 94 EEEE GM 12/11 03/08/1998

Fresh 7-24-16 106 1b 3.0 3.3 1-10 25,066 3.9 2.9

BADGER-BLUFF FLO FANNY-TW USA 51854015 988RHA-NA 7-04 07 UDBURN 2-10 28,881 3.8 3.1

Bred 9-22-16 2001+05592

+1531

*** 1-10 2 298 27800 100 3.8 1067 3.1 866 100

*** 2-10 2 329 35860 100 3.7 1332 3.1 1101 100

50K GTPI *** 3-10 2 305 39320 100 3.4 1352 3.0 1163 100

+2207G *** 5-11 2 329 34770 100 3.8 1313 2.9 996 100

PTA +429M +2F +10P 86%R 8/2016 PTA +82NM -.05%F -.01%P PTA +1.4PL 3.13SCS +1.5DPR 10.1%DCE

PTA -.30T -.34UDC +.49FLC 81%R 8/2016

AGE X DAYS MILK DCRM % FAT % PRT DCRC

LIFE 1703 176860 3.7 6603 3.0 5318

PTA +248M +40F +28P 99%R PTA +371NM +.12%F +.08%P 60%US

PTA +2.8PL 2.85SCS +2.7DPR 6.6%DCE

PTA -1.13T -1.30UDC +.17FLC 99%R 8/2016

10/31/2004 GM 12/14 PTA +819M +30F +26P 99%R 8/2016 PTA +460NM +.00%F +.00%P 74%US PTA +4.5PL 2.96SCS +3.6DPR 5.6%DCE

USA 60996956 99%RHA-NA TV TL TY TD

PTA +.40T +.57UDC +1.56FLC 99%R 8/2016

BLK-J-RIDGE MOSCOW 632 USA 68578227 99%RHA-I 09/14/2009

BADGER-BLUFF FANNY FREDDIE

-10F# +0P# 39%R 8/2016 PTA +258M# PTA +.8PL# 2.87SCS# -.1DPR# 8.7%DCE# PTA -.57T# -.72UDC# -.19FLC# 34%R 8/2016

ROBTHOM MOSCOW-ET USA 132582764 100%RHA-NA TR TV TL TY TD PTPI 10-02 94 EEEE GM 8/08 06/30/2001

> +893M -9F +9P 99%R +81NM -.15%F -.07%P 68%US PTA +893M +9P 99%R 8/2016 PTA PTA +2.0PL 2.73SCS +.2DPR 8.4%DCE

> PTA +.01T +.10UDC -.05FLC 99%R 8/2016 BLK-J-RIDGE SCULLY 171

USA 63853156 99%RHA-I 06/19/2007

-9P 57%R 8/2016 PTA -377M -11F PTA -121NM +.01%F +.01%P PTA -.5PL 3.00SCS -.4DPR 9.0%DCE PTA -1.15T#-1.53UDC# -.33FLC# 35%R 8/2016

AGE X DAYS MILK DCRM % FAT % PRT DCRC * 2-02 3 305 18980 97 4.4 833 3.2 601 90 * 3-02 3 305 23710 98 4.6 1099 3.3 779 89

87% Registered Holstein Ancestry (RHA-NA) PTPI 09/24/2012 FEMALE +1745 BLK-J-RIDGE SHOUT 1413 BLACKJACK RIDGE DAIRY USA 72002664 87%RHA-NA 7500 G LAWRENCE RD SANTA FE, TN 38482-3393 +10F +4P 52%R 8/2016 931/682-2221 PTA +76M PTA +145NM +.03%F +.01%P PTA +2.5PL 2.88SCS +.2DPR 7.5%DCE PTA +.17T# -.20UDC# -.28FLC# 33%R 8/2016 HD GTPI AGE X DAYS MILK DCRM % FAT % PRT DCRC PICSTON SHOTTLE-ET +1925G * 2-00 3 305 21610 92 3.6 785 2.9 628 85 GBR 598172 100%RHA-NA TV TL TY ----- GM 12/11 07/23/1999 Fresh 9-16-16 PTA +478M +26F +10P 99%R 8/2016 PTA +209NM +.03%F -.02%P 12%US PTA +1.7PL 2.77SCS -.2DPR 8.1%DCE PTA +1.24T +.91UDC +.76FLC 99%R 8/2016 69 16 3.4 3.3 2-0 21,605 3.6 2.9 2-11 22,653 3,8 3.1 IMP GTPI LADYS-MANOR RUBY D-ET USA_60462691 100%RHA-NA +1721G 5-05 90 EEVVE GMD DOM 09/21/2001 PTA -236M +34F +7P 93%R 8/ PTA +129NM +.16%F +.05%P PTA +.3PL 3.14SCS -1.8DPR 7.3%DCE +7P 93%R 8/2016 PTA +.32T +.08UDC +.03FLC 92%R 8/2016 AGE X DAYS MILK DCRM % FAT % PRT DCRC *** 2-00 2 365 31780 100 4.8 1536 3.4 1088 95 *** 4-10 2 365 39790 96 5.3 2127 3.4 1341 95 50K GTPI 1ST NC FAT +1996G *** 7-09 2 365 39740 95 5.0 1969 3.3 1318 95 LADYS-MANOR RUBY D SHOUT-ET LIFE 1279 124840 5.1 6335 3.4 4286 USA 137002991 100%RHA-NA TV TL TY GM 4/11 10/19/2005 PTA +604M +29F +23P 99%R 8/2016 PTA +307NM +.02%F +.02%P 29%US 50K GTPI MR REGANCREST DEX-ET +1675G PTA +3.4PL 2.78SCS -.2DPR 7.2%DCE MR REGANCREST DEA-11 USA 60540246 100%RHA-NA TR TV TL TD - 12/01/2001 PTA +.67T +.17UDC +.01FLC 99%R 8/2016 12/01/2001 PTPI 5-07 93 EEEE BLK-J-RIDGE DEX 1488 +1553 +22F -3P 99%R 8/2016 PTA -403M +22F -3P 99%R PTA +90NM +.14%F +.03%P 92%US USA 64860089 75%RHA-NA 12/29/2009 PTA +1.6PL 2.97SCS +1.6DPR 8.3%DCE PTA -.23T -.46UDC -.97FLC 99%R 8/2016 PTA -207M# +7F# -5P# 38%R 8/2016 PTA -.3PL# 3.05SCS# +.5DPR# 7.4%DCE# PTPT BLK-J-RIDGE BAXTER 1473 +1440 PTA -.33T# -.57UDC# -.56FLC# 33%R 8/2016 USA 62729493 50%RHA-NA AGE X DAYS MILK DCRM % FAT % PRT DCRC 4-11 3 305 37820 96 3.3 1264 3.1 1159 89 12/07/2007

PTA -10M -8F -6P -PTA -151NM -.03%F -.02%P

PTA -2.2PL 3.13SCS -.6DPR 6.4%DCE PTA -.42T# -.68UDC# -.15FLC# 34%R 8/2016

-6P 54%R 8/2016

AGE X DAYS MILK DCRM % FAT % PRT DCRC * 2-00 3 305 13210 97 4.0 523 3.4 445 90

LIFE 1449 128390 3.9 5059 3.1 3984

+1778G

CTPI

100% Registered Holstein Ancestry (RHA-NA)

+1647

1419 09/30/2012 FEMALE

BLK-J-RIDGE BEACON 1419 USA 72002670 100%RHA-NA

+1897

BLACKJACK RIDGE DAIRY 7500 G LAWRENCE RD SANTA FE, TN 38482-3393 931/682-2221

PTA +637M# +18F# +15P# 35%R 8/2016 PTA +1.7PL# 2.92SCS# +.9DPR# 8.0%DCE# PTA +.50T# +.31UDC# +.86FLC# 34%R 8/2016

Fresh 8-6-16 78 lbs 3.0 2.6 1-8 24,126 3.3 2.9 3-1 28,470 3.3 2.9

HD GTPI +1925G PICSTON SHOTTLE-ET GBR 598172 100%RHA-NA TV TL TY GM 12/11 07/23/1999

PTA +478M +26F +10P 99%R 8/
PTA +209NM +.03%F -.02%P 12%US
PTA +1.7PL 2.77SCS -.2DPR 8.1%DCE +10P 99%R 8/2016 PTA +1.24T +.91UDC +.76FLC 99%R 8/2016 +1807G END-ROAD MARSHALL BUG USA 131926022 100%RHA-NA 4-00 88 VVVVV GMD DOM 07/09/2001

PTA +529M +2F +13P 90%R 8/2016 PTA +100NM -.06%F -.01%P

PTA -.1PL 2.90SCS -.7DPR 7.8%DCE PTA +.95T +.77UDC +.95FLC 91%R 8/2016

AGE X DAYS MILK DCRM % FAT % PRT DCRC

*** 2-00 2 305 25210 100 3.9 972 3.2 806 100 357 29000 100 3.8 1114 3.2 931 100 50K GTPI *** 3-02 2 305 29780 100 3.7 1099 3.3 969 100 +2136G 365 34610 100 3.7 1267 3.3 1137 100

END-ROAD BEACON-ET USA 136800233 100%RHA-NA TV TL TY

GM 4/11 09/10/2005

PTA +1249M +39F +33P 99%R 8/2016 PTA +391NM -.03%F -.02%P 34%US PTA +2.5PL 2.93SCS +1.2DPR 7.2%DCE PTA +1.01T +.40UDC +1.01FLC 99%R 8/2016

BLK-J-RIDGE ARMSTEAD 693-TW

USA 68578288 100%RHA-NA 11/01/2009

PTA +25M# -4F# -4P# 41%R 8/2016 PTA +.8PL# 2.90SCS# +.6DPR# 8.8%DCE# PTA -.01T# +.21UDC# +.70FLC# 37%R 8/2016

AGE X DAYS MILK DCRM % FAT % PRT DCRC 4-10 3 305 32430 91 3.4 1108 2.8 923 85 LIFE 1221 114310 3.4 3849 2.8 3154

50K GTPI DIAMOND-OAK ARMSTEAD-ET USA 132967734 100%RHA-NA TR TV TL TY

PTPI 04/19/2002 PTA +116M +12F -6P 99%R PTA +114NM +.03%F -.04%P 34%US -6P 99%R 8/2016 PTA +1.2PL 2.91SCS +1.5DPR 8.2%DCE

PTA +.43T +.28UDC +.88FLC 99%R 8/2016 BLK-J-RIDGE DURHAM 743 +1518

USA 62046354 100%RHA-NA 09/04/2005 2-04 77 GGFG+

-20F -2P 63%R 8/2016 PTA -66M -43NM -.07%F +.00%P +.3PL 2.88SCS -.4DPR 9.3%DCE -PTA

PTA PTA -.44T +.14UDC +.51FLC 49%R 8/2016

AGE X DAYS MILK DCRM % FAT % PRT DCRC * 2-00 3 305 24850 97 3.9 974 3.0 744 90 * 3-02 3 305 24520 97 4.2 1027 2.9 709 88 * 4-01 3 301 27110 97 4.9 1319 3.2 873 90 * 5-00 3 305 21530 97 4.4 944 3.6 772 89 * 7-07 3 305 27130 94 3.7 996 2.8 772 87 LIFE 2459 195800 4.0 7865 3.0 5943

PTPI

10/24/2012 FEMALE

BLK-J-RIDGE BERLAGE 1433 USA 72002684 97%RHA-I

BLACKJACK RIDGE DAIRY 7500 G LAWRENCE RD SANTA FE, TN 38482-3393 931/682-2221

PTA -147M# +20F# +4P# 33%R 8/2016 PTA +2.0PL# 3.02SCS# -.1DPR# 8.2%DCE#

MACE TYPE EVALUATION

PTA -.18T# -.11UDC# -.14FLC# 27%R 8/2016

HD GTPI

+1797G

PTPT +1345

PTPI

+1344M

AGE X DAYS MILK DCRM % FAT % PRT DCRC LAUDAN-ET * 1-10 3 283 20990 91 4.3 910 3.2 672 84 DEU 578448776 98%RHA-I TV TL

* 2-09 3 278 19960 97 4.6 912 3.5 692 85 GM 8/08

10/11/1998 ______

Fresh 7-3-16

89 16 2.5 2.7

1-10 20,986 2.5 2.7 2-9 19,960 2.5 2.7

PTA +414M +7F +18P 99%R 8, PTA +259NM -.03%F +.02%P 1%US PTA +3.9PL 2.81SCS +.2DPR 9.4%DCE +18P 99%R 8/2016 PTA -.61T -.41UDC -.13FLC 99%R 8/2016

PTPI +1331M WILMERS BETSIE 245

NLD 322089826 96%RHA-I 05/14/2001

MACE YIELD EVALUATION PTA +333M# -6F# +13P# 33%R 8/2016 PTA -2.4PL# 3.04SCS# -2.7DPR#10.5%DCE# PTA -1.39T -1.14UDC -.95FLC 37%R 8/2016

Bred 9-25-16 200HO 10592

50K GTPI +2071G

WILMERS ALTABERLAGE NLD 443047659 97%RHA-I TV TL TY TD 03/06/2006

PTA +746M +60F +34P 99%R 8/2016 PTA +521NM +.12%F +.04%P 54%US PTA +4.8PL 3.07SCS -.3DPR 6.7%DCE

PTA +4.8PL 3.07SCS PTA -.24T -.02UDC +.24FLC 92%R 8/2016

BLK-J-RIDGE HB1 RUBENS 609 USA 68578204 96%RHA-NA 07/20/2009

PTA -1039M# -21F# -26P# 34%R 8/2016 PTA -.9PL# 2.97SCS# +.1DPR# 9.6%DCE# MACE TYPE EVALUATION PTA -.12T# -.20UDC# -.51FLC# 15%R 8/2016

USA 137993594 100%RHA-NA PTPT +1339M

PTA -1509M -25F -33P 81%R 8/2016 PTA -233NM +.12%F +.05%P100%US PTA -1.5PL 2.96SCS +.9DPR

09/07/2005

VT-POND-VIEW BLKJRDG HB1-ET

PTA +.21T# +.28UDC# -.49FLC# 45%R 8/2016

BLK-J-RIDGE HB 25 872 USA 62729572 93%RHA-NA

04/03/2006

-19P 55%R 8/2016 PTA -568M -16F PTA -162NM +.02%F -.01%P PTA -.2PL 2.97SCS -.7DPR 9.3%DCE

MACE TYPE EVALUATION PTA -.45T# -.67UDC# -.52FLC# 16%R 8/2016

FAT % AGE X DAYS MILK DCRM % * 1-10 3 305 19150 97 3.9 756 2.9 556 90 * 3-03 3 305 19390 96 4.4 847 2.8 549

PTPI

1435 10/26/2012 FEMALE

HD GTPT

+1517

+1604G

PTPI

+1698

06/17/2004

BLK-J-RIDGE ROSS 1435 USA 72002686 100%RHA-NA +1686C

BLACKJACK RIDGE DAIRY

7500 G LAWRENCE RD SANTA FE, TN 38482-3393 931/682-2221

PTA -194M# -6F# -1P# 35%R 8/2016

PTA +1.6PL# 2.95SCS# +.8DPR# 7.7%DCE#

CONVERTED YIELD EVALUATION

PTA +.34T# +.10UDC# +.68FLC# 33%R 8/2016

AGE X DAYS MILK DCRM % FAT % PRT DCRC

* 1-09 3 302 21460 88 3.3 702 3.1 661 81 O-BEE MANFRED JUSTICE-ET * 2-09 3 305 25550 97 3.4 857 3.2 809 87 USA 122358313 100%RHA-NA TR TV TL TD

7-07 94 EEEE GM 12/11 03/08/1998

Fresh 7-26-16 PTA +248M +28P 99%R 8/2016 +40F PTA +371NM +.12%F +.08%P 60%US

PTA +2.8PL 2.85SCS +2.7DPR 6.6%DCE PTA -1.13T -1.30UDC +.17FLC 99%R 8/2016 81 16 3.7 3.2

BOSSIDE BOSS ROSIE

USA 61091527 100%RHA-NA 1-9 21,462 3.4 3.2 4-05 86 EVV+V 12/28/2002

PTA -758M +2F -8P 71%R 8/2016 PTA -52NM +.12%F +.06%P 2-9 25,549 3.4 3.2

PTA -.6PL 3.12SCS -.6DPR 8.5%DCE PTA +.44T +.26UDC -.47FLC 73%R 8/2016

> AGE X DAYS MILK DCRM % FAT % PRT DCRC ** 2-01 3 305 26290 88 4.2 1105 3.3 869 88 365 31830 88 4.3 1375 3.4 1072 88

> > PTA +121M -10F -3P 99%R 8/2016 PTA -96NM -.06%F -.03%P 21%US

PTA +1.35T +.25UDC +1.50FLC 98%R 8/2016

09/23/2007

PTA -.3PL 2.79SCS -1.6DPR 11.1%DCE

HD GTPI *** 4-02 2 143 9670 4.1 392 2.8 272 +1726G -----

BOSSIDE ALTAROSS-ET

USA 62085114 100%RHA-NA TV TL TY

GM 12/11 01/30/2005

PTA -592M -5F -3P 99%R 8/2016 PTA +121NM +.06%F +.06%P 18%US

PTA +3.1PL 2.99SCS +1.4DPR 5.4%DCE

PTA +.04T +.09UDC +.78FLC 99%R 8/2016

PTPI CAN 05Y VG 85 +1650C CONVERTED YIELD EVALUATION BLK-J-RIDGE PICOLO 950

USA 69828066 100%RHA-NA RC 11/27/2010

CONVERTED YIELD EVALUATION PTA +205M# -6F# +2P# 39%R 8/2016 PTA +.1PL# 2.91SCS# +.1DPR#10.0%DCE#

PTA +.64T# +.11UDC# +.58FLC# 34%R 8/2016

AGE X DAYS MILK DCRM % FAT % PRT DCRC * 3-09 3 285 31440 90 3.0 931 2.7 863 83

* 4-08 3 305 16280 96 3.2 513 3.0 493 92 PTA +289M -2F +7P LIFE 1172 102260 3.2 3234 2.8 2870 PTA +87NM -.05%F -.01%P

LA PRESENTATION PICOLO-RED-ET CAN 102327659 100%RHA-NA TY

BLK-J-RIDGE DIE-HARD 226

USA 64860127 100%RHA-NA

--PTA +.5PL 3.02SCS +1.8DPR 8.8%DCE PTA -.08T# -.03UDC# -.35FLC# 36%R 8/2016

AGE X DAYS MILK DCRM % FAT % PRT DCRC

* 2-01 3 305 24760 97 4.6 1137 3.2 788 89 * 3-02 3 285 27040 96 4.1 1096 2.9 778 89

+7P 58%R 8/2016



```
99% Registered Holstein Ancestry (RHA-I)
                                                                                                      1456
                                                CTPT
                                                                                       11/15/2012 FEMALE
  BLK-J-RIDGE TRIXTER 1456
                                                +1826
                                                      BLACKJACK RIDGE DAIRY
  USA 72002707 99%RHA-I
                                                      7500 G LAWRENCE RD
   2-02 78 ++G+F
                                                      SANTA FE, TN 38482-3393
  PTA +457M +19F +13P 50%R 8/2016
PTA +208NM +.01%F +.00%P
                                                      931/682-2221
  PTA +2.5PL 3.00SCS -.2DPR 8.3%DCE
  PTA +.53T +.30UDC +.00FLC 48%R 8/2016
                                                                                                 50K GTPI
        AGE X DAYS MILK DCRM % FAT % PRT DCRC LARS-ACRES SHOT TRIGGER-ET
                                                                                                  +2060G
   * 1-09 3 305 24510 91 3.7 897 2.9 710 84 USA 62253367 100%RHA-NA TV TL TY TD
                              ----- 5-10 87 VVVV GM 12/12 03/30/2007
  Fresh 9-3-16
                                                      PTA +289M +8F +14P 99%R
PTA +366NM -.01%F +.02%P 56%US
                                                                               +14P 99%R 8/2016
                                                      PTA +5.2PL 2.68SCS +1.4DPR 7.3%DCE
  130 16 2.9 2.8
                                                     PTA +.98T +.97UDC +1.48FLC 99%R 8/2016
                                                                                                50K GTPI
1-9 24,508 3.7 2.9
2-9 30,251 4.0 3.2
                                                     TRUE-BLUE JETSTREAM 1781-ET
                                                                                                  +1779G
                                                     USA 63644800 100%RHA-NA TV
                                                      3-06 85 VVG+V GMD
                                                                                      02/12/2007
                                                      PTA -198M +25F +2P 89%R 8/
PTA +127NM +.12%F +.03%P
PTA +.8PL 3.23SCS -.7DPR 7.9%DCE
                                                                             +2P 89%R 8/2016
                                                      PTA +1.09T +1.43UDC -.08FLC 89%R 8/2016
                                                            AGE X DAYS MILK DCRM % FAT % PRT DCRC
                                            ** 2-02 3 305 30620 90 5.1 1550 3.0 919 90X
365 36780 90 4.9 1813 3.0 1116 90
50K GTPI ** 4-00 3 305 30230 90 4.8 1437 3.2 974 90
                                                                 365 35160 90 4.8 1679 3.3 1154 90
  TRUE-BLUE TRIXTER-ET
                                                             LIFE 1411 128100 5.0 6410 3.3 4192
  USA 66857899 99%RHA-I TV TL TY TD
                                                      _____
                08/15/2010
  PTA +314M +5F +4P 93%R 8,
PTA +242NM -.03%F -.01%P100%US
PTA +4.3PL 2.82SCS +.1DPR 8.0%DCE
                 +5F
                          +4P 93%R 8/2016
                                                                                                  HD GTPI
                                                       ENSENADA TABOO PLANET-ET
                                                                                                      +2081G
                                                 USA 60597003 100%RHA-NA TR TV TL TY TD
  PTA +1.34T +1.33UDC +.79FLC 86%R 8/2016
                                                      4-11 90 EEVV GM 12/13 03/03/2003
                                                PTPI
  BLK-J-RIDGE PLANET 656
                                                +1653
                                                                              +46P 99%R 8/2016
                                                      PTA +1622M
                                                                     +40F
  USA 68578251 100%RHA-NA
                                                      PTA +1622M +40F +46F 99%R 6/

PTA +471NM -.07%F -.01%P 62%US

PTA +5.1PL 3.04SCS -1.2DPR 6.8%DCE
     2-05 80 ++VF+
                              09/27/2009
  PTA +601M# +11F# +18P# 40%R 8/2016
PTA +.7PL# 3.10SCS# -.9DPR# 8.9%DCE#
                                                      PTA +.58T +.34UDC -1.34FLC 99%R 8/2016
                                                                                                      CTPI
                                                                                                    +1167
       -.22T -.06UDC -1.48FLC 49%R 8/2016
                                                      BLK-J-RIDGE HB43 46
                                                      USA 63331909 100%RHA-NA
   * 3-01 3 305 24820 85 4.4 1092 3.1 775 79

* 5-03 3 258 26700 3.8 1010 3.1 823

LIFE 1314 109050 4.3 4646 3.1 3336
                                                                      10/11/2006
                                                      PTA -420M ~18F
                                                                               -10P 60%R 8/2016
   LIFE 1314 109050 4.3 4646 3.1 3336 PTA -299NM -.01%F +.01%P -.01%DCE
                                                      PTA -1.56T -1.33UDC -1.28FLC 17%R 8/2016
                                                            AGE X DAYS MILK DCRM % FAT % PRT DCRC
                                                        * 1-11 3 305 21700 97 4.4 961 3.0 643 90
                                                        * 2-11 3 305 21950 97 4.1 890 3.2 704 90
* 4-00 3 305 29710 97 4.8 1428 2.9 849 90
                                                        * 6-05 3 236 22090 3.5 763 2.6 565
                                                            LIFE 1589 126990
                                                                                  4.2 5316 2.9 3706
```

99% Registered Holstein Ancestry (RHA-NA) PTPI 12/12/2012 FEMALE +1589 BLK-J-RIDGE BATMAN 1482 BLACKJACK RIDGE DAIRY USA 72002733 99%RHA-NA 7500 G LAWRENCE RD SANTA FE, TN 38482-3393 931/682-2221 +30F -2P 45%R 8/2016 PTA -138M PTA -138M +30F -2F 456K 6/
PTA +1NM +.13%F +.01%P
PTA -2.1PL 3.17SCS -1.8DPR 8.8%DCE PTA +.43T# +.12UDC# +.14FLC# 29%R 8/2016 HD GTPT AGE X DAYS MILK DCRM % FAT % PRT DCRC GOLDEN-OAKS ST ALEXANDER-ET +1751G * 2-01 3 305 21030 97 4.3 895 3.0 641 90 USA 61133837 100%RHA-NA TR TV TL TY TD ----- 8-02 94 EEEE 06/19/2003 Forsh 6-22-16 +2P 99%R 8/2016 PTA +163M +51F PTA +132NM +.16%F -.01%P 51%US PTA -.5PL 3.08SCS -3.1DPR 9.2%DCE PTA +1.04T +.49UDC +.87FLC 99%R 8/2016 100 lb 3.3 2.9 IMP GTPI +1618G REGANCREST MAC BIKASA-ET 2-1 21,030 4.3 3.0 USA 63606799 100%RHA-NA 2-10 87 VVVVV GMD 10/13/2007 -11F -4P 88%R 8/2016
 PTA
 -443M
 -11F
 -4P
 88%R
 8/R

 PTA
 -170NM
 +.02%F
 +.04%P

 PTA
 -4.0PL
 3.18SCS
 -.7DFR
 7.5%DCE
 m.E. 23,759 PTA +2.02T +1.75UDC +1.37FLC 88%R 8/2016 Bred 9-20-16 2001105592 AGE X DAYS MILK DCRM % FAT % PRT DCRC ** 2-02 2 305 25530 92 3.9 1004 3.0 777 92 365 29240 92 3.9 1144 3.1 912 92 PREMIER-G BATMAN-ET +1800G USA 63373272 100%RHA-NA TV TL TY 11/08/2009 3-06 87 VEE+ PTA -338M +50F +10P 91%R 8/2016 PTA +63NM +.24%F +.08%P100%US PTA -3.6PL 3.14SCS -2.5DPR 9.0%DCE HD GTPI FUSTEAD EMORY BLITZ-ET +1477G FUSTEAD EMUKI BELLE --USA 17013604 100%RHA-NA TV TL PTA +1.68T +1.30UDC +1.01FLC 88%R 8/2016 PTPI 12-06 95 EEEE GM 2/05 +1331 BLK-J-RIDGE BLITZ 166 PTA +1466M -2F -3P 99%R PTA -100NM -.20%F -.17%P 49%US -3P 99%R 8/2016 USA 63853151 99%RHA-NA 05/24/2007 PTA -.5PL 3.11SCS -3.8DPR 8.7%DCE PTA +.33T +.15UDC +.08FLC 99%R 8/2016 -10P 57%R 8/2016 PTA +416M +6F PTA -137NM -.03%F -.08%P PTA -1.9PL 3.16SCS -2.0DPR 9.0%DCE +1097 BLK-J-RIDGE NO6 1282 PTA -.82T#-1.07UDC# -.73FLC# 28%R 8/2016 USA 60282938 99%RHA-NA 04/23/2001 AGE X DAYS MILK DCRM % FAT % PRT DCRC

* 1-10 3 305 23070 96 4.3 988 2.8 652 85 PTA -766M -5F -24P 54%R 8/

* 3-02 3 305 29700 97 4.9 1467 2.7 811 89 PTA -310NM +.09%F +.00%P

* 5-06 3 291 31450 88 3.6 1122 2.5 790 81 PTA -3.8PL 3.20SCS +.6DPR 10.7%DCE -24P 54%R 8/2016

LIFE 1830 159640 4.1 6585 2.7 4325 PTA -1.97T#-2.28UDC#-1.54FLC# 13%R 8/2016

PRT DCRC AGE X DAYS MILK DCRM % FAT % 2-00 3 305 17890 98 4.5 809 2.9 523 89 3-04 3 305 24480 97 4.8 1172 2.8 690 90 5-01 3 305 23040 96 5.0 1157 3.0 702 89 * 6-01 3 305 19430 97 4.7 916 3.0 578 90 LIFE 1702 108680 4.8 5170 3.0 3254

100% Registered Holstein Ancestry (RHA-NA)

PTPI

+1839

BLK-J-RIDGE BEACON 1490 USA 72002741 100%RHA-NA

BLACKJACK RIDGE DAIRY 7500 G LAWRENCE RD SANTA FE, TN 38482-3393 931/682-2221

PTA +971M +30F +19P 52%R 8/2016 PTA +173NM -.02%F -.04%P PTA -1.0PL 3.01SCS +.0DPR 8.2%DCE

PTA +.55T# +.05UDC# +.44FLC# 34%R 8/2016

HD GTPI +1925G

50K GTPI

+1807G

HD GTPT

+1482G

CTPI

+1326

12/17/2012 FEMALE

AGE X DAYS MILK DCRM % FAT % PRT DCRC PICSTON SHOTTLE-ET
* 1-08 3 302 25390 90 3.9 984 2.8 717 83 GBR 598172 100%RHA-NA TV TL TY

* 2-08 3 305 28250 98 3.6 1007 3.0 858 87 GM 12/11 07/23/1999

Fresh 9-8-16 121 16 3.9 2.8

1-8 25,387 3.6 3.0 END-ROAD MARSHALL BUG USA 131926022 100%RHA-NA 2-8 28,248 3.6 3.0

PTA +209NM +.03%F -.02%P 12%US PTA +1.7PL 2.77SCS -.2DPR 8.1%DCE PTA +1.24T +.91UDC +.76FLC 99%R 8/2016

07/09/2001 4-00 88 VVVVV GMD DOM

+13P 90%R 8/2016 PTA +529M +2F PTA +100NM -.06%F -.01%P PTA -.1PL 2.90SCS -.7DPR 7.8%DCE PTA +.95T +.77UDC +.95FLC 91%R 8/2016

PTA +478M +26F +10P 99%R 8/2016

*** 2-00 2 305 25210 100 3.9 972 3.2 806 100 357 29000 100 3.8 1114 3.2 931 100 50K GTPI *** 3-02 2 305 29780 100 3.7 1099 3.3 969 100 +2136G 365 34610 100 3.7 1267 3.3 1137 100

END-ROAD BEACON-ET USA 136800233 100%RHA-NA TV TL TY GM 4/11 09/10/2005

PTA +1249M +39F +33P 99%R 8/2016 PTA +391NM -.03%F -.02%P 34%US PTA +2.5PL 2.93SCS +1.2DPR 7.2%DCE

PTA +1.01T +.40UDC +1.01FLC 99%R 8/2016 BLK-J-RIDGE MORTY 152

USA 63853137 100%RHA-NA 04/17/2007

PTA +462M

PTA +462M +2F +0P PTA -131NM -.06%F -.05%P PTA -3.2PL 3.12SCS -1.8DPR 9.5%DCE PTA +.08T# -.30UDC# -.14FLC# 37%R 8/2016

+2F

STOUDER MURTY-E1 USA 17349617 100%RHA-NA TV TL TY PTPI GM 2/06 05/25/1997

STOUDER MORTY-ET

PTA +874M +0F +12P 99%R 8/2016 PTA -145NM -.12%F -.05%P 38%US PTA -4.4PL 3.20SCS -3.3DPR 9.7%DCE PTA +.62T +.28UDC +.43FLC 99%R 8/2016 BLK-J-RIDGE WHITEY 249

USA 60568797 100%RHA-NA 11/22/2001 3-05 83 +++++

AGE X DAYS MILK DCRM % FAT % PRT DCRC

* 1-11 3 304 25630 96 4.3 1097 2.8 707 85 PTA -82M -6F -14P

* 2-10 3 305 25100 97 4.5 1132 2.7 672 89 PTA -187NM -.01%F -.04%P -6F -14P 58%R 8/2016 PTA -2.2PL 3.02SCS -1.0DPR 9.8%DCE LIFE 1415 118310 4.0 4696 2.8 3327 -----PTA -.46T -.88UDC -.70FLC 47%R 8/2016

+1444

+OP 62%R 8/2016

AGE X DAYS MILK DCRM % FAT % PRT DCRC * 2-01 3 305 22470 97 4.5 1001 2.7 597 90 * 3-01 3 305 29410 97 4.5 1317 2.6 772 89 * 4-05 3 298 25540 96 4.0 1022 2.7 689 88 * 5-04 3 106 6910 5.1 355 2.4 164

+1813

1516 01/26/2013 FEMALE

BLK-J-RIDGE JULIUS 1516 USA 72002767 100%RHA-NA

BLACKJACK RIDGE DAIRY 7500 G LAWRENCE RD SANTA FE, TN 38482-3393 931/682-2221

PTA +740M +10F +22P 46%R 8/2016

PTA +172NM -.06%F +.00%P PTA +.9PL 2.96SCS -.9DPR 6.8%DCE

PTA +.56T# +.27UDC# -.05FLC# 29%R 8/2016

HD GTPI +2147G

+1809G

CTPT

+1186M

AGE X DAYS MILK DCRM % FAT % PRT DCRC LONG-LANGS OMAN OMAN-ET * 2-00 3 305 26480 97 3.4 890 2.9 760 90 USA 135746776 100%RHA-NA TV TL TY TD

----- 4-11 85 VVV+ GM 12/13 04/30/2004

Fresh 6-26-16 112 16 3.6 3.5 2-0 26,477 3.4 2.9 ME 26,250 Bred 9-30-16 740 11314

+45P 99%R 8/2016 PTA +554M +46F PTA +389NM +.09%F +.11%P 24%US
PTA -.1PL 2.97SCS +1.6DPR 5.2%DCE
PTA +.46T +.51UDC -.10FLC 99%R 8/2016 3K GTPI

RONLAND JACKIE JOURNEY USA 138544711 100%RHA-NA 5-09 88 VE+EV

03/30/2007

+5P 85%R 8/2016 PTA +150M +13F PTA +157NM +.03%F +.00%P

PTA +1.5PL 2.81SCS +.1DPR 6.4%DCE PTA +.75T +.30UDC +.87FLC 83%R 8/2016

*** 2-04 2 365 31290 95 3.9 1225 2.9 917 95

*** 4-00 2 365 35960 95 3.9 1409 2.9 1053 95 50K GTPI *** 5-03 2 313 26950 95 4.5 1210 3.4 928 95 +1933G *** 6-03 2 319 30700 95 4.2 1301 3.1 961 95

RONLAND MM JULIUS-ET USA 69261770 100%RHA-NA TV TL TY

12/21/2010 +22P 94%R 8/2016 PTA +386M 47F

PTA +193NM -.03%F +.04%P100%US PTA +.7PL 2.97SCS +.7DPR 5.3%DCE PTA +1.01T +.76UDC +.71FLC 79%R 8/2016

+1632M BLK-J-RIDGE PLANET 737-TW USA 68578332 100%RHA-NA 12/02/2009 MACE YIELD EVALUATION

PTA +648M# +4F# +14P# 40%R 8/2016 PTA +.9PL# 3.04SCS# -1.5DPR# 8.4%DCE# PTA +.10T# -.22UDC# -.81FLC# 38%R 8/2016

AGE X DAYS MILK DCRM % FAT % PRT DCRC * 3-01 3 305 27260 92 3.7 1004 2.8 768 85

HD GTPT ENSENADA TABOO PLANET-ET +2081G ENSENADA TABUU FLANDI LI USA 60597003 100%RHA-NA TR TV TL TY TD 03/03/2003 PTPI 4-11 90 EEVV GM 12/13

LIFE 2202 196710 4.2 8223 3.1 6151

+46P 99%R 8/2016 +40F PTA +1622M PTA +471NM -.07%F -.01%P 62%US PTA +5.1PL 3.04SCS -1.2DPR 6.8%DCE PTA +.58T +.34UDC -1.34FLC 99%R 8/2016

BLK-J-RIDGE MODEST 3 USA 63331866 100%RHA-NA 2-06 81 +++++ 09/08/2006 MACE YIELD EVALUATION

PTA -326M -32F -18P 62%R 8/2016 PTA -339NM -.07%F -.03%P

PTA -3.4PL 3.04SCS -1.7DPR 10.0%DCE PTA -.39T -.78UDC -.27FLC 53%R 8/2016

AGE X DAYS MILK DCRM % FAT % PRT DCRC * 2-01 3 305 25040 98 4.0 1010 2.8 689 90 3-02 3 305 23110 97 4.3 997 2.7 634 90 * 4-02 3 300 27050 96 4.3 1150 3.0 800 89 7-10 3 305 31450 86 3.6 1126 2.6 830 80 LIFE 2175 192900 3.8 7294 2.8 5388

100% Registered Holstein Ancestry (RHA-NA)

+1412

03/10/2013 FEMALE

BLK-J-RIDGE BLADE 1541 USA 72002792 100%RHA-NA

BLACKJACK RIDGE DAIRY 7500 G LAWRENCE RD SANTA FE, TN 38482-3393 931/682-2221

-2P 49%R 8/2016 PTA +260M +4F

PTA -110NM -.02%F -.04%P PTA -3.0PL 3.21SCS -1.8DPR 8.6%DCE

PTA -.26T# -.55UDC# -.02FLC# 38%R 8/2016

HD GTPI +1477G

CTPI

+1175

AGE X DAYS MILK DCRM % FAT % PRT DCRC FUSTEAD EMORY BLITZ-ET
* 1-10 3 305 22580 97 3.8 856 2.8 643 90 USA 17013604 100%RHA-NA TV TL

----- 12-06 95 EEEE GM 2/05

Fresh 8-5-16 112 16 3.8 2.8 1-10 22,582 3.8 2.8 RGNCRST-RH DURHAM BLISS-ET USA 207186752 100%RHA-NA TV TL ME 25178

 PTA
 +1466M
 -2F
 -3P
 99%R
 8/2016

 PTA
 -100NM
 -.20%F
 -.17%P
 49%US

 PTA
 -.5PL
 3.11SCS
 -3.8DPR
 8.7%DCE

 PTA
 +.33T
 +.15UDC
 +.08FLC
 99%R
 8/2016

-20P 93%R 8/2016

PTA -331NM -.06%F -.02%P PTA -3.5PL 3.10SCS -2.4DPR 8.1%DCE PTA +1.30T +.91UDC +.83FLC 93%R 8/2016

AGE X DAYS MILK DCRM % * 2-02 2 305 26320 100 3.7 972 3.0 802 100 _____

HD GTPI +1517G

PALMCREST BLITZ BLADE-ET USA 60869180 100%RHA-NA TR TV TL TY TD

9-04 94 EEEE GM 8/07 04/06/2002

+0P 99%R 8/2016 -8F PTA +939M

PTA -142NM -.15%F -.10%P 54%US

3-04 71 GFPFF

PTA -3.0PL 3.19SCS -1.8DPR 7.5%DCE PTA +.88T +.56UDC +.06FLC 99%R 8/2016

BLK-J-RIDGE BEST 608 +1282 USA 62046219 100%RHA-NA

PTA -353M +8F -4P 62%R 8/2016 PTA -178NM +.08%F +.03%P

PTA -2.7PL 3.34SCS -1.3DPR 10.2%DCE PTA -1.39T -1.65UDC -.09FLC 52%R 8/2016

AGE X DAYS MILK DCRM % FAT % PRT DCRC

* 1-11 3 305 25740 97 5.0 1283 3.0 763 90 PTA -434M -5F -16P 64%R 8,

* 3-01 3 283 14510 96 5.1 737 3.3 480 88 PTA -236NM +.04%F -.01%P

* 5-00 3 305 23220 97 4.9 1130 3.2 751 90 PTA -2.1PL 3.00SCS +.1DPR 10.9%DCE

09/15/2004

* 6-01 3 305 25720 97 4.9 1259 3.1 788 89 PTA -2.03T -2.36UDC -1.35FLC 45%R 8/2016 * 8-05 3 199 17130 3.4 578 2.6 443 LIFE 1967 153200 4.6 7001 3.1 4686 AGE X DAYS MILK DCRM % FAT % PRO

50K GTPI +1319G 2-09 89 VEVVE GMD 03/02/2000

PTA -489M -35F

FAT % PRT DCRC

HD GTPI HIDDEN-VIEW BEST +1471G

HIDDEN-VIEW BEST
USA 123645630 100%RHA-NA TV TL CTPI 7-06 94 EEEE 04/16/1998

> +18F +7P 99%R 8/2016 PTA -300M PTA -95NM +.11%F +.06%P 52%US PTA -2.8PL 3.47SCS -3.3DPR 10.2%DCE PTA +.10T -.01UDC +1.20FLC 99%R 8/2016

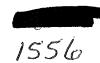
BLK-J-RIDGE BROCK 128

USA 60289732 100%RHA-NA 4-06 88 EEVVV 10/10/2000

-5F -16P 64%R 8/2016

----- * 1-10 3 305 24930 97 4.1 1011 2.8 686 89 * 2-10 3 305 28130 98 3.9 1100 2.8 784 91

* 3-11 3 305 33850 97 4.5 1535 2.8 931 90 * 5-03 3 305 35130 97 4.9 1713 2.7 962 89 * 6-08 3 233 19930 4.2 844 2.7 541 LIFE 1817 167990 4.3 7288 2.8 4712



+1843

1556 04/23/2013 FEMALE

BLK-J-RIDGE PLANET 1556 USA 72002807 99%RHA-NA

BLACKJACK RIDGE DAIRY 7500 G LAWRENCE RD SANTA FE, TN 38482-3393 931/682-2221

PTA +1048M +27F +32P 46%R 8/2016

PTA +230NM -.04%F +.00%P PTA +.5PL 3.02SCS -1.2DPR 7.5%DCE

PTA +.32T# +.05UDC# -.66FLC# 29%R 8/2016

HD GTPI +1506G

+1784G

PTPT +1218

PTPI

+1526

AGE X DAYS MILK DCRM % FAT % PRT DCRC ROSE-BAUM TABOO-ET

* 2-00 3 305 27480 98 3.8 1042 3.0 829 90 USA 17121203 100%RHA-NA TV TL 7-01 87 EVV+ GM 8/05

07/16/1996

Fresh 8-10-16

1b 3.7 3.3

2-0 27,481 3.8 3.0

M.E 23,075

+3P 99%R 8/2016
 PTA
 +6M
 +5F
 +3P
 99%R
 8/2016

 PTA
 +21NM
 +.02%F
 +.01%P
 62%US

 PTA
 +.4PL
 2.89SCS
 -1.5DPR
 7.9%DCE

 PTA
 -.92T
 -.94UDC
 -1.82FLC
 99%R
 8/2016

IMP GTPI

PLUSHANSKI AMEL PATTY-ET USA 130161039 100%RHA-NA TV 9-05 93 EEEEE 3E GMD DOM

11/20/1998

PTA +1480M +13F +31P 94%R 8/2016

PTA +270NM -.15%F -.05%P PTA +4.3PL 2.86SCS -1.0DPR 7.9%DCE PTA -.35T -.99UDC -.75FLC 94%R 8/2016

AGE X DAYS MILK DCRM % FAT % PRT DCRC ** 2-03 2 365 38133 100 3.5 1340 2.9 1095 100

** 4-09 2 365 44880 99 3.3 1468 2.9 1095 100

** 4-09 2 365 44880 99 3.3 1468 2.9 1295 99

HD GTPI *** 6-10 2 365 46120 100 3.2 1494 2.7 1239 100

ENSENADA TABOO PLANET-ET

USA 60597003 100%RHA-NA TR TV TL TY TD

4-11 90 FEVV 6M 12/12

4-11 90 EEVV GM 12/13 03/03/2003

PTA +1622M +40F +46P 99%R 8/2016

PTA +471NM -.07%F -.01%P 62%US PTA +5.1PL 3.04SCS -1.2DPR 6.8%DCE

PTA +5.1PL 3.04SCS -1.2DPR 6.8%DCE BLK-J-RIDGE AFFIRMED NO PTA +.58T +.34UDC -1.34FLC 99%R 8/2016 USA 139944680 100%RHA-NA

BLK-J-RIDGE HB 12 1021 USA 70228874 99%RHA-NA

03/13/2011

+8P 41%R 8/2016 PTA +221M +2F PTA +221M +2F +8P 41%R 8/ PTA -71NM -.02%F +.00%P PTA -3.0PL 3.08SCS -.8DPR 8.1%DCE

PTA +.05T# -.24UDC# +.03FLC# 18%R 8/2016

09/25/2007 PTPT

BLK-J-RIDGE AFFIRMED NO12

-32F# -19P# 40%R 8/2016 PTA -454M# PTA -2.3PL# 3.02SCS# -1.6DPR#

PTA -.06T# -.41UDC# -.08FLC# 34%R 8/2016

BLK-J-RIDGE JAYZ 516 USA 65984659 99%RHA-NA 01/10/2009

-4P 51%R 8/2016

AGE X DAYS MILK DCRM % FAT % PRT DCRC PTA -102M +7F -4P 51%R 8/
* 2-01 3 305 23790 94 3.8 899 2.9 698 87 PTA -89NM +.04%F +.00%P
* 4-01 3 305 33590 97 3.6 1195 3.2 1082 90 PTA -2.9PL 3.10SCS -.4DPR 7.9%DCE _____PTA +.15T# -.06UDC# +.14FLC# 36%R 8/2016

+1534

AGE X DAYS MILK DCRM % FAT % PRT DCRC * 2-02 3 108 8060 4.8 383 2.8 225



98% Registered Holstein Ancestry (RHA-I) PTPI 04/28/2013 FEMALE BLK-J-RIDGE JAZZIE 1557 +1690 BLACKJACK RIDGE DAIRY USA 72002808 98%RHA-I 7500 G LAWRENCE RD SANTA FE, TN 38482-3393 PTA -332M -4F -12P 45%R 8/2016 PTA +110NM +.03%F -.01%P 931/682-2221 PTA +2.5PL 2.82SCS +2.0DPR 6.7%DCE PTA -.24T# -.06UDC# +.37FLC# 30%R 8/2016 SOK GTPT AGE X DAYS MILK DCRM % FAT % PRT DCRC LAESCHWAY JET BOWSER-ET +2020G * 2-02 3 305 20960 97 4.0 833 3.0 636 88 USA 64872951 98%RHA-I TV TL TY TD ----- 6-02 85 VVVG 04/22/2008 Fresh 8-6-16 PTA +152M -23F +16P 99%R 8/2016 PTA +267NM -.11%F +.04%P 76%US 76%US< -23F +16P 99%R 8/2016 9416 3.8 3.3 9K GTPI ROSYLANE-LLC RAMOS 3417 +1796G USA 63235174 98%RHA-I 2-2 20,960 4.0 3.0 05/04/2007 +16P 84%R 8/2016 PTA +585M +16F +16P PTA +291NM -.02%F -.01%P PTA +4.7PL 2.77SCS +.9DPR 7.0%DCE PTA -1.07T -1.38UDC -.16FLC 77%R 8/2016 m.E. 23,207 AGE X DAYS MILK DCRM % FAT % PRT DCRC * 2-10 3 305 32220 102 3.8 1232 3.0 965 87 * 3-09 3 305 35430 102 4.0 1416 3.0 1056 88 OK GTPI * 4-10 3 305 33900 102 3.7 1246 3.1 1047 87 +1950G * 6-05 3 305 35970 102 3.6 1281 3.1 1118 88 P7 50K GTPI ROSYLANE-LLC JAZZIE LIFE 1861 194300 3.8 7381 3.1 6031 USA 69092919 98%RHA-I TV TL TY TD 02/25/2011 PTA +87M +8F +8P 92%R PTA +334NM +.01%F +.02%P100%US +8P 92%R 8/2016 50K GTPT DIAMOND-OAK ARMSTEAD-ET +1778G PTA +5.1PL 2.79SCS +2.0DPR 5.1%DCE USA 132967734 100%RHA-NA TR TV TL TY PTA -.08T +.42UDC +.63FLC 87%R 8/2016 04/19/2002 PTPT BLK-J-RIDGE ARMSTEAD 483-TW +1468 PTA +116M +12F -6P 99%R PTA +114NM +.03%F -.04%P 34%US +12F -6P 99%R 8/2016 USA 65984626 98%RHA-NA 11/26/2008 PTA +1.2PL 2.91SCS +1.5DPR 8.2%DCE PTA +.43T +.28UDC +.88FLC 99%R 8/2016 -22P 56%R 8/2016 РТА -488M -12F -.03%P -87NM +.02%F BLK-J-RIDGE DANTE 1409 +1264 +.0PL 2.90SCS +1.2DPR 8.7%DCE PTA PTA -.39T# -.53UDC# +.10FLC# 33%R 8/2016 USA 62035009 96%RHA-NA 01/29/2005 AGE X DAYS MILK DCRM % FAT % PRT DCRC * 2-00 3 305 17700 96 4.4 780 2.9 519 89 PTA -578M -22F -22P * 4-05 3 284 22020 94 4.0 877 2.7 595 87 PTA -204NM +.00%F -.02%P -22P 60%R 8/2016 _____PTA -1.2PL 2.92SCS +.4DPR 9.4%DCE PTA -1.21T#-1.33UDC# -.69FLC# 33%R 8/2016 FAT % PRT DCRC AGE X DAYS MILK DCRM %

* 2-02 3 305 22880 97 4.0 914 2.9 670 90 * 3-09 3 305 22710 97 4.7 1078 3.0 684 88

P6 PTPI

1560 05/05/2013 FEMALE

BLK-J-RIDGE PLANET 1560 USA 72002811 100%RHA-NA

BLACKJACK RIDGE DAIRY 7500 G LAWRENCE RD

931/682-2221

SANTA FE, TN 38482-3393

PTA +1181M +26F +25P 47%R 8/2016 PTA +253NM -.06%F -.04%P

PTA +2.3PL 2.98SCS -1.5DPR 7.0%DCE

PTA -.10T# -.07UDC#-1.11FLC# 32%R 8/2016

HD GTPI

+1506G

AGE X DAYS MILK DCRM % FAT % PRT DCRC ROSE-BAUM TABOO-ET
* 1-10 3 305 27500 98 3.3 906 2.7 733 91 USA 17121203 100%RHA-NA TV TL

7-01 87 EVV+ GM 8/05

07/16/1996

Fresh 9-7-16 12416 29 29 1-10 27,499 3.3 2.7

+3P 99%R 8/2016 +6M +5F PTA PTA +21NM +.02%F +.01%P 62%US PTA +.4PL 2.89SCS -1.5DPR 7.9%DCE PTA -.92T -.94UDC -1.82FLC 99%R 8/2016

PLUSHANSKI AMEL PATTY-ET USA 130161039 100%RHA-NA TV 9-05 93 EEEEE 3E GMD DOM +1784G

11/20/1998

IMP GTPI

50K GTPI +1615G

PTPI

+1323

+31P 94%R 8/2016 +13F PTA +1480M PTA +270NM -.15%F -.05%P

PTA +4.3PL 2.86SCS -1.0DPR 7.9%DCE PTA -.35T -.99UDC -.75FLC 94%R 8/2016

AGE X DAYS MILK DCRM % FAT % PRT DCRC ** 2-03 2 365 38133 100 3.5 1340 2.9 1095 100

** 4-09 2 365 44880 99 3.3 1468 2.9 1295 99

HD GTPI *** 6-10 2 365 46120 100 3.2 1494 2.7 1239 100 +2081G *** 8-11 2 365 49670 100 3.1 1555 2.6 1299 100

ENSENADA TABOO PLANET-ET USA 60597003 100%RHA-NA TR TV TL TY TD 4-11 90 EEVV GM 12/13 03/03/2003

LIFE 2614 256020 3.3 8356 2.9 7325

PTA +1622M +40F +46P 99%R 8/ PTA +471NM -.07%F -.01%P 62%US PTA +5.1PL 3.04SCS -1.2DPR 6.8%DCE +46P 99%R 8/2016

PTA +.58T +.34UDC -1.34FLC 99%R 8/2016

EMERALD-ACR-VR MOSLEY-ET USA 139669860 100%RHA-NA TV TL 02/04/2009

PTPI

+1464 BLK-J-RIDGE MOSLEY 1035 USA 70228888 100%RHA-NA 04/15/2011

PTA -268M +/F 701 201 PTA +61NM +.06%F +.03%P100%US +50PR 6.2% +0P 95%R 8/2016 PTA +.2PL 2.89SCS +.5DPR 6.2%DCE

+5F# -7P# 37%R 8/2016 PTA +.0PL# 2.97SCS# -.9DPR# 7.6%DCE# PTA -.78T# -.48UDC# -.87FLC# 29%R 8/2016 PTA -.33T +.13UDC -1.08FLC 85%R 8/2016

63MWB0254 USA 63MWB0254 100%RHA-NA 10/28/2007

AGE X DAYS MILK DCRM % FAT % PRT DCRC * 2-00 3 305 27050 94 3.8 1015 2.8 759 87 * 3-03 3 305 31350 85 4.0 1261 3.0 930 79 PTA +364M

+2F -13P 53%R 8/2016 -PTA -104NM -.04%F -.09%P PTA -.2PL 3.04SCS -2.2DPR 8.9%DCE

PTA -1.22T#-1.09UDC# -.65FLC# 30%R 8/2016



99% Registered Holstein Ancestry (RHA-I) PTPI 05/07/2013 FEMALE BLK-J-RIDGE GONE-GOLD 1562 BLACKJACK RIDGE DAIRY USA 72002813 99%RHA-I 7500 G LAWRENCE RD SANTA FE, TN 38482-3393 +24F -4P 47%R 8/2016 931/682-2221 PTA -368M PTA -368M +24F -4P 47%R 872016 PTA +119NM +.14%F +.03%P PTA +.7PL 2.89SCS +.3DPR 7.3%DCE PTA +.36T# -.09UDC# -.03FLC# 32%R 8/2016 50K GTPI BRAEDALE GOLDWYN +1880G Fresh 8-27-16 CAN 10705608 100%RHA-NA TV TL TY 01/03/2000 CAN 08Y GP 84 GM 12/11 88 16 2.7 3.1 +1P 99%R 8/2016 PTA -358M +13F PTA +124NM +.10%F +.05%P 9%US
PTA -.2PL 2.74SCS -.7DPR 6.1%DCE
PTA +1.79T +1.51UDC +1.49FLC 99%R 8/2016 2-4 19,141 2.7 3.1 IMP GTPI GOLD-N-OAKS J-F GO-GIRL-ET +1704G USA 60704107 99%RHA-I 01/01/2002 6-04 90 EVEEE GMD DOM m.E 22,245 +10F +1P 94%R 8/2016 PTA -24MPTA +35NM +.04%F +.01%P PTA -1.1PL 2.89SCS +.2DPR 8.4%DCE PTA +.66T +.70UDC +.21FLC 94%R 8/2016 AGE X DAYS MILK DCRM % FAT % PRT DCRC *** 2-04 2 305 30600 95 4.7 1431 3.1 947 95X 365 35990 95 4.8 1735 3.1 1118 95X 50K GTPI *** 5-09 2 305 29770 95 4.6 1367 3.1 921 95 +1829G 365 34270 95 4.5 1547 3.1 1071 95 GOLD-N-OAKS GONE-GOLD-ET USA 62336854 99%RHA-I TR TV TL TY TD 3-06 91 EVEE 05/20/2006 PTA -137M +20F +8P 99%R PTA +157NM +.09%F +.04%P 97%US +8P 99%R 8/2016 50K GTPI +1780G PTA +.5PL 2.85SCS +.3DPR 4.8%DCE RI-VAL-RE BOLIVIA NIKE-ET USA 66281864 100%RHA-NA PTA +.72T +.18UDC +.50FLC 96%R 8/2016 PTPI 12/15/2008 BLK-J-RIDGE NIKE 1041-TW +1627 PTA +180M +71F -1P 95%R 8/
PTA +222NM +.24%F -.02%P100%US
PTA +.3PL 2.85SCS -2.3DPR 11.1%DCE -1P 95%R 8/2016 USA 70228894 100%RHA-NA 05/09/2011 PTA +.70T +.38UDC +.16FLC 91%R 8/2016 -6P 49%R 8/2016 PTA -148M +34F +97NM +.15%F -.01%P +.4PL 2.94SCS -.2DPR 10.2%DCE PTA +97NM PTA +.4PL BLK-J-RIDGE FINLEY 484 +1410 PTA +.00T# -.36UDC# -.56FLC# 30%R 8/2016 USA 61220635 100%RHA-NA

10/05/2003

PTA -.70T#-1.09UDC#-1.28FLC# 29%R 8/2016

-12F

-12P 63%R 8/2016

AGE X DAYS MILK DCRM % FAT % PRT DCRC * 1-11 3 305 19500 94 4.3 835 3.0 594 87 PTA -204M

* 1-11 3 305 19500 94 4.3 835 3.0 594 87 PTA -204M -12F -12P * 3-11 3 294 25940 97 4.2 1092 3.1 811 90 PTA -115NM -.02%F -.02%P

-----PTA -.4PL 2.98SCS +1.6DPR 9.7%DCE

99% Registered Holstein Ancestry (RHA-I) P5 PTPI

+1783

PTPI

05/13/2013 FEMALE

BLK-J-RIDGE SHOT 1563 USA 72002814 99%RHA-I

BLACKJACK RIDGE DAIRY 7500 G LAWRENCE RD SANTA FE, TN 38482-3393

931/682-2221

PTA +214M +28F +6P 47%R 8/2016

PTA +107NM +.07%F +.00%P PTA -1.3PL 3.14SCS -.6DPR 6.8%DCE

PTA +1.02T# +.80UDC# +.47FLC# 33%R 8/2016

HD GTPI +1925G

+1704G

50K GTPI

+1704G

PTPI

+1589

AGE X DAYS MILK DCRM % FAT % PRT DCRC PICSTON SHOTTLE-ET
* 1-09 3 305 25490 97 3.7 951 2.9 727 90 GBR 598172 100%RHA-NA TV TL TY GM 12/11 07/23/1999

Fresh 6-27-16 112 16 2.5 2.5

1-9 25,489 3.7 2.9

m.E. 27,07/

Bred 9-13-16 200H03829

PTA +478M +26F +10P 99%R 8/2016 PTA +209NM +.03%F -.02%P 12%US PTA +1.7PL 2.77SCS -.2DPR 8.1%DCE PTA +1.24T +.91UDC +.76FLC 99%R 8/2016 IMP GTPI

LINCOLN-HILL ITO NIBBLES USA 60542016 100%RHA-NA 3-02 88 VEVEV GMD DOM

09/01/2001

+28F -6P 89%R 8/2016 PTA +161M PTA +109NM +.08%F -.04%P

PTA +.8PL 3.20SCS +1.1DPR 6.3%DCE PTA +.25T +.10UDC -.15FLC 87%R 8/2016

AGE X DAYS MILK DCRM % FAT % PRT DCRC

* 2-01 2 281 31840 93 3.7 1184 2.8 905 93

* 3-00 2 305 34190 95 3.6 1225 2.9 1006 95 * 5-02 2 103 13340 3.4 454 2.7 358 50K GTPI 3.8 3885 2.9 3006 LIFE 986 102260 +1926G

LINCOLN-HILL SHOT LASER-ET USA 62072898 100%RHA-NA TR TV TL TY TD

8-08 92 EEEE 11/20/2005 +7P 99%R 8/2016 +43F

PTA +403M PTA +204NM +.10%F -.02%P 68%US PTA -.5PL 3.22SCS +.6DPR 6.1%DCE PTA +1.56T +1.18UDC +.44FLC 99%R 8/2016

+1651

BLK-J-RIDGE AURORA 1046 USA 70228899 99%RHA-I 05/29/2011

+2P# 39%R 8/2016 PTA -102M# +7F# PTA -1.4PL# 3.01SCS# -1.0DPR# 7.7%DCE# PTA +.48T# +.42UDC# +.49FLC# 32%R 8/2016

AGE X DAYS MILK DCRM % FAT % PRT DCRC * 1-11 3 305 25940 94 4.0 1040 2.8 737 87

LADYS-MANOR AURORA USA 137002937 100%RHA-NA TY 10/17/2005

+17F -1P 97%R 8/2016 PTA -237M PTA +36NM +.10%F +.02%P 23%US PTA -1.6PL 2.84SCS -2.3DPR 6.7%DCE PTA +1.03T +.75UDC +.86FLC 93%R 8/2016

BLK-J-RIDGE JET STREAM 133 USA 63853118 100%RHA-NA 03/10/2007

−3F +4P 59%R 8/2016

PTA -.07T# +.09UDC# +.11FLC# 33%R 8/2016

AGE X DAYS MILK DCRM % FAT % PRT DCRC * 2-01 3 281 18210 95 4.6 830 3.1 566 84 FAT % PRT DCRC * 3-00 3 305 28850 97 4.9 1414 2.9 832 89

100% Registered Holstein Ancestry (RHA-NA) 1572 P6 PTPT 06/04/2013 FEMALE BLK-J-RIDGE FORK 1572 +1819 BLACKJACK RIDGE DAIRY USA 72002823 100%RHA-NA 7500 G LAWRENCE RD SANTA FE, TN 38482-3393 +22P 48%R 8/2016 931/682-2221 PTA +707M +22F PTA +149NM -.02%F +.00%P PTA -.7PL 2.88SCS -2.2DPR 9.8%DCE PTA +1.07T#+1.00UDC#+1.00FLC# 32%R 8/2016 HD GTPI SANDY-VALLEY BOLTON-ET +1911G Fresh 9-21-16 USA 131823833 100%RHA-NA BY TV TL 5-11 90 EE+V GM 4/11 09/11/2001 121 16 3.8 3.0 +46F +33P 99%R 8/2016 PTA +1340M PTA +200NM -.01%F -.03%P 20%US 2-3 27,204 4.0 3.2 PTA -.3PL 3.06SCS -4.0DPR 10.7%DCE PTA +1.42T +1.46UDC +1.05FLC 99%R 8/2016 IMP GTPI +2070G DE-SU 7012-ET USA 62720570 100%RHA-NA 12/19/2005 7-04 92 EEEEE GMD DOM +25P 96%R 8/2016 +19F PTA +1069M PTA +266NM -.07%F -.03%P PTA +1.7PL 2.72SCS -.6DPR 8.5%DCE PTA +1.89T +1.58UDC +1.83FLC 95%R 8/2016 *** 2-02 3 305 32540 99 3.0 988 3.0 985 87 87 365 38340 99 3.1 1197 3.1 1171 87 PRT DCRC 50K GTPI *** 6-06 3 305 41600 98 3.4 1413 2.8 1151 84 365 49380 98 3.4 1695 2.8 1378 84 +2018G DE-SU FORK-ET LIFE 992 112500 3.4 3839 2.9 3318 USA 64700342 100%RHA-NA TR TV TL TY TD 4-09 92 EVEE 01/16/2008 +52F +29P 99%R 8/2016 PTA +970M PTA +970M +52F +29P 99%R 8/3 PTA +287NM +.06%F +.00%P 83%US PTA -.2PL 2.65SCS ~4.7DPR 10.8%DCE 50K GTPI RAUSCHER MARS 999-GRAND-ET +1691G RAUSCHER MARS 999-GKAND-EL USA 60839913 100%RHA-NA TR BY TV TL TD 08/15/ PTA +1.96T +2.28UDC +1.27FLC 98%R 8/2016 PTPI 6-01 94 EEEE GM 8/08 08/15/2002 BLK-J-RIDGE GRAND 448 +1542 +13P 99%R 8/2016 +841M -16F USA 65984591 100%RHA-NA PTA PTA -25NM -.17%F -.05%P 77%US
PTA -.3PL 3.11SCS -.1DPR 7.7%DCE
PTA +.99T +.40UDC +2.01FLC 99%R 8/2016 10/03/2008 рта +156M -13F +5P 56%R 8/2016 ртрт -81NM -.07%F +.00%P -.8PL 3.08SCS +.1DPR 9.3%DCE PTA +1245 BLK-J-RIDGE HB43 50 PTA PTA +.17T# -.28UDC# +.73FLC# 29%R 8/2016 USA 63331913 100%RHA-NA 10/13/2006 AGE X DAYS MILK DCRM % FAT % PRT DCRC * 2-01 3 305 27660 97 4.1 1147 3.1 867 90 PTA -880M -24F -18P 60%R 87 * 4-08 3 305 33390 93 3.8 1258 2.9 977 86 PTA -250NM +.03%F +.03%P LIFE 1473 138830 3.7 5191 3.0 4219 PTA -1.4PL 3.02SCS -.2DPR 11.1%DCE -18P 60%R 8/2016 -----PTA -.66T# -.96UDC# -.56FLC# 17%R 8/2016 FAT % PRT DCRC AGE X DAYS MILK DCRM % * 1-11 3 301 20970 97 4.4 924 3.1 648 90 * 2-11 3 303 20250 88 4.5 915 3.3 668 88 3-10 3 305 21450 97 5.0 1076 3.2 696 88 * 6-01 3 305 26680 86 4.1 1107 3.1 834 80 * 8-05 3 291 25850 97 3.5 917 3.0 775 90 LIFE 2188 170180 4.3 7320 3.1 5322 ×--------

P8 PTPI

+1948

1576 06/14/2013 FEMALE

BLK-J-RIDGE WINDBROOK 1576 USA 72002827 99%RHA-NA 2-09 85 V++V+

BLACKJACK RIDGE DAIRY 7500 G LAWRENCE RD SANTA FE, TN 38482-3393 931/682-2221

+42F +22P 47%R 8/2016 PTA +500M

PTA +249NM +.08%F +.02%P PTA +.5PL 2.99SCS -2.2DPR 6.7%DCE PTA +1.38T# +.82UDC# +.89FLC# 33%R 8/2016

HD GTPI

+1800G

AGE X DAYS MILK DCRM % FAT % PRT DCRC GILLETTE BRILEA F B I-ET
* 1-10 3 305 26180 97 4.3 1120 3.1 813 90 CAN 8209524 100%RHA-NA TV TL TY

-----CAN

EX 94

04/06/2000

Fresh 7-15-16 109 16 2.8 2.5 1-10 26,178 43 3.1 m.E. 28,308

Bred 9-15-16 200H05592

+21F +21P 99%R 8/2016 PTA +1006M PTA +87NM -.06%F -.04%P 16%US
PTA -2.3PL 2.89SCS -1.9DPR 6.2%DCE
PTA +.87T +.28UDC +.76FLC 99%R 8/2016

50K GTPI

GILLETTE BLITZ 2ND WIND-ET +1613G

CAN 7352248 100%RHA-NA

CAN 03Y VG 88

07/03/2002

HD GTPI

+2081G

PTPI

+1256

+4F -2P 93%R 8/2016 PTA +384M

PTA +384M +4F -ZP 93%R 8/2016 PTA -66NM -.04%F -.05%P PTA -1.2PL 3.20SCS -4.0DPR 9.6%DCE PTA +1.84T +1.39UDC +1.41FLC 92%R 8/2016

AGE X DAYS MILK DCRM % FAT % PRT DCRC
CAN 2-02 2 305 33077 3.6 1179 2.8 926
365 39096 3.6 1421 2.8 1107

50K GTPI -----+1985G

+1666

GILLETTE WINDBROOK-ETS CAN 7816429 100%RHA-NA TV TL TY TD

EX 97

01/08/2006

PTA +131M +34F +15P 99%R 8/2016 PTA +217NM +.11%F +.04%P 9%US

PTA +.6PL 3.03SCS -2.8DPR 5.8%DCE

PTA +2.28T +1.30UDC +2.20FLC 99%R 8/2016

BLK-J-RIDGE PLANET 828 USA 69404660 99%RHA-NA

05/18/2010

+8F# +15P# 37%R 8/2016 PTA +507M#

PTA +.0PL# 3.04SCS# -1.7DPR# 8.2%DCE#

PTA +.48T# +.34UDC# -.42FLC# 34%R 8/2016

AGE X DAYS MILK DCRM % FAT % PRT DCRC * 3-00 3 294 29940 93 3.9 1172 2.8 846 86

ENSENADA TABOO PLANET-ET

ENSENADA TABOO PLANEI-EI USA 60597003 100%RHA-NA TR TV TL TY TD 03/03

PTPI 4-11 90 EEVV GM 12/13 03/03/2003

+40F +46P 99%R 8/2016 PTA +1622M PTA +471NM -.07%F -.01%P 62%US PTA +5.1PL 3.04SCS -1.2DPR 6.8%DCE

PTA +.58T +.34UDC -1.34FLC 99%R 8/2016

BLK-J-RIDGE AFFIRMED 366

USA 64860267 98%RHA-NA 04/05/2008

-16P 48%R 8/2016 -608M -24F -PTA

PTA -345NM -.01%F +.01%P

PTA -5.1PL 3.04SCS -2.2DPR 9.6%DCE

PTA +.38T# +.34UDC# +.50FLC# 38%R 8/2016

AGE X DAYS MILK DCRM % FAT % PRT DCRC * 2-01 3 305 24220 97 4.2 1018 3.1 747 89



99% Registered Holstein Ancestry (RHA-I) P5 PTPI

+1754

1580 06/22/2013 FEMALE

BLK-J-RIDGE PATRIOT 1580 USA 72002831 99%RHA-I

BLACKJACK RIDGE DAIRY 7500 G LAWRENCE RD SANTA FE, TN 38482-3393 931/682-2221

PTA +295M +0F +6P 49%R 8/2016 PTA +127NM -.04%F -.01%P PTA +.6PL 2.88SCS +1.3DPR 7.9%DCE PTA +.23T# +.41UDC# +.00FLC# 31%R 8/2016

AGE X DAYS MILK DCRM % FAT % PRT DCRC BADGER-BLUFF FANNY FREDDIE * 2-01 3 301 24190 97 3.5 855 3.0 720 86 USA 60996956 99%RHA-NA TV TL TY TD

50K GTPI +2207G

+1776G

PTPI

+1196

GM 12/14 10/31/2004

+1431

Fresh 7-12-16 16 2.8 2.7 2-1 24,191 2.8 2.7 SPRING-STAR RAMOS JIGSAW-ET USA 65439888 99%RHA-I BY 8-01 85 VE++V m.E 24,231

Bred 9-22-16 200 HO2770

PTA +819M +30F +26P 99%R 8/2016 PTA +460NM +.00%F +.00%P 74%US PTA +4.5PL 2.96SCS +3.6DPR 5.6%DCE PTA +.40T +.57UDC +1.56FLC 99%R 8/2016 50K GTPI

02/12/2008

PTA +494M -4F +9P 87%R 8/2016 PTA +84NM -.08%F -.02%P PTA +1.0PL 2.83SCS +.3DPR 8.1%DCE PTA +1.01T +.84UDC -.16FLC 87%R 8/2016

AGE X DAYS MILK DCRM % FAT % PRT DCRC

*** 2-00 2 365 30650 100 3.5 1069 3.2 969 96

*** 4-01 2 350 30950 94 3.6 1128 3.2 978 94

50K GTPI *** 5-02 2 353 32320 100 3.2 1043 3.0 984 95

+2057G *** 6-03 2 365 33400 100 3.3 1116 3.0 1005 95

LIFE 1745 153700 3.5 5357 3.1 4800

SPRINGHILL-OH PATRIOT-ET USA 69258330 99%RHA-I TR TV TL TY TD 5-06 87 VVVV 03/01/2010

+4F +16P 99%R 8/2016 PTA +687M PTA +288NM -.08%F -.02%P100%US

PTA +3.0PL 2.82SCS +2.9DPR 6.6%DCE PTA +.94T +1.55UDC +.59FLC 96%R 8/2016

BLK-J-RIDGE MORTY 841 USA 62729541 100%RHA-NA 01/11/2006

-144M

PTA

PTA -.9PL 3.00SCS -.2DPR 9.4%DCE PTA -.49T# -.73UDC# -.59FLC# 28%R 8/2016 USA 60289790 100%RHA-NA

-6F

PTA -103NM +.00%F -.01%P

AGE X DAYS MILK DCRM % FAT % PRT DCRC 1-11 3 305 21440 97 4.2 906 2.9 619 90 PTA -1032M -16F -32P 2-10 3 287 19400 96 4.2 823 2.9 567 85 PTA -220NM +.09%F +.00%P * 3-10 3 305 25560 97 5.1 1295 2.9 748 91 PTA -.6PL 2.92SCS +1.2DPR 9.5%DCE * 4-10 3 287 28470 97 5.2 1478 2.9 830 89 PTA -1.60T#-1.74UDC#-1.60FLC# 13%R 8/2016 * 7-05 3 216 21540 3.8 822 2.8 596 LIFE 1912 150580 4.5 6812 3.0 4443 AGE X DAYS MILK DCRM % FAT % PR

-8P 64%R 8/2016

HD GTPT STOUDER MORTY-ET +1482G STOUDER MORTY-E1 USA 17349617 100%RHA-NA TV TL TY

PTPI GM 2/06 05/25/1997 +0F +12P 99%R 8/2016 PTA +874M PTA -145NM -.12%F -.05%P 38%US
PTA -4.4PL 3.20SCS -3.3DPR 9.7%DCE
PTA +.62T +.28UDC +.43FLC 99%R 8/2016

> BLK-J-RIDGE NO6 186 04/25/2001

-32P 58%R 8/2016

* 1-09 3 305 18220 97 4.6 839 2.8 508 88 * 2-09 3 305 22470 97 5.2 1161 2.7 600 90 * 3-08 3 305 15760 97 4.7 744 3.1 491 89 * 4-08 3 305 24180 97 5.1 1245 2.8 668 89 * 5-09 3 305 28120 98 5.2 1470 2.7 768 91 * 7-01 3 305 23690 97 4.5 1066 2.8 674 92 LIFE 2269 152490 4.9 7453 2.8 4314

```
100% Registered Holstein Ancestry (RHA-NA)
                                                                                                           1587
                                                   PTPI
                                                                                           07/10/2013 FEMALE
                                                   +1723
    BLK-J-RIDGE SHOT 1587
                                                         BLACKJACK RIDGE DAIRY
    USA 72002838 100%RHA-NA
                                                         7500 G LAWRENCE RD
                                                         SANTA FE, TN 38482-3393
        +293M +16F +6P 46%R 8/2016
+72NM +.02%F -.01%P
-.7PL 3.14SCS -.4DPR 7.7%DCE
                                                         931/682-2221
    PTA
    PTA
    PTA
    PTA +.88T# +.51UDC# +.24FLC# 30%R 8/2016
                                                                                                      HD GTPI
                                                                                                       +1925G
          AGE X DAYS MILK DCRM % FAT % PRT DCRC PICSTON SHOTTLE-ET
      * 2-00 3 305 24030 97 3.8 902 3.1 739 87 GBR 598172 100%RHA-NA TV TL TY
                                                               GM 12/11 07/23/1999
    Fresh 8-20-16
                                                        PTA +478M +26F +10P 99%R 8/
PTA +209NM +.03%F -.02%P 12%US
PTA +1.7PL 2.77SCS -.2DPR 8.1%DCE
                                                                                  +10P 99%R 8/2016
        16 1.8 2.7
                                                        PTA +1.24T +.91UDC +.76FLC 99%R 8/2016
                                                     LINCOLN-HILL ITO NIBBLES
USA 60542016 100%RHA-NA
                                                                                                       +1704G
2-0 24,026 3.8 3.1
                                                           3-02 88 VEVEV GMD DOM
                                                                                            09/01/2001
                                                         PTA +161M +28F -6P
PTA +109NM +.08%F -.04%P
                                                                                  -6P 89%R 8/2016
      m.E 23,363
                                                         PTA +.8PL 3.20SCS +1.1DPR 6.3%DCE
                                                         PTA +.25T +.10UDC -.15FLC 87%R 8/2016
                                                               AGE X DAYS MILK DCRM % FAT % PRT DCRC
                                                 * 2-01 2 281 31840 93 3.7 1184 2.8 905 93

* 3-00 2 305 34190 95 3.6 1225 2.9 1006 95

OK GTPI * 5-02 2 103 13340 3.4 454 2.7 358

+1926G LIFE 986 102260 3.8 3885 2.9 3006
                                                50K GTPT
    LINCOLN-HILL SHOT LASER-ET
    USA 62072898 100%RHA-NA TR TV TL TY TD
                       11/20/2005
      8-08 92 EEEE
    PTA +403M +43F +7P 99%R 8/2016
PTA +204NM +.10%F -.02%P 68%US
                                                                                                          PTPI
                                                                                                           +1602
    PTA -.5PL 3.22SCS +.6DPR 6.1%DCE
                                                           TY-ERIN TALENT LOCKET-ET
                                                     USA 138514082 100%RHA-NA TR
    PTA +1.56T +1.18UDC +.44FLC 99%R 8/2016
                                                    PTPI 3-03 86 VV+V 05/26/2007
    BLK-J-RIDGE LOCKET 1078
                                                   +1455
                                                         PTA +51M -17F +7P 72%R 8/2016
PTA -42NM -.07%F +.02%P100%US
PTA +.8PL 3.15SCS -1.8DPR
    USA 70228931 100%RHA-NA
                     07/16/2011
                                                         PTA +.98T# +.78UDC# +.73FLC# 44%R 8/2016
    PTA +40M#
                  -13F# +2P# 32%R 8/2016
                                                                                                           PTPI
    PTA -1.0PL# 3.14SCS# -1.8DPR# 9.7%DCE#
                                                         BLK-J-RIDGE APPLICATOR 119
                                                                                                         +1317
    PTA +.19T# -.17UDC# +.04FLC# 20%R 8/2016
                                                         USA 63853104 100%RHA-NA
     AGE X DAYS MILK DCRM % FAT % PRT DCRC * 3-00 3 305 25440 86 3.3 850 3.0 754 80
                                                                            02/14/2007
                                                                                   -3P 55%R 8/2016
                                                                           -8F
                                                         -PTA +29M
                                                         -FTA +29M -8F -3P 55%R 8/

PTA -194NM -.03%F -.01%P

PTA -2.8PL 3.13SCS -1.8DPR 8.8%DCE
                                                         PTA -.60T#-1.11UDC# -.66FLC# 34%R 8/2016
                                                               AGE X DAYS MILK DCRM % FAT % PRT DCRC
                                                           * 1-11 3 305 26680 96 3.9 1053 2.8 742 86
                                                           * 2-11 3 305 29500 97 4.3 1278 2.8 825 90
```

1594 P6 PTPT 07/18/2013 FEMALE +1790 BLK-J-RIDGE BENNER 1594 BLACKJACK RIDGE DAIRY USA 72002845 100%RHA-NA 7500 G LAWRENCE RD SANTA FE, TN 38482-3393 931/682-2221 PTA +930M +28F +14P 47%R 8/2016 PTA +215NM -.02%F -.05%P PTA +1.4PL 2.80SCS -2.0DPR 8.9%DCE PTA +.31T# -.08UDC# +.44FLC# 32%R 8/2016 HD GTPI AGE X DAYS MILK DCRM % FAT % PRT DCRC GOLDEN-OAKS ST ALEXANDER-ET
* 2-00 3 305 25260 97 3.5 872 2.8 713 87 USA 61133837 100%RHA-NA TR TV TL TY TD +1751G 06/19/2003 ----- 8-02 94 EEEE Fresh 7-30-16 +2P 99%R 8/2016 +51F PTA +163M PTA +132NM +.16%F -.01%P 51%US
PTA -.5PL 3.08SCS -3.1DPR 9.2%DCE
PTA +1.04T +.49UDC +.87FLC 99%R 8/2016 124 16 3.7 3.2 50K GTPI 2-0 25,259 3.5 2.8 MAPEL WOOD BAXTER BETHANY-ET +2193G CAN 9696511 100%RHA-NA 12/28/2007 CAN 02Y VG 85 M.E 27,702 +55F +23P 90%R 8/2016 PTA +856M PTA +472NM +.08%F -.01%P PTA +4.4PL 2.75SCS +.4DPR 7.0%DCE PTA +1.08T +.58UDC +1.05FLC 88%R 8/2016 Bred 9-29-14 2001-010592 AGE X DAYS MILK DCRM % FAT % PRT DCRC
CAN 2-03 2 305 34799 4.7 1620 3.3 1135
365 41325 4.6 1920 3.3 1347 50K GTPI -----+2046G BENNER BIG TIME-ET CAN 10918095 100%RHA-NA TR TV TL TY TD 2-09 88 VVVV 01/16/2010 PTA +556M +48F +17P 97%R PTA +386NM +.10%F +.00%P100%US +17P 97%R 8/2016 50K GTPI +1676G PTA +3.1PL 2.68SCS -1.4DPR 8.0%DCE O-BEE JURYMAN-ET USA 131825509 1008RHA-NA TV TL TY PTA +.98T +.55UDC +1.17FLC 91%R 8/2016 09/18/2001 PTPI BLK-J-RIDGE JURYMAN 530 +1554 +28P 99%R 8/2016 USA 65984673 100%RHA-NA PTA +1034M +34F PTA +145NM -.02%F -.01%P 67%US 02/10/2009 PTA +.0PL 2.98SCS -3.2DPR 11.4%DCE PTA -.28T -.67UDC -.54FLC 98%R 8/2016 PTA +957M# +12P# 40%R 8/2016 +14F# CTPI +1432

PTA +.1PL# 3.02SCS# -2.5DPR#10.4%DCE# BLK-J-RIDGE BLITZ 712 PTA -.36T# -.71UDC# -.30FLC# 36%R 8/2016 USA 62046323 100%RHA-NA

2-09 79 ++G+G 04/20/2005 AGE X DAYS MILK DCRM % FAT % PRT DCRC * 2-00 3 283 26060 92 4.1 1064 2.8 735 84 * 4-05 3 301 34680 90 3.2 1123 2.6 907 83 PTA * 6-04 3 305 34290 97 3.4 1176 2.7 917 88 PTA -4P 59%R 8/2016 -6F +880M -78NM -.14%F -.11%P PTA +.1PL 3.05SCS -1.8DPR 9.4%DCE LIFE 1665 173300 3.5 6076 2.8 4794 _____PTA -.44T -.74UDC -.06FLC 46%R 8/2016

> * 1-10 3 305 25690 96 3.7 945 2.6 671 89 * 3-09 3 300 27950 96 3.8 1067 2.5 691 86 PRT DCRC * 4-09 3 305 28470 97 3.6 1011 2.6 742 90 * 5-09 3 305 34920 93 3.9 1373 2.5 883 86 LIFE 1362 126050 3.7 4613 2.6 3223



P5 PTPT

+1747

1596 07/22/2013 FEMALE

BLK-J-RIDGE ROCKSTER 1596 USA 72002847 100%RHA-NA

BLACKJACK RIDGE DAIRY 7500 G LAWRENCE RD

SANTA FE, TN 38482-3393 931/682-2221

+27F -5P 44%R 8/2016 PTA -380M

PTA +121NM +.15%F +.02%P PTA +1.4PL 2.95SCS -1.4DPR 10.1%DCE

PTA +1.11T# +.75UDC#+1.37FLC# 28%R 8/2016

HD GTPI +1751G

+1615G

HD GTPI +1686G

AGE X DAYS MILK DCRM % FAT % PRT DCRC GOLDEN-OAKS ST ALEXANDER-ET
* 2-01 3 305 21860 97 4.5 973 3.2 697 87 USA 61133837 100%RHA-NA TR TV TL TY TD

06/19/2003 ----- 8-02 94 EEEE Fresh 8-20-16

88 16 3.2 2.8

2-1 21,856 4.5 3.2 m.E 22,922

+51F +2P 99%R 8/2016 PTA +163M PTA +132NM +.16%F -.01%P 51%US

PTA -.5PL 3.08SCS -3.1DPR 9.2%DCE PTA +1.04T +.49UDC +.87FLC 99%R 8/2016

TMP GTPI

LONG-HAVEN GOLD ROCHELLE-ET

3K GTPI *** 4-02 2 305 33050 95 4.5 1488 3.3 1089 95

TODDSDALE ROCKSTER-ET USA 70476838 100%RHA-NA

11/16/2010

PTA -895M +27F -10P 86%R 8/
PTA +24NM +.23%F +.06%P100%US
PTA -.6PL 2.89SCS -3.0DPR 9.8%DCE -10P 86%R 8/2016

PTA +1.65T +1.13UDC +1.42FLC 75%R 8/2016

BLK-J-RIDGE AIRRAID 235 +1714

USA 64860136 100%RHA-NA 09/29/2007

-2P 58%R 8/2016 PTA +251M +14F

PTA +.56T# +.37UDC#+1.32FLC# 38%R 8/2016

PTA +251M +14F -2P 58%R 8/ PTA +102NM +.02%F -.04%P PTA +2.5PL 3.00SCS -.2DPR 10.5%DCE

AGE X DAYS MILK DCRM % FAT % PRT DCRC * 1-11 3 305 23750 97 4.1 981 2.8 674 90 PTA

2-11 3 305 21210 97 4.1 981 2.8 674 90 FIA +31M -4F -12F 618K 67 2-11 3 305 21210 97 4.3 921 3.0 645 89 PTA +29NM -.02%F -.05%P 5-09 3 305 32280 90 3.8 1230 2.8 893 82 PTA +2.6PL 3.06SCS +.2DPR 9.3%DCE

LIFE 2226 190800 3.8 7231 2.9 5545

USA 138188490 100%RHA-NA 03/10/2007 4-05 92 EEEEE

 PTA
 -986M
 -8F
 -6P
 85%R
 8/2016

 PTA
 -136NM
 +.11%F
 +.09%P
 +.09%P
 +.22FLC
 8.5%DCE

 PTA
 +1.91T
 +.90UDC
 +1.22FLC
 85%R
 8/2016

AGE X DAYS MILK DCRM % FAT % PRT DCRC
** 2-02 2 305 23910 95 4.1 991 3.3 785 95
365 27560 95 4.1 1133 3.3 910 95

+1699G 359 38370 95 4.6 1780 3.4 1302 95

ALL-AMERICAN SPR YR HFR 2008 1st INTERNATIONAL JR 2Y COW 2009 1st INTERNATIONAL SPR YR HFR 2008

2-04 81 +GG+V

SILDAHL AIRRAID

USA 131688542 100%RHA-NA TV TL TD PTPI 7-09 94 EEEE 06/25/2001

> +5P 99%R 8/2016 +39F PTA +505M PTA +29NM +.07%F -.04%P 52%US PTA -1.3PL 3.07SCS -1.8DPR 12.1%DCE

> PTA +.94T +.88UDC +1.52FLC 99%R 8/2016

CTPI BLK-J-RIDGE OUTSIDE 757 +1608 USA 62046368 100%RHA-NA

09/13/2005

-4F -12P 61%R 8/2016 +31M

* 6-10 3 305 30140 86 3.3 986 2.7 816 80 PTA +.17T -.14UDC +1.12FLC 54%R 8/2016

AGE X DAYS MILK DCRM % FAT % PRT DCRC

* 2-00 3 305 24600 97 4.1 1009 2.9 711 90 * 3-02 3 305 27160 97 4.3 1163 2.7 729 87

99% Registered Holstein Ancestry (RHA-I) P7 PTPI

07/23/2013 FEMALE

BLK-J-RIDGE PLANET 1597 USA 72002848 99%RHA-I

+1866

BLACKJACK RIDGE DAIRY 7500 G LAWRENCE RD SANTA FE, TN 38482-3393

931/682-2221

PTA +1438M +14F +32P 48%R 8/2016 PTA +256NM -.14%F -.04%P

PTA +2.2PL 3.04SCS -1.2DPR 7.1%DCE PTA +.46T# +.36UDC# -.51FLC# 33%R 8/2016

HD GTPI +1506G

AGE X DAYS MILK DCRM % FAT % PRT DCRC ROSE-BAUM TABOO-ET
* 2-00 3 305 26890 97 3.5 941 3.0 800 87 USA 17121203 100%RHA-NA TV TL

----- 7-01 87 EVV+ GM 8/05

07/16/1996

Fresh 9-16-16 106 16 4.2 3.3 2-0 26,893 3,5 3.0

+3P 99%R 8/2016 PTA+6M +5F PTA +21NM +.02%F +.01%P 62%US
PTA +.4PL 2.89SCS -1.5DPR 7.9%DCE
PTA -.92T -.94UDC -1.82FLC 99%R 8/2016 IMP GTPI

PLUSHANSKI AMEL PATTY-ET USA 130161039 100%RHA-NA TV

+1784G

9-05 93 EEEEE 3E GMD DOM

11/20/1998

+13F +31P 94%R 8/2016 PTA +1480M PTA +1480M +13F +31P 94%R 8/2016 PTA +270NM -.15%F -.05%P PTA +4.3PL 2.86SCS -1.0DPR 7.9%DCE PTA -.35T -.99UDC -.75FLC 94%R 8/2016

AGE X DAYS MILK DCRM % FAT % PRT DCRC ** 2-03 2 365 38133 100 3.5 1340 2.9 1095 100 ** 4-09 2 365 44880 99 3.3 1468 2.9 1295 99 HD GTPI *** 6-10 2 365 46120 100 3.2 1494 2.7 1239 100

4-11 90 EEVV GM 12/13 03/03/2003

PTA +1622M +40F +46P 99%R 8/2016 PTA +471NM -.07%F -.01%P 62%US PTA +5.1PL 3.04SCS -1.2DPR 6.8%DCE

PTA +.58T +.34UDC -1.34FLC 99%R 8/2016

MR M-P ALTAOLIN-ET MR M-P ALTAOLIN E.
USA 136665906 99%RHA-I TV TL TY 04/30/2005

+1723G

ртрт

+1437

50K GTPI

BLK-J-RIDGE OLIN 1148 USA 70759396 99%RHA-I

09/30/2011

PTA +.34T# +.38UDC# +.33FLC# 32%R 8/2016

 PTA
 +1092M
 -36F
 +23P
 98%R
 8/PTA

 PTA
 +50NM
 -.27%F
 -.04%P
 40%US

 PTA
 +.9PL
 2.84SCS
 -.2DPR
 7.4%DCE
 +23P 98%R 8/2016

PTA +773M# -22F# +11P# 39%R 8/2016 PTA -1.1PL# 3.00SCS# -1.1DPR# 7.6%DCE#

PTPI

+1579

PTA +.25T +.79UDC +1.09FLC 94%R 8/2016

BLK-J-RIDGE BLADE 459

AGE X DAYS MILK DCRM % FAT % PRT DCRC * 1-09 3 305 27960 90 3.3 920 2.7 747 83

USA 65984602 100%RHA-NA 10/18/2008

1182 2.8 1046 85 PTA +454M -7F -2P -----PTA -147NM -.09%F -.06%P -7F -2P 57%R 8/2016 * 2-11 3 305 37140 91 3.2 1182 2.8 1046 85 PTA +454M

PTA -3.1PL 3.15SCS -2.0DPR 7.7%DCE

PTA +.42T# -.03UDC# -.44FLC# 34%R 8/2016

AGE X DAYS MILK DCRM % FAT % PRT DCRC * 1-11 3 305 24600 97 4.2 1026 2.9 719 89

100% Registered Holstein Ancestry (RHA-NA)

P6 PTPI

+1811 BLACKJACK RIDGE DAIRY

931/682-2221

7500 G LAWRENCE RD SANTA FE, TN 38482-3393

PTA +786M +14F +16P 48%R 8/2016

BLK-J-RIDGE PLANET 1598

USA 72002849 100%RHA-NA

PTA +204NM -.06%F -.03%P PTA +2.6PL 3.04SCS -.6DPR 7.6%DCE PTA +.52T# +.38UDC# -.37FLC# 33%R 8/2016

HD GTPI +1506G

IMP GTPI

11/20/1998

+1784G

50K GTPI +1699G

> PTPI +1436

07/24/2013 FEMALE

AGE X DAYS MILK DCRM % FAT % PRT DCRC ROSE-BAUM TABOO-ET
* 1-11 3 305 23430 98 4.0 944 3.0 710 88 USA 17121203 100%RHA-NA TV TL

07/16/1996 7-01 87 EVV+ GM 8/05

Fresh 7-16-16 100 1b 2.8 2.5

1-11 23,432 4.0 3.0

m.E 27,169

Bred 9-23-16 71+011314

+3P 99%R 8/2016 PTA +6M +5F PTA +21NM +.02%F +.01%P 62%US
PTA +.4PL 2.89SCS -1.5DPR 7.9%DCE
PTA -.92T -.94UDC -1.82FLC 99%R 8/2016

PLUSHANSKI AMEL PATTY-ET USA 130161039 100%RHA-NA TV 9-05 93 EEEEE 3E GMD DOM

> +13F +31P 94%R 8/2016 PTA +1480M

> PTA +270NM -.15%F -.05%P

PTA +4.3PL 2.86SCS -1.0DPR 7.9%DCE PTA -.35T -.99UDC -.75FLC 94%R 8/2016

** 2-03 2 365 38133 100 3.5 1340 2.9 1095 100

** 4-09 2 365 4880 99 3.3 1468 2.9 1295 99 HD GTPI *** 6-10 2 365 46120 100 3.2 1494 2.7 1239 100 +2081G *** 8-11 2 365 49670 100 3.1 1555 2.6 1299 100

ENSENADA TABOO PLANET-ET LIFE 2614 256020 3.3 8356 2.9 7325 USA 60597003 100%RHA-NA TR TV TL TY TD 4-11 90 EEVV GM 12/13 03/03/2003

+46P 99%R 8/2016 +40F PTA +1622M PTA +471NM -.07%F -.01%P 62%US

PTA +5.1PL 3.04SCS -1.2DPR 6.8%DCE

PTA +.58T +.34UDC -1.34FLC 99%R 8/2016 PTPI 4-11 87 VVVV

BLK-J-RIDGE OUTBOUND 853 +1567 USA 69404685 100%RHA-NA 08/26/2010

PTA +98M# -19F# -8P# 39%R 8/9 PTA +.6PL# 2.93SCS# -.2DPR# 8.9%DCE# -8P# 39%R 8/2016

PTA +.46T# +.41UDC# +.60FLC# 34%R 8/2016

AGE X DAYS MILK DCRM % FAT % PRT DCRC * 2-10 3 305 31610 90 4.0 1253 2.9 903 83 * 3-11 3 305 34810 86 3.4 1183 2.8 967 80 PTA * 5-01 3 202 12660 3.1 387 3.0 386 PTA LIFE 1246 109770 3.6 3946 2.9 3190 PTA

-8F -8P 99%R 8/2016 PTA +358M PTA +12NM -.08%F -.07%P 20%US PTA +1.0PL 3.02SCS -.4DPR 8.9%DCE

07/06/2003

PTA +1.35T +1.15UDC +1.58FLC 98%R 8/2016

BLK-J-RIDGE MOSCOW 156 USA 63853141 100%RHA-NA 04/24/2007

SCHILLDALE OUTBOUND-ET SCHILLDALE OUTBOOND-BI
USA 134468987 100%RHA-NA TV TL TY

> PTA -163M -30F -8P PTA -117NM -.09%F -.01%P -30F -8P 58%R 8/2016

PTA +.2PL 2.84SCS +.0DPR 8.8%DCE _____PTA -.44T# -.33UDC# -.39FLC# 37%R 8/2016

> AGE X DAYS MILK DCRM % FAT % PRT DCRC * 2-04 3 305 19770 97 3.9 772 3.1 611 90 * 3-04 3 305 21860 97 4.2 911 3.2 701 88



07/27/2013 FEMALE

BLK-J-RIDGE TOPPS 1601 USA 72803606 100%RHA-NA

BLACKJACK RIDGE DAIRY 7500 G LAWRENCE RD SANTA FE, TN 38482-3393

931/682-2221

+826M +30F +26P 46%R 8/2016

PTA +366NM +.00%F +.00%P

PTA +3.9PL 2.86SCS +.2DPR 7.1%DCE

PTA +.38T# +.17UDC# +.12FLC# 31%R 8/2016

50K GTPT +2060G

50K GTPI

HD GTPT

+2081G

PTPT

+1451

AGE X DAYS MILK DCRM % FAT % PRT DCRC LARS-ACRES SHOT TRIGGER-ET * 2-00 3 299 22170 97 3.8 839 3.1 684 86 USA 62253367 100%RHA-NA TV TL TY TD

----- 5-10 87 VVVV GM 12/12 03/30/2007

Fresh 7-15-16 100 lb 3.7 2.9 2-0 22,166 3.7 2.9 CREEK PLANET TAPANGA-ET USA 53579650 100%RHA-NA

m.E 28,338

Bred 9-29-16 200H03859

PTA +289M +14P 99%R 8/2016 +8F PTA +366NM -.01%F +.02%P 56%US PTA +5.2PL 2.68SCS +1.4DPR 7.3%DCE PTA +.98T +.97UDC +1.48FLC 99%R 8/2016

USA 53579650 100%RHA-NA

5-04 86 +VVVV DOM

+12P 89%R 8/2016 PTA +6M +11F PTA +331NM +.04%F +.04%P

PTA +5.3PL 2.71SCS +1.6DPR 7.1%DCE PTA +.40T +.48UDC -.28FLC 89%R 8/2016

** 2-05 3 305 27480 90 3.5 973 3.2 878 90 *** 4-00 3 349 32350 113 3.7 1207 3.1 1019 90 P9 50K GTPI *** 5-01 3 304 27400 101 3.9 1065 3.2 887 90 +2263G *** 6-00 3 330 29070 100 3.8 1105 3.3 946

S-S-I TRIGGER TOPPS-ET 840003008328674 100%RHA-NA 03/04/2011

+1764

LIFE 1507 134270 3.7 4933 3.2 4337

AGE X DAYS MILK DCRM % FAT % PRT DCRC

PTA +818M +35F +28P 94%R PTA +533NM +.02%F +.01%P100%US +28P 94%R 8/2016 PTA +6.3PL 2.61SCS +1.8DPR 6.9%DCE

PTA +.98T +.78UDC +1.11FLC 91%R 8/2016

BLK-J-RIDGE PLANET 613

USA 68578208 100%RHA-NA 09/05/2009

PTA +824M# +16F# +24P# 40%R 8/2016 PTA +2.9PL# 3.11SCS# -.6DPR# 7.9%DCE# PTA -.22T# -.45UDC# -.88FLC# 33%R 8/2016

AGE X DAYS MILK DCRM % FAT % PRT DCRC * 3-10 3 106 10250 3.8 392 3.0 304

ENSENADA TABOO PLANET-ET USA 60597003 100%RHA-NA TR TV TL TY TD

PTPI 4-11 90 EEVV GM 12/13 03/03/2003

+40F +46P 99%R 8/2016 PTA +1622M PTA +471NM -.07%F -.01%P 62%US PTA +5.1PL 3.04SCS -1.2DPR 6.8%DCE PTA +.58T +.34UDC -1.34FLC 99%R 8/2016

BLK-J-RIDGE MARSTON 243 USA 64860144 100%RHA-NA

+26M -8F +2P 59%R 8/2016 - PTA -37NM -.03%F +.00%P PTA

10/06/2007

PTA +.6PL 3.18SCS +.0DPR 8.9%DCE PTA -1.02T#-1.23UDC# -.41FLC# 33%R 8/2016

FAT % PRT DCRC AGE X DAYS MILK DCRM % * 1-10 3 305 22580 97 4.2 946 3.1 708 90 * 3-03 3 305 28140 95 4.7 1334 3.1 872 87 * 5-05 3 305 28850 94 3.4 984 2.8 813 87 LIFE 1508 119150 4.1 4915 3.0 3628



+2081G

דקיזים

+1357

100% Registered Holstein Ancestry (RHA-NA)

P9 PTPI

1603 07/28/2013 FEMALE +2019

BLK-J-RIDGE TOPPS 1603 USA 72803608 100%RHA-NA

Fresh 9-2-16

m.E 26,213

BLACKJACK RIDGE DAIRY 7500 G LAWRENCE RD SANTA FE, TN 38482-3393 931/682-2221

CREEK PLANET TAPANGA-ET

PTA +512M +34F +20P 46%R 8/2016 PTA +376NM +.05%F +.02%P PTA +3.7PL 2.73SCS +.4DPR 7.3%DCE

PTA +.58T# +.40UDC# +.09FLC# 30%R 8/2016

50K GTPI LARS-ACRES SHOT TRIGGER-ET +2060G

USA 62253367 100%RHA-NA TV TL TY TD

5-10 87 VVVV GM 12/12 03/30/2007

107 16 3.1 3.1 PTA +289M +8F +14P 99%R PTA +366NM -.01%F +.02%P 56%US +14P 99%R 8/2016

PTA +5.2PL 2.68SCS +1.4DPR 7.3%DCE PTA +.98T +.97UDC +1.48FLC 99%R 8/2016 2-1 24,840 4.2 3.1

+1972G

USA 53579650 100%RHA-NA 11/20/2008

5-04 86 +VVVV DOM

PTA +12P 89%R 8/2016 +11F +6M PTA +331NM +.04%F +.04%P

PTA +5.3PL 2.71SCS +1.6DPR 7.1%DCE PTA +.40T +.48UDC -.28FLC 89%R 8/2016

AGE X DAYS MILK DCRM % FAT % PRT DCRC

** 2-05 3 305 27480 90 3.5 973 3.2 878 90 *** 4-00 3 349 32350 113 3.7 1207 3.1 1019 90 P9 50K GTPI *** 5-01 3 304 27400 101 3.9 1065 3.2 887 90 +2263G *** 6-00 3 330 29070 100 3.8 1105 3.2 946 91

S-S-I TRIGGER TOPPS-ET 840003008328674 100%RHA-NA 03/04/2011

LIFE 1507 134270 3.7 4933 3.2 4337 ____

PTA +818M +35F +28P 94%R 8/2016 PTA +533NM +.02%F +.01%P100%US PTA +6.3PL 2.61SCS +1.8DPR 6.9%DCE

PTA +.98T +.78UDC +1.11FLC 91%R 8/2016

ENSENADA TABOO PLANET-ET ENSENADA TABOO PLANEITEI
USA 60597003 100%RHA-NA TR TV TL TY TD PTPI 4-11 90 EEVV GM 12/13 03/03/2003 +1720 BLK-J-RIDGE PLANET 820

USA 69404652 100%RHA-NA 04/30/2010

PTA +283M# +8F# +11P# 38%R 8/2016 PTA +2.3PL# 2.99SCS# -.3DPR# 8.1%DCE# PTA +.17T# +.01UDC# -.93FLC# 29%R 8/2016

PTA +1622M +40F +46P 99%R 8/2016 PTA +471NM -.07%F -.01%P 62%US PTA +5.1PL 3.04SCS -1.2DPR 6.8%DCE PTA +.58T +.34UDC -1.34FLC 99%R 8/2016

BLK-J-RIDGE HB1 322 USA 64860223 100%RHA-NA 02/08/2008

AGE X DAYS MILK DCRM % FAT % PRT DCRC * 3-02 3 305 25010 90 4.2 1060 3.2 794 83

* 4-03 3 305 25300 87 3.9 984 3.2 817 81 PTA -1057M -24F -24P 52%R 8/2016 * 5-04 3 255 21830 3.8 840 3.3 712 PTA -184NM +.06%F +.03%P LIFE 1326 103130 4.1 4219 3.3 3354 PTA -.6PL 2.94SCS +.6DPR 9.4%DCE

AGE X DAYS MILK DCRM % FAT % * 2-02 3 305 24000 97 4.6 1112 3.0 720 88 * 3-05 3 305 26090 85 3.7 963 3.0 789 83 * 4-06 2 305 18800 92 3.4 634 3.4 634 92

PTPI +1531

99% Registered Holstein Ancestry (RHA-I) 1604 P5 PTPI 07/29/2013 FEMALE +1744 BLK-J-RIDGE ALEXANDER 1604 BLACKJACK RIDGE DAIRY USA 72803609 99%RHA-I 7500 G LAWRENCE RD SANTA FE, TN 38482-3393 PTA +364M +24F +6P 48%R 8/2016 PTA +151NM +.04%F -.02%P PTA +1.1PL 2.94SCS -1.6DPR 8.3%DCE 931/682-2221 PTA +.44T# +.27UDC# +.66FLC# 33%R 8/2016 HD GTPI AGE X DAYS MILK DCRM % FAT % PRT DCRC COMESTAR STORMATIC-ET
* 2-00 3 305 23170 97 3.7 857 2.9 674 87 CAN 6947936 100%RHA-NA TV TL +1459G 09/07/1997 -----CAN EX GM 2/07 Fresh 10-4-16 PTA +28M -19F -9P 99%R PTA -158NM -.08%F -.04%P 11%US -9P 99%R 8/2016 PTA -.9PL 3.22SCS -1.8DPR 8.7%DCE PTA +.74T -.24UDC +1.70FLC 99%R 8/2016 50K GTPI +1601G NEU-WAY PATRON ALLIE-ET 2-0 23,171 3.7 2.9 USA 17216847 100%RHA-NA CV TM 01/13/1997 2-08 87 VE+VV GMD DOM
 PTA
 +188M
 +46F
 +12P
 94%R
 8/2016

 PTA
 +116NM
 +.14%F
 +.02%P
 +.02%P
 +.02%P
 -.48PL
 3.14SCS
 -1.9DPR
 8.5%DCE
 -.46T
 -.90UDC
 -1.41FLC
 93%R
 8/2016
 AGE X DAYS MILK DCRM % FAT % PRT DCRC
*** 1-11 2 305 30460 100 3.9 1185 3.1 930 100
365 35440 100 3.9 1398 3.1 1101 100 HD GTPI -----+1751G GOLDEN-OAKS ST ALEXANDER-ET USA 61133837 100%RHA-NA TR TV TL TY TD 8-02 94 EEEE 06/19/2003 PTA +163M +51F +2P 99%R 8/2 PTA +132NM +.16%F -.01%P 51%US PTA -.5PL 3.08SCS -3.1DPR 9.2%DCE +2P 99%R 8/2016 50K GTPI +1723G MR M-P ALTAOLIN-ET MR M-F ALIAOLIA 2-USA 136665906 99%RHA-I TV TL TY PTA +1.04T +.49UDC +.87FLC 99%R 8/2016 04/30/2005 PTPI +1628 BLK-J-RIDGE OLIN 1101 +23P 98%R 8/2016 PTA +1092M -36F USA 70759349 99%RHA-I PTA +50NM -.27%F -.04%P 40%US
PTA +.9PL 2.84SCS -.2DPR 7.4%DCE
PTA +.25T +.79UDC +1.09FLC 94%R 8/2016 08/25/2011 PTA +675M# -23F# +12P# 34%R 8/2016 PTA +.9PL# 2.86SCS# -.2DPR# 8.1%DCE#

* 3-11 3 305 30910 97 3.5 1075 3.0 920 87 PTA +258M# -10F# +0P# 39%R 8/

PTA -.16T# +.04UDC# +.45FLC# 32%R 8/2016

AGE X DAYS MILK DCRM % FAT % PRT DCRC 1-11 3 278 22870 90 3.4 776 2.9 663 82

BLK-J-RIDGE MOSCOW 632

09/14/2009

PTA -.57T# -.72UDC# -.19FLC# 34%R 8/2016

USA 68578227 99%RHA-I

+0P# 39%R 8/2016

P8 PTPI

+1910

1612 08/04/2013 FEMALE

BLK-J-RIDGE MAXUM 1612 USA 72803617 100%RHA-NA

CHRIS W. BEARD 6233 BEARD RD

SANTA FE, TN 38482-3401 931/682-2220

PTA +704M +26F +22P 48%R 8/2016

PTA +243NM +.00%F +.00%P PTA +1.2PL 2.95SCS -.4DPR 7.2%DCE PTA +.66T# +.56UDC# +.41FLC# 33%R 8/2016

50K GTPI +1752G

CTPI

+1975

50K GTPI +1615G

PTPI

+1507

AGE X DAYS MILK DCRM % FAT % PRT DCRC CANYON-BREEZE ALLEGRO-ET
* 2-00 3 305 23230 97 3.8 879 3.3 759 87 USA 129608932 100%RHA-NA TV TL TY

04/09/2002

----- 7-00 90 EEEV GM 8/08 09/16/1999 Fresh 8-3-16

106 lb 3,9 3.0 2-0 23,228 3.8 3.3 SILDAHL BLITZ MARQUEE-ET USA 132802288 100%RHA-NA

m.E 27,956

+28P 99%R 8/2016 PTA +618M +55F PTA +186NM +.11%F +.03%P 76%US
PTA +.5PL 3.20SCS -.3DPR 11.4%DCE
PTA -.83T -1.61UDC +.11FLC 99%R 8/2016

3-02 87 VVGVV DOM

+39F +0P 79%R 8/2016 PTA +435M

PTA +375NM +.08%F -.05%P

PTA +5.5PL 2.78SCS +1.1DPR 8.4%DCE PTA -.04T +.75UDC +.24FLC 78%R 8/2016

AGE X DAYS MILK DCRM % FAT % PRT DCRC
*** 1-11 2 289 22060 98 4.1 899 2.9 646 98 PRT DCRC *** 2-11 2 305 33310 94 4.1 1370 2.8 932 94 365 38160 94 4.1 1578 2.9 1096 94

77K GTPI 365 +2176G 2ND SD MILK

BREMER ALLEGRO MAXUM-ET USA 137375664 100%RHA-NA TR TV TL TY TD

9-07 90 EE++ GM 12/12 02/12/2006

+29P 99%R 8/2016 +41F PTA +976M PTA +456NM +.02%F +.00%P 90%US

PTA +4.8PL 2.86SCS +1.3DPR 6.2%DCE

PTA +.68T +.83UDC +.34FLC 99%R 8/2016

PTPI BLK-J-RIDGE JAYZ 533 +1560

USA 65984676 100%RHA-NA 02/11/2009

PTA +371M# +5F# +6P# 40%R 8/2016 PTA -1.9PL# 3.05SCS# -2.5DPR# 8.6%DCE# PTA +.64T# +.28UDC# +.47FLC# 33%R 8/2016

AGE X DAYS MILK DCRM % FAT % PRT DCRC

* 2-01 3 305 28040 91 3.8 1064 3.0 835 84 * 4-05 3 305 30210 89 4.0 1195 3.0 902 81 PTA +622M +6F +12P * 5-06 3 305 29310 89 3.5 1035 3.0 873 82 PTA -47NM -.06%F -.03%P * 6-07 3 199 21130 4.0 852 2.9 609 LIFE 1684 154520 3.9 5973 3.0 4657

HORNLAND JAY2-E1 USA 134154363 100%RHA-NA TV TL TY HORNLAND JAYZ-ET 12/01/2002

> +0P 99%R 8/2016 PTA +120M +3F PTA -50NM -.01%F -.01%P 35%US PTA -1.8PL 3.08SCS -2.9DPR 7.6%DCE PTA +1.58T +1.03UDC +1.30FLC 99%R 8/2016

> BLK-J-RIDGE MARION 107

USA 63853092 100%RHA-NA 01/18/2007

+12P 60%R 8/2016

PTA -1.9PL 3.02SCS -2.1DPR 9.5%DCE PTA -.31T# -.48UDC# -.36FLC# 31%R 8/2016

* 2-00 3 305 19210 97 4.0 763 2.9 557 86 * 3-09 3 305 31110 97 4.2 1294 2.9 887 89

LIFE 1234 107250 3.8 4066 2.9 3114

PTPI

+1396

100% Registered Holstein Ancestry (RHA-NA) 1616 PTPT 08/09/2013 FEMALE BLK-J-RIDGE ALEXANDER 1616 +1730 BLACKJACK RIDGE DAIRY USA 72803621 100%RHA-NA 7500 G LAWRENCE RD SANTA FE, TN 38482-3393 +31F +7P 47%R 8/2016 931/682-2221 PTA +251M PTA +251M +31F +7F 4/%R 8/2016 PTA +129NM +.08%F +.00%P PTA -.3PL 3.14SCS -1.4DPR 8.2%DCE PTA +.61T# +.25UDC# +.22FLC# 33%R 8/2016 HD GTPI AGE X DAYS MILK DCRM % FAT % PRT DCRC COMESTAR STORMATIC-ET
* 2-00 3 279 21670 97 4.0 860 3.2 696 86 CAN 6947936 100%RHA-NA TV TL +1459G 09/07/1997 ----CAN EX GM 2/07 Fresh 6-29-16 PTA +28M -19F -9P 99%R 8/2016 PTA -158NM -.08%F -.04%P 11%US PTA -.9PL 3.22SCS -1.8DPR 8.7%DCE PTA +.74T -.24UDC +1.70FLC 99%R 8/2016 78 16 3.7 3.1 50K GTPI 2-0 21,672 3.7 3./ NEU-WAY PATRON ALLIE-ET USA 17216847 100% RHA-NA CV TM +1601G 01/13/1997 2-08 87 VE+VV GMD DOM M.E 25,481 +12P 94%R 8/2016 PTA +188M +46F PTA +116NM +.14%F +.02%P
PTA -.8PL 3.14SCS -1.9DPR 8.5%DCE
PTA -.46T -.90UDC -1.41FLC 93%R 8/2016 Bred 9-8-16 200H02792 AGE X DAYS MILK DCRM % FAT % PRT DCRC
*** 1-11 2 305 30460 100 3.9 1185 3.1 930 100
365 35440 100 3.9 1398 3.1 1101 100 HD GTPI -----+1751G GOLDEN-OAKS ST ALEXANDER-ET USA 61133837 100%RHA-NA TR TV TL TY TD 06/19/2003 8-02 94 EEEE PTA +163M +51F +2P 99%R 8/ PTA +132NM +.16%F -.01%P 51%US PTA -.5PL 3.08SCS -3.1DPR 9.2%DCE +2P 99%R 8/2016 50K GTPI +1935G BOMAZ BOULDER-ET BOMAZ BOULDEK-E1 USA 61167015 100%RHA-NA TV TL TY PTA +1.04T +.49UDC +.87FLC 99%R 8/2016 02/21/2004 PTPI 4-07 90 EEVV +1671 BLK-J-RIDGE BOULDER 1129 +22P 99%R 8/2016 PTA +1174M +11F USA 70759377 100%RHA-NA PTA +235NM -.12%F -.05%P 53%US
PTA +2.0PL 3.13SCS +.1DPR 6.2%DCE
PTA +1.00T +.94UDC +.21FLC 98%R 8/2016 09/09/2011

BLK-J-RIDGE LAURIN 670 USA 68578265 100%RHA-NA

97 3.9 1091 3.2 889 90 PTA -113M# +3F# -5P# 39%R 8.

10/04/2009

PTA -.66T# -.93UDC#-1.07FLC# 33%R 8/2016

-5P# 39%R 8/2016

+7F#

PTA +.3PL# 3.12SCS# -.2DPR# 7.4%DCE#

PTA +.17T# +.01UDC# -.43FLC# 33%R 8/2016

AGE X DAYS MILK DCRM % FAT % PRT DCRC * 1-11 3 305 25420 88 3.8 975 3.0 772 81

PTA +531M#

+9P# 35%R 8/2016

* 3-04 3 305 27940 97 3.9 1091 3.2 889 90 PTA -113M#

100% Registered Holstein Ancestry (RHA-NA)

PTPT

+1634 BLACKJACK RIDGE DAIRY

BLK-J-RIDGE ALEXANDER 1618 USA 72803623 100%RHA-NA

7500 G LAWRENCE RD SANTA FE, TN 38482-3393 931/682-2221

+37F -2P 48%R 8/2016 PTA -158M

PTA +45NM +.16%F +.01%P
PTA -1.1PL 3.18SCS -2.8DPR 8.6%DCE

PTA +.68T# +.44UDC# +.57FLC# 33%R 8/2016

HD GTPI

AGE X DAYS MILK DCRM % FAT % PRT DCRC COMESTAR STORMATIC-ET
* 1-11 3 305 18380 97 4.6 845 3.5 639 87 CAN 6947936 100%RHA-NA TV TL

+1459G

-----CAN EX GM 2/07

09/07/1997

08/12/2013 FEMALE

Fresh 9-10-16 103 lb 2.8 3.2 1-11 18,379 4.6 3.5 PTA +28M -19F -9P 99%R 8/2016 PTA -158NM -.08%F -.04%P 11%US PTA -.9PL 3.22SCS -1.8DPR 8.7%DCE PTA +.74T -.24UDC +1.70FLC 99%R 8/2016 NEU-WAY PATRON ALLIE-ET

50K GTPI +1601G

HD GTPT

+1475G

РТРТ

+1653

USA 17216847 100%RHA-NA CV TM

01/13/1997

2-08 87 VE+VV GMD DOM +46F

+12P 94%R 8/2016

PTA +188M

PTA +116NM +.14%F +.02%P
PTA -.8PL 3.14SCS -1.9DPR 8.5%DCE
PTA -.46T -.90UDC -1.41FLC 93%R 8/2016

AGE X DAYS MILK DCRM % FAT % PRT DCRC
*** 1-11 2 305 30460 100 3.9 1185 3.1 930 100
365 35440 100 3.9 1398 3.1 1101 100

HD GTPI ----+1751G

+1562

GOLDEN-OAKS ST ALEXANDER-ET USA 61133837 100%RHA-NA TR TV TL TY TD

8-02 94 EEEE 06/19/2003

PTA +163M +51F +2P 99%R 8/
PTA +132NM +.16%F -.01%P 51%US
PTA -.5PL 3.08SCS -3.1DPR 9.2%DCE +2P 99%R 8/2016

PTA +1.04T +.49UDC +.87FLC 99%R 8/2016

ENGLAND-AMMON MILLION-ET ENGLAND-AMMON MILLION-ET USA 61547476 100%RHA-NA TR TV TL TY TD PTPI 6-07 92 EEEE GM 4/11 04/30/2003

BLK-J-RIDGE MILLION 1115 USA 70759363 100%RHA-NA

08/27/2011

-5P 99%R 8/2016 -29M +25F PTAPTA -74NM +.10%F -.01%P 58%US PTA -1.9PL 3.17SCS -4.2DPR 8.5%DCE PTA +.45T +.95UDC +.37FLC 99%R 8/2016

PTA +237M# +22F# -3P# 35%R 8/2016 PTA -.8PL# 3.08SCS# -2.3DPR# 8.9%DCE#

PTA +.32T# +.38UDC# +.27FLC# 33%R 8/2016

BLK-J-RIDGE BAXTER 596 USA 65984739 100%RHA-NA

06/05/2009

AGE X DAYS MILK DCRM % FAT % PRT DCRC * 1-11 3 305 26520 88 4.3 1134 2.9 780 81 * 3-05 3 278 30540 97 3.2 989 2.8 869 90 PTA +503M#

97 3.2 989 2.8 869 90 PTA +503M# +18F# -1P# 39%R 8/ -1P# 39%R 8/2016

PTA +.19T# -.20UDC# +.16FLC# 31%R 8/2016

100% Registered Holstein Ancestry (RHA-NA) PTPI 08/12/2013 FEMALE +1533 BLK-J-RIDGE SANCHEZ 1620 BLACKJACK RIDGE DAIRY USA 72803625 100%RHA-NA 7500 G LAWRENCE RD SANTA FE, TN 38482-3393 PTA -200M +0F -14P 48%R 8/2016 PTA -87NM +.03%F -.03%P PTA -.9PL 3.14SCS -2.0DPR 7.8%DCE 931/682-2221 PTA +1.23T# +.59UDC# +.90FLC# 33%R 8/2016 HD GTPT COMESTAR STORMATIC-ET +1459G Fresh 8-26-16 CAN 6947936 100%RHA-NA TV TL 09/07/1997 CAN EX GM 2/07 72 16 3.8 3.2 -9P 99%R 8/2016 +28M -19F PTA +28M -19F -9P 99%R 8/2016 PTA -158NM -.08%F -.04%P 11%US PTA -.9PL 3.22SCS -1.8DPR 8.7%DCE PTA +.74T -.24UDC +1.70FLC 99%R 8/2016 PTA 2-1 19,895 4.5 3.1 IMP GTPI M.E 20,364 GEN-MARK BW MAR WINNIE-ET +1308G USA 131652910 100%RHA-NA 6-06 90 EEEVV 2E GMD 03/03/2001 PTA -.24T -1.16UDC +.26FLC 87%R 8/2016 AGE X DAYS MILK DCRM % FAT % PRT DCRC ** 2-01 2 305 27850 95 3.6 998 2.8 768 95 365 32980 95 3.6 1172 2.8 930 95 HD GTPI *** 4-08 2 305 38200 94 3.6 1374 2.6 1011 94 365 43690 94 3.6 1555 2.7 1172 94 +1632G GEN-MARK STMATIC SANCHEZ LIFE 1463 132550 3.6 4737 2.9 3823 USA 134422312 100%RHA-NA TR TV TL TY TD ~_____ 04/18/2003 6-07 94 EEEE PTA +515M -16F +8P 99%R 8/ PTA -89NM -.13%F -.03%P 45%US PTA -.8PL 3.20SCS -3.5DPR 6.8%DCE +8P 99%R 8/2016 HD GTPI GOLDEN-OAKS ST ALEXANDER-ET +1751G USA 61133837 100%RHA-NA TR TV TL TY TD PTA +2.04T +1.16UDC +1.84FLC 99%R 8/2016 PTPI 8-02 94 EEEE 06/19/2003 BLK-J-RIDGE ALEXANDER 1089 +1580 PTA +163M +2P 99%R 8/2016 +51F USA 70228942 100%RHA-NA PTA +132NM +.16%F -.01%P 51%US 08/03/2011 PTA -.5PL 3.08SCS -3.1DPR 9.2%DCE PTA +1.04T +.49UDC +.87FLC 99%R 8/2016 +22F# -7P# 34%R 8/2016 PTA -119M# PTPT PTA -.5PL# 3.10SCS# -1.5DPR# 9.0%DCE# +1414 BLK-J-RIDGE ROBERVAL 593 PTA +.41T# +.01UDC# -.04FLC# 33%R 8/2016 USA 65984736 100%RHA-NA

-----PTA -.23T# -.47UDC# -.94FLC# 31%R 8/2016

05/23/2009

PTA -401M# -7F# -15P# 38%R 8/2016 PTA -.4PL# 3.11SCS# +.1DPR# 8.8%DCE#

AGE X DAYS MILK DCRM % FAT % PRT DCRC * 2-00 3 305 27000 88 3.7 1012 2.7 721 81

* 4-01 3 182 17120 3.8 648 2.9 504

* 3-02 3 305 25940 93 3.8 984 2.8 720 86 PTA -401M#



50K GTPI

PTPI

100% Registered Holstein Ancestry (RHA-NA)

PTPI BLK-J-RIDGE ROLAND 1623 +1737 BLACKJACK RIDGE DAIRY USA 72803628 100%RHA-NA 7500 G LAWRENCE RD

08/13/2013 FEMALE

03/17/2001

SANTA FE, TN 38482-3393 -1F -4P 48%R 8/2016 PTA +560M 931/682-2221

PTA +103NM -.08%F -.08%P PTA +1.5PL 3.00SCS +.0DPR 6.2%DCE PTA +.85T#+1.16UDC# +.55FLC# 37%R 8/2016

Fresh 9-4-16 10416 2.8 2.8 2-1 24,599 2.8 2.8

+1635G KEYSTONE POTTER USA 128367894 100%RHA-NA TM TV TL TY TD 13-01 91 EEEG GM 1/08 08/19/1999

-11F -6P 99%R -.10%F -.07%P 49%US -6P 99%R 8/2016 PTA +417M PTA +118NM PTA +4.3PL 2.96SCS +1.4DPR 6.8%DCE PTA -.32T -.30UDC -.17FLC 99%R 8/2016

IMP GTPI PHIL-RU DURHAM ROBBIE-N +1687G USA 131219650 100%RHA-NA TV

PTA -19M -34F -2P 86%R 87
PTA +74NM -.12%F -.01%P
PTA +3.3PL 2.78SCS +1.2DPR 6.8%DCE -2P 86%R 8/2016

9-02 92 EEEEE 2E DOM

PTA +.10T +.43UDC +.22FLC 85%R 8/2016

*** 2-10 3 365 37310 97 3.7 1396 3.1 1149 88 *** 5-04 2 365 31540 100 3.0 954 3.1 992 100

77K GTPI *** 6-09 2 365 29160 99 3.3 954 3.2 924 99

+1816G *** 8-03 2 327 29430 99 3.2 936 3.1 903 99

LIFE 2404 198180 3.3 6521 3.1 6155

PHIL-RU POTTER ROLAND-ET USA 136278496 100%RHA-NA TR TV TL TY TD 8-03 91 EEEE 02/15/2005

+3P 99%R 8/2016 PTA +1240M -11F PTA +175NM -.20%F -.12%P 90%US

PTA +3.3FL 2.95SCS +1.4DPR 4.6%DCE PTA +.61T +.53UDC +.16FLC 98%R 8/2016

BLK-J-RIDGE MILLION 868 +1581 USA 69404700 100%RHA-NA 09/13/2010 2-07 83 V+G++

-2F# -7P# 40%R 8/2016 PTA -220M# PTA -1.3PL# 3.16SCS# -2.0DPR# 8.1%DCE# PTA +1.09T +1.78UDC +.94FLC 48%R 8/2016

AGE X DAYS MILK DCRM % FAT % PRT DCRC * 2-11 3 287 22550 88 4.2 946 2.9 656 80

HD GTPI ENGLAND-AMMON MILLION-ET +1475G USA 61547476 100%RHA-NA TR TV TL TY TD PTPI 6-07 92 EEEE GM 4/11 04/30/2003

AGE X DAYS MILK DCRM % FAT % PRT DCRC

-5P 99%R 8/2016
 PTA
 -29M
 +25F
 -5P
 99%R
 8/PTA

 PTA
 -74NM
 +.10%F
 -.01%P
 58%US

 PTA
 -1.9PL
 3.17SCS
 -4.2DFR
 8.5%DCE

PTA +.45T +.95UDC +.37FLC 99%R 8/2016 BLK-J-RIDGE ROY 222 +1529

09/23/2007

USA 64860123 100%RHA-NA

-28F -8P 60%R 8/2016 ----PTA -411M PTA -100NM -.05%F +.02%P PTA -.6PL 3.14SCS +.2DPR 7.6%DCE PTA +.78T#+1.02UDC# -.10FLC# 38%R 8/2016

> AGE X DAYS MILK DCRM % FAT % PRT DCRC * 2-11 3 305 28340 98 4.0 1123 3.3 935 89 _____

50K GTPI +1917G

+1843G

50K GTPT

09/17/2001

+1145G

PTPI

+1485

12/23/2005

96% Registered Holstein Ancestry (RHA-NA)

+1688M

+1311

1625 08/17/2013 FEMALE

BLK-J-RIDGE BRAWLER 1625 USA 72803630 96%RHA-NA

BLACKJACK RIDGE DAIRY 7500 G LAWRENCE RD SANTA FE, TN 38482-3393 MACE YIELD EVALUATION PTA +55M -5F +8P 48%R 8/2016 931/682-2221

PTA +39NM -.03%F +.02%P PTA +.1PL 2.98SCS -1.4DPR 7.7%DCE

PTA +.80T# +.73UDC# +.89FLC# 32%R 8/2016

Fresh 8-20-16 9416 37 3.3 2-0 21,819 3.7 3.2

m.E 23,409

PTA +691M +22F

GEN-I-BEQ BRAWLER-ET CAN 104854291 100%RHA-NA TV TL TY TD CAN 04Y VG 87

PTA +336NM -.01%F +.03%P 5%US PTA +2.3PL 2.88SCS +.4DPR 6.9%DCE PTA +1.17T +1.09UDC +1.32FLC 97%R 8/2016

+29P 99%R 8/2016

BLK-J-RIDGE AFFIRMED 821 USA 69404653 93%RHA-NA

05/02/2010

-16P# 40%R 8/2016 -25F# PTA -645M# PTA -2.4PL# 2.94SCS# -2.6DPR# 9.2%DCE#

PTA +.43T# +.37UDC# +.45FLC# 32%R 8/2016

AGE X DAYS MILK DCRM % FAT % PRT DCRC * 3-03 3 305 24990 88 3.6 901 3.0 739 80 * 4-03 3 305 31330 87 3.3 1024 3.1 968 81

EMERALD-ACR-SA T-BAXTER USA 132973942 100%RHA-NA B/R TV TL TY TD 04/07/2002

PTA +1207M +48F +14P 99%R 8/2016 PTA +292NM +.01%F -.08%P 19%US PTA +3.1PL 3.05SCS -2.5DPR 7.7%DCE PTA +.92T +.49UDC +1.02FLC 99%R 8/2016 50K GTPI

GEN-I-BEQ SHOTTLE BARBI-ET CAN 102438052 100%RHA-NA TY CAN EX 92

PTA -682M +17F -10P 88%R 8/2016 PTA +178NM +.16%F +.04%P PTA +2.3PL 2.75SCS +1.6DPR 8.0%DCE PTA +.69T +1.11UDC +.06FLC 87%R 8/2016

AGE X DAYS MILK DCRM % FAT % PRT DCRC CAN 2-00 2 365 30284 4.3 1302 3.3 1000 4.6 1472 3.4 1085 CAN 4-11 2 365 32231 50K GTPI CAN 6-06 2 305 30465 +2105G 365 34749 4.8 1453 3.2 976 +2105G

4.8 1656 3.3 1136 LIFE 1552 122274 4.6 5648 3.4 4167 11/22/2007 -----

> BKB AFFIRMED-ET BKB AFF1kmbb-bi USA 132277541 100%RHA-NA TV TL

PTPI CAN 05Y VG 87

-42F -25P 99%R 8/2016 РТА -992М PTA -430NM -.02%F +.02%P 50%US PTA -3.0PL 2.88SCS -4.3DPR 10.1%DCE PTA +.89T +.62UDC +.93FLC 99%R 8/2016

BLK-J-RIDGE DRAKE 1464 USA 62729484 87%RHA-NA 03/27/2007

-8F PTA -298M -6P 60%R 8/2016

-PTA -97NM +.01%F +.01%P PTA -1.7PL 3.00SCS -.8DPR 8.3%DCE PTA -.03T# +.12UDC# -.04FLC# 29%R 8/2016

* 1-11 3 305 25450 97 4.2 1076 3.1 779 86 * 6-00 3 305 32050 94 3.8 1213 2.8 896 87 LIFE 1274 112730 3.8 4250 2.9 3268



PTPI

1626 08/17/2013 FEMALE

BLK-J-RIDGE ADMIRAL 1626 USA 72803631 100%RHA-NA

MACE YIELD EVALUATION

+1630M

BLACKJACK RIDGE DAIRY 7500 G LAWRENCE RD SANTA FE, TN 38482-3393

PTA -86M +3F +4P 48%R 8/2016 PTA +44NM +.02%F +.02%P

+.OPL 2.94SCS -.2DPR 9.1%DCE

PTA +.11T# +.12UDC# -.18FLC# 33%R 8/2016

50K GTPI

+1880G

AGE X DAYS MILK DCRM % FAT % PRT DCRC BRAEDALE GOLDWYN

* 2-00 3 305 24380 98 3.7 913 3.2 784 87 CAN 10705608 100%RHA-NA TV TL TY

_____CAN 08Y GP 84 GM 12/11

931/682-2221

01/03/2000

Fresh 9-15-16 104 16 3.2 3.7 2-0 24,383 3.7 3.2

+1P 99%R 8/2016 -358M +13F PTAPTA +124NM +.10%F +.05%P 9%US PTA -.2PL 2.74SCS -.7DPR 6.1%DCE PTA +1.79T +1.51UDC +1.49FLC 99%R 8/2016 50K GTPI

SMITHDEN ALLEN ALISON-ET CAN 9406028 100%RHA-NA

+1476G

CAN 05Y VG 88

12/11/2001

PTA +1M -9F -2P 88%R 8/2016 PTA -100NM -.03%F -.01%P PTA -.1PL 3.05SCS -2.3DPR 10.6%DCE PTA +.33T -.17UDC +.82FLC 87%R 8/2016

AGE X DAYS MILK DCRM % FAT % PRT DCRC

CAN 2-01 2 365 28367 4.0 1133 3.2 914

CAN 5-02 2 365 35038 3.7 1285 3.1 1095

50K GTPI CAN 7-11 2 305 38536 3.8 1457 3.0 1142 365 44226 3.8 1698 3.0 1342 LIFE 1475 127330 3.9 4052 201 3.9 4952 3.2 4088

SMITHDEN ADMIRAL-ET CAN 7925701 100%RHA-NA TY TD

CAN EX 92

06/19/2006 -----

HD GTPJ

PTA +183M +35F +9P 99%R 8/
PTA +143NM +.11%F +.01%P 22%US
PTA -.1PL 3.01SCS -1.0DPR 8.9%DCE +9P 99%R 8/2016

+1379G

STBVQ RUBENS-E1 CAN 5844883 100%RHA-NA RC TV TL PTA +1.05T +.77UDC +.82FLC 97%R 8/2016 PTPI CAN 14Y VG 88 GM 8/04 BLK-J-RIDGE RUBENS 838

+1354

05/01/1993

USA 62729538 100%RHA-NA 01/06/2006

-11P 61%R 8/2016

PTA -823M -32F -10P 99%R PTA -187NM -.01%F +.06%P 27%US PTA -1.0PL 3.04SCS -2.0DPR 10.3%DCE

-10P 99%R 8/2016

PTA -647M -30F PTA -123NM -.02%F +.03%P PTA +.0PL 2.88SCS -.1DPR 9.7%DCE PTA -.84T# -.53UDC#-1.17FLC# 35%R 8/2016

BLK-J-RIDGE HB4 364 USA 60568912 100%RHA-NA

PTA +.39T +1.10UDC -.50FLC 99%R 8/2016 CTPT +1263

AGE X DAYS MILK DCRM % FAT % PRT DCRC

* 2-00 3 305 24160 97 5.0 1216 3.0 736 90 PTA -306M -24F -12P 56%R 8/2016

* 4-00 3 285 25400 97 4.9 1241 3.2 803 89 PTA -127NM -.05%F -.01%P

* 4-11 3 305 27550 96 3.8 1055 2.9 810 89 PTA +.1PL 2.82SCS +.7DPR 9.5%DCE

LIFE 1628 135880 4.2 5705 3.1 4190 PTA -2.07T -2.15UDC -1.84FLC 40%R 8/2016

11/07/2002 2-05 77 FGG++

AGE X DAYS MILK DCRM % FAT % PRT DCRC * 1-11 3 305 22990 97 3.7 850 3.0 684 90 * 3-01 3 305 24060 97 4.4 1065 2.9 689 89 * 4-01 3 305 26610 98 4.3 1135 2.9 776 91



P7 PTPI

+1856M

08/23/2013 FEMALE

BLK-J-RIDGE CHELIOS 1634 USA 72803639 100%RHA-NA

BLACKJACK RIDGE DAIRY 7500 G LAWRENCE RD SANTA FE, TN 38482-3393

931/682-2221

MACE YIELD EVALUATION PTA -390M +24F +0P 49%R 8/2016

PTA +169NM +.15%F +.04%P PTA +2.0PL 2.93SCS +1.1DPR 7.9%DCE

PTA +1.04T# +.50UDC#+1.02FLC# 33%R 8/2016

50K GTPT

+1656G

50K GTPI

+1675G

PTPI

+1917G

AGE X DAYS MILK DCRM % FAT % PRT DCRC EMERALD-ACR-SA T-BAXTER * 1-11 3 305 22300 97 4.6 1025 3.4 766 87 USA 132973942 100%RHA-NA B/R TV TL TY TD 04/07/2002

Fresh 7-28-16 97 16 3.3 2.9 1-11 22,297 4.6 3.4 m.E 25,199

 PTA
 +1207M
 +48F
 +14P
 99%R
 8/2016

 PTA
 +292NM
 +.01%F
 -.08%P
 19%US

 PTA
 +3.1PL
 3.05SCS
 -2.5DPR
 7.7%DCE

 PTA
 +.92T
 +.49UDC
 +1.02FLC
 99%R
 8/2016
 +14P 99%R 8/2016 50K GTPI

DOMICOLE G W SHELIVE-ET CAN 7817758 100%RHA-NA 2-03 87 VVVVV

03/01/2006

-8F -20P 90%R 8/2016 PTA -1004M PTA -99NM +.11%F +.04%P PTA -.9PL 2.88SCS -1.7DPR 8.1%DCE PTA -.9PL 2.88SCS -1.7DPR 8.1%DCE PTA +2.15T +1.87UDC +1.97FLC 89%R 8/2016

AGE X DAYS MILK DCRM % FAT % PRT DCRC *** 2-00 2 102 7880 4.3 335 2.8 224 _____

50K GTPI +1976G

DOMICOLE CHELIOS-ET

CAN 7927543 100%RHA-NA B/R TV TL TY TD CAN 03Y VG 86

01/13/2008

+1497M

PTA +102M +41F +11P 99%R 8/2016 PTA +209NM +.14%F +.03%P 49%US PTA +1.0PL 2.87SCS -4.3DPR 7.4%DCE

BLK-J-RIDGE DEX 754

USA 68578349 100%RHA-NA

12/26/2009

MACE YIELD EVALUATION

PTA -661M# -7F# -15P# 40%R 8/2016 PTA +1.6PL# 2.99SCS# +1.9DPR# 9.0%DCE#

PTA -.54T# -.91UDC# -.58FLC# 33%R 8/2016

AGE X DAYS MILK DCRM % FAT % PRT DCRC

* 3-07 3 302 26130 87 3.9 1023 2.9 768 80

PTA +1.0PL 2.87SCS -4.3DPR 7.4%DCE MR REGANCREST DEX-ET
PTA +2.62T +1.91UDC +2.61FLC 98%R 8/2016 USA 60540246 100%RHA-NA TR TV TL TD

PTPI 5-07 93 EEEE 12/01/2001

PTA -403M +22F -3P 99%R 8/2016

PTA +90NM +.14%F +.03%P 92%US PTA +1.6PL 2.97SCS +1.6DPR 8.3%DCE

PTA -.23T -.46UDC -.97FLC 99%R 8/2016

+1323M

BLK-J-RIDGE EISENHOWER 303 USA 64860204 100%RHA-NA

01/10/2008

MACE YIELD EVALUATION

_____PTA -918M -36F -26P 61%R 8/2016

PTA -170NM -.01%F +.01%P

PTA +1.5PL 3.00SCS +2.1DPR 9.6%DCE

PTA -.85T#-1.35UDC# -.19FLC# 32%R 8/2016

AGE X DAYS MILK DCRM % FAT %

* 1-11 3 281 17240 97 3.5 607 3.0 520 90 * 2-10 3 283 23010 96 4.1 944 3.0 701 89

100% Registered Holstein Ancestry (RHA-NA) PTPT 08/25/2013 FEMALE BLK-J-RIDGE SID 1636 +1632 BLACKJACK RIDGE DAIRY USA 72803641 100%RHA-NA 7500 G LAWRENCE RD SANTA FE, TN 38482-3393 PTA -318M +7F -5P 49%R 8/2016 931/682-2221 PTA +24NM +.07%F +.02%P PTA -.2PL 2.96SCS -1.6DPR 7.2%DCE PTA +1.08T# +.89UDC# +.08FLC# 33%R 8/2016 HD GTPI REGANCREST-MR DRHAM SAM-ET +1478G Fresh 8-30-16 USA 207184639 100%RHA-NA TR TV TL GM 8/06 12/08/1999 91 16 43 3.4 +3F -10P 99%R 8/2016 PTA -482M PTA -82NM +.08%F +.02%P 48%US PTA -1.8PL 3.06SCS -3.3DPR 6.8%DCE PTA +.52T +.35UDC +.92FLC 99%R 8/2016 2-1 20,763 4.3 3.4 50K GTPI PINE-TREE FINLEY MINNIE-ET +1646G USA 61733050 100%RHA-NA m.E 23,853 01/24/2004 6-11 90 VVEVE DOM -5F +8P 91%R 8/2016 PTA +180M PTA -60NM -.04%F +.01%P PTA -1.3PL 3.20SCS -.6DPR 9.1%DCE PTA +1.44T +1.31UDC -.36FLC 90%R 8/2016 AGE X DAYS MILK DCRM % FAT % PRT DCRC * 2-00 3 305 25080 95 3.4 858 3.1 776 93 ** 4-09 2 305 26120 89 3.5 911 3.0 786 89 50K GTPI -----+1598G PINE-TREE SID-ET USA 62175895 100%RHA-NA TY 10/03/2005 +5F -7P 99%R 8/2016 PTA -456M PTA -79NM +.08%F +.03%P 16%US 50K GTPI JENNY-LOU MRSHL TOYSTORY-ET PTA -2.4PL 2.90SCS -4.2DPR 6.6%DCE +1707G JENNY-LOU MRSHL TOTSTOLL 22 USA 60372887 100%RHA-NA TR TV TL TY TD PTA +2.26T +2.00UDC +.08FLC 99%R 8/2016 PTPI GM 8/10 05/07/2001 BLK-J-RIDGE TOYSTORY 185-ET +1643 +13P 99%R 8/2016 PTA +475M +13F USA 63853170 100%RHA-NA PTA +48NM -.02%F +.00%P 29%US 09/01/2007 PTA -1.8PL 3.05SCS -1.3DPR 6.8%DCE PTA +.87T +.88UDC +.51FLC 99%R 8/2016 +2P 60%R 8/2016 PTA +114M +4F +52NM +.00%F -.01%P PTA +1258 PTA +1.0PL 3.06SCS +.7DPR 7.7%DCE PARISY OUTSIDE BELLE

CAN 8334849 100%RHA-NA

4-09 86 VVVVV

3-01 3 305 25600 97 4.8 1232 2.8 728 88 PTA +.3PL# 3.09SCS# +1.6DPR#10.6%DCE# 5-11 3 305 31200 87 3.6 1111 2.9 920 80 PTA -1.09T -1.33UDC -.35FLC 27%R 8/2016

12/01/2000

-18F# -34P# 32%R 8/2016

PTA -.11T# -.23UDC# +.08FLC# 32%R 8/2016

AGE X DAYS MILK DCRM % FAT % PRT DCRC

* 7-00 3 305 32700 91 3.8 1238 2.9 964 84 LIFE 1940 181580 3.9 7127 3.0 5495

* 2-01 3 305 25810 97 3.9 998 3.2 814 90 PTA -851M#



P8 PTPI +1939M

1641 08/28/2013 FEMALE

BLK-J-RIDGE JETT AIR 1641 USA 72803646 100%RHA-NA

MACE YIELD EVALUATION

BLACKJACK RIDGE DAIRY

7500 G LAWRENCE RD SANTA FE, TN 38482-3393

931/682-2221

PTA +737M +18F +8P 48%R 8/2016 PTA +282NM -.03%F -.05%P

PTA +3.9PL 3.01SCS +.4DPR 5.8%DCE

PTA +1.07T# +.92UDC# +.83FLC# 33%R 8/2016

50K GTPI

HD GTPI

+2081G

PTPI

+1327

AGE X DAYS MILK DCRM % FAT % PRT DCRC EMERALD-ACR-SA T-BAXTER +1917G * 1-11 3 305 26060 97 3.6 942 2.8 741 87 USA 132973942 100%RHA-NA B/R TV TL TY TD

04/07/2002

Fresh 7-26-16 112 16 3.0 2.7

1-11 26,061 3.6 2.8

M.E 30,014

Bred 9-19-16 20040 5592

 PTA
 +1207M
 +48F
 +14P
 99%R
 8,

 PTA
 +292NM
 +.01%F
 -.08%P
 19%US

 PTA
 +3.1PL
 3.05SCS
 -2.5DPR
 7.7%DCE
 +14P 99%R 8/2016

PTA +.92T +.49UDC +1.02FLC 99%R 8/2016

TMP GTPT SILDAHL AIR MARSHALL +1947G

USA 135514896 100%RHA-NA 6-00 91 EEVVE 2E DOM 06/14/2004

PTA +280M +30F +4P 77%R 8/2016 PTA +274NM +.07%F -.02%P PTA +2.6PL 2.60SCS +.9DPR 7.2%DCE

PTA +.72T +.64UDC +.67FLC 76%R 8/2016

AGE X DAYS MILK DCRM % FAT % PRT DCRC *** 2-01 2 365 27350 99 3.9 1074 3.1 849 99 *** 3-06 2 305 29800 100 4.1 1227 2.9 879 100 50K GTPI 365 32820 100 4.1 1354 3.0 980 100

+2188G *** 4-10 2 365 37660 99 3.7 1380 2.8 1057 99 LIFE 1528 120210 3.9 4743 3.0 3605

SILDAHL JETT AIR-ET USA 138974820 100%RHA-NA B/R TY

_____ GM 8/14 12/28/2007

PTPI

+1703

PTA +786M +32F +4P 99%R 8/ PTA +421NM +.01%F -.07%P 33%US PTA +4.7PL 2.77SCS +2.6DPR 4.5%DCE +4P 99%R 8/2016

PTA +1.69T +1.40UDC +2.17FLC 98%R 8/2016

BLK-J-RIDGE PLANET 762

USA 68578357 100%RHA-NA 01/19/2010

PTA +397M# +0F# +12P# 39%R 8/2016 PTA +1.5PL# 3.06SCS# -.8DPR# 7.4%DCE# PTA +.44T# +.43UDC# -.52FLC# 33%R 8/2016

AGE X DAYS MILK DCRM % FAT % PRT DCRC * 3-07 3 305 25010 87 3.7 931 2.8 712 78 * 4-07 3 279 21360 88 3.6 759 3.0 635 81 PTA -828M

ENSENADA TABOO PLANET-ET USA 60597003 100%RHA-NA TR TV TL TY TD 4-11 90 EEVV GM 12/13 03/03/2003

PTA +1622M +40F +46P 99%R 8/2016 PTA +471NM -.07%F -.01%P 62%US PTA +5.1PL 3.04SCS -1.2DPR 6.8%DCE

PTA +.58T +.34UDC -1.34FLC 99%R 8/2016

BLK-J-RIDGE DRAKE 280 USA 64860181 100%RHA-NA 12/04/2007

-40F -22P 57%R 8/2016 -PTA -253NM -.03%F +.01%P PTA -2.1PL 3.08SCS -.4DPR 7.9%DCE

PTA +.30T# +.51UDC# +.31FLC# 34%R 8/2016

AGE X DAYS MILK DCRM % FAT % PRT DCRC * 2-01 3 305 20530 97 4.0 823 3.1 637 90

P6 PTPI +1795M

+1692M

09/08/2013 FEMALE

BLK-J-RIDGE MOSCOW 1654 USA 72803659 100%RHA-NA

BLACKJACK RIDGE DAIRY 7500 G LAWRENCE RD SANTA FE, TN 38482-3393

931/682-2221

PTA +991M +4F +16P 47%R 8/2016 PTA +160NM -.12%F -.05%P

PTA +1.6PL 2.91SCS +.5DPR 7.6%DCE

MACE TYPE EVALUATION

PTA +.18T# +.16UDC# -.07FLC# 32%R 8/2016

Fresh 8-28-16

100 lb 2.1 3.1

2-0 25,979 2.1 3.1

m.E 27,105

ROBTHOM MOSCOW-ET

USA 132582764 100%RHA-NA TR TV TL TY TD

10-02 94 EEEE GM 8/08 06/30/2001

+9P 99%R 8/2016 ~9F PTA +893M +893M -9F +9F 99%K +81NM -.15%F -.07%P 68%US PTA +2.0PL 2.73SCS +.2DPR 8.4%DCE

PTA +.01T +.10UDC -.05FLC 99%R 8/2016

BLK-J-RIDGE BOULDER 1127 USA 70759375 100%RHA-NA 09/08/2011

PTA +541M# +6F# +8P# 31%R 8/2016 PTA +.4PL# 3.12SCS# -.2DPR# 7.8%DCE# MACE TYPE EVALUATION

PTA +.34T# +.22UDC# -.08FLC# 29%R 8/2016

HD GTPI +1548G

CTPI

+1397

PTPI

+1445M

03/06/1993

MARA-THON BW MARSHALL-ET USA 2290977 100%RHA-NA TV TL

03/24/1995 5-04 86 VEV+ GM 1/08

PTA +798M +2F +12P 99%R 8, PTA -94NM -.10%F -.05%P 95%US PTA -2.8PL 2.98SCS -3.3DPR 8.3%DCE +12P 99%R 8/2016

PTA +.60T +.41UDC +1.19FLC 99%R 8/2016

ROBTHOM GEORGIA INTEGRITY USA 15044041 100%RHA-NA

10-02 92 EEEEE 2E GMD DOM

+8P 86%R 8/2016

PTA +324M -20F +8P PTA -133NM -.12%F -.01%P

PTA -1.1PL 2.92SCS -.8DPR 11.8%DCE PTA -.78T -1.32UDC -.37FLC 86%R 8/2016

AGE X DAYS MILK DCRM % FAT % PRT DCRC

DHR 2-09 2 365 33270 3.6 1201 3.1 1034

*** 5-07 2 365 53240 99 4.7 2521 3.0 1599 99

HD GTPI 1ST MO FAT & 3RD MO MILK

+1710G *** 9-03 2 365 43540 99 3.7 1608 2.8 1230 99 LIFE 2235 227411 4.2 9586 3.2 7374

50K GTPI +1935G

BOMAZ BOULDER-E1 USA 61167015 100%RHA-NA TV TL TY 02/21/2 BOMAZ BOULDER-ET 02/21/2004

PTPI 4-07 90 EEVV +11F +22P 99%R 8/2016 PTA +1174M

PTA +1174M +11F +22P 99%R 8/2016 PTA +235NM -.12%F -.05%P 53%US PTA +2.0PL 3.13SCS +.1DPR 6.2%DCE PTA +1.00T +.94UDC +.21FLC 98%R 8/2016

BLK-J-RIDGE BELLE TOY 9 700 USA 68578295 100%RHA-NA 11/05/2009

PTA -93M# +1F# -7P# 23%R 8, PTA -1.2PL# 3.11SCS# -.4DPR# 9.3%DCE# -7P# 23%R 8/2016

MACE TYPE EVALUATION PTA -.32T# -.50UDC# -.36FLC# 16%R 8/2016



P5 PTPI +1755

1658 09/10/2013 FEMALE

09/16/2004

11/28/2002

PTPI

+1223

BLK-J-RIDGE ABRAM 1658 USA 72803663 100%RHA-NA

BLACKJACK RIDGE DAIRY 7500 G LAWRENCE RD SANTA FE, TN 38482-3393 931/682-2221

PTA +337M +16F +15P 48%R 8/2016 PTA +76NM +.01%F +.02%P

PTA -1.7PL 3.02SCS +.0DPR 8.8%DCE PTA +.56T# +.41UDC# -.10FLC# 31%R 8/2016

Fresh 9-9-16 35 lb 5.1 3.6 2-0 25,154 3.5 3.1

HD GTPI SANDY-VALLEY BOLTON-ET +1911G USA 131823833 100%RHA-NA BY TV TL 5-11 90 EE+V GM 4/11 09/11/2001

+33P 99%R 8/2016 PTA +1340M +46F PTA +134UM +46F +33P 99%R 8/
PTA +200NM -.01%F -.03%P 20%US
PTA -.3PL 3.06SCS -4.0DPR 10.7%DCE PTA +1.42T +1.46UDC +1.05FLC 99%R 8/2016

IMP GTPI +2050G

BEERY-VAL O-MAN 3515 USA 61930682 100%RHA-NA 2-06 85 V+VV+ DOM

PTA +333M +22F +16P PTA +319NM +.04%F +.02%P +16P 72%R 8/2016

PTA +3.3PL 2.87SCS +3.9DPR 7.3%DCE PTA +.30T +.56UDC +.48FLC 70%R 8/2016

AGE X DAYS MILK DCRM % FAT % PRT DCRC *** 1-11 3 300 23720 101 4.1 977 3.1 730 92 *** 2-11 3 305 26820 99 4.0 1072 3.2 846 89 77K GTPI 365 28950 99 4.0 1150 3.2 918 89 +2109G -----

BEERY-VAL BOLTON ABRAM USA 62265473 100%RHA-NA TR TV TL TY TD 4-07 90 EEVE GM 8/13 08/16/2007

PTA +595M +54F +25P 99%R PTA +399NM +.12%F +.02%P 91%US +25P 99%R 8/2016

PTA +2.4PL 2.76SCS +.1DPR 8.4%DCE PTA +.75T +.85UDC +.17FLC 96%R 8/2016

BLK-J-RIDGE SIDNEY 752 USA 68578347 100%RHA-NA 12/21/2009

PTA -37M# -23F# +5P# 40%R 8/2016 PTA -3.2PL# 3.19SCS# -.6DPR# 9.6%DCE# PTA +.37T# -.04UDC# -.36FLC# 29%R 8/2016

50K GTPI STANTONS SIDNEY-ET +1638G

CAN 9428124 100%RHA-NA TV PTPI CAN EX 93 +1427

PTA +329M -11F +26P 99%R 8/2016 PTA -92NM -.09%F +.06%P 33%US PTA -3.2PL 3.19SCS -1.4DPR 7.8%DCE PTA +.84T +.57UDC -.21FLC 98%R 8/2016

BLK-J-RIDGE HB43 49 USA 63331912 100%RHA-NA 10/13/2006

-16P 59%R 8/2016 PTA -402M -34F PTA -351NM -.07%F -.01%P PTA -3.2PL 3.18SCS +.3DPR 11.3%DCE

PTA -.10T# -.64UDC# -.51FLC# 17%R 8/2016

AGE X DAYS MILK DCRM % FAT % PRT DCRC * 2-02 3 295 21430 96 3.4 729 2.7 583 85 * 3-02 3 305 21240 97 4.3 910 3.0 634 90 * 4-02 3 298 25530 96 3.8 964 2.9 728 87

+1903

1661 09/14/2013 FEMALE

BLK-J-RIDGE PLANET 1661 USA 72803666 100%RHA-NA

BLACKJACK RIDGE DAIRY 7500 G LAWRENCE RD

SANTA FE, TN 38482-3393 931/682-2221

+15F +24P 48%R 8/2016 PTA +712M

PTA +285NM -.04%F +.01%P PTA +3.6PL 3.03SCS +.4DPR 6.8%DCE PTA +.43T# +.17UDC# -.24FLC# 33%R 8/2016

HD GTPI

+1506G

+1784G

HD GTPI +1726G

PTPI

+1579

AGE X DAYS MILK DCRM % FAT % PRT DCRC ROSE-BAUM TABOO-ET
* 1-10 3 292 22810 97 3.8 861 3.2 723 87 USA 17121203 100%RHA-NA TV TL

7-01 87 EVV+ GM 8/05

07/16/1996

Fresh 6-26-16 85 16 2.9 3.1

1-10 22,811 2.9 3./ PLUSHANSKI AMEL PATTY-ET USA 130161039 100%RHA-NA TV

ME. 26,641

Bred 9-29-16 714010920

+3P 99%R 8/2016 +5F PTA +6M PTA +21NM +.02%F +.01%P 62%US PTA +.4PL 2.89SCS -1.5DPR 7.9%DCE PTA -.92T -.94UDC -1.82FLC 99%R 8/2016

IMP GTPI

11/20/1998

9-05 93 EEEEE 3E GMD DOM

+31P 94%R 8/2016 +13F PTA +1480M

PTA +270NM -.15%F -.05%P

PTA +4.3PL 2.86SCS -1.0DPR 7.9%DCE PTA -.35T -.99UDC -.75FLC 94%R 8/2016

AGE X DAYS MILK DCRM % FAT % PRT DCRC ** 2-03 2 365 38133 100 3.5 1340 2.9 1095 100

** 4-09 2 365 44880 99 3.3 1468 2.9 1295 99 HD GTPI *** 6-10 2 365 46120 100 3.2 1494 2.7 1239 100

+2081G *** 8-11 2 365 49670 100 3.1 1555 2.6 1299 100

ENSENADA TABOO PLANET-ET LIFE 2614 256020 3.3 8356 2.9 7325 USA 60597003 100%RHA-NA TR TV TL TY TD 4-11 90 EEVV GM 12/13 03/03/2003 _____

+1648

+46P 99%R 8/2016 PTA +1622M +40F

PTA +1622M +40F +46P 99%R 87 PTA +471NM -.07%F -.01%P 62%US PTA +5.1PL 3.04SCS -1.2DPR 6.8%DCE

PTA +.58T +.34UDC -1.34FLC 99%R 8/2016

BLK-J-RIDGE ROSS 1150 USA 70759398 100%RHA-NA 10/02/2011

PTA -326M# -10F# -5P# 40%R 8/2016 PTA +1.8PL# 3.08SCS# +1.4DPR# 6.9%DCE# PTA +.27T# -.01UDC# +.86FLC# 34%R 8/2016

AGE X DAYS MILK DCRM % FAT % PRT DCRC * 3-00 3 305 29260 94 3.6 1045 2.8 806 87

BOSSIDE ALTAROSS-ET

USA 62085114 100%RHA-NA TV TL TY PTPI GM 12/11 01/30/2005

-3P 99%R 8/2016 -5F PTA -592M PTA +121NM +.06%F +.06%P 18%US

PTA +3.1PL 2.99SCS +1.4DPR 5.4%DCE PTA +.04T +.09UDC +.78FLC 99%R 8/2016

BLK-J-RIDGE PRONTO 475 USA 65984618 100%RHA-NA

11/12/2008

-6P 60%R 8/2016 -60M -14F-PTA

PTA -61NM -.04%F -.02%P

PTA +.4PL 3.16SCS +1.4DPR 8.4%DCE

PTA +.49T# -.10UDC# +.93FLC# 38%R 8/2016

AGE X DAYS MILK DCRM % FAT % PRT DCRC * 1-11 3 289 28150 97 4.0 1124 3.0 834 89 ______

BLK-J-RIDGE SANCHEZ 1664 USA 72803669 99%RHA-I PTA +776M -10F +6P PTA +0NM14%F06%P PTA1PL 3.00SCS -1.4DPR	PTPI +1676 47%R 8/2016 6.8%DCE	09/14/2013 H BLACKJACK RIDGE DAIRY 7500 G LAWRENCE RD SANTA FE, TN 38482-3393 931/682-2221	1664 FEMALE
PTA +1.16T# +.66UDC#+1.02FLC#	33%R 8/2016		GTPI
Fresh 9-9-14		COMESTAR STORMATIC-ET +: CAN 6947936 100%RHA-NA TV TL CAN EX GM 2/07 09/07/19	1459G 997
85 1b 3.1 3.1 2-0 25,945 3.1	3.1		GTPI 1308G
GEN-MARK STMATIC SANCHEZ USA 134422312 100%RHA-NA TR TV	+1632G / TL TY TD	** 2-01 2 305 27850 95 3.6 998 2.8 768 365 32980 95 3.6 1172 2.8 930 *** 4-08 2 305 38200 94 3.6 1374 2.6 1011	95 94 94
PTA -89NM13%F03%P	99%R 8/2016 45%US 6.8%DCE 99%R 8/2016 PTPI +1760 35%R 8/2016 6.9%DCE#	CLEAR-ECHO ALTAR2-ET USA 62916235 99%RHA-I TV TL TY TD GM 8/12 07/30/2006 PTA +1253M +26F +23P 99%R 8/2016 PTA +402NM07%F05%P 32%US PTA +4.5PL 2.64SCS +1.9DPR 6.0%DCE PTA +.22T21UDC +.16FLC 98%R 8/2016	GTPI +2066G PTPI +1442
		PTA -115M# -19F# -8P# 39%R 8/2016 PTA -2.2PL# 3.11SCS#8DPR# 7.8%DCE# PTA +.34T# +.53UDC# +.24FLC# 33%R 8/2016	



PTPI +1609

1666 09/14/2013 FEMALE

+1459G

PTPI +1529

BLK-J-RIDGE SANCHEZ 1666 USA 72803671 100%RHA-NA

BLACKJACK RIDGE DAIRY 7500 G LAWRENCE RD SANTA FE, TN 38482-3393

931/682-2221

PTA -150M -26F -6P 48%R 8/2016

PTA -74NM -.08%F -.01%P
PTA +.2PL 3.04SCS -1.0DPR 7.4%DCE
PTA +1.46T#+1.04UDC#+1.22FLC# 33%R 8/2016

HD GTPI COMESTAR STORMATIC-ET CAN 6947936 100%RHA-NA TV TL

109 16 3.0 2.9

Fresh 8-28-16

2-0 18,887 3.7 3.2

m.E 28,164

09/07/1997 CAN EX GM 2/07

PTA +28M -19F -9P 99%R 8/2016 PTA -158NM -.08%F -.04%P 11%US
PTA -.9PL 3.22SCS -1.8DPR 8.7%DCE
PTA +.74T -.24UDC +1.70FLC 99%R 8/2016

IMP GTPI +1308G GEN-MARK BW MAR WINNIE-ET

USA 131652910 100%RHA-NA

6-06 90 EEEVV 2E GMD 03/03/2001

-8F +9P 88%R 8/2016 PTA +1137M

PTA -216NM -.18%F -.09%P PTA -2.9PL 3.08SCS -4.3DPR 7.8%DCE PTA -.24T -1.16UDC +.26FLC 87%R 8/2016

AGE X DAYS MILK DCRM % FAT % PRT DCRC ** 2-01 2 305 27850 95 3.6 998 2.8 768 95

365 32980 95 3.6 1172 2.8 930 95

HD GTPI *** 4-08 2 305 38200 94 3.6 1374 2.6 1011 94 +1632G 365 43690 94 3.6 1555 2.7 1172 94 +1632G LIFE 1463 132550 3.6 4737 2.9 3823

GEN-MARK STMATIC SANCHEZ USA 134422312 100%RHA-NA TR TV TL TY TD

_____ 6-07 94 EEEE 04/18/2003

PTA +515M -16F +8P 99%R 8/
PTA -89NM -.13%F -.03%P 45%US
PTA -.8PL 3.20SCS -3.5DPR 6.8%DCE +8P 99%R 8/2016 50K GTPI +1859G ENGLAND-SCHILL DEANN 58A-ET

USA 60000299 100%RHA-NA TV TL TY PTA +2.04T +1.16UDC +1.84FLC 99%R 8/2016

PTPI GM 8/09 01/12/2000

BLK-J-RIDGE DEANN 1122 +1694 USA 70759370 100%RHA-NA 09/02/2011

PTA -62M# -15F# -3P# 40%R 8/2016 PTA +1.1PL# 2.95SCS# +.6DPR# 8.1%DCE#

PTA +.87T# +.91UDC# +.60FLC# 34%R 8/2016

AGE X DAYS MILK DCRM % FAT % PRT DCRC * 2-11 3 305 23480 89 3.6 852 3.2 744 82

* 3-11 3 290 22290 97 3.6 796 3.3 728 87 PTA

-1F +3P 99%R 8/2016 PTA +288M

PTA +163NM -.04%F -.02%P 65%US
PTA +2.7PL 2.75SCS +.9DPR 8.6%DCE
PTA +.96T +.79UDC +1.29FLC 99%R 8/2016

BLK-J-RIDGE ROY 222

USA 64860123 100%RHA-NA 09/23/2007

-28F -8P 60%R 8/2016 -411M

-----PTA -100NM -.05%F +.02%P PTA -.6PL 3.14SCS +.2DPR 7.6%DCE

PTA +.78T#+1.02UDC# -.10FLC# 38%R 8/2016

AGE X DAYS MILK DCRM % FAT % PRT DCRC * 2-11 3 305 28340 98 4.0 1123 3.3 935 89 _____



PTPT

+1698

100% Registered Holstein Ancestry (RHA-NA) P7 PTPI 09/15/2013 FEMALE BLK-J-RIDGE FEVER 1667 BLACKJACK RIDGE DAIRY USA 72803672 100%RHA-NA 7500 G LAWRENCE RD SANTA FE, TN 38482-3393 +8F +8P 48%R 8/2016 931/682-2221 PTA +186M PTA +203NM +.00%F +.01%P PTA +2.4PL 2.77SCS +.6DPR 7.7%DCE PTA +1.03T# +.53UDC# +.77FLC# 33%R 8/2016 50K GTPI AGE X DAYS MILK DCRM % FAT % PRT DCRC BRAEDALE GOLDWYN * 1-11 3 305 24140 97 3.8 929 3.2 779 87 CAN 10705608 100%RHA-NA TV TL TY +1880G -----CAN 08Y GP 84 GM 12/11 01/03/2000 Fresh 8-10-16 +1P 99%R 8/2016 PTA -358M +13F PTA +124NM +.10%F +.05%P 9%US PTA -.2PL 2.74SCS -.7DPR 6.1%DCE PTA +1.79T +1.51UDC +1.49FLC 99%R 8/2016 9716 5.8 3.7 50K GTPI 1-11 24,136 3.8 3.2 CRACKHOLM EMORY FASHION +1529G CAN 100385034 100%RHA-NA 09/01/2002 CAN EX 92 PTA +81M +8F -5P 89%R 8/2016 PTA -46NM +.02%F -.03%P -.04PN -.1PL 3.10SCS -1.6DPR 8.9%DCE PTA +.34T -.04UDC -.73FLC 87%R 8/2016 m.E 26,417 +8F -5P 89%R 8/2016 AGE X DAYS MILK DCRM % FAT % PRT DCRC CAN 2-00 2 365 27387 4.1 1126 3.0 816 CAN 4-09 2 305 31329 3.9 1216 2.7 854 3.8 1386 2.8 1002 4.2 1402 2.7 912 4.2 1481 2.7 968 HD GTPI 365 36358 +2009G CAN 7-00 2 305 33701 327 35628 CRACKHOLM FEVER-ET CAN 103631566 100%RHA-NA TY TD 11/26/2005 -----EX 93 PTA -58M +30F +2P 99%R 8/2016 PTA +284NM +.12%F +.01%P 7%US 50K GTPI LA PRESENTATION PICOLO-RED-ET CAN 102327659 100%RHA-NA TY +1604G PTA +3.2PL 2.74SCS +.3DPR 5.9%DCE PTA +1.41T +.94UDC +.95FLC 99%R 8/2016 06/17/2004 PTPI CAN 05Y VG 85 +1650C CONVERTED YIELD EVALUATION BLK-J-RIDGE PICOLO 950 PTA +121M -10F -3P 99%R 8/2016 PTA -96NM -.06%F -.03%P 21%US

AGE X DAYS MILK DCRM % FAT % PRT DCRC * 2-01 3 305 24760 97 4.6 1137 3.2 788 89 * 3-02 3 285 27040 96 4.1 1096 2.9 778 89

PTA -.3PL 2.79SCS -1.6DPR 11.1%DCE

-2F

+87NM -.05%F -.01%P

BLK-J-RIDGE DIE-HARD 226 USA 64860127 100%RHA-NA

+289M

PTA

_____PTA +.5PL 3.02SCS +1.8DPR 8.8%DCE

PTA +1.35T +.25UDC +1.50FLC 98%R 8/2016

09/23/2007

PTA -.08T# -.03UDC# -.35FLC# 36%R 8/2016

+7P 58%R 8/2016

USA 69828066 100%RHA-NA RC

CONVERTED YIELD EVALUATION

11/27/2010

PTA +205M# -6F# +2P# 39%R 8/2016

PTA +.64T# +.11UDC# +.58FLC# 34%R 8/2016

AGE X DAYS MILK DCRM % FAT % PRT DCRC * 3-09 3 285 31440 90 3.0 931 2.7 863 83

LIFE 1172 102260 3.2 3234 2.8 2870

* 4-08 3 305 16280 96 3.2 513 3.0 493 92 PTA

PTA +.1PL# 2.91SCS# +.1DPR#10.0%DCE#

+1975

100% Registered Holstein Ancestry (RHA-NA)

P6 PTPI ± 1804

1670 09/19/2013 FEMALE

BLK-J-RIDGE MAXUM 1670

CHRIS W. BEARD USA 72803675 100%RHA-NA

6233 BEARD RD SANTA FE, TN 38482-3401 931/682-2220

PTA +8M +2F +2P 48%R 8/2016 PTA +167NM +.01%F +.01%P PTA +3.0PL 2.82SCS +1.1DPR 7.2%DCE PTA +.04T# +.50UDC# +.36FLC# 36%R 8/2016

Fresh 8-17-16 97 16 4.4 3.0 1-11 21,337 4.4 3.0 m.E 26,655

50K GTPI +1752G CANYON-BREEZE ALLEGRO-ET USA 129608932 100%RHA-NA TV TL TY 7-00 90 EEEV GM 8/08 09/16/1999

 PTA
 +618M
 +55F
 +28P
 99%R
 8/

 PTA
 +186NM
 +.11%F
 +.03%P
 76%US

 PTA
 +.5PL
 3.20SCS
 -.3DPR
 11.4%DCE
 +28P 99%R 8/2016 PTA -.83T -1.61UDC +.11FLC 99%R 8/2016 CTPI

SILDAHL BLITZ MARQUEE-ET USA 132802288 100%RHA-NA 3-02 87 VVGVV DOM 04/09/2002

+0P 79%R 8/2016 +39F PTA +435M PTA +375NM +.08%F -.05%P PTA +5.5PL 2.78SCS +1.1DPR 8.4%DCE PTA -.04T +.75UDC +.24FLC 78%R 8/2016

AGE X DAYS MILK DCRM % FAT % PRT DCRC *** 1-11 2 289 22060 98 4.1 899 2.9 646 98 *** 2-11 2 305 33310 94 4.1 1370 2.8 932 94 365 38160 94 4.1 1578 2.9 1096 94

77K GTPI 365 +2176G 2ND SD MILK

USA 137375664 100%RHA-NA TR TV TL TY TD 9-07 90 EE++ GM 12/12 02/12/2006

BREMER ALLEGRO MAXUM-ET

2-08 72 +FFGF

+29P 99%R 8/2016 PTA +976M +41F PTA +976M +41F +29P 99%R 8/
PTA +456NM +.02%F +.00%P 90%US
PTA +4.8PL 2.86SCS +1.3DPR 6.2%DCE PTA +.68T +.83UDC +.34FLC 99%R 8/2016

BLK-J-RIDGE MOSCOW 841 +1502M USA 69404673 100%RHA-NA

08/05/2010 MACE YIELD EVALUATION PTA -121M# -28F# -11P# 38%R 8/2016 PTA +.7PL# 2.81SCS# +.5DPR# 8.8%DCE# PTA -.60T +.17UDC +.38FLC 46%R 8/2016

HD GTPI +1710G ROBTHOM MOSCOW-ET
USA 132582764 100%RHA-NA TR TV TL TY TD ROBTHOM MOSCOW-ET

PTPI 10-02 94 EEEE GM 8/08 06/30/2001 -9F +893M -9F +9P 99%R +81NM -.15%F -.07%P 68%US +9P 99%R 8/2016 PTA PTA PTA +2.0PL 2.73SCS +.2DPR 8.4%DCE

PTA +.01T +.10UDC -.05FLC 99%R 8/2016 PTPI BLK-J-RIDGE FINEST 412 +1385MUSA 65984555 100%RHA-NA

09/08/2008 MACE YIELD EVALUATION

-30P 54%R 8/2016 PTA -1135M -47F PTA -231NM -.02%F +.02%P PTA -.7PL 2.88SCS +.8DPR 9.1%DCE

PTA +.40T# +.79UDC# +.55FLC# 34%R 8/2016

AGE X DAYS MILK DCRM % FAT % PRT DCRC * 1-10 3 283 19890 97 4.5 889 3.1 611 88



99% Registered Holstein Ancestry (RHA-NA) P9 PTPT 09/20/2013 FEMALE BLK-J-RIDGE PLANET 1671 +1986 BLACKJACK RIDGE DAIRY USA 72803676 99%RHA-NA 7500 G LAWRENCE RD SANTA FE, TN 38482-3393 +880M +22F +26P 48%R 8/2016 931/682-2221 PTA PTA +369NM -.04%F +.00%P PTA +4.4PL 2.96SCS +.5DPR 6.6%DCE PTA +.38T# +.25UDC# -.15FLC# 34%R 8/2016 HD GTPT AGE X DAYS MILK DCRM % FAT % PRT DCRC ROSE-BAUM TABOO-ET * 1-10 3 305 21200 97 3.7 785 2.9 609 87 USA 17121203 100%RHA-NA TV TL +1506G 7-01 87 EVV+ GM 8/05 07/16/1996 Fresh 7-31-16 +3P 99%R 8/2016 PTA +6M +5F PTA +21NM +.02%F +.01%P 62%US PTA +.4PL 2.89SCS -1.5DPR 7.9%DCE PTA -.92T -.94UDC -1.82FLC 99%R 8/2016 100 16 2.3 3.0 TMP GTPI 1-10 21,197 3.7 2.9 PLUSHANSKI AMEL PATTY-ET +1784G USA 130161039 100%RHA-NA TV 11/20/1998 9-05 93 EEEEE 3E GMD DOM m.E 26,608 +31P 94%R 8/2016 +13F PTA +1480M PTA +270NM -.15%F -.05%P PTA +4.3PL 2.86SCS -1.0DPR 7.9%DCE PTA -.35T -.99UDC -.75FLC 94%R 8/2016 Bred 10-2-16 74010920 AGE X DAYS MILK DCRM % FAT % PRT DCRC ** 2-03 2 365 38133 100 3.5 1340 2.9 1095 100 ** 4-09 2 365 44880 99 3.3 1468 2.9 1295 99 HD GTPI *** 6-10 2 365 46120 100 3.2 1494 2.7 1239 100 +2081G *** 8-11 2 365 49670 100 3.1 1555 2.6 1299 100 ENSENADA TABOO PLANET-ET LIFE 2614 256020 3.3 8356 2.9 7325 USA 60597003 100%RHA-NA TR TV TL TY TD 4-11 90 EEVV GM 12/13 03/03/2003 _____ PTA +1622M +40F +46P 99%R PTA +471NM -.07%F -.01%P 62%US +46P 99%R 8/2016 50K GTPI PTA +5.1PL 3.04SCS -1.2DPR 6.8%DCE BADGER-BLUFF FANNY FREDDIE +2207G USA 60996956 99%RHA-NA TV TL TY TD PTA +.58T +.34UDC -1.34FLC 99%R 8/2016 PTPI GM 12/14 10/31/2004 BLK-J-RIDGE FREDDIE 1184 +2003 +30F +26P 99%R 8/2016 USA 70759432 99%RHA-NA PTA +819M PTA +460NM +.00%F +.00%P 74%US 11/07/2011 PTA +4.5PL 2.96SCS +3.6DPR 5.6%DCE +20F# +22P# 39%R 8/2016 PTA +.40T +.57UDC +1.56FLC 99%R 8/2016 PTA +622M# PTPT PTA +3.3PL# 2.90SCS# +1.7DPR# 6.8%DCE# +1787 PTA +.17T# +.16UDC#+1.05FLC# 35%R 8/2016 BLK-J-RIDGE MANGO 198 USA 63853183 100%RHA-NA 09/09/2007 AGE X DAYS MILK DCRM % FAT % PRT DCRC * 2-09 3 305 27550 89 3.7 1007 3.2 874 82 +17P 58%R 8/2016 * 3-08 3 298 23990 97 3.8 916 3.3 780 86 PTA +424M +10F 2.8 916 3.3 760 66 FIA 7424M FIOT 177 368K 67 -----PTA +203NM -.02%F +.01%P PTA +2.0PL 2.84SCS -.2DPR 7.9%DCE

PTA -.06T# -.25UDC# +.54FLC# 39%R 8/2016

* 2-01 3 305 27920 97 4.3 1209 3.1 862 91 * 3-01 3 305 30220 97 4.6 1403 2.9 872 89 5-04 3 305 34890 92 3.9 1362 2.8 994 85 * 7-07 3 305 32340 97 3.2 1036 3.0 974 90 LIFE 2090 206280 3.8 7935 2.9 6082

AGE X DAYS MILK DCRM %

FAT % PRT DCRC

1673

12/23/2005

HD GTPI

+1477G

PTPT

+1127

100% Registered Holstein Ancestry (RHA-NA)

PTPT

09/20/2013 FEMALE +1737M

BLK-J-RIDGE BRAWLER 1673 USA 72803678 100%RHA-NA

BLACKJACK RIDGE DAIRY 7500 G LAWRENCE RD SANTA FE, TN 38482-3393 MACE YIELD EVALUATION 931/682-2221

PTA +488M +1F +4P 49%R 8/2016 PTA +163NM -.06%F -.04%P PTA +2.8PL 2.98SCS -.1DPR 8.0%DCE PTA +.24T# +.17UDC# +.27FLC# 33%R 8/2016

Fresh 9-25-16 75 16 4.1 3.7 1-11 19,014 4.0 3.2

50K GTPI EMERALD-ACR-SA T-BAXTER +1917G USA 132973942 100%RHA-NA B/R TV TL TY TD 04/07/2002

+14P 99%R 8/2016 PTA +1207M +48F PTA +292NM +.01%F -.08%P 19%US PTA +3.1PL 3.05SCS -2.5DPR 7.7%DCE PTA +.92T +.49UDC +1.02FLC 99%R 8/2016 50K GTPI +1843G

GEN-I-BEQ SHOTTLE BARBI-ET CAN 102438052 100%RHA-NA TY CAN EX 92

+17F -10P 88%R 8/2016 PTA -682M PTA +178NM +.16%F +.04%P

PTA +2.3PL 2.75SCS +1.6DPR 8.0%DCE PTA +.69T +1.11UDC +.06FLC 87%R 8/2016

AGE X DAYS MILK DCRM % FAT % PRT DCRC CAN 2-00 2 365 30284 4.3 1302 3.3 1000 CAN 4-11 2 365 32231 4.6 1472 3.4 1085 30465 4.8 1453 3.2 976 365 34749 4.8 1656 3.3 1136 LIFE 1552 122274 4.6 5640 50K GTPI CAN 6-06 2 305 30465 +2105G 365 34749 4.6 5648 3.4 4167

GEN-I-BEO BRAWLER-ET CAN 104854291 100%RHA-NA TV TL TY TD CAN 04Y VG 87

11/22/2007 -----

PTA +691M +22F +29P 99%R 8/2 PTA +336NM -.01%F +.03%P 5%US PTA +2.3PL 2.88SCS +.4DPR 6.9%DCE +29P 99%R 8/2016

FUSTEAD EMORY BLITZ-E1
USA 17013604 100%RHA-NA TV TL
- 00 05 PREE GM 2/05 03/02/1996 FUSTEAD EMORY BLITZ-ET PTA +1.17T +1.09UDC +1.32FLC 97%R 8/2016

BLK-J-RIDGE BLITZ 65 +1413 -3P 99%R 8/2016 PTA +1466M -2F USA 63331928 100%RHA-NA PTA -100NM -.20%F -.17%P 49%US 10/29/2006

-6P 63%R 8/2016 +772M -11F PTA -64NM -.14%F -.11%P PTA +1.1PL 3.05SCS -1.4DPR 9.4%DCE -.11%P PTA -.70T# -.76UDC# -.78FLC# 33%R 8/2016 USA 60067557 100%RHA-NA

PTA -.5PL 3.11SCS -3.8DPR 8.7%DCE PTA +.33T +.15UDC +.08FLC 99%R 8/2016 BLK-J-RIDGE WINDSOR 13-TW

10/16/1999 AGE X DAYS MILK DCRM % FAT % PRT DCRC * 1-10 3 305 26000 98 3.7 973 2.5 646 90 PTA -535M -18P 62%R 8/2016 * 2-10 3 305 26160 97 4.1 1084 2.5 658 90 PTA -257NM -.02%F -.01%P

* 3-11 3 305 29920 97 4.3 1272 2.6 776 89 PTA -.4PL 3.25SCS -.4DPR 10.3%DCE

* 6-10 3 164 14710 3.2 476 2.5 362 PTA -1.72T#-1.66UDC#-1.63FLC# 34%R 8/2016 -26F

LIFE 1782 175230 3.6 6292 2.6 4473 AGE X DAYS MILK DCRM % FAT % PRT DCRC

* 2-00 3 305 23680 94 4.8 1143 2.7 649 85 * 3-01 3 305 25850 97 4.5 1166 2.9 745 89 * 4-04 3 305 22700 97 5.1 1156 3.0 685 90 * 5-11 3 305 15990 97 3.9 616 3.0 486 90 * 7-00 3 305 22110 97 4.6 1018 2.9 639 90 LIFE 1977 132890 4.5 5936 3.0 3936

+1439

100% Registered Holstein Ancestry (RHA-NA)

1681

P5 PTPI 09/30/2013 FEMALE BLK-J-RIDGE DIENER 1681 BLACKJACK RIDGE DAIRY USA 72803686 100%RHA-NA 7500 G LAWRENCE RD SANTA FE, TN 38482-3393 PTA +259M +10F +12P 47%R 8/ PTA +135NM +.00%F +.02%P PTA +.4PL 2.86SCS -.2DPR 6.4%DCE +12P 47%R 8/2016 931/682-2221 PTA +.19T# +.09UDC# -.02FLC# 32%R 8/2016 50K GTPI +1880G Fresh 9-29-16 BRAEDALE GOLDWYN CAN 10705608 100%RHA-NA TV TL TY 01/03/2000 CAN 08Y GP 84 GM 12/11 109 16 3.7 3.8 +1P 99%R 8/2016 PTA -358M +13F PTA +124NM +.10%F +.05%P 9%US PTA -.2PL 2.74SCS -.7DPR 6.1%DCE 2-0 21,982 3,8 3.2 PTA +1.79T +1.51UDC +1.49FLC 99%R 8/2016 IMP GTPI MISSION-BELL B IRON DIRECT +1674G USA 133811803 100%RHA-NA 11/24/2002 12-09 93 EEEEE 4E GMD DOM -4P 87%R 8/2016 ATT -47M-6F -7NM -.02%F -.01%P PTA PTA +.2PL 2.77SCS +.1DPR 7.8%DCE PTA +.86T +.76UDC -.33FLC 86%R 8/2016 AGE X DAYS MILK DCRM % FAT % PRT DCRC *** 2-00 2 365 22340 95 3.9 871 3.1 686 95 *** 3-04 2 365 36380 93 4.8 1739 3.0 1097 93 50K GTPI *** 5-06 2 365 40530 95 3.8 1520 2.9 1187 95 +1940G *** 7-02 2 305 37030 95 4.0 1476 2.8 1039 95 MISSION-BELL GOLD DIENER-ET LIFE 1928 170930 4.1 6973 3.0 5191 USA 138737742 100%RHA-NA TR TV TL TY TD 09/15/2007 _____ 3-11 90 VEEV PTA +393M +26F +18P 99%R 8/2016 PTA +217NM +.04%F +.02%P 96%US 50K GTPI PTA +.2PL 2.72SCS -.1DPR 4.9%DCE HUNSBERGER HOOVER-TW +1688G USA 66654382 100%RHA-NA TY PTA +.94T +.55UDC +.30FLC 95%R 8/2016 PTPI 07/16/2009 BLK-J-RIDGE HOOVER 1090 +1566 PTA +141M +29F +18P 95%R 8, PTA +122NM +.09%F +.06%P100%US PTA -1.0PL 2.94SCS -1.8DPR 8.8%DCE +18P 95%R 8/2016 USA 70228943 100%RHA-NA 08/04/2011 PTA -.20T -.31UDC +.13FLC 90%R 8/2016 PTA +48M# -1F# +4P# 40%R 8/2016 PTPI

PTA +.8PL# 2.97SCS# -.3DPR# 8.5%DCE# PTA -.56T# -.38UDC# -.34FLC# 32%R 8/2016

AGE X DAYS MILK DCRM % FAT % PRT DCRC * 3-04 3 305 31650 96 3.2 1023 2.9 907 89

BLK-J-RIDGE ELWAY 679 USA 62046290 100%RHA-NA

01/02/2005

-46M -10P 63%R 8/2016 -31F PTA -59NM -.11%F -.03%P PTA +2.5PL 3.00SCS +1.2DPR 8.2%DCE PTA -.91T# -.44UDC# -.80FLC# 37%R 8/2016

AGE X DAYS MILK DCRM % FAT % PRT DCRC * 2-00 3 305 25740 98 4.5 1156 2.7 701 91 * 3-00 3 305 23430 97 3.5 819 2.9 670 90 * 4-01 3 305 27920 97 4.0 1129 2.9 818 86 5-01 3 305 30040 97 4.6 1374 2.8 827 89 LIFE 1992 171200 3.9 6643 2.8 4862

PTPI

BLK-J-RIDGE CHELIOS 1691 +1582M

USA 72803696 100%RHA-NA

1691 . 11/01/2013 FEMALE

BLACKJACK RIDGE DAIRY 7500 G LAWRENCE RD SANTA FE, TN 38482-3393 931/682-2221

MACE YIELD EVALUATION PTA -278M -2F

-6P 47%R 8/2016 PTA -57NM +.03%F +.01%P PTA -.7PL 2.93SCS -1.8DPR 9.1%DCE

PTA +1.11T# +.53UDC#+1.21FLC# 29%R 8/2016

EMERALD-ACR-SA T-BAXTER

50K GTPI +1917G

USA 132973942 100%RHA-NA B/R TV TL TY TD 04/07/2002

PTA +1207M +48F +14P 99%R 8/2016 PTA +292NM +.01%F -.08%P 19%US PTA +3.1PL 3.05SCS -2.5DPR 7.7%DCE PTA +.92T +.49UDC +1.02FLC 99%R 8/2016

50K GTPI +1656G

DOMICOLE G W SHELIVE-ET CAN 7817758 100%RHA-NA

2-03 87 VVVVV

03/01/2006

-20P 90%R 8/2016 PTA -1004M -8F PTA -99NM +.11%F +.04%P PTA -.9PL 2.88SCS -1.7DPR 8.1%DCE PTA +2.15T +1.87UDC +1.97FLC 89%R 8/2016

AGE X DAYS MILK DCRM % FAT % PRT DCRC *** 2-00 2 102 7880 4.3 335 2.8 224

50K GTPI

DOMICOLE CHELIOS-ET

+1976G

CAN 7927543 100%RHA-NA B/R TV TL TY TD

CAN 03Y VG 86

01/13/2008

+41F PTA +102M +11P 99%R 8/2016

+.03%P 49%US +.14%F PTA +209NM

PTA +1.0PL 2.87SCS -4.3DPR 7.4%DCE

PTA +2.62T +1.91UDC +2.61FLC 98%R 8/2016

PTPI

+1226

PTPT +1093

PTPI

+1227

MS ERICA ASING. ___ USA 136725448 100%RHA-NA MS ERICA ASTRON EDDIE-ET 09/26/2004

BLK-J-RIDGE HB43 51

USA 63331914 100%RHA-NA

10/14/2006

PTA -888M -47F -26P 80%R
PTA -471NM -.05%F +.00%P100%US
PTA -2.6PL 3.18SCS -.4DPR -26P 80%R 8/2016

PTA +.05T# -.63UDC# +.01FLC# 38%R 8/2016

PTA -625M -42F -22P 58%R 8/2016 PTA -322NM -.07%F -.01%P PTA -1.3PL 3.06SCS +1.0DPR 11.5%DCE

BLK-J-RIDGE DRAMATIC 645 PTA -.41T# -.85UDC# -.19FLC# 18%R 8/2016 USA 62046256 100%RHA-NA

11/10/2004

* AGE X DAYS MILK DCRM % FAT % PRT DCRC

* 2-11 3 305 22650 97 4.1 937 3.1 705 90 PTA -484M -42F -20P 61%R 8/2016

* 4-02 3 302 26810 95 4.1 1104 3.0 796 88 PTA -288NM -.09%F -.02%P

* 8-02 3 267 26590 3.5 933 2.7 710 PTA -1.6PL 3.10SCS +1.3DPR 10.0%DCE
LIFE 1495 127220 3.7 4704 2.9 3669 PTA -.86T#-1.06UDC# -.39FLC# 33%R 8/2016

AGE X DAYS MILK DCRM % FAT %

* 1-11 3 305 18680 97 4.1 759 2.9 546 90 * 3-00 3 305 21760 98 4.0 880 2.9 622 91

4-02 3 305 22730 96 4.5 1013 2.7 615 86

* 5-02 3 112 9390 5.0 471 2.9 272

P7 PTPI

+1891

11/08/2013 FEMALE

08/20/2004

BLK-J-RIDGE MASSEY 1714-TW USA 72803719 100%RHA-NA

BLACKJACK RIDGE DAIRY 7500 G LAWRENCE RD

SANTA FE, TN 38482-3393 931/682-2221

+16P 48%R 8/2016 PTA +385M +6F

PTA +243NM -.03%F +.02%P

PTA +1.9PL 2.80SCS +.5DPR 7.3%DCE PTA +.41T# +.53UDC# +.50FLC# 33%R 8/2016

HD GTPI +1923G

50K GTPI

+1699G

PTPI +1277

AGE X DAYS MILK DCRM % FAT % PRT DCRC MASCOL-ET

* 1-08 3 299 20620 97 3.1 647 3.0 620 86 DEU 578891748 100%RHA-NA TV TL

GM 4/11 07/13/2000

Fresh 7-17-16

78 16 4.1 3.9

1-8 20,618 4.1 3.9

m.E 22,677

Bred 9-15-16 200H02828

+23P 99%R 8/2016 PTA +58M +29F

PTA +308NM +.10%F +.08%P 1%US
PTA +2.3PL 2.78SCS +.6DPR 8.2%DCE
PTA -.22T -.30UDC +.00FLC 98%R 8/2016

50K GTPI +1839G

COYNE-FARMS YELENA CRI-ET USA 61376428 100%RHA-NA TV 2-08 85 +VV+V GMD DOM

+20P 94%R 8/2016

PTA +670M +11F +20P PTA +234NM -.05%F +.00%P

PTA +2.8PL 2.85SCS +.2DPR 8.7%DCE

PTA -.32T +.06UDC +.19FLC 91%R 8/2016

AGE X DAYS MILK DCRM % FAT % PRT DCRC * 1-11 3 305 31610 102 3.6 1152 3.0 956 92 365 36930 102 3.6 1336 3.1 1129 92

50K GTPI ** 6-10 2 101 7250 3.4 245 2.6 191

+2288G -----

+1484

CO-OP BOSSIDE MASSEY-ET USA 63026939 100%RHA-NA TV TL TY TD 02/05/2007 GM 12/14

PTA +739M +44F +41P 99%R PTA +525NM +.06%F +.07%P 48%US +41P 99%R 8/2016

PTA +3.2PL 2.65SCS +.4DPR 6.6%DCE

PTA +.88T +1.30UDC +.86FLC 99%R 8/2016

BLK-J-RIDGE OUTBOUND 848 USA 69404680 100%RHA-NA

08/21/2010

PTA -8M# -10F# -10P# 39%R 8/2016 PTA -.2PL# 3.12SCS# +.2DPR# 8.4%DCE#

PTA -.07T# -.24UDC# +.14FLC# 32%R 8/2016

AGE X DAYS MILK DCRM % FAT % PRT DCRC * 4-04 3 305 32990 97 3.6 1202 2.9 950 90

SCHILLDALE OUTBOUND-ET

USA 134468987 100%RHA-NA TV TL TY

PTPI 4-11 87 VVVV 07/06/2003

> -8F -8P 99%R 8/2016 PTA +358M

PTA +12NM -.08%F -.07%P 20%US PTA +1.0PL 3.02SCS -.4DPR 8.9%DCE

PTA +1.35T +1.15UDC +1.58FLC 98%R 8/2016

BLK-J-RIDGE MACHOMAN 519 USA 61634997 100%RHA-NA

11/22/2003

-PTA -374M -11F-12P 58%R 8/2016

PTA -159NM +.01%F +.00%P

PTA -1.3PL 3.21SCS +.8DPR 7.9%DCE

PTA -1.48T#-1.63UDC#-1.31FLC# 31%R 8/2016

AGE X DAYS MILK DCRM % FAT % * 1-09 3 305 25780 97 4.1 1064 2.8 728 90

3-04 3 305 32270 97 4.2 1346 2.9 932 90

4-06 3 305 29350 97 4.6 1351 2.9 851 91

* 5-10 3 294 25940 97 3.9 1024 2.9 765 90 * 6-08 3 305 18100 97 4.2 752 3.2 586 89

LIFE 1929 153610 4.2 6448 3.0 4570

+1702G

PTPI

+1384

99% Registered Holstein Ancestry (RHA-NA)

PR PTPT

1715 11/11/2013 FEMALE

BLK-J-RIDGE FREDDIE 1715

USA 72803720 99%RHA-NA

BLACKJACK RIDGE DAIRY 7500 G LAWRENCE RD SANTA FE, TN 38482-3393 931/682-2221

PTA +319M +17F +12P 48%R 8/2016 PTA +240NM +.02%F +.01%P PTA +2.1PL 2.96SCS +1.4DPR 7.0%DCE

PTA +.26T# +.41UDC#+1.20FLC# 33%R 8/2016

HD GTPI O-BEE MANFRED JUSTICE-ET +1961G USA 122358313 100%RHA-NA TR TV TL TD

Fresh 9-27-16 97 16 4.3 3.9 1-10 21,856 3.9 3.2

7-07 94 EEEE GM 12/11 03/08/1998

 PTA
 +248M
 +40F
 +28P
 99%R
 8/P

 PTA
 +371NM
 +.12%F
 +.08%P
 60%US

 PTA
 +2.8PL
 2.85SCS
 +2.7DPR
 6.6%DCE
 +28P 99%R 8/2016 PTA -1.13T -1.30UDC +.17FLC 99%R 8/2016 50K GTPI

BADGER-BLUFF FLO FANNY-TW USA 51854015 98%RHA-NA

7-04 87 VEVVV DOM 12/30/2001

PTA +429M +2F +10P 86%R 8/2016 PTA +82NM -.05%F -.01%P PTA +1.4PL 3.13SCS +1.5DPR 10.1%DCE

PTA -.30T -.34UDC +.49FLC 81%R 8/2016

AGE X DAYS MILK DCRM % FAT % PRT DCRC *** 1-10 2 298 27800 100 3.8 1067 3.1 866 100 *** 2-10 2 329 35860 100 3.7 1332 3.1 1101 100 50K GTPI *** 3-10 2 305 39320 100 3.4 1352 3.0 1163 100 +2207G *** 5-11 2 329 34770 100 3.8 1313 2.9 996 100

BADGER-BLUFF FANNY FREDDIE USA 60996956 99%RHA-NA TV TL TY TD 10/31/2004 GM 12/14

LIFE 1703 176860 3.7 6603 3.0 5318 _____

+30F +26P 99%R 8/2016

PTA +460NM +.00%F +.00%P 74%US PTA +4.5PL 2.96SCS +3.6DPR 5.6%DCE

PTA +.40T +.57UDC +1.56FLC 99%R 8/2016 PTPI 6-07 94 EEEE 03/10/2004

50K GTPT +1933G WA-DEL HAYDEN-ET USA 135695137 100%RHA-NA TV TL TY TD

BLK-J-RIDGE HAYDEN 1176 USA 70759424 100%RHA-NA

10/31/2011

+18F# +6P# 35%R 8/2016

+1665

PTA +155M# PTA +.3PL# 2.96SCS# -1.7DPR# 8.9%DCE# PTA +.12T# +.25UDC# +.83FLC# 34%R 8/2016

AGE X DAYS MILK DCRM % FAT % PRT DCRC * 3-00 3 289 26970 94 3.5 956 3.0 796 87 * 3-11 3 116 11700 3.4 401 2.9 344

PTA +523M +31F +16P 99%R 8/2016 PTA +299NM +.04%F +.00%P 23%US PTA +3.2PL 2.67SCS -.3DPR 8.9%DCE PTA -.02T +.33UDC +1.40FLC 98%R 8/2016

BLK-J-RIDGE MILLION 690 USA 68578285 100%RHA-NA 10/31/2009

+4F# -5P# 40%R 8/2016 PTA -214M# --PTA -2.7PL# 3.25SCS# -3.0DPR# 8.9%DCE# PTA +.25T# +.16UDC# +.25FLC# 36%R 8/2016

AGE X DAYS MILK DCRM % FAT % PRT DCRC * 3-00 3 305 21590 85 3.7 809 3.0 650 79



50K GTPI

100% Registered Holstein Ancestry (RHA-NA)

PTPT

11/12/2013 FEMALE +1607

BLK-J-RIDGE HB 127 1717 USA 72803722 100%RHA-NA

BLACKJACK RIDGE DAIRY 7500 G LAWRENCE RD SANTA FE, TN 38482-3393 931/682-2221

PTA +200M +13F -1P 38%R 8/2016

PTA +46NM +.02%F -.03%P
PTA +1.1PL 3.10SCS -1.2DPR 9.3%DCE
PTA +.22T# +.01UDC# +.06FLC# 18%R 8/2016

Fresh 9-10-16 100 lb 2.7 3.0

1-10 20,174 3.8 2.9

HD GTPT SANDY-VALLEY BOLTON-ET +1911G USA 131823833 100%RHA-NA BY TV TL

5-11 90 EE+V GM 4/11 09/11/2001

+33P 99%R 8/2016 PTA +1340M +46F PTA +200NM -.01%F -.03%P 20%US PTA -.3PL 3.06SCS -4.0DPR 10.7%DCE

PTA +1.42T +1.46UDC +1.05FLC 99%R 8/2016

CTPI +1493 BLK-J-RIDGE FINLEY 89

USA 63331952 100%RHA-NA 12/20/2006 2-03 78 G+GGG

+0F +0P 56%R 8/2016 PTA -132M

PTA -132M +0F +0P 56%R 6/2016
PTA -13NM +.02%F +.01%P
PTA +.3PL 2.86SCS +.2DPR 12.1%DCE
PTA -.69T -1.08UDC -.53FLC 51%R 8/2016

AGE X DAYS MILK DCRM % FAT % PRT DCRC * 1-11 3 305 23040 97 4.6 1059 3.0 694 87 * 3-00 3 305 25900 97 4.6 1202 3.0 775 90 * 4-00 3 305 30280 95 4.5 1364 3.0 904 88 LIFE 1563 128660 4.3 5542 3.0 3894 +1707

BLK-J-RIDGE BOLTON HB127 USA 142273780 100%RHA-NA 01/15/2011

PTA +604M# +23F# +17P# 39%R 8/2016 PTA +.0PL# 2.96SCS# -1.9DPR#

PTA +.37T# +.19UDC# +.26FLC# 38%R 8/2016

EMERALD-ACR-SA T-BAXTER PTPI USA 132973942 100%RHA-NA B/R TV TL TY TD 04/07/2002 +1587

BLK-J-RIDGE BAXTER 361 USA 64860262 100%RHA-NA

03/21/2008 +8F

-9P 57%R 8/2016 +51M PTA +62NM +.02%F -.04%P PTA +1.8PL 3.08SCS -.6DPR 7.8%DCE

PTA +.06T# -.18UDC# -.15FLC# 33%R 8/2016

AGE X DAYS MILK DCRM % FAT % PRT DCRC

* 1-11 3 305 18760 97 4.5 842 3.0 568 89 * 2-11 3 305 26520 92 4.9 1307 3.1 817 84 PTA -725M

LIFE 1706 122550 4.3 5280 3.0 3625 _____
 PTA
 +1207M
 +48F
 +14F
 99%R
 8/

 PTA
 +292NM
 +.01%F
 -.08%P
 19%US

 PTA
 +3.1PL
 3.05SCS
 -2.5DPR
 7.7%DCE
 +14P 99%R 8/2016

PTA +.92T +.49UDC +1.02FLC 99%R 8/2016

PTPT +1287 BLK-J-RIDGE ITO 844 USA 62729544 100%RHA-NA

01/20/2006 -25F -28P 57%R 8/2016 PTA -173NM +.01%F -.02%P

-PTA -.2PL 3.06SCS +1.1DPR 8.0%DCE PTA -.80T# -.84UDC#-1.32FLC# 33%R 8/2016

AGE X DAYS MILK DCRM % FAT % PRT DCRC * 2-02 3 305 22600 97 4.2 959 2.8 633 90 ______

PTPI +1661

100% Registered Holstein Ancestry (RHA-NA)

PR PTPT

+1738

+1914 BLK-J-RIDGE SHAMELASS 1728

USA 72803733 100%RHA-NA

1728 11/22/2013 FEMALE

CHRIS W. BEARD 6233 BEARD RD SANTA FE, TN 38482-3401 931/682-2220

PTA +353M# +31F# +7P# 34%R 8/2016 PTA +2.3PL# 2.88SCS# +.4DPR# 6.8%DCE# PTA +.53T#+1.02UDC# +.11FLC# 33%R 8/2016

Fresh 9-23-16 103 16 4.5 3.4 1-10 19,354 4.4 3.5

HD GTPI ENSENADA TABOO PLANET-ET +2081G USA 60597003 100%RHA-NA TR TV TL TY TD 4-11 90 EEVV GM 12/13 03/03/2003

+46P 99%R 8/2016 +40F PTA +1622M PTA +1622M +40F +46F 99%R 8/2016 PTA +471NM -.07%F -.01%P 62%US PTA +5.1PL 3.04SCS -1.2DPR 6.8%DCE PTA +.58T +.34UDC -1.34FLC 99%R 8/2016

50K GTPI +1920G LADYS-MANOR RUBY D SHAWN-ET USA 62360741 100%RHA-NA TY

10/14/2005 5-04 90 EEVVE GMD DOM -6P 95%R 8/2016 PTA -278M +26F

PTA +205NM +.14%F +.01%P
PTA +2.3PL 2.78SCS -1.0DPR 6.4%DCE
PTA +1.74T +1.77UDC +1.46FLC 95%R 8/2016

*** 1-10 2 305 25140 100 4.5 1123 3.3 833 95 365 29690 100 4.5 1324 3.3 986 95

50K GTPI *** 4-04 2 305 33440 100 4.7 1561 3.1 1033 95 +2090G 365 37920 100 4.8 1808 3.2 1208 95 ______

LADYS-MANOR SHAMELESS-ET USA 68851115 100%RHA-NA TR TV TL TD 3-08 90 EEEV 09/07/2009

PTA +49M +44F +6P 99%R PTA +364NM +.15%F +.02%P100%US +6P 99%R 8/2016 PTA +3.1PL 2.78SCS +.8DPR 5.0%DCE

PTA +1.02T +1.71UDC +.60FLC 98%R 8/2016

BLK-J-RIDGE CADET 1211 USA 71113539 100%RHA-NA 12/03/2011

PTA +656M# +18F# +8P# 35%R 8/ PTA +1.5PL# 2.98SCS# -.1DPR# 8.5%DCE# +8P# 35%R 8/2016 PTA +.04T# +.32UDC# -.38FLC# 33%R 8/2016

AGE X DAYS MILK DCRM % FAT % PRT DCRC * 2-11 3 305 31150 95 4.2 1318 3.2 1003 89

50K GTPI +1819G BY-MY BLITZ CADET-ET BY-MY BLITZ CADEL-EL USA 60182858 100%RHA-NA TR TV TL TY TD PTPI 5-09 91 EEEV 05/04/2002

+2P 99%R 8/2016 PTA +715M +12F PTA +177NM -.05%F -.07%P 81%US PTA +3.6PL 2.85SCS +.7DPR 7.1%DCE PTA +.34T +.48UDC -.73FLC 99%R 8/2016

BLK-J-RIDGE RUFFIAN 731 USA 68578326 100%RHA-NA 11/28/2009

PTA -.7PL# 3.10SCS# -.8DPR# 9.8%DCE# PTA -.26T# +.16UDC# -.02FLC# 33%R 8/2016

> AGE X DAYS MILK DCRM % FAT % PRT DCRC * 3-01 3 305 21200 90 4.5 946 3.2 674 83

P5 PTPI

+1755M

1731 11/25/2013 FEMALE

BLK-J-RIDGE CHELIOS 1731 USA 72803736 100%RHA-NA

BLACKJACK RIDGE DAIRY 7500 G LAWRENCE RD SANTA FE, TN 38482-3393

931/682-2221

MACE YIELD EVALUATION

PTA -227M +22F +1P 49%R 8/2016 PTA +138NM +.11%F +.03%P

Fresh 9-8-16

PTA +1.9PL 2.94SCS -2.0DPR 8.4%DCE

109 16 4.3 2.7

PTA +.99T# +.67UDC#+1.11FLC# 33%R 8/2016

1-10 19,880 4.3 2.7

EMERALD-ACR-SA T-BAXTER

50K GTPI +1917G

USA 132973942 100%RHA-NA B/R TV TL TY TD 04/07/2002

PTA +1207M +48F +14P 99%R 8/2016

PTA +292NM +.01%F -.08%P 19%US PTA +3.1PL 3.05SCS -2.5DPR 7.7%DCE PTA +.92T +.49UDC +1.02FLC 99%R 8/2016

+1656G

CTPT

+1387

DOMICOLE G W SHELIVE-ET CAN 7817758 100%RHA-NA

2-03 87 VVVVV

03/01/2006

-20P 90%R 8/2016 PTA -1004M -8F

PTA -1004M -8F -20P 90%R 8/
PTA -99NM +.11%F +.04%P
PTA -.9PL 2.88SCS -1.7DPR 8.1%DCE

PTA +2.15T +1.87UDC +1.97FLC 89%R 8/2016

AGE X DAYS MILK DCRM % FAT % PRT DCRC

50K GTPT

+1976G

+1543

DOMICOLE CHELIOS-ET CAN 7927543 100%RHA-NA B/R TV TL TY TD

CAN 03Y VG 86

01/13/2008

+11P 99%R 8/2016

PTA +102M +41F +11P 99%R 8/
PTA +209NM +.14%F +.03%P 49%US
PTA +1.0PL 2.87SCS -4.3DPR 7.4%DCE

+5F

PTA +49NM +.09%F +.02%P PTA +2.6PL 3.04SCS +.4DPR 10.0%DCE

BLK-J-RIDGE SANCHO 390

PTA -473M

USA 64860291 100%RHA-NA

PTA +2.62T +1.91UDC +2.61FLC 98%R 8/2016

06/16/2008

PTA -.65T# -.57UDC# -.39FLC# 33%R 8/2016

+1553 VT-POND-VIEW LEE SANCHO-ET

VT-POND-V1EW LDD 211 USA 130110332 100%RHA-NA

PTPI 6-04 95 EEEE

03/17/2000

PTA -698M +16F -17P 97%R
PTA +26NM +.16%F +.02%P100%US
PTA +2.0PL 2.90SCS -.6DPR -17P 97%R 8/2016

PTA -.11T -.14UDC -.14FLC 87%R 8/2016

BLK-J-RIDGE WHITEY 287 USA 60568835 100%RHA-NA

03/05/2002 3-01 80 G+GG+

-10P 62%R 8/2016

AGE X DAYS MILK DCRM % FAT % PRT DCRC * 2-03 3 281 16150 97 4.7 767 3.3 529 88 PTA -234M -12F -.01%F -10P 62%R 8/2016

-.01%P 4-05 3 297 26180 88 3.9 1030 2.9 771 81 PTA -85NM -.01%F -.01%P 6-11 3 305 30660 97 3.7 1124 3.0 930 88 PTA +.6PL 3.16SCS +.4DPR 10.1%DCE

LIFE 1786 134100 4.3 5821 3.1 4187 PTA -1.18T -1.00UDC -.63FLC 45%R 8/2016

AGE X DAYS MILK DCRM % FAT %

* 2-09 3 305 22610 97 4.1 920 2.9 665 89 * 3-09 3 305 26420 97 4.2 1108 2.9 761 89

* 4-11 3 305 28190 97 4.3 1203 2.9 807 90



PTPI

+1406

1736 12/01/2013 FEMALE

BLK-J-RIDGE O-STYLE 1736 USA 72803741 100%RHA-NA

BLACKJACK RIDGE DAIRY 7500 G LAWRENCE RD SANTA FE, TN 38482-3393 931/682-2221

PTA +740M +10F +11P 47%R 8/2016 PTA +171NM -.06%F -.04%P PTA +2.0PL 3.08SCS +1.0DPR 7.1%DCE

PTA +.28T# +.06UDC# +.71FLC# 29%R 8/2016

Fresh 8-20-16 9116 27 27 1-10 24,412 3.9 3.0 m.E. 24,885

HD GTPI O-BEE MANFRED JUSTICE-ET +1961G USA 122358313 100%RHA-NA TR TV TL TD 7-07 94 EEEE GM 12/11 03/08/1998

PTA +248M +40F +28P 99%R 8/2016 PTA +371NM +.12%F +.08%P 60%US PTA +2.8PL 2.85SCS +2.7DPR 6.6%DCE PTA -1.13T -1.30UDC +.17FLC 99%R 8/2016 50K GTPI

KINGS-RANSOM TM DEVA CRI-ET USA 61089361 100%RHA-NA TY 4-00 88 EE+VV GMD DOM

10/23/2003

PTPI +1478

PTPT

+1347

PTA +1385M -3F +33P 93%R 8/2016 PTA +384NM -.19%F -.03%P PTA +5.5PL 2.92SCS +2.4DPR 6.2%DCE PTA +.46T +.92UDC -.60FLC 89%R 8/2016

AGE X DAYS MILK DCRM % FAT % PRT DCRC * 2-00 3 305 30220 102 2.7 817 3.0 892 92 * 3-02 3 305 36930 101 3.5 1281 2.9 1057 90 * 4-10 3 305 37230 100 2.8 1058 2.7 1019 97 365 43120 100 2.8 1206 2.8 1188 97 50K GTPI +2120G

CO-OP O-STYLE OMAN JUST-ET USA 137611441 100%RHA-NA TR TV TL TY

01/28/2006 GM 8/14

PTA +1483M +18F +34P 99%R 8/2016 PTA +406NM -.13%F -.04%P 98%US PTA +4.2PL 2.92SCS +2.1DPR 6.4%DCE PTA +.48T +.20UDC +1.28FLC 99%R 8/2016

BLK-J-RIDGE BELLE TOY 9 697 USA 68578292 100%RHA-NA 11/03/2009

PTA -49M# -16F# -16P# 23%R 8/2016 PTA -.7PL# 3.12SCS# -.5DPR# 8.8%DCE# PTA +.07T# -.09UDC# +.14FLC# 17%R 8/2016

AGE X DAYS MILK DCRM % FAT % PRT DCRC * 3-00 3 305 30370 85 3.5 1049 2.7 833 79 PTA +91M -28F -20P * 5-08 3 289 17270 96 3.1 528 2.7 461 91 PTA -212NM -.12%F -.08%P LIFE 1377 115420 3.4 3877 2.7 3097 PTA -.6PL 3.16SCS -1.2DPR 8.8%DCE _____PTA +.25T# +.06UDC# +.20FLC# 36%R 8/2016

LIFE 1418 147750 3.0 4475 3.0 4362

BLK-J-RIDGE TOYSTORY 9-ET USA 139891441 100%RHA-NA 09/13/2007

> PTA -188M# -3F# -11P# 33%R 8/2016 PTA -.8PL# 3.07SCS# +.2DPR# PTA -.11T# -.23UDC# +.08FLC# 32%R 8/2016

BLK-J-RIDGE BLITZ 202 USA 64860103 100%RHA-NA 09/10/2007

+91M -20P 59%R 8/2016

AGE X DAYS MILK DCRM % FAT % PRT DCRC * 2-01 3 305 15930 97 3.6 578 2.8 447 90 * 3-01 3 305 25830 97 4.4 1144 2.6 672 90

```
99% Registered Holstein Ancestry (RHA-I)
                                                                                                                        1737
                                                     P7 PTPI
                                                                                                      12/01/2013 FEMALE
                                                       +1875
BLK-J-RIDGE FAME 1737
                                                               BLACKJACK RIDGE DAIRY
USA 72803742 99%RHA-I
                                                               7500 G LAWRENCE RD
                                                               SANTA FE, TN 38482-3393
PTA +842M +32F +26P
PTA +245NM +.00%F +.00%P
                            +26P 46%R 8/2016
                                                               931/682-2221
PTA +1.4PL 3.16SCS +.2DPR 7.0%DCE
PTA +.02T# -.26UDC# -.10FLC# 33%R 8/2016
                                                                                                                  50K GTPI
                                                                                                                     +2052G
                                                              UFM-DUBS SHERAC-ET
 Fresh 9-8-16
                                                              USA 65780183 100%RHA-NA TV TL TY TD
                                                                3-07 86 VVEV 06/18/2009
 9716 3,2 3,2
                                                              PTA +450M +13F +30P 99%R
PTA +335NM -.02%F +.06%P 90%US
                                                                                  +13F +30P 99%R 8/2016
                                                              PTA +4.1PL 3.01SCS +2.6DPR 5.7%DCE
PTA +.40T +.33UDC -.22FLC 97%R 8/2016
1-9 23,069 3.9 3.1
                                                                                                                  50K GTPI
                                                                                                                     +2043G
                                                               NO-FLA PLANET 27035-ET
                                                               840003006777942 99%RHA-I
                                                                  3-07 83 +V+++
                                                                                                 10/14/2009
                                                               PTA +642M +34F +34P 86%R 8/2016
PTA +447NM +.04%F +.05%P
PTA +5.5PL 2.90SCS +1.9DPR 6.3%DCE
                                                               PTA -.41T -.97UDC -1.07FLC 81%R 8/2016
                                                                      AGE X DAYS MILK DCRM % FAT % PRT DCRC
                                                    * 1-11 3 305 22460 102 3.8 848 3.1 698 90

* 3-01 3 305 29430 102 4.0 1180 3.2 930 91

50K GTPI * 4-05 3 305 34560 102 3.8 1328 3.2 1094 90

+2163G LIFE 1332 116470 4.1 4743 3.3 3816
                                                P9 50K GTPI
NO-FLA FAME-ET
840003008608641 99%RHA-I TV TL TY
                 07/21/2011
PTA +1191M +45F +43P 92%R 8/
PTA +504NM +.00%F +.03%P100%US
PTA +5.2PL 3.08SCS +2.3DPR 5.4%DCE
                             +43P 92%R 8/2016
                                                                                                                   50K GTPI
                                                                                                                        +1739G
                                                                GILLETTE WHITEFACE-ETS
                                                         CAN 8932164 100%RHA-NA TY
PTA -.17T -.66UDC -.58FLC 86%R 8/2016
                                                                                  05/02/2007
                                                        PTPI
BLK-J-RIDGE WHITEFACE 684
                                                       +1433

        PTA
        +1224M
        +20F
        +19P
        98%R
        8/P

        PTA
        +68NM
        -.09%F
        -.07%P
        75%US

        PTA
        -1.1PL
        3.28SCS
        -3.7DPR
        8.5%DCE

                                                                                            +19P 98%R 8/2016
USA 68578279 100%RHA-NA
                                 10/28/2009
   2-04 79 G+++G
                                                               PTA +1.51T +1.49UDC +.72FLC 96%R 8/2016
PTA +199M# -6F# -1P# 39%R 8/2016
                                                                                                                           PTPI
PTA -2.6PL# 3.15SCS# -2.4DPR# 9.2%DCE#
PTA +.21T +.15UDC +.39FLC 45%R 8/2016
                                                               BLK-J-RIDGE STRAW LEE 810
                                                                                                                       +1152
                                                               USA 62729510 100%RHA-NA
  AGE X DAYS MILK DCRM % FAT % PRT DCRC
* 5-02 3 305 32890 97 3.5 1146 2.9 960 90
                                                                                    11/15/2005
                                                                                            -20P 58%R 8/2016
                                                                                 -31F
                                                               PTA -827M
       LIFE 1426 124540 3.8 4748 2.9 3644
                                                              -TIA -32/M -31F -20F 30%K 67

-PTA -341NM +.00%F +.02%P

PTA -4.0PL 3.01SCS -1.0DPR 9.9%DCE
                                                               PTA -.79T# -.88UDC# -.65FLC# 18%R 8/2016
```

AGE X DAYS MILK DCRM % FAT % PRT DCRC * 2-05 3 305 22800 97 3.7 839 2.9 667 90 * 3-11 3 305 22670 97 3.9 894 3.1 702 90 * 4-11 3 278 28490 97 4.0 1153 2.9 819 90 LIFE 1451 111810 3.9 4358 3.0 3378



P8 PTPI

+2003M

1785 01/16/2014 FEMALE

BLK-J-RIDGE PLANET 1785 USA 72803790 99%RHA-I

BLACKJACK RIDGE DATRY 7500 G LAWRENCE RD SANTA FE, TN 38482-3393 931/682-2221

PTA +1328M# +31F# +34P# 34%R 8/2016 PTA +4.2PL# 2.95SCS# -.4DPR# 6.8%DCE#

MACE TYPE EVALUATION

PTA +.45T# +.18UDC# -.80FLC# 33%R 8/2016

HD GTPI ROSE-BAUM TABOO-ET +1506G

USA 17121203 100%RHA-NA TV TL 7-01 87 EVV+ GM 8/05

100 lb 2.9 3.0

Fresh 7-12-16

m.E 29,520

Bred 9-13-16 200HO 3829

+5F +3P 99%R 8/2016 PTA +6M PTA +21NM +.02%F +.01%P 62%US PTA +.4PL 2.89SCS -1.5DPR 7.9%DCE PTA -.92T -.94UDC -1.82FLC 99%R 8/2016

PLUSHANSKI AMEL PATTY-ET

USA 130161039 100%RHA-NA TV 9-05 93 EEEEE 3E GMD DOM +1784G

50K GTPI +2066G

PTPI

+1781M

11/20/1998

+31P 94%R 8/2016 PTA +1480M +13F

PTA +270NM -.15%F -.05%P

PTA +4.3PL 2.86SCS -1.0DPR 7.9%DCE

PTA -.35T -.99UDC -.75FLC 94%R 8/2016

AGE X DAYS MILK DCRM % FAT % PRT DCRC

** 2-03 2 365 38133 100 3.5 1340 2.9 1095 100 ** 4-09 2 365 44880 99 3.3 1468 2.9 1295 99 HD GTPI *** 6-10 2 365 46120 100 3.2 1494 2.7 1239 100 +2081G *** 8-11 2 365 49670 100 3.1 1555 2.6 1299 100

ENSENADA TABOO PLANET-ET USA 60597003 100%RHA-NA TR TV TL TY TD

4-11 90 EEVV GM 12/13 03/03/2003

LIFE 2614 256020 3.3 8356 2.9 7325

+40F +46P 99%R 8/2016 PTA +1622M PTA +471NM -.07%F -.01%P 62%US PTA +5.1PL 3.04SCS -1.2DPR 6.8%DCE

PTA +.58T +.34UDC -1.34FLC 99%R 8/2016

CLEAR-ECHO ALTAR2-ET CLEAR-ECHO ALIANZ DI USA 62916235 99%RHA-I TV TL TY TD PTPI GM 8/12 07/30/2006

BLK-J-RIDGE R2 1199 USA 70759447 99%RHA-I

+1927M

PTA +1253M +26F +23P 99%R PTA +402NM -.07%F -.05%P 32%US +23P 99%R 8/2016

PTA +4.5PL 2.64SCS +1.9DPR 6.0%DCE PTA +.22T -.21UDC +.16FLC 98%R 8/2016

PTA +1034M# +21F# +22P# 35%R 8/2016 PTA +3.3PL# 2.86SCS# +.5DPR# 6.7%DCE# MACE TYPE EVALUATION

11/22/2011

PTA +.31T# +.01UDC# -.26FLC# 33%R 8/2016

BLK-J-RIDGE PLANET 769 USA 68578364 98%RHA-NA

01/23/2010

AGE X DAYS MILK DCRM % FAT % PRT DCRC

* 3-03 3 305 26220 97 3.3 857 3.1 815 90 PTA +814M# +15F# +21P# 40%R 8/2016 ----PTA +2.1PL# 3.08SCS# -1.0DPR# 7.4%DCE#

MACE TYPE EVALUATION

PTA +.40T# +.23UDC# -.68FLC# 32%R 8/2016

AGE X DAYS MILK DCRM % FAT % PRT DCRC * 2-11 3 305 28370 91 3.7 1057 3.0 853 84

4-11 3 305 33090 97 3.6 1198 3.2 1048 90 LIFE 1455 134760 3.7 4960 3.1 4135 ______

PTPI

01/29/2014 FEMALE

BLK-J-RIDGE MIZZOU 1795 USA 72803800 100%RHA-NA +1744

+1467

BLACKJACK RIDGE DAIRY 7500 G LAWRENCE RD SANTA FE, TN 38482-3393 931/682-2221

PTA +639M# +28F# +12P# 34%R 8/2016 PTA -.4PL# 3.05SCS# -2.5DPR# 7.5%DCE# PTA +.89T# +.53UDC# +.66FLC# 32%R 8/2016

Fresh 8-21-16

m.E. 26,209

50K GTPI EMERALD-ACR-SA T-BAXTER USA 132973942 100%RHA-NA B/R TV TL TY TD 04/07/2002

PTA +1207M +48F +14P 99%R 8/2016 PTA +292NM +.01%F -.08%P 19%US PTA +3.1PL 3.05SCS -2.5DPR 7.7%DCE PTA +.92T +.49UDC +1.02FLC 99%R 8/2016 IMP GTPI

MS HEARTBEAT JM MAGGIE MAE USA 133912027 100%RHA-NA TV TL 6-08 92 EEEEE 2E GMD DOM

03/24/2003

+1814G

HD GTPI

+1548G

PTPI

+1395

-12P 89%R 8/2016 PTA -277M +30F PTA +58NM +.15%F -.01%P PTA +.6PL 2.99SCS +.8DPR 9.6%DCE PTA +1.89T +.69UDC +1.14FLC 89%R 8/2016

AGE X DAYS MILK DCRM % FAT % PRT DCRC *** 2-00 2 296 26910 93 4.5 1215 3.1 830 93 ** 2-11 2 305 33150 92 5.1 1704 3.0 1006 92X OK GTPI 365 37070 92 5.1 1887 3.1 1136 92 +2016G *** 5-02 2 365 36420 98 4.5 1622 2.9 1068 98 50K GTPI LIFE 1625 143570 4.6 6608 3.1 4496

FOXBERRY BAX MIZZOU-ET USA 139058925 100%RHA-NA TR TV TL TY TD 01/07/2008 6-06 92 EEEV

+56F +15P 98%R 8/2016 PTA +696M

PTA +307NM +.11%F -.02%P 97%US
PTA +2.5PL 3.10SCS -1.9DPR 6.3%DCE
PTA +1.69T +.98UDC +1.18FLC 93%R 8/2016

BLK-J-RIDGE BW MARSHALL 994 USA 69828110 100%RHA-NA 02/03/2011

-1F# +8P# 39%R 8/2016 PTA +582M# PTA -3.3PL# 3.00SCS# -3.0DPR# 8.7%DCE# PTA +.09T# +.08UDC# +.13FLC# 33%R 8/2016

AGE X DAYS MILK DCRM % FAT % PRT DCRC * 1-10 3 305 25230 89 3.4 850 2.8 698 82 4-03 3 155 18440 2.9 533 2.6 473

MARA-THON BW MARSHALL-ET USA 2290977 100%RHA-NA TV TL

PTPI 5-04 86 VEV+ GM 1/08 03/24/1995

 PTA
 +798M
 +2F
 +12P
 99%R
 8/2016

 PTA
 -94NM
 -.10%F
 -.05%P
 95%US
 95%US
 PTA
 -2.8PL
 2.98SCS
 -3.3DPR
 8.3%DCE
 8.3%DCE
 PTA
 +.60T
 +.41UDC
 +1.19FLC
 99%R
 8/2016

BLK-J-RIDGE EVIDENT 90 USA 63331953 100%RHA-NA 12/21/2006

PTA +366M -4F +4P 56%R 8/2016

--PTA -148NM -.06%F -.03%P PTA -3.7PL 3.02SCS -2.6DPR 9.1%DCE PTA -.43T# -.25UDC# -.93FLC# 34%R 8/2016

* 1-11 3 296 26050 97 3.7 968 2.7 703 87 PRT DCRC * 2-11 3 305 26590 98 4.2 1107 2.8 748 91 * 4-01 3 280 32610 94 4.0 1298 2.8 900 86

+1890

03/19/2014 FEMALE

BLK-J-RIDGE LINTEL 1835 USA 73416173 100%RHA-NA

CHRIS W. BEARD 6233 BEARD RD

SANTA FE, TN 38482-3401

931/682-2220

PTA +989M# +33F# +24P# 33%R 8/2016 PTA +.7PL# 3.05SCS# -1.2DPR# 8.9%DCE#

PTA +1.05T# +.58UDC# +.58FLC# 31%R 8/2016

Fresh 7-17-16

77 16 3.8 3.4

M.E 24,079

Bred 9-29-16 74011314

HD GTPI FLEVO GENETICS SNOWMAN-ET +2196G

NLD 388965513 100%RHA-NA TV TL GM 12/14 01/14/2005

PTA +1894M +49F +55P 99%R PTA +403NM -.08%F -.01%P 13%US PTA +.8PL 2.77SCS -1.5DPR +55P 99%R 8/2016

PTA +1.41T +.69UDC +1.82FLC 99%R 8/2016

50K GTPI

HD GTPI

+1751G

SNOWDAME PLANET LAUREN-ET CAN 10896140 100%RHA-NA

09/01/2009 3-05 86 EVV+V

PTA +1151M +18F +25P 83%R 8/2016 PTA +292NM -.09%F -.04%P PTA +3.2PL 3.01SCS +.1DPR 7.2%DCE

PTA +1.43T +1.09UDC -.20FLC 84%R 8/2016

+2131G

HAPPYDANNY LINTEL-ET USA 70840556 100%RHA-NA TY

02/10/2012

PTA +1829M +29F +46P 92%R 8/2016

PTA +345NM -.14%F -.03%P100%US PTA +2.0PL 2.94SCS -.6DPR 7.5%DCE

PTA +1.76T +.94UDC +.80FLC 89%R 8/2016

BLK-J-RIDGE ALEXANDER 915 USA 69828031 100%RHA-NA

10/25/2010

+37F# +1P# 40%R 8/2016 PTA +149M#

PTA -.7PL# 3.15SCS# -1.7DPR#10.2%DCE#

PTA +.34T# +.21UDC# +.36FLC# 34%R 8/2016

AGE X DAYS MILK DCRM % FAT % PRT DCRC

2-01 3 305 27880 87 3.6 1015 2.8 794 80 4-05 3 305 28690 97 4.0 1160 3.1 878 90 PTA +134M +22F +0P 62%R 8/2016

LIFE 1182 102960 4.0 4125 3.0 3079

P8 50K GTPI

+1643

GOLDEN-OAKS ST ALEXANDER-ET

GOLDEN-OAKS ST ALEXANDER-EL USA 61133837 100%RHA-NA TR TV TL TY TD PTPI 8-02 94 EEEE 06/19/2003

> +2P 99%R 8/2016 FIA +103M +51F +2P 99%R 8.
>
> PTA +132NM +.16%F -.01%P 51%US
>
> PTA -.5PL 3.08SCS -3.1DPR 9.2%DCE PTA +163M +51F

PTA +1.04T +.49UDC +.87FLC 99%R 8/2016

PTPI BLK-J-RIDGE AIRRAID 286 +1533

USA 64860187 100%RHA-NA

12/09/2007

PTA -19NM +.06%F -.02%P -PTA -.9PL 3.22SCS -.3DPR 11.1%DCE --PTA

PTA -.36T# -.08UDC# -.15FLC# 36%R 8/2016

AGE X DAYS MILK DCRM % FAT % PRT DCRC 1-11 3 289 23490 97 4.1 965 2.9 673 90

* 2-10 3 305 29540 97 4.6 1364 2.9 855 90



50K GTPI

+1715G

PTPI

50K GTPI +1788G

PTPI

+1440

+1643

100% Registered Holstein Ancestry (RHA-NA)

PTPT +1648

1844 04/11/2014 FEMALE

BLK-J-RIDGE HB159 1844 USA 73416182 100%RHA-NA

BLACKJACK RIDGE DAIRY 7500 G LAWRENCE RD SANTA FE, TN 38482-3393 931/682-2221

PTA +105M# -1F# +4P# 20%R 8/
PTA -.3PL# 2.92SCS# -.2DPR# 8.2%DCE# +4P# 20%R 8/2016 PTA +.34T# +.40UDC# +.24FLC# 16%R 8/2016

Fresh 7-10-16 2.7 2.4

29,144 m.E

Bred 9-8-16 2001102792

R-E-W SEAVER-ET USA 137012381 100%RHA-NA TY 12/08/2005

-28F -2P 99%R 8/2016 PTA -479M PTA -77NM -.04%F +.05%P 6%US PTA -.3PL 2.72SCS -.7DPR 8.2%DCE PTA +1.98T +1.67UDC +1.65FLC 98%R 8/2016

BLK-J-RIDGE TOYSTORY 185-ET USA 63853170 100%RHA-NA 09/01/2007

HONEYCREST RUFFIAN-ET

PTA +1057M

PTPI USA 132135953 100%RHA-NA TV TL TY

+114M +2P 60%R 8/2016 +4F РТА +52NM +.00%F -.01%P PTA PTA +1.0PL 3.06SCS +.7DPR 7.7%DCE PTA -.11T# -.23UDC# +.08FLC# 32%R 8/2016

AGE X DAYS MILK DCRM % FAT % PRT DCRC * 2-01 3 305 25810 97 3.9 998 3.2 814 90 * 3-01 3 305 25600 97 4.8 1232 2.8 728 88 * 5-11 3 305 31200 87 3.6 1111 2.9 920 80 ртрт * 7-00 3 305 32700 91 3.8 1238 2.9 964 84 LIFE 1940 181580 3.9 7127 3.0 5495

11/09/2001

+25F

PTA +1057M +25F +28P 99%R 8/
PTA +159NM -.05%F -.01%P 56%US
PTA -.4PL 2.98SCS -1.2DPR 8.5%DCE

BLK-J-RIDGE SEAVER HB159 USA 142273799 100%RHA-NA 09/29/2011

+OP# 40%R 8/2016 PTA -183M# -12F# +0P# PTA +.4PL# 2.89SCS# +.0DPR#

PTA +.94T# +.72UDC# +.87FLC# 33%R 8/2016

BLK-J-RIDGE RUFFIAN 728 USA 68578323 100%RHA-NA 11/27/2009

+7P# 40%R 8/2016

PTA -.27T# +.08UDC# -.40FLC# 32%R 8/2016

PTA +392M# +10F# +7P# 40%R 8/ PTA -.9PL# 2.95SCS# -.3DPR# 8.4%DCE#

BLK-J-RIDGE TOYSTORY 295-ET AGE X DAYS MILK DCRM % FAT % PRT DCRC USA 64860196 100%RHA-NA * 5-03 3 305 31780 97 3.3 1048 3.0 951 90 12/30/2 12/30/2007

+1613

LIFE 1130 102750 3.7 3791 2.9 3017

-14P 61%R 8/2016 ---PTA -274M -5F -14P 61%R 8, PTA -105NM +.02%F -.02%P PTA -1.4PL 2.92SCS +.7DPR 8.2%DCE -5F

PTA -.16T +.39UDC +.11FLC 97%R 8/2016

PTA -.37T# -.23UDC# -.90FLC# 31%R 8/2016

AGE X DAYS MILK DCRM % FAT % * 1-10 3 305 23550 97 3.8 898 2.8 658 91 * 2-10 3 305 19780 97 4.7 921 2.9 580 90 * 5-00 3 305 27490 91 3.8 1032 2.7 729 84 LIFE 1592 128700 3.7 4782 2.7 3508

+28P 99%R 8/2016

+1715G

PRT DCRC

+1880G

CTPI +1262

01/03/2000

100% Registered Holstein Ancestry (RHA-NA)

PTPI

+1566

1847 04/20/2014 FEMALE

BLK-J-RIDGE MATHEW 1847 USA 73416185 100%RHA-NA

JACOB BEARD 7500 GORDON LAWRENCE RD SANTA FE, TN 38482-3393 931/682-2200

-9F# -2P# 35%R 8/2016 PTA -45M# PTA +.1PL# 2.85SCS# -1.1DPR# 7.9%DCE#

PTA +1.55T# +.96UDC#+1.38FLC# 34%R 8/2016

Fresh 7-14-16 100 lb 3.0 2.6 m.E 29,480

Bred 9-22-16 74011477

50K GTPI +1927G MAPLE-DOWNS-I G W ATWOOD-ET CAN 8956379 100%RHA-NA TR TV TL TY TD 4-06 90 EE+V 02/24/2007

PTA -26M +30F +3P 99%R 8/2016 PTA +81NM +.12%F +.02%P 54%US PTA -.1PL 3.04SCS -3.0DPR 9.9%DCE PTA +3.65T +2.58UDC +2.83FLC 99%R 8/2016 IMP GTPI

GIL-GAR SHOTTLE MAI-TAI USA 52822930 100%RHA-NA 6-03 88 EVGVV DOM

07/18/2006

PTA +599M -15F +7P 86%R 8/2016 +5NM -.14%F -.04%P +.0PL 2.76SCS -.4DPR 7.7%DCE PTA +5NM РТА PTA +.97T +.48UDC +1.05FLC 84%R 8/2016

AGE X DAYS MILK DCRM % FAT % *** 1-11 2 365 29040 95 3.7 1087 3.2 926 95 *** 3-10 3 337 28450 93 4.6 1306 3.4 979 93

50K GTPI ** 5-11 3 292 32460 88 3.4 1119 2.9 957 88

+1844G ** 6-11 3 365 38790 88 3.3 1296 2.9 1123 88

LIFE 1766 166180 3.6 6064 3.1 5142

GIL-GAR MATHEW USA 56496043 100%RHA~NA 05/18/2010

-1F +10P 95%R 8/2016 PTA +105NM -.08%F -.03%P100%US PTA +1.1PL 2.80SCS -1.7DPR 7.8%DCE PTA +2.05T +1.26UDC +1.63FLC 91%R 8/2016

PLAIN-O GOLDWYN KATRYN-ET USA 69745967 100%RHA-NA 10/19/2010

PTA -659M# -16F# -13P# 46%R 8/2016 PTA -.9PL# 2.89SCS# -.4DPR# 7.9%DCE# PTA +1.05T# +.66UDC#+1.13FLC# 45%R 8/2016

AGE X DAYS MILK DCRM % FAT % PRT DCRC * 2-00 3 305 20790 84 3.8 791 2.9 603 78

50K GTPI BRAEDALE GOLDWYN

CAN 10705608 100%RHA-NA TV TL TY PTPI CAN 08Y GP 84 GM 12/11

> -358M +13F +1P 99%R 8/2016 PTA +124NM +.10%F +.05%P 9%US PTA -.2PL 2.74SCS -.7DPR 6.1%DCE PTA +1.79T +1.51UDC +1.49FLC 99%R 8/2016

MAHONEY DURHAM KATLYN USA 51253130 100%RHA-NA

03/02/2002 6-01 93 EEEEE 2E

----PTA -960M -44F -26P 85%R 8/2016 PTA -316NM -.03%F +.01%P PTA -1.6PL 3.04SCS +.0DPR 9.6%DCE PTA +.30T -.20UDC +.77FLC 82%R 8/2016

AGE X DAYS MILK DCRM % FAT % PRT DCRC 2-02 2 305 17700 95 3.5 623 3.2 558 95 365 20550 95 3.5 729 3.2 661 95 3-04 2 305 19950 95 3.2 641 3.2 633 95 318 20410 95 3.2 658 3.2 650 95 *** 4-04 2 305 21600 95 3.5 751 3.1 667 95 314 21850 95 3.5 760 3.1 676 95 4** 5-04 2 305 19010 95 3.7 710 3.1 586 95 365 21680 95 3.7 806 3.1 673 95

ALL-AMERICAN JR 3Y COW 2005 RESERVE ALL-AMERICAN JR 2Y COW 2004 1st INTERNATIONAL JR 3Y COW 2005 3rd INTERNATIONAL 4Y COW 2006



+1624G

+1851G

PTPI

100% Registered Holstein Ancestry (RHA-NA)

PTPT

05/01/2014 FEMALE

BLK-J-RIDGE ATLANTIC 1850 USA 73416188 100%RHA-NA

+1768 BLACKJACK RIDGE DAIRY 7500 G LAWRENCE RD

SANTA FE, TN 38482-3393 931/682-2221

PTA +155M# -6F# +0P# 35%R 8/2016 PTA +1.7PL# 2.93SCS# +.6DPR# 8.4%DCE# PTA +1.09T#+1.07UDC# +.95FLC# 33%R 8/2016

Fresh 6-27-16

9416 3.0 2.8

m.E 28,409

Bred 10-2-16 200402770

50K GTPT BRAEDALE GOLDWYN +1880G CAN 10705608 100%RHA-NA TV TL TY 01/03/2000 CAN 08Y GP 84 GM 12/11

+1P 99%R 8/2016 PTA -358M +13F PTA +124NM +.10%F +.05%P 9%US
PTA -.2PL 2.74SCS -.7DPR 6.1%DCE
PTA +1.79T +1.51UDC +1.49FLC 99%R 8/2016

IMP GTPI

MD-DELIGHT DURHAM ATLEE-ET USA 131704103 100%RHA-NA

09/11/2001 4-06 92 EEEEE GMD DOM

PTA -139NM +.06%F +.00%P
PTA -1.5PL 3.02SCS -1.9DPR 10.3%DCE -17P 93%R 8/2016

PTA +2.53T +2.24UDC +1.98FLC 92%R 8/2016

AGE X DAYS MILK DCRM % FAT % PRT DCRC * 2-08 2 365 32520 92 4.3 1400 3.1 1013 92 *** 3-11 2 305 33700 94 5.7 1916 3.0 1021 94X 50K GTPI 2ND NY FAT 365 38290 94 5.5 2091 3.1 1177 94X

+1789G

CAN 8956383 100%RHA-NA TR TV TL TY TD 3RD NY FAT 4-05 88 VEVV 03/06/2007

ALL-AMERICAN SR 3Y COW 2005 -1P 99%R 8/2016 1st INTERNATIONAL SR 3Y & R I CH 2005 PTA +323M -17F PTA +6NM -.11%F -.04%P 89%US 50K GTPI

PTA +1.6PL 2.87SCS +.3DPR 8.3%DCE JUNIPER DIGITAL ATTACK-ET PTA +1.93T +1.76UDC +1.33FLC 99%R 8/2016 USA 65353756 100%RHA-NA TV TL PTPI 12/01/2008

BLK-J-RIDGE ATTACK 1305 +1741

USA 71503037 100%RHA-NA 05/18/2012

MAPLE-DOWNS-I G W ATLANTIC-ET

+1P# 39%R 8/2016 PTA -14M# +5F# PTA -14M# +5F# +1P# 39%R 8/
PTA +1.8PL# 2.99SCS# +.8DPR# 8.5%DCE# PTA +.24T# +.38UDC# +.56FLC# 32%R 8/2016 PTA -470M -2F -2P 95%R PTA +234NM +.06%F +.04%P100%US -2P 95%R 8/2016 PTA +5.2PL 2.83SCS +3.5DPR 9.2%DCE

PTA -.28T +.23UDC +.50FLC 92%R 8/2016 +1615 BLK-J-RIDGE BAXTER 435

USA 65984578 100%RHA-NA 09/24/2008

PTA +442M +11F +3P 59%R 8/2016 -.04%P -.02%F PTA +0NM PTA -1.6PL 3.14SCS -2.0DPR 7.8%DCE

PTA +.76T# +.52UDC# +.61FLC# 37%R 8/2016

AGE X DAYS MILK DCRM % FAT % * 2-01 3 305 24450 97 4.7 1137 2.8 685 90 * 4-07 3 305 28190 94 3.4 962 2.6 732 87 * 5-10 3 305 32400 87 3.0 979 2.6 855 81

LIFE 1545 129060 3.6 4670 2.7 3537

PTPI +1389

1852 05/02/2014 FEMALE

50K GTPI

+1715G

PTPI

+1643

50K GTPI

CTPT

+971

+1157G

BLK-J-RIDGE HB159 1852 USA 73416190 100%RHA-NA

RENEE BEARD 7500 G LAWRENCE RD

SANTA FE, TN 38482-3393 931/682-2220

PTA -206M# -20F# -11P# 25%R 8/2016 PTA -.2PL# 3.04SCS# +.6DPR# 9.4%DCE# PTA -.44T# -.79UDC# -.38FLC# 17%R 8/2016

Fresh 7-2-16 78 16 3.4 2.8

M.E. 25,557

Bred 9-15-16 200 HO 10457 BLK-J-RIDGE TOYSTORY 185-ET

R-E-W SEAVER-ET USA 137012381 100%RHA-NA TY

-2P 99%R 8/2016 PTA -479M -28F

12/08/2005

PTA -479M -28F -2F 995K 6/2016 PTA -77NM -.04%F +.05%P 6%US PTA -.3PL 2.72SCS -.7DPR 8.2%DCE PTA +1.98T +1.67UDC +1.65FLC 98%R 8/2016

USA 63853170 100%RHA-NA 09/01/2007

+2P 60%R 8/2016 PTA +114M +4F PTA +52NM +.00%F -.01%P PTA +1.0PL 3.06SCS +.7DPR 7.7%DCE PTA -.11T# -.23UDC# +.08FLC# 32%R 8/2016

AGE X DAYS MILK DCRM % FAT % PRT DCRC * 2-01 3 305 25810 97 3.9 998 3.2 814 90 * 3-01 3 305 25600 97 4.8 1232 2.8 728 88 * 5-11 3 305 31200 87 3.6 1111 2.9 920 80 * 7-00 3 305 32700 91 3.8 1238 2.9 964 84 PTPI +1679 LIFE 1940 181580 3.9 7127 3.0 5495

JO-WAL CUBBY METRO-ET

PTPI USA 2191266 100%RHA-NA TV TL

+1103 8-04 94 EEEE

-77M

PTA

BLK-J-RIDGE SEAVER HB159 USA 142273799 100%RHA-NA 09/29/2011

PTA -183M# -12F# +0P# 40%R 8/2016

PTA +.4PL# 2.89SCS# +.0DPR#

PTA +.94T# +.72UDC# +.87FLC# 33%R 8/2016

BLK-J-RIDGE METRO 502 USA 61634980 100%RHA-NA 11/04/2003

-22P 58%R 8/2016 -28F PTA -229M PTA -283NM -.07%F -.06%P PTA -.7PL 3.19SCS +1.1DPR 10.7%DCE

PTA -1.82T#-2.29UDC#-1.62FLC# 36%R 8/2016

AGE X DAYS MILK DCRM % FAT % PRT DCRC 2-05 80 F+GGV * 1-11 3 305 24670 97 3.8 940 2.5 629 90 3-10 3 305 24680 97 3.7 914 2.7 663 90 PTA -586M -30F -37F 62%R 8/2016 4-10 3 305 24960 98 3.3 830 2.4 611 90 PTA -391NM -.03%F -.07%P 5-10 3 305 21160 97 3.3 697 2.7 567 90 PTA -2.0PL 3.18SCS +.8DPR 11.0%DCE

* 5-10 3 305 21160 97 3.3 697 2.7 567 90 7-01 3 305 28670 96 3.7 1063 2.6 752 89 PTA -1.98T -1.92UDC -2.52FLC 46%R 8/2016 9-01 3 305 23010 87 3.5 794 2.7 622 81 LIFE 2627 203300 3.4 6925 2.6 5284

BLK-J-RIDGE BILLIJO CREAMY USA 15982847 100%RHA-NA

10/19/1995

PTA -293NM -.06%F -.03%P 46%US PTA -1.7PL 3.24SCS +.6DPR 10.8%DCE PTA -1.65T -2.66UDC -.72FLC 99%R 8/2016

PRT DCRC

AGE X DAYS MILK DCRM % FAT % PRT DCRC
* 1-11 3 305 24730 93 3.8 939 2.5 627 87
* 3-02 3 305 28430 92 4.5 1277 2.6 729 89 * 4-02 3 305 25190 91 4.4 1102 2.7 673 90 * 5-10 3 305 28320 93 3.8 1065 2.5 709 87 * 6-09 3 305 15710 97 3.6 570 2.7 432 90 LIFE 1776 132590 4.0 5360 2.6 3472

01/25/1992

-18F -10P 99%R 8/2016



1853

50K GTPI

+1393G

PTPI

+1416

05/03/2014 FEMALE

93% Registered Holstein Ancestry (RHA-NA) P5 PTPI

+1860

BLK-J-RIDGE ADAIR 1853

USA 73416191 93%RHA-NA

BLACKJACK RIDGE DAIRY 7500 G LAWRENCE RD SANTA FE, TN 38482-3393 931/682-2221

PTA -35M# +15F# +7P# 39%R 8/2016 PTA +.6PL# 3.01SCS# +.6DPR# 7.3%DCE# PTA +1.07T#+1.22UDC# +.44FLC# 30%R 8/2016

Fresh 6-27-16 78 lb 3.2 2.5 m.E. 26,726

Bred 9-29-16 714011314 MAPLEMOUNT GOLDWYN AMBER-ET CAN 104515287 1008RHA-NA

50K GTPI DE-SU OBSERVER-ET +2165G USA 65917481 100%RHA-NA TR TV TL TY TD 6-10 91 EEEV GM 12/14 11/07/2008

PTA +1007M +17F +28P 99%R 8/2016 PTA +418NM -.08%F -.01%P 90%US PTA +4.7PL 2.84SCS +1.2DPR 6.8%DCE PTA +1.48T +2.14UDC -.60FLC 99%R 8/2016 50K GTPI

+1700G

09/26/2007 2-09 87 VVVVV

-5P 86%R 8/2016 -5F PTA -529M PTA -43NM +.06%F +.04%P PTA -.8PL 2.96SCS -.9DPR 8.9%DCE PTA +1.74T +1.27UDC +1.75FLC 80%R 8/2016

*** 2-02 2 305 MILK DCRM % FAT % PRT DCRC
*** 2-02 2 305 23730 93 4.1 974 3.3 784 93 PRT DCRC 365 26750 93 4.2 1125 3.4 907 93

P9 50K GTPI *** 5-05 2 241 18670 4.0 741 2.9 545 +2236G ------

RI-VAL-RE OBSRVR ADAIR-ET USA 68841671 100%RHA-NA 04/01/2011

PTA +229M +38F +20P 94%R 8/2016 PTA +399NM +.11%F +.05%P100%US PTA +2.9PL 3.01SCS +2.0DPR 6.3%DCE

FAR-O-LA DEBBIE-JO DRAKE-ET USA 130498623 100%RHA-NA TV TL PTA +2.17T +2.32UDC +.91FLC 90%R 8/2016 PTPI +1485

BLK-J-RIDGE DRAKE 1464 USA 62729484 87%RHA-NA 03/27/2007 -298M -8F -6P 60%R 8/2016

PTA -97NM +.01%F +.01%P PTA -1.7PL 3.00SCS -.8DPR 8.3%DCE PTA -.03T# +.12UDC# -.04FLC# 29%R 8/2016 USA 62035016 75%RHA-NA

-31P 99%R 8/2016 PTA -1153M -44F PTA -284NM +.00%F +.02%P 28%US PTA -2.4PL 3.07SCS +.0DPR 6.9%DCE PTA +1.25T +1.57UDC +.90FLC 99%R 8/2016

10/30/2000

BLK-J-RIDGE HB13 1416 06/06/2005

AGE X DAYS MILK DCRM % FAT % PRT DCRC

1-11 3 305 25450 97 4.2 1076 3.1 779 86 PTA -92M +4F -2P 46%R 8/6-00 3 305 32050 94 3.8 1213 2.8 896 87 PTA -99NM +.03%F +.00%P

LIFE 1274 112730 3.8 4250 2.9 3268 PTA -1.9PL 3.06SCS -.5DPR 6.4%DCE

-2P 46%R 8/2016

1859

+2207G

99% Registered Holstein Ancestry (RHA-NA) P6 PTPI

+1910

05/18/2014 FEMALE BLACKJACK RIDGE DAIRY

USA 73416197 99%RHA-NA 7500 G LAWRENCE RD SANTA FE, TN 38482-3393 931/682-2221

PTA +616M# +21F# +20P# 38%R 8/2016 PTA +1.7PL# 3.04SCS# +1.5DPR# 7.6%DCE# PTA +.59T# +.05UDC# +.95FLC# 34%R 8/2016

Fresh 7-3-16 6616 3.5 3.0

m.E 22,686

BLK-J-RIDGE BUENO 1859

Bred 9-1-16 200H02770

50K GTPI J-K-R BW-MARSHLL BILLION-ET +1765G USA 132035749 100%RHA-NA TV TL TD 7-04 88 VE++ 11/05/2001

PTA +386M -16F +20P 99%R 8/2016 PTA +386M -10r +20r 520R 0/2020 PTA +110NM -.11%F +.03%P 61%US PTA +1.7PL 3.00SCS +1.4DPR 7.1%DCE PTA -.01T -.24UDC +.78FLC 99%R 8/2016

50K GTPT +1778G MTN-VIEW-S PT BUBBLES-ET

USA 62847995 100%RHA-NA 01/17/2006 2-04 85 VVVV+

+26F +14P 89%R 8/2016

PTA +492M PTA +79NM +.03%F +.00%P PTA -.1PL 3.12SCS +.8DPR 9.6%DCE PTA +.83T +.10UDC +.26FLC 88%R 8/2016

AGE X DAYS MILK DCRM % FAT % PRT DCRC *** 1-10 3 220 19210 3.6 688 2.9 565

50K GTPI +1922G

PINE-TREE ALTABUENO-ET USA 63685768 100%RHA-NA TV TL TY TD

GM 8/12 10/09/2007

+25F +38P 99%R 8/2016 PTA +1419M PTA +184NM -.10%F -.02%P 78%US

PTA +.7PL 3.15SCS +1.3DPR 8.5%DCE

PTA +.60T -.37UDC +.68FLC 95%R 8/2016

BLK-J-RIDGE FREDDIE 1008-ET +1899 USA 70228861 99%RHA-NA 02/20/2011

PTA -187M+17F +2P 54%R 8/2016 PTA +243NM +.09%F +.03%P PTA +2.7PL 2.92SCS +1.6DPR 6.7%DCE

PTA +.57T# +.46UDC#+1.22FLC# 39%R 8/2016

AGE X DAYS MILK DCRM % FAT % PRT DCRC

* 2-02 3 305 19800 94 4.5 889 3.1 615 86 PTA -152M +13F -1P

* 4-05 3 279 20260 97 4.2 849 3.4 679 86 PTA +74NM +.07%F +.01%P

50K GTPT BADGER-BLUFF FANNY FREDDIE USA 60996956 99%RHA-NA TV TL TY TD

PTPI GM 12/14 10/31/2004 PTA +819M

+30F +26P 99%R 8/2016 PTA +460NM +.00%F +.00%P 74%US PTA +4.5PL 2.96SCS +3.6DPR 5.6%DCE PTA +.40T +.57UDC +1.56FLC 99%R 8/2016

CTPI LANGS-TWIN-B JENNI-ET +1704 USA 62294285 100%RHA-NA CV 3-01 85 V+++V 07/16/2005

-1P 63%R 8/2016

_____PTA +.5PL 2.95SCS -.8DPR 8.1%DCE PTA +.74T +.35UDC +.88FLC 58%R 8/2016

> AGE X DAYS MILK DCRM % FAT % PRT DCRC * 2-01 3 305 23560 97 4.7 1109 3.1 735 91 LIFE 1809 124810 4.3 5424 3.2 4045



+1915G

50K GTPI

05/14/2003

+1359G

PTPT

87% Registered Holstein Ancestry (RHA-I)

PTPI

+1770M

1860 05/18/2014 FEMALE

BLK-J-RIDGE R2 1860 USA 73416198 87%RHA-I

MACE YIELD EVALUATION

BLACKJACK RIDGE DAIRY 7500 G LAWRENCE RD SANTA FE, TN 38482-3393 931/682-2221

PTA +656M# +6F# +10P# 37%R 8/2016 PTA +1.4PL# 2.93SCS# -.1DPR# 6.2%DCE# PTA +.34T# -.09UDC# +.50FLC# 33%R 8/2016

Fresh 6-26-16 8516 3.1 2.6 m.E 26,984

Bred 9-8-16 200H02770

50K GTPI VEAZLAND MARION-ET +1654G USA 130153294 100%RHA-NA TV TL TY TD 10-11 94 EEEE GM 8/08 08/10/2000

PTA +1968M +36F +35P 99%R 8/2016 PTA +77NM -.13%F -.09%P 42%US PTA -2.5PL 3.04SCS -3.7DPR 10.1%DCE PTA -.09T -.45UDC +.01FLC 99%R 8/2016 50K GTPI

CLEAR-ECHO 822 RAMO 1200-ET USA 61765028 99%RHA-I TY

10/17/2004 9-11 94 EEEEE 3E DOM

-1F +14P 96%R 8/2016 PTA +465M PTA +177NM -.07%F +.00%P PTA +2.8PL 2.87SCS +2.2DPR 7.1%DCE PTA +1.08T +.22UDC +.57FLC 95%R 8/2016

*** AGE X DAYS MILK DCRM % FAT % PRT DCRC
*** 1-11 3 365 28790 96 4.1 1188 3.2 924 96 *** 4-04 3 365 39570 95 4.5 1782 3.0 1177 95 50K GTPI *** 7-00 3 305 36120 93 3.8 1359 3.4 1214 93 +2066G *** 9-07 3 355 44150 96 4.3 1879 3.0 1323 96

LIFE 2331 207750 4.2 8631 3.2 6663

USA 62916235 99%RHA-I TV TL TY TD GM 8/12 07/30/2006

CLEAR-ECHO ALTAR2-ET

BLK-J-RIDGE INSTAMATIC 1493

PTA +1253M +26F +23P 99%R 8/2016 PTA +402NM -.07%F -.05%P 32%US PTA +4.5PL 2.64SCS +1.9DPR 6.0%DCE

PTA +4.5PL 2.64SCS +1.9DPR 6.0%DCE PENNVIEW INSTAMATIC-ET PTA +.22T -.21UDC +.16FLC 98%R 8/2016 CAN 9494203 100%RHA-NA TV TL PENNVIEW INSTAMATIC-ET PTPI CAN 05Y VG 88

+1476M

USA 64860094 75%RHA-NA 05/23/2011 MACE YIELD EVALUATION PTA +59M -15F -3P 49%R 8/2016 PTA -124NM -.06%F -.02%P

PTA -1.8PL 3.21SCS -2.1DPR 6.4%DCE BLK-J-RIDGE BAXTER I PTA +.46T# +.04UDC# +.83FLC# 32%R 8/2016 USA 62729493 50%RHA-NA

AGE X DAYS MILK DCRM % FAT % PRT DCRC * 2-00 3 305 27500 94 3.7 1020 3.0 815 86 PTA -10M

PTA −71M −35F −12P 97%R 8/2016 PTA −279NM −.12%F −.04%P 6%US PTA −2.5PL 3.39SCS −3.1DPR 8.5%DCE PTA +1.34T +.76UDC +1.80FLC 93%R 8/2016

BLK-J-RIDGE BAXTER 1473 12/07/2007

-8F -6P 54%R 8/2016 * 4-03 3 108 9360 3.7 342 2.8 262 PTA -151NM -.03%F -.02%P ------PTA -2.2PL 3.13SCS -.6DPR 6.4%DCE PTA -.42T# -.68UDC# -.15FLC# 34%R 8/2016

AGE X DAYS MILK DCRM % FAT % PRT DCRC * 2-00 3 305 13210 97 4.0 523 3.4 445 90



87% Registered Holstein Ancestry (RHA-I) PTPT 05/21/2014 FEMALE +1634 BLK-J-RIDGE R2 1861 BLACKJACK RIDGE DAIRY USA 73416199 87%RHA-I 7500 G LAWRENCE RD SANTA FE, TN 38482-3393 PTA +169M# -9F# -3P# 39%R 8/2016 931/682-2221 PTA +1.0PL# 2.77SCS# +1.2DPR# 6.2%DCE# PTA -.45T# -.54UDC# -.31FLC# 33%R 8/2016 50K GTPI Fresh 6-30-16 VEAZLAND MARION-ET +1654G USA 130153294 100%RHA-NA TV TL TY TD 10-11 94 EEEE GM 8/08 08/10/2000 89 16 3.3 2.9 +35P 99%R 8/2016 +36F PTA +1968M PTA +77NM -.13%F -.09%P 42%US PTA -2.5PL 3.04SCS -3.7DPR 10.1%DCE M.E 27,5/2 PTA -.09T -.45UDC +.01FLC 99%R 8/2016 50K GTPI CLEAR-ECHO 822 RAMO 1200-ET +1915G USA 61765028 99%RHA-I TY BSPD 9-29-16 200H02792 9-11 94 EEEEE 3E DOM 10/17/2004 PTA +465M -1F +14P PTA +177NM -.07%F +.00%P +14P 96%R 8/2016 PTA +2.8PL 2.87SCS +2.2DPR 7.1%DCE PTA +1.08T +.22UDC +.57FLC 95%R 8/2016 AGE X DAYS MILK DCRM % FAT % PRT DCRC *** 1-11 3 365 28790 96 4.1 1188 3.2 924 96 *** 4-04 3 365 39570 95 4.5 1782 3.0 1177 95 50K GTPI *** 7-00 3 305 36120 93 3.8 1359 3.4 1214 93 +2066G *** 9-07 3 355 44150 96 4.3 1879 3.0 1323 96 CLEAR-ECHO ALTAR2-ET LIFE 2331 207750 4.2 8631 3.2 6663 USA 62916235 99%RHA-I TV TL TY TD GM 8/12 07/30/2006 +23P 99%R 8/2016 PTA +1253M +26F +23P 99%R PTA +402NM -.07%F -.05%P 32%US 50K GTPI COOK-FARM SM RUD FIRED-ET +1452G PTA +4.5PL 2.64SCS +1.9DPR 6.0%DCE USA 125648358 100%RHA-NA TV TL PTA +.22T -.21UDC +.16FLC 98%R 8/2016 04/09/1998 PTPI 5-01 90 EEE+ BLK-J-RIDGE FIRED 1463 +1204 PTA -478M -46F -22P 99%R 8/2016 PTA -123NM -.11%F -.03%P 81%US USA 62729483 75%RHA-NA 03/14/2007 PTA +1.5PL 2.69SCS +1.3DPR 7.8%DCE PTA -.41T +.01UDC -.27FLC 99%R 8/2016 -28P 58%R 8/2016 PTA -916M -44FPTA -316NM -.04%F +.00%P PTA -2.6PL 2.90SCS +.4DPR 6.4%DCE BLK-J-RIDGE DIXON 1385 +898 PTA -1.11T# -.86UDC# -.77FLC# 33%R 8/2016 USA 61361502 50%RHA-NA 04/09/2004 AGE X DAYS MILK DCRM % FAT % PRT DCRC -52F -40P 54%R 8/2016 * 2-00 3 305 17840 96 4.3 770 3.1 554 85 PTA -1374M * 3-04 3 305 23810 98 5.1 1224 3.0 709 89 PTA -552NM +.00%F +.01%P * 6-01 3 305 27090 94 3.8 1032 2.8 767 87 PTA -5.8PL 3.08SCS -.3DPR 6.4%DCE LIFE 1649 110170 4.3 4706 3.0 3348 PTA -1.80T#-1.72UDC#-1.27FLC# 31%R 8/2016 AGE X DAYS MILK DCRM % FAT % PRT DCRC

* 1-10 3 305 16560 96 4.0 657 3.3 547 88 * 2-11 3 235 13290 4.5 601 3.2 429

+1789

1862 05/21/2014 FEMALE

50K GTPI

+1785G

CTPT

BLK-J-RIDGE R2 1862 USA 73416200 99%RHA-I

RENEE BEARD

7500 G LAWRENCE RD SANTA FE, TN 38482-3393

931/682-2220

PTA +326M# +12F# +6P# 35%R 8/2016 PTA +2.8PL# 2.81SCS# +1.7DPR# 7.5%DCE# PTA -.38T# -.53UDC# -.25FLC# 33%R 8/2016

Fresh 7-30-16 7216 2.6 2.7 m.E 22,660

50K GTPI VEAZLAND MARION-ET +1654G USA 130153294 100%RHA-NA TV TL TY TD 10-11 94 EEEE GM 8/08 08/10/2000

+35P 99%R 8/2016 PTA +1968M +36F PTA +77NM -.13%F -.09%P 42%US PTA -2.5PL 3.04SCS -3.7DPR 10.1%DCE PTA -.09T -.45UDC +.01FLC 99%R 8/2016 50K GTPI

+1915G CLEAR-ECHO 822 RAMO 1200-ET

USA 61765028 99%RHA-I TY

9-11 94 EEEEE 3E DOM 10/17/2004

+14P 96%R 8/2016 PTA +465M -1.FPTA +177NM -.07%F +.00%P

PTA +2.8PL 2.87SCS +2.2DPR 7.1%DCE PTA +1.08T +.22UDC +.57FLC 95%R 8/2016

AGE X DAYS MILK DCRM % FAT % PRT DCRC

*** 1-11 3 365 28790 96 4.1 1188 3.2 924 96

*** 4-04 3 365 39570 95 4.5 1782 3.0 1177 95

50K GTPI *** 7-00 3 305 36120 93 3.8 1359 3.4 1214 93

+20666 *** 9-07 3 355 44150 96 4.3 1879 3.0 1323 96

CLEAR-ECHO ALTAR2-ET LIFE 2331 207750 4.2 8631 3.2 6663 USA 62916235 99%RHA-I TV TL TY TD

GM 8/12 07/30/2006 +26F PTA +1253M +23P 99%R 8/2016

PTA +402NM -.07%F -.05%P 32%US PTA +4.5PL 2.64SCS +1.9DPR 6.0%DCE CLAYTOP JS ZYDECO

USA 138559469 99%RHA-I TV TL PTA +.22T -.21UDC +.16FLC 98%R 8/2016 PTPI 06/17/2007

+1503 BLK-J-RIDGE ZYDECO 791 USA 68578386 99%RHA-I 02/20/2010

PTA +1.1PL# 2.98SCS# +1.4DPR# 9.0%DCE# PTA -.98T# ~.84UDC# -.66FLC# 35%R 8/2016

PTA -601M# -2F# -12P# 39%R 8/2016

AGE X DAYS MILK DCRM % FAT % PRT DCRC * 3-02 3 305 24630 94 4.3 1048 3.0 739 87

* 5-03 3 305 26620 97 4.1 1088 3.1 826 88 LIFE 1366 102010 4.5 4551 3.1 3160

+0P 94%R 8/2016 PTA -113M PTA +201NM +.09%F +.01%P100%US PTA +3.2PL 2.95SCS +1.5DPR 7.5%DCE PTA -.45T -.18UDC -.20FLC 87%R 8/2016

+1221 BLK-J-RIDGE LEADER 682

USA 62046293 100%RHA-NA 3-00 74 PGPF+ 01/04/2005

+18F

-21F -24P 63%R 8/2016 PTA -1089M PTA -231NM +.08%F +.04%P

PTA -1.1PL 3.00SCS +1.2DPR 10.4%DCE PTA -1.50T -1.50UDC -1.12FLC 53%R 8/2016

AGE X DAYS MILK DCRM % FAT % PRT DCRC 1-11 3 305 20870 98 5.7 1190 3.1 637 91 2-11 3 305 23190 97 5.3 1236 3.2 740 89 * 3-11 3 305 23310 97 5.3 1239 3.3 759 87 * 5-01 3 305 26370 97 5.5 1441 3.2 852 90 * 8-06 3 164 12000 4.2 501 3.0 364 LIFE 2185 157940 5.2 8136 3.2 5091



PTPI

1864 05/24/2014 FEMALE

50K GTPI

+1880G

01/03/2000

TMP GTPI

+1624G

PTPI

+1620

PTPI

+1366

BLK-J-RIDGE ATLANTIC 1864 USA 73416202 100%RHA-NA

+1633

BLACKJACK RIDGE DAIRY 7500 G LAWRENCE RD SANTA FE, TN 38482-3393 931/682-2221

CAN 10705608 100%RHA-NA TV TL TY

+13F

PTA +124NM +.10%F +.05%P 9%US PTA -.2PL 2.74SCS -.7DPR 6.1%DCE PTA +1.79T +1.51UDC +1.49FLC 99%R 8/2016

CAN 08Y GP 84 GM 12/11

PTA +12M# -3F# -7P# 32%R 8/2016 PTA +.5PL# 2.94SCS# -.5DPR# 8.6%DCE# PTA +1.01T# +.77UDC# +.58FLC# 29%R 8/2016

Fresh 7-11-16 8516 2.6 2.6

Bred 9-11-16 200HO6385 USA 131704103 1008RHA-NA

m.E 25,761

MD-DELIGHT DURHAM ATLEE-ET 4-06 92 EEEEE GMD DOM

3RD NY FAT

BRAEDALE GOLDWYN

PTA -358M

09/11/2001

+1P 99%R 8/2016

PTA -580M -5F -17P 93%R 8/2016 PTA -139NM +.06%F +.00%P PTA -1.5PL 3.02SCS -1.9DPR 10.3%DCE PTA +2.53T +2.24UDC +1.98FLC 92%R 8/2016

365 38290 94 5.5 2091 3.1 1177 94X

50K GTPT 2ND NY FAT

+1789G

PTPI

+1492

CAN 8956383 100%RHA-NA TR TV TL TY TD 4-05 88 VEVV 03/06/2007

PTA +323M -17F-1P 99%R 8/2016 +6NM -.11%F -.04%P 89%US PTA PTA +1.6PL 2.87SCS +.3DPR 8.3%DCE PTA +1.93T +1.76UDC +1.33FLC 99%R 8/2016

BLK-J-RIDGE HB31 1284 USA 71113612 100%RHA-NA 03/16/2012

MAPLE-DOWNS-I G W ATLANTIC-ET

PTA -300M# +12F# -12P# 29%R 8/2016 PTA -.7PL# 3.01SCS# -1.2DPR# 8.9%DCE# PTA +.09T# -.22UDC# -.17FLC# 17%R 8/2016 ALL-AMERICAN SR 3Y COW 2005 1st INTERNATIONAL SR 3Y & R I CH 2005

BLK-J-RIDGE BAXTER NO 31

USA 140631427 100%RHA-NA 11/28/2008

PTA +449M +35F -2P 80%R PTA +119NM +.07%F -.06%P100%US -2P 80%R 8/2016 PTA +1.3PL 3.10SCS -1.5DPR PTA -.22T# -.68UDC# -.15FLC# 38%R 8/2016

BLK-J-RIDGE LIGHTNING 812 USA 69404644 100%RHA-NA

PTA -1049M# -11F# -22P# 37%R 8/2016 PTA -2.7PL# 2.91SCS# -.9DPR# 9.7%DCE# PTA +.39T# +.25UDC# -.19FLC# 30%R 8/2016

04/15/2010

AGE X DAYS MILK DCRM % FAT % PRT DCRC * 2-10 3 305 22500 94 4.7 1049 3.1 704 86 * 4-10 3 304 26550 97 4.6 1230 3.3 868 90



PTPI

1867

BLK-J-RIDGE HB159 1867 USA 73416205 100%RHA-NA +1561 RENEE BEARD 05/28/2014 FEMALE

PTA +40M# -13F# +3P# 20%R 8/2016 PTA -1.2PL# 3.12SCS# -.9DPR# 8.5%DCE# PTA +.69T# +.41UDC# +.76FLC# 16%R 8/2016 7500 G LAWRENCE RD SANTA FE, TN 38482-3393 931/682-2220

tresh 8-22-16 6916 3.9 3.3 M.E 22,138

R-E-W SEAVER-ET USA 137012381 100%RHA-NA TY 12/08/2005

50K GTPI +1715G

 PTA
 -479M
 -28F
 -2P
 99%R
 8/P

 PTA
 -77NM
 -.04%F
 +.05%P
 6%US

 PTA
 -.3PL
 2.72SCS
 -.7DPR
 8.2%DCE
 -2P 99%R 8/2016 PTA +1.98T +1.67UDC +1.65FLC 98%R 8/2016

BLK-J-RIDGE TOYSTORY 185-ET USA 63853170 100%RHA-NA

PTPI +1643

09/01/2007

PTA +114M +4F +2P 60%R 8/2016 PTA +52NM +.00%F -.01%P PTA +1.0PL 3.06SCS +.7DPR 7.7%DCE PTA -.11T# -.23UDC# +.08FLC# 32%R 8/2016

AGE X DAYS MILK DCRM % FAT % PRT DCRC * 2-01 3 305 25810 97 3.9 998 3.2 814 90 * 3-01 3 305 25600 97 4.8 1232 2.8 728 88 * 5-11 3 305 31200 87 3.6 1111 2.9 920 80 * 7-00 3 305 32700 91 3.8 1238 2.9 964 84 PTPI +1679 LIFE 1940 181580 3.9 7127 3.0 5495

BLK-J-RIDGE SEAVER HB159 USA 142273799 100%RHA-NA 09/29/2011

PTA -183M# -12F# +0P# 40%R 8/2016

PTA +.4PL# 2.89SCS# +.0DPR#

PTA +.94T# +.72UDC# +.87FLC# 33%R 8/2016

50K GTPI VIEUXSAULE MALICIEUX-ET +1799G

PTPI CAN 101098586 100%RHA-NA TV TL TY +1454 CAN 04Y GP 83 BLK-J-RIDGE MALICEAUX 743

07/09/2003

USA 68578338 100%RHA-NA 12/09/2009

PTA +263M# -13F# +6P# 39%R 8/2016 PTA -2.7PL# 3.34SCS# -1.7DPR# 8.9%DCE# PTA +.44T# +.10UDC# +.64FLC# 32%R 8/2016 PTA +915M +2F +32P 99%R 8/2016 PTA +77NM -.12%F +.01%P 38%US PTA -1.0PL 3.43SCS -1.7DPR 9.2%DCE

PTA +1.35T +1.13UDC +1.68FLC 97%R 8/2016 PTPI +1114

AGE X DAYS MILK DCRM % FAT % PRT DCRC USA 63331881 100%RHA-NA * 2-11 3 305 24570 85 3.8 928 2.9 719 79

BLK-J-RIDGE BRADLEY 18 09/14/2006

PTA -390M -28F -20P 57%R 8/2016

PTA -392NM -.05%F -.03%P PTA -4.4PL 3.24SCS -1.6DPR 8.6%DCE PTA -.48T# -.93UDC# -.40FLC# 32%R 8/2016

AGE X DAYS MILK DCRM % FAT % PRT DCRC * 2-00 3 305 16860 97 3.8 635 2.8 480 90 * 3-02 3 149 5290 3.8 203 3.4 180



PTPT +1687

1868 05/28/2014 FEMALE

11/14/2000

+9P 99%R 8/2016

HD GTPT +1710G

> PTPI +1423

BLK-J-RIDGE GABOR 1868 USA 73416206 100%RHA-NA

BLACKJACK RIDGE DAIRY 7500 G LAWRENCE RD SANTA FE, TN 38482-3393 931/682-2221

4-02 88 EVVVV GMD

PTA +856M# -13F# +7P# 38%R 8/
PTA +1.2PL# 2.95SCS# -.5DPR# 7.2%DCE# +7P# 38%R 8/2016 PTA +.63T# +.41UDC# +.23FLC# 32%R 8/2016

Fresh 7-13-16

9716 3.1 2.7

m.E 27,177

Bred 9-10-16 2001+03859

50K GTPI OPSAL FINLEY-ET +1530G

USA 120780521 100%RHA-NA TV TL TY GM 1/08 11/03/1997

PTA +267M -18F +4P 99%R PTA -125NM -.10%F -.02%P 43%US +4P 99%R 8/2016 PTA -1.3PL 3.11SCS -.1DPR 10.1%DCE PTA +.67T +.29UDC -.82FLC 99%R 8/2016

CTPI JOHCAR CONVINCER GAMA-ET +1448USA 50038790 100%RHA-NA TV

PTA +577M +0F +4P 84%R 8, PTA -165NM -.08%F -.05%P PTA -3.3PL 3.04SCS -3.3DPR 8.9%DCE +4P 84%R 8/2016

PTA +.70T -.56UDC +.79FLC 83%R 8/2016

AGE X DAYS MILK DCRM % FAT % PRT DCRC *** 2-00 2 305 30580 100 3.7 1139 2.8 856 100 365 36370 100 3.7 1359 2.9 1039 100

HD GTPI -----+1982G

WILLOW-MARSH-CC GABOR-ET USA 60845420 100%RHA-NA TR TV TL TY TD

8-10 94 EEEE GM 8/13 12/08/2003

PTA +1740M +4F +25P 99%R 8/2016 PTA +266NM -.21%F -.10%P 60%US PTA +3.5PL 2.91SCS -.5DPR 6.3%DCE

ROBTHOM MOSCOW-ET ROBTHOM MUSCOW-ELL
USA 132582764 100%RHA-NA TR TV TL TY TD PTA +1.41T +.94UDC +.38FLC 99%R 8/2016 PTPI 10-02 94 EEEE GM 8/08 06/30/2001 BLK-J-RIDGE MOSCOW 1068 +1399

USA 70228921 100%RHA-NA 06/30/2011

-28M -29F -12P 51%R 8/2016 PTA PTA -183NM -.10%F -.04%P PTA -1.1PL 2.98SCS -.4DPR 8.0%DCE PTA -.15T# -.12UDC# +.08FLC# 29%R 8/2016 PTA +893M PTA +81NM -.15%F -.07%P 68%US PTA +2.0PL 2.73SCS +.2DPR 8.4%DCE PTA +.01T +.10UDC -.05FLC 99%R 8/2016

-9F

BLK-J-RIDGE 584 USA 65984727 100%RHA-NA 04/21/2009

AGE X DAYS MILK DCRM % FAT % PRT DCRC * 1-11 3 198 8860 3.4 303 2.8 251 PTA -66M# -16F# -6P# 34%R 87 * 3-11 3 287 24810 96 3.5 856 3.0 749 87 PTA -1.6PL# 3.10SCS# -.8DPR# 8.2%DCE# -6P# 34%R 8/2016 ----PTA -.30T# -.34UDC# +.20FLC# 17%R 8/2016

P5 PTPI

BLK-J-RIDGE GUTHRIE 1873 USA 73416211 100%RHA-NA

+1845

+1723

06/11/2014 FEMALE

BLACKJACK RIDGE DAIRY 7500 G LAWRENCE RD SANTA FE, TN 38482-3393 931/682-2221

PTA +285M# +14F# +7P# 34%R 8/2016 PTA +1.3PL# 2.92SCS# -.6DPR# 8.2%DCE# PTA +1.49T#+1.09UDC# +.87FLC# 33%R 8/2016

Fresh 7-7-16 94 1b 2.8 2.8 m.E 29,344 Bred 9-15-16 2001102828 REGANCREST-MWS BRIT-ET USA 60870676 1008RHA-NA

50K GTPT BRAEDALE GOLDWYN +1880G CAN 10705608 100%RHA-NA TV TL TY CAN 08Y GP 84 GM 12/11 01/03/2000

+13F +1P 99%R 8/2016 PTA -358M PTA +124NM +.10%F +.05%P 9%US PTA -.2PL 2.74SCS -.7DPR 6.1%DCE PTA +1.79T +1.51UDC +1.49FLC 99%R 8/2016 IMP GTPI

USA 60870676 100%RHA-NA 4-11 90 EEEVV DOM

09/02/2002

50K GTPI

+1917G

PTPI

+1527

+845M -2F +0P 82%R 8/2016 PTA -135NM -.12%F -.09%P PTA -2.6PL 2.97SCS -2.9DPR 8.8%DCE PTA +1.22T +.58UDC +.85FLC 82%R 8/2016

*** 1-11 2 305 MILK DCRM % FAT % PRT DCRG PRT DCRC 365 31080 100 3.4 1066 2.8 866 100 50K GTPI *** 4-06 2 305 25380 100 3.7 944 2.6 668 100 +1961G 365 28450 100 3.7 1044 2.7 764 100

FUSTEAD GOLDWYN GUTHRIE-ET USA 137191143 100%RHA-NA TR TV TL TY TD 4-11 94 EEEE 02/07/2006

+6P 99%R 8/2016 PTA -220M +9F PTA +159NM +.06%F +.05%P 81%US PTA +.8PL 2.85SCS +.1DPR 7.5%DCE

PTA +2.59T +2.06UDC +1.36FLC 99%R 8/2016 BLK-J-RIDGE BAXTER 1318 USA 71503050 100%RHA-NA

PTA +790M# +18F# +7P# 35%R 8/2016 PTA +1.7PL# 2.99SCS# -1.2DPR# 8.8%DCE# PTA +.39T# +.11UDC# +.38FLC# 32%R 8/2016

06/30/2012

EMERALD-ACR-SA T-BAXTER USA 132973942 100%RHA-NA B/R TV TL TY TD 04/07/2002 PTPI

> +14P 99%R 8/2016 PTA +1207M +48F PTA +292NM +.01%F -.08%P 19%US PTA +3.1PL 3.05SCS -2.5DPR 7.7%DCE PTA +.92T +.49UDC +1.02FLC 99%R 8/2016

BLK-J-RIDGE MOSCOW 615 USA 68578210 100%RHA-NA 09/06/2009

PTA +372M# -12F# -1P# 40%R 8/2016 PTA +.2PL# 2.92SCS# +.2DPR# 9.9%DCE# PTA -.15T# -.27UDC# -.27FLC# 30%R 8/2016

AGE X DAYS MILK DCRM % FAT % PRT DCRC * 3-11 3 194 17930 4.7 850 2.8 497 * 4-11 3 251 13900 3.8 533 3.0 423

1874

50K GTPI

+2030G

דקידק

+1439

06/12/2014 FEMALE

100% Registered Holstein Ancestry (RHA-NA)

P5 PTPI

PTPT +1736

BLACKJACK RIDGE DAIRY

7500 G LAWRENCE RD SANTA FE, TN 38482-3393

PTA +158M# +8F# +8P# 35%R 8/2016 PTA +1.2PL# 2.88SCS# -.2DPR# 7.4%DCE# 931/682-2221

PTA +1.45T#+1.23UDC# +.52FLC# 33%R 8/2016

Fresh 7-1-16

BLK-J-RIDGE GUTHRIE 1874

USA 73416212 100%RHA-NA

7/16 3.3 3.1

M.E 20,109

Bred 9-1-16 200H03859

50K GTPT BRAEDALE GOLDWYN +1880G

CAN 10705608 100%RHA-NA TV TL TY

01/03/2000 CAN 08Y GP 84 GM 12/11

+1P 99%R 8/2016 PTA -358M +13F

PTA +124NM +.10%F +.05%P 9%US
PTA -.2PL 2.74SCS -.7DPR 6.1%DCE
PTA +1.79T +1.51UDC +1.49FLC 99%R 8/2016

IMP GTPI

+1553G REGANCREST-MWS BRIT-ET

USA 60870676 100%RHA-NA

4-11 90 EEEVV DOM 09/02/2002

 PTA
 +845M
 -2F
 +0P
 82%R
 87

 PTA
 -135NM
 -.12%F
 -.09%P

 PTA
 -2.6PL
 2.97SCS
 -2.9DPR
 8.8%DCE
 -2F +0P 82%R 8/2016

PTA +1.22T +.58UDC +.85FLC 82%R 8/2016

AGE X DAYS MILK DCRM % FAT % PRT DCRC *** 1-11 2 305 27050 100 3.5 934 2.8 750 100 365 31080 100 3.4 1066 2.8 866 100

50K GTPI *** 4-06 2 305 25380 100 3.7 944 2.6 668 100 +1961G 365 28450 100 3.7 1044 2.7 764 100

FUSTEAD GOLDWYN GUTHRIE-ET USA 137191143 100%RHA-NA TR TV TL TY TD

02/07/2006 4-11 94 EEEE

+6P 99%R 8/2016 +9F PTA -220M PTA +159NM +.06%F +.05%P 81%US

PTA +.8PL 2.85SCS +.1DPR 7.5%DCE

PTA +2.59T +2.06UDC +1.36FLC 99%R 8/2016

BLK-J-RIDGE SELEB 1326 USA 71503058 100%RHA-NA

07/05/2012

PTA +536M# +6F# +9P# 41%R 8/2016 PTA +1.6PL# 2.91SCS# -.4DPR# 7.3%DCE# PTA +.31T# +.39UDC# -.33FLC# 33%R 8/2016

AMMON-PEACHEY ALTACELEB-ET USA 66618935 100%RHA-NA TV TL TY 04/22/2009

> +43F +28P 99%R 8/2016 PTA +1118M PTA +298NM +.01%F -.02%P 79%US

PTA +.6PL 2.81SCS -2.0DPR 6.3%DCE

PTA +1.53T +1.21UDC +.15FLC 93%R 8/2016

BLK-J-RIDGE ELWAY 679 USA 62046290 100%RHA-NA

01/02/2005

РТА -46M -31F -10P 63%R 8/2016

-.11%F -.03%P PTA -59NM

PTA +2.5PL 3.00SCS +1.2DPR 8.2%DCE

PTA -.91T# -.44UDC# -.80FLC# 37%R 8/2016

AGE X DAYS MILK DCRM % FAT % PRT DCRC

* 2-00 3 305 25740 98 4.5 1156 2.7 701 91

* 3-00 3 305 23430 97 3.5 819 2.9 670

4-01 3 305 27920 97 4.0 1129 2.9 818 86 * 5-01 3 305 30040 97 4.6 1374 2.8 827 89

LIFE 1992 171200 3.9 6643 2.8 4862

ртрт

+1816

1875 06/13/2014 FEMALE

BLK-J-RIDGE GUTHRIE 1875 USA 73416213 100%RHA-NA

BLACKJACK RIDGE DAIRY 7500 G LAWRENCE RD SANTA FE, TN 38482-3393

931/682-2221

PTA +160M# +18F# +8P# 32%R 8/2016 PTA +1.0PL# 2.96SCS# -.6DPR# 7.9%DCE#

PTA +1.25T# +.78UDC# +.36FLC# 29%R 8/2016

Fresh 8-20-16

78 16 3.0 2.7

M.E 23,889

BRAEDALE GOLDWYN

CAN 10705608 100%RHA-NA TV TL TY CAN 08Y GP 84 GM 12/11

01/03/2000

50K GTPI

+1880G

PTPT +1620

PTPI

+1710

 PTA
 -358M
 +13F
 +1P
 99%R

 PTA
 +124NM
 +.10%F
 +.05%P
 9%US

 PTA
 -.2PL
 2.74SCS
 -.7DPR
 6.1%I
 +1P 99%R 8/2016

6.1%DCE

PTA +1.79T +1.51UDC +1.49FLC 99%R 8/2016 TMP GTPT

REGANCREST-MWS BRIT-ET +1553G

USA 60870676 100%RHA-NA

09/02/2002 4-11 90 EEEVV DOM

PTA +845M -2F +0P 82%R 8/2016 PTA -135NM -.12%F -.09%P PTA -2.6PL 2.97SCS -2.9DPR 8.8%DCE

PTA +1.22T +.58UDC +.85FLC 82%R 8/2016

AGE X DAYS MILK DCRM % FAT % PRT DCRC *** 1-11 2 305 27050 100 3.5 934 2.8 750 100

365 31080 100 3.4 1066 2.8 866 100 50K GTPI *** 4-06 2 305 25380 100 3.7 944 2.6 668 100

+1961G 365 28450 100 3.7 1044 2.7 764 100

FUSTEAD GOLDWYN GUTHRIE-ET USA 137191143 100%RHA-NA TR TV TL TY TD

4-11 94 EEEE 02/07/2006

+6P 99%R 8/2016 PTA -220M +9F

PTA +159NM +.06%F +.05%P 81%US PTA +.8PL 2.85SCS +.1DPR 7.5%DCE

PTA +2.59T +2.06UDC +1.36FLC 99%R 8/2016

BLK-J-RIDGE HB31 1313 USA 71503045 100%RHA-NA

06/13/2012

+9P# 30%R 8/2016 +27F# PTA +539M#

PTA +1.2PL# 3.06SCS# -1.3DPR# 8.3%DCE# PTA -.10T# -.50UDC# -.65FLC# 18%R 8/2016

PTPI

+1666

PTA +449M +35F -2P 80%R 8/2016 PTA +119NM +.07%F -.06%P100%US PTA +1.3PL 3.10SCS -1.5DPR

11/28/2008

BLK-J-RIDGE BAXTER NO 31 USA 140631427 100%RHA-NA

PTA -.22T# -.68UDC# -.15FLC# 38%R 8/2016

BLK-J-RIDGE PLANET 719 USA 68578314 100%RHA-NA

11/21/2009

+18F# +19P# 40%R 8/2016 PTA +628M# PTA +1.1PL# 3.01SCS# -1.1DPR# 8.5%DCE#

PTA +.02T# -.32UDC#-1.14FLC# 34%R 8/2016

AGE X DAYS MILK DCRM % FAT % PRT DCRC

* 3-06 3 305 31630 93 4.2 1335 3.1 984 86

* 4-09 3 305 34310 89 3.6 1228 3.0 1028 83

* 5-09 3 292 23210 97 3.6 839 3.1 730 87 LIFE 1322 125220 3.9 4905 3.1 3880

PTPI

+1436

06/13/2014 FEMALE

77K GTPT

+2284G

+1975G

50K GTPI

+1467G

PTPI +1409

BLK-J-RIDGE SAGA 1876 USA 73416214 100%RHA-NA +1806

BLACKJACK RIDGE DAIRY 7500 G LAWRENCE RD SANTA FE, TN 38482-3393

931/682-2221

PTA +371M# +20F# +12P# 31%R 8/2016 PTA -1.3PL# 2.98SCS# -.5DPR# 7.4%DCE# PTA +1.00T# +.81UDC# +.64FLC# 28%R 8/2016

Fresh 8-26-16

112 16 2.7 3.0

M.E 30,217

GENERVATIONS EPIC-ET

CAN 11104016 100%RHA-NA TV TL TY TD GM 12/14 05/26/2010

PTA +908M +24F +29P 99%R 8/2016
 FTA
 +908M
 +24F
 +29P
 99%R
 8,

 PTA
 +468NM
 -.03%F
 +.01%P
 33%US

 PTA
 +6.0PL
 2.81SCS
 +1.6DPR
 6.7%DCE

PTA +1.96T +1.64UDC +2.06FLC 99%R 8/2016 50K GTPI

MISTY SPRINGS M O M SERAPHY-ET CAN 11020426 100%RHA-NA

04/26/2010 CAN 02Y VG 87

PTA +330M +79F +36P 82%R 8/2016 PTA +235NM +.24%F +.09%P PTA -3.5PL 3.20SCS -1.3DPR 8.0%DCE PTA +1.21T +.16UDC +.12FLC 82%R 8/2016

AGE X DAYS MILK DCRM % FAT % PRT DCRC CAN 2-05 2 305 21228 5.2 1111 3.6 773 5.2 1139 3.7 803 317 21743

P9 50K GTPI -----+2167G

LOOKOUT-PESCE SAGA-ET 840003010408619 100%RHA-NA TY 05/11/2012

PTA +492M +69F +38P 85%R 8/2016

PTA +418NM +.19%F +.08%P100%US PTA +.7PL 3.01SCS -.5DPR 6.6%DCE PTA +1.51T +.86UDC +.84FLC 78%R 8/2016

BLK-J-RIDGE PONTIAC 969 USA 69828085 100%RHA-NA

12/27/2010

PTA +250M# -30F# -15P# 39%R 8/2016 PTA -3.2PL# 2.94SCS# -.5DPR# 8.2%DCE#

PTA +.49T# +.76UDC# +.44FLC# 33%R 8/2016

AGE X DAYS MILK DCRM % FAT % PRT DCRC

* 2-00 3 305 27310 92 2.6 722 2.5 683 85 * 4-07 3 286 28910 97 2.9 836 2.7 786 86 PTA +831M -10F

KLUMBS DURHAM PONTIAC USA 131348369 100%RHA-NA TR TV TL TD

PTPI 4-06 92 EEEE 04/25/2001

 PTA
 -331M
 -49F
 -28P
 99%R
 8/2016

 PTA
 -221NM
 -.14%F
 -.07%P
 87%US

 PTA
 -2.7PL
 2.84SCS
 +1.4DPR
 7.8%DCE

PTA +.86T +1.72UDC +.94FLC 99%R 8/2016

BLK-J-RIDGE BLADE 433 USA 65984576 100%RHA-NA

09/22/2008

-1P 57%R 8/2016

AGE X DAYS MILK DCRM % FAT % PRT DCRC * 2-03 3 300 31850 95 4.1 1290 2.6 828 88

HD GTPI

+1726G

PTPI +1706

100% Registered Holstein Ancestry (RHA-NA)

PTPT

BLK-J-RIDGE DURABLE 1877 USA 73416215 100%RHA-NA

+1774

06/14/2014 FEMALE

BLACKJACK RIDGE DAIRY 7500 G LAWRENCE RD SANTA FE, TN 38482-3393 931/682-2221

CAN EX

PTA +3M# +20F# -2P# 35%R 8/2016 PTA +1.2PL# 2.80SCS# -.3DPR# 6.4%DCE# PTA +.38T# +.31UDC#+1.05FLC# 34%R 8/2016

Fresh 7-9-16 88 16 3.4 3.0

m.E 26,781

Bred 10-2-16 74011419

50% GTPT PURSUIT SEPTEMBER STORM-ET +1532G CAN 6820564 100%RHA-NA RC TV TL TY 09/03/1997

PTA -461M +20F -20P 99%R 8/2016 PTA -120NM +.14%F -.02%P 12%US PTA -2.9PL 2.95SCS -2.2DPR 10.7%DCE

GM 2/07

PTA +1.02T +.56UDC +2.10FLC 99%R 8/2016

IMP GTPI RONELEE OUTSIDE DABBLE-ET +1960G

USA 134644585 100%RHA-NA TV TL TY 6-08 91 EEEEE 2E GMD DOM 06/29/2003

PTA +926M -1F+20P 97%R 8/2016 PTA +273NM -.13%F -.03%P PTA +4.8PL 2.85SCS +.2DPR 7.6%DCE

PTA +.99T +.77UDC +.48FLC 96%R 8/2016 AGE X DAYS MILK DCRM % FAT % PRT DCRC

*** 2-00 3 365 37850 100 3.1 1168 2.9 1114 90 *** 3-06 3 365 42250 100 3.6 1525 2.9 1236 89 50K GTPI *** 5-03 3 305 38050 99 3.6 1378 2.9 1119 89 365 44530 99 3.6 1612 2.9 1313 89

+1834G RONELEE SS DURABLE LIFE 2021 185730 3.6 6757 3.0 5614 USA 136747211 100%RHA-NA RC TV TL TY TD 4-11 90 EVVE GM 12/11 07/12/2005

+1721

PTA +202M +34F -6P 99%R 8/2016 PTA +189NM +.10%F -.04%P 76%US PTA +.3PL 2.63SCS -.8DPR 6.1%DCE

PTA +.51T +.39UDC +1.72FLC 99%R 8/2016

USA 71113619 100%RHA-NA 03/27/2012 +5F# +3P# 39%R 8/2016 PTA -196M#

BLK-J-RIDGE ROSS 1291

PTA +2.1PL# 2.97SCS# +.2DPR# 6.6%DCE# PTA +.25T# +.23UDC# +.38FLC# 35%R 8/2016

AGE X DAYS MILK DCRM % FAT % PRT DCRC * 3-03 3 144 9600 3.2 311 3.3 315

BOSSIDE ALTAROSS-ET BOSSIDE ALTAKOSS-EL USA 62085114 100%RHA-NA TV TL TY PTPI GM 12/11 01/30/2005

> PTA -592M -5F -3P 99%R 8, PTA +121NM +.06%F +.06%P 18%US PTA +3.1PL 2.99SCS +1.4DPR 5.4%DCE -3P 99%R 8/2016 PTA +.04T +.09UDC +.78FLC 99%R 8/2016

BLK-J-RIDGE BOLIVER 437-ET USA 65984580 100%RHA-NA 09/24/2008

-PTA +201M +14F +8P 58%R 8/2016 PTA +129NM +.02%F +.01%P PTA +1.1PL 2.95SCS -1.1DPR 7.8%DCE PTA +.46T# +.37UDC# -.03FLC# 39%R 8/2016

AGE X DAYS MILK DCRM % FAT % PRT DCRC 2-00 3 305 26100 97 4.2 1103 2.9 761 87 * 4-09 3 305 26910 92 3.8 1019 3.2 853 84 LIFE 1315 113770 3.9 4468 3.1 3517

+1803

50K GTPT

+1789G

PTPI +1676

98% Registered Holstein Ancestry (RHA-NA)

P8 PTPI +2022

PTPT

+1736

1878 06/14/2014 FEMALE

BLK-J-RIDGE MANIFOLD 1878 USA 73416216 98%RHA-NA

BLACKJACK RIDGE DAIRY 7500 G LAWRENCE RD SANTA FE, TN 38482-3393 931/682-2221

PTA +1104M# +36F# +32P# 35%R 8/2016 PTA +2.7PL# 3.00SCS# +.8DPR# 7.5%DCE# PTA +.57T# +.39UDC# -.01FLC# 33%R 8/2016

Fresh 7-5-16

8516 2.9 2.7

m.E 26,965

Bred 9-15-16 200406480

HD GTPI O-BEE MANFRED JUSTICE-ET +1961G USA 122358313 100%RHA-NA TR TV TL TD

7-07 94 EEEE GM 12/11 03/08/1998

PTA +248M +40F +28P 99%R PTA +371NM +.12%F +.08%P 60%US +28P 99%R 8/2016 PTA +2.8PL 2.85SCS +2.7DPR 6.6%DCE

PTA -1.13T -1.30UDC +.17FLC 99%R 8/2016 CTPT

MAINSTREAM MARSH AEROINE USA 131601848 100%RHA-NA TV TL

07/12/2001 3-11 88 EEEVV GMD DOM

+29F +20P 68%R 8/2016 -.02%F -.03%P PTA +934M PTA +222NM PTA +2.0PL 2.96SCS -1.0DPR 8.1%DCE

PTA +.25T +.13UDC -.65FLC 66%R 8/2016

AGE X DAYS MILK DCRM % FAT % PRT DCRC *** 1-11 2 365 40390 99 4.1 1641 3.2 1286 99X

4.1 5749 3.1 4391

03/06/2007

-1P 99%R 8/2016

*** 3-02 2 365 42120 100 4.0 1691 3.1 1319 100 50K GTPI *** 4-05 2 365 48820 100 4.1 1999 2.9 1429 100 +2307G 3RD WA MILK

MAPLE-DOWNS-I G W ATLANTIC-ET

CAN 8956383 100%RHA-NA TR TV TL TY TD

 PTA
 +323M
 -17F
 -1P
 99%R
 8

 PTA
 +6NM
 -.11%F
 -.04%P
 89%US

 PTA
 +1.6PL
 2.87SCS
 +.3DPR
 8.3%DCE

LIFE 1231 141830

4-05 88 VEVV

BLK-J-RIDGE BAXTER 418

USA 65984561 93%RHA-NA

MAINSTREAM MANIFOLD USA 135747713 100%RHA-NA TV TY TD GM 8/15 09/26/2004

PTA +1509M +68F PTA +604NM +.04%F +54P 99%R 8/2016 PTA +604NM +.04%F +.03%P 23%US PTA +4.4PL 3.00SCS +2.2DPR 6.2%DCE

PTA +.41T +.24UDC -.74FLC 98%R 8/2016

BLK-J-RIDGE ATLANTIC 837 USA 69404669 96%RHA-NA 07/27/2010

PTA +698M# +4F# +9P# 39%R 8/2016 PTA +1.0PL# 2.99SCS# -.6DPR# 8.7%DCE#

AGE X DAYS MILK DCRM % FAT % PRT DCRC * 2-10 3 305 32940 93 3.3 1081 2.7 892 86 * 4-10 3 305 37840 97 3.1 1180 2.9 1084 87 LIFE 1280 143130 3.2 4542 2.7 3930

PTA +.72T# +.54UDC# +.72FLC# 34%R 8/2016

09/12/2008

PTA +1.93T +1.76UDC +1.33FLC 99%R 8/2016

PTA +1072M +24F +18P 56%R 8/2016 PTA +119NM -.06%F -.05%P --PTA +.4PL 3.10SCS -1.4DPR 9.0%DCE PTA -.49T# -.69UDC# +.10FLC# 36%R 8/2016

AGE X DAYS MILK DCRM % FAT % PRT DCRC * 1-10 3 305 25440 96 5.8 1488 2.8 713 86

+1532G

50K GTPI +2066G

PTPI

+1446

99% Registered Holstein Ancestry (RHA-I)

PTPT

06/15/2014 FEMALE

BLK-J-RIDGE DURABLE 1879 USA 73416217 99%RHA-I

+1797

+1757

BLACKJACK RIDGE DAIRY 7500 G LAWRENCE RD SANTA FE, TN 38482-3393 931/682-2221

PTA +620M# +23F# +3P# 35%R 8/2016 PTA +1.0PL# 2.79SCS# -.6DPR# 6.8%DCE# PTA +.31T# +.04UDC#+1.02FLC# 33%R 8/2016

Fresh 7-9-16 571b 3.4 2.7

m.E. 22,143

Bred 9-22-16 200H02792

50K GTPI PURSUIT SEPTEMBER STORM-ET CAN 6820564 100%RHA-NA RC TV TL TY 09/03/1997 GM 2/07

PTA -461M +20F -20P 99%R 8/2016 PTA -120NM +.14%F -.02%P 12%US PTA -2.9PL 2.95SCS -2.2DPR 10.7%DCE PTA +1.02T +.56UDC +2.10FLC 99%R 8/2016

RONELEE OUTSIDE DABBLE-ET USA 134644585 100%RHA-NA TV TL TY 6-08 91 EEEEE 2E GMD DOM 06/29/2003

PTA -1F +20P 97%R 8/2016 +926M PTA +273NM -.13%F -.03%P PTA +4.8PL 2.85SCS +.2DPR 7.6%DCE PTA +.99T +.77UDC +.48FLC 96%R 8/2016

AGE X DAYS MILK DCRM % FAT % PRT DCRC *** 2-00 3 365 37850 100 3.1 1168 2.9 1114 90 *** 3-06 3 365 42250 100 3.6 1525 2.9 1236 89 50K GTPI *** 5-03 3 305 38050 99 3.6 1378 2.9 1119 89 365 44530 99 3.6 1612 2.9 1313 89 LIFE 2021 185730 3.6 6757 3.0 5614

+1834G RONELEE SS DURABLE USA 136747211 100%RHA-NA RC TV TL TY TD 4-11 90 EVVE GM 12/11 07/12/2005

-6P 99%R 8/2016 +202M +34F PTA +189NM +.10%F -.04%P 76%US PTA +.3PL 2.63SCS -.8DPR 6.1%DCE +.51T +.39UDC +1.72FLC 99%R 8/2016

BLK-J-RIDGE R2 1307 USA 71503039 99%RHA-I 05/23/2012

PTA +1037M# +11F# +12P# 39%R 8/2016 PTA +1.6PL# 2.95SCS# -.3DPR# 7.4%DCE# PTA +.11T# -.31UDC# +.31FLC# 33%R 8/2016

CLEAR-ECHO ALTAR2-ET USA 62916235 99%RHA-I TV TL TY TD PTPI GM 8/12 07/30/2006

> PTA +1253M +26F +23P 99%R PTA +402NM -.07%F -.05%P 32%US +23P 99%R 8/2016 PTA +4.5PL 2.64SCS +1.9DPR 6.0%DCE PTA +.22T -.21UDC +.16FLC 98%R 8/2016

BLK-J-RIDGE BLITZ 443 USA 65984586 100%RHA-NA 09/29/2008

PTA +820M -4F +0P 56%R 8/2016 PTA -107NM -.12%F -.09%P PTA -1.4PL 3.25SCS -2.4DPR 8.7%DCE PTA +.00T# -.40UDC# +.45FLC# 34%R 8/2016

AGE X DAYS MILK DCRM % FAT % PRT DCRC * 4-08 3 160 12340 3.0 372 2.8 341



P5 PTPI

BLK-J-RIDGE EXALTANT 1881 USA 73416219 100%RHA-NA

+1833

1881 07/01/2014 FEMALE

50K GTPI

50K GTPI

PTPI

+1386

+2161G

BLACKJACK RIDGE DAIRY 7500 G LAWRENCE RD SANTA FE, TN 38482-3393 931/682-2221

PTA +319M# +28F# +11P# 36%R 8/2016 PTA +2.7PL# 2.97SCS# -.5DPR# 8.2%DCE#

PTA +.30T# +.19UDC# +.48FLC# 28%R 8/2016

Fresh 8-29-16

7716 2.2 3.0

m.E. 23,962

VA-EARLY-DAWN SUDAN CRI-ET USA 62768990 100%RHA-NA TV TL TY 03/14/2006

PTA +1063M +77F +47P 99%R 8/2016 PTA +457NM +.13%F +.05%P 26%US PTA +2.0PL 2.98SCS -2.5DPR 6.8%DCE PTA +1.03T +.46UDC +1.18FLC 99%R 8/2016

TRAMILDA-N BAXTER EMILY-ET +1981G USA 139232811 100%RHA-NA CAN 02Y VG 85 02/10/2008

PTA -70M +22F -1P 90%R 8/2016 PTA +302NM +.09%F +.00%P PTA +5.5PL 2.77SCS +.4DPR 7.2%DCE

AGE X DAYS MILK DCRM % FAT % PRT DCRC

P7 77K GTPI

+2068G

+1585

JOLICAP EXALTANT-ET CAN 107739104 100%RHA-NA TR TV TL TY TD

02/27/2012

+43F PTA +378M +19P 84%R 8/2016

BLK-J-RIDGE OUTSIDE 600 USA 61635078 100%RHA-NA

09/06/2004

PTA +260M +12F +2P 60%R 8/2016 PTA +61NM +.01%F -.02%P PTA +1.6PL 3.10SCS -.2DPR 9.3%DCE

PTA -.59T# -.88UDC# -.05FLC# 33%R 8/2016 USA 60568753 100%RHA-NA

AGE X DAYS MILK DCRM % FAT % PRT DCRC

* 2-01 3 305 27100 97 4.6 1236 3.0 802 90 PTA +262M +2F +10P 61%R 8/
* 3-10 3 305 26330 97 4.0 1059 2.9 767 92 PTA -49NM -.03%F +.01%P
* 5-00 3 305 27030 97 4.7 1260 3.0 823 90 PTA -1.0PL 3.08SCS -1.4DPR 8.8%DCE

LIFE 2526 218830 3.8 8287 2.9 6280

PTA +.99T +1.02UDC +1.48FLC 89%R 8/2016

CAN 2-05 2 282 30946 4.2 1287 3.2 1001

HD GTPI +1680G

PTA +378M +43F +19F 04% 0,2010
PTA +346NM +.11%F +.02%P100%US
PTA +3.7PL 2.83SCS -.8DPR 7.1%DCE COMESTAR OUTSIDE-ET
CAN 6026421 100%RHA-NA TV TL PTPI CAN EX 95 GM 1/08 02/27/1994

> PTA -141M +14F -17P 99%R 8/ PTA +79NM +.07%F -.05%P 17%US PTA +3.5PL 3.06SCS +.8DPR 10.3%DCE -17P 99%R 8/2016

> PTA +.36T +.00UDC +1.00FLC 99%R 8/2016

BLK-J-RIDGE EMERSON 205 08/22/2001

+10P 61%R 8/2016

* 6-01 3 292 28540 97 4.3 1241 2.7 758 89 PTA -1.54T#-1.76UDC#~1.10FLC# 34%R 8/2016 * 8-04 3 305 30560 92 3.4 1041 2.7 837 85

AGE X DAYS MILK DCRM % FAT % PRT DCRC * 2-00 3 305 22500 97 3.8 856 3.0 667 90 * 3-00 3 305 26430 97 4.2 1101 3.0 800 90

* 4-02 3 305 33920 97 4.2 1410 2.9 * 5-08 3 305 32670 97 3.7 1216 3.0 969 90 * 7-02 3 305 33780 97 4.4 1478 2.7 928 89 * 9-00 3 305 22800 97 4.1 927 2.9 667 89

LIFE 2260 198630 4.0 8030 3.0 5892

PTPI

06/18/2014 FEMALE

50K GTPI

+1715G

50K GTPI

PTPI +1442

BLK-J-RIDGE HB159 1882 USA 73416220 99%RHA-NA +1602

JACOB BEARD 7500 GORDON LAWRENCE RD

PTA -390M# -6F# -9P# 23%R 8/2016 PTA -.3PL# 2.89SCS# -.4DPR# 8.6%DCE#

PTA +.78T# +.55UDC#+1.01FLC# 17%R 8/2016

Fresh 8-26-16

85 ib 4.1 3.2

m.E. 25,423

SANTA FE, TN 38482-3393

931/682-2200

R-E-W SEAVER-ET

USA 137012381 100%RHA-NA TY 12/08/2005

-2P 99%R 8/2016 PTA -479M -28F

 PTA
 -4/9M
 -28F
 -2P
 99%R
 8.

 PTA
 -77NM
 -.04%F
 +.05%P
 6%US

 PTA
 -.3PL
 2.72SCS
 -.7DPR
 8.2%DCE

PTA +1.98T +1.67UDC +1.65FLC 98%R 8/2016

PTPT +1643 BLK-J-RIDGE TOYSTORY 185-ET USA 63853170 100%RHA-NA

09/01/2007

PTA +114M +4F +2P 60%R 8/2016 PTA +52NM +.00%F -.01%P PTA +1.0PL 3.06SCS +.7DPR 7.7%DCE

PTA -.11T# -.23UDC# +.08FLC# 32%R 8/2016

AGE X DAYS MILK DCRM % FAT % PRT DCRC * 2-01 3 305 25810 97 3.9 998 3.2 814 90

* 3-01 3 305 25600 97 4.8 1232 2.8 728 88 * 5-11 3 305 31200 87 3.6 1111 2.9 920 80 * 7-00 3 305 32700 91 3.8 1238 2.9 964 84 PTPI +1679 LIFE 1940 181580 3.9 7127 3.0 5495

BLK-J-RIDGE SEAVER HB159 USA 142273799 100%RHA-NA 09/29/2011

-12F# PTA -183M# +0P# 40%R 8/2016

PTA +.4PL# 2.89SCS# +.0DPR#

PTA +.94T# +.72UDC# +.87FLC# 33%R 8/2016

PURSUIT SEPTEMBER STORM-ET PTPI CAN 6820564 100%RHA-NA RC TV TL TY

+1529 CAN EX GM 2/07 09/03/1997

TRACE-VIEW SS STEFANI USA 69940499 98%RHA-NA

12/09/2010

-18P 53%R 8/2016 PTA -597M PTA -61NM +0F PTA -597M +0F -18P 53%R 8/2 PTA -61NM +.08%F +.00%P PTA -1.0PL 2.89SCS -.8DPR 9.1%DCE

PTA +.61T# +.38UDC#+1.15FLC# 34%R 8/2016

PTA -461M +20F -20P 99%R 8/2016 PTA -120NM +.14%F -.02%P 12%US PTA -2.9PL 2.95SCS -2.2DPR 10.7%DCE PTA +1.02T +.56UDC +2.10FLC 99%R 8/2016

TRACE-VIEW DURHAM CHARITY

USA 138736040 96%RHA-NA 4-00 85 +VV+V 01/05/2004

AGE X DAYS MILK DCRM % FAT % PRT DCRC * 2-00 3 305 19660 95 3.7 733 2.9 566 92

-18P 57%R 8/2016 4-05 3 305 29100 97 4.2 1234 3.0 883 88 PTA -708M -32F

----PTA -137NM -.02%F +.01%P PTA +.0PL 2.94SCS +.8DPR 8.3%DCE

PTA +.20T# +.19UDC# +.20FLC# 36%R 8/2016

AGE X DAYS MILK DCRM % FAT % PRT DCRC

* 3-02 2 305 23910 91 5.5 1309 3.2 754 91 * 4-08 2 305 25820 94 4.2 1085 3.1 793 94

* 5-08 2 305 25880 95 3.7 953 3.1 811 95 * 6-11 2 291 21200 94 3.5 739 3.0 628 94 LIFE 1540 118150 4.1 4849 3.2 3730

+1915G

50K GTPI

+1935G

PTPI

+1362

99% Registered Holstein Ancestry (RHA-I)

P5 PTPI

+1857

+1651

1883 06/20/2014 FEMALE

BLK-J-RIDGE R2 1883 USA 73416221 99%RHA-I

+9F# +14P# 34%R 8/2016

PTA +691M# PTA +2.3PL# 2.86SCS# +.9DPR# 7.1%DCE# PTA +.38T# +.11UDC# +.08FLC# 33%R 8/2016

Fresh 8-25-16

8816 3.6 3.5

m.E 25,347

BLACKJACK RIDGE DAIRY 7500 G LAWRENCE RD SANTA FE, TN 38482-3393 931/682-2221

VEAZLAND MARION-ET

50K GTPI +1654G USA 130153294 100%RHA-NA TV TL TY TD

10-11 94 EEEE GM 8/08 08/10/2000

+36F +35P 99%R 8/2016 PTA +1968M PTA +1968M +36F +35P 99%R 8, PTA +77NM -.13%F -.09%P 42%US PTA -2.5PL 3.04SCS -3.7DPR 10.1%DCE

PTA -.09T -.45UDC +.01FLC 99%R 8/2016 50K GTPI

CLEAR-ECHO 822 RAMO 1200-ET USA 61765028 99%RHA-I TY

10/17/2004 9-11 94 EEEEE 3E DOM

-1F +14P 96%R 8/2016 PTA +465M PTA +177NM -.07%F +.00%P PTA +2.8PL 2.87SCS +2.2DPR 7.1%DCE PTA +1.08T +.22UDC +.57FLC 95%R 8/2016

AGE X DAYS MILK DCRM % FAT % PRT DCRC *** 1-11 3 365 28790 96 4.1 1188 3.2 924 96

LIFE 2331 207750 4.2 8631 3.2 6663

*** 4-04 3 365 39570 95 4.5 1782 3.0 1177 95 50K GTPI *** 7-00 3 305 36120 93 3.8 1359 3.4 1214 93 +2066G *** 9-07 3 355 44150 96 4.3 1879 3.0 1323 96

CLEAR-ECHO ALTAR2-ET

USA 62916235 99%RHA-I TV TL TY TD GM 8/12 07/30/2006

+23P 99%R 8/2016 PTA +1253M +26F

PTA +402NM -.07%F -.05%P 32%US

PTA +4.5PL 2.64SCS +1.9DPR 6.0%DCE PTA +.22T -.21UDC +.16FLC 98%R 8/2016

BLK-J-RIDGE BOULDER 1130 USA 70759378 100%RHA-NA

09/09/2011

-8F# +5P# 35%R 8/2016 PTA +129M#

PTA +.1PL# 3.07SCS# -.1DPR# 8.2%DCE#

PTA +.54T# +.43UDC# +.00FLC# 32%R 8/2016

AGE X DAYS MILK DCRM % FAT % PRT DCRC * 1-10 3 285 21250 89 3.8 810 3.1 655 82

BOMAZ BOULDER-ET

USA 61167015 100%RHA-NA TV TL TY

PTPI 4-07 90 EEVV 02/21/2004

 PTA
 +1174M
 +11F
 +22P
 99%R
 8/2016

 PTA
 +235NM
 -.12%F
 -.05%P
 53%US

 PTA
 +2.0PL
 3.13SCS
 +.1DPR
 6.2%DCE

 PTA
 +1.00T
 +.94UDC
 +.21FLC
 98%R
 8/2016

BLK-J-RIDGE FORTUNE 702 USA 68578297 100%RHA-NA

11/07/2009

-----PTA -916M# -27F# -12P# 39%R 8/2016 PTA -1.9PL# 3.01SCS# -.3DPR#10.2%DCE#

PTA +.07T# -.08UDC# -.21FLC# 29%R 8/2016

AGE X DAYS MILK DCRM % FAT % PRT DCRC * 3-09 3 297 23010 88 4.0 926 3.1 712 81



РТРТ

1885 06/22/2014 FEMALE

50K GTPI

+1691G

PTPI

+1296

BLK-J-RIDGE BUENO 1885 USA 73416223 100%RHA-NA

M.E 29,586

+1738

CHRIS W. BEARD 6233 BEARD RD SANTA FE, TN 38482-3401 931/682-2220

PTA +924M# +7F# +21P# 39%R 8/2016 PTA +.6PL# 3.09SCS# +.4DPR# 9.0%DCE# PTA +.41T# -.30UDC# +.55FLC# 32%R 8/2016

Fresh 7-12-16 97 16 3,9 3.1

Bred 9-22-16 740 11477

50K GTPT J-K-R BW-MARSHLL BILLION-ET +1765G USA 132035749 100%RHA-NA TV TL TD 7-04 88 VE++ 11/05/2001

-16F +20P 99%R 8/2016 PTA +386M PTA +110NM -.11%F +.03%P 61%US PTA +1.7PL 3.00SCS +1.4DPR 7.1%DCE PTA -.01T -.24UDC +.78FLC 99%R 8/2016 50K GTPI

MTN-VIEW-S PT BUBBLES-ET USA 62847995 100%RHA-NA

01/17/2006 2-04 85 VVVV+

PTA +492M +26F +14P 89%R 8/2016 PTA +79NM +.03%F +.00%P PTA -.1PL 3.12SCS +.8DPR 9.6%DCE

PTA +.83T +.10UDC +.26FLC 88%R 8/2016 AGE X DAYS MILK DCRM % FAT % PRT DCRC

*** 1-10 3 220 19210 3.6 688 2.9 565 ____

50K GTPI +1922G

PINE-TREE ALTABUENO-ET USA 63685768 100%RHA-NA TV TL TY TD

GM 8/12 10/09/2007

PTA +1419M +25F +38P 99%R 8/2016 PTA +184NM -.10%F -.02%P 78%US PTA +.7PL 3.15SCS +1.3DPR 8.5%DCE

+.60T -.37UDC +.68FLC 95%R 8/2016

BLK-J-RIDGE GRAND 442 +1549 USA 65984585 100%RHA-NA 09/29/2008

+428M -11F +4P 57%R 8/2016 PTA +428M -11F +4P -49NM -.10%F -.03%P PTA

PTA +.4PL 3.02SCS -.6DPR 9.5%DCE PTA +.21T# -.22UDC# +.41FLC# 34%R 8/2016

AGE X DAYS MILK DCRM % FAT % PRT DCRC * 2-00 3 305 27790 97 3.6 992 2.9 803 89 PTA -589M -4F -20P 56%R 8/
* 4-08 3 305 35800 92 3.4 1217 2.8 1011 85 PTA -178NM +.07%F -.01%P
LIFE 1577 146370 3.4 5002 2.9 4277 PTA +.1PL 3.02SCS -.8DPR 11.7%DCE

RAUSCHER MARS 999-GRAND-ET RAUSCHER MAKS 333-GRAD 2.


USA 60839913 100%RHA-NA TR BY TV TL TD PTPI 6-01 94 EEEE GM 8/08 08/15/2002

> +13P 99%R 8/2016 PTA +841M -16F PTA -25NM -.17%F -.05%P 77%US PTA -.3PL 3.11SCS -.1DPR 7.7%DCE PTA +.99T +.40UDC +2.01FLC 99%R 8/2016

BLK-J-RIDGE GIBSON 891 USA 62729591 100%RHA-NA 06/18/2006

-4F -20P 56%R 8/2016 -----PTA -.58T# -.83UDC#-1.19FLC# 35%R 8/2016

> AGE X DAYS MILK DCRM % FAT % PRT DCRC * 2-03 3 305 21210 97 4.6 970 2.9 605 90



BLACKJACK RIDGE DAIRY

7500 G LAWRENCE RD SANTA FE, TN 38482-3393

931/682-2221

+1651

50K GTPI

+1789G

PTPT

+1515

06/25/2014 FEMALE

+1624G

PTPI

+1424

BLK-J-RIDGE ATLANTIC 1888 USA 73416226 98%RHA-NA

PTA +244M# -3F# -4P# 32%R 8/2016 PTA +.4PL# 2.99SCS# -.6DPR# 8.2%DCE# PTA +1.03T# +.80UDC# +.73FLC# 28%R 8/2016

Fresh 7-14-16 1061b 3.3 3.9

M.E 30,050

Bred 9-22-16 74011477

MAPLE-DOWNS-I G W ATLANTIC-ET CAN 8956383 100%RHA-NA TR TV TL TY TD 03/06/2007 4-05 88 VEVV

PTA +323M -17F -1P 99%R 8/2016 PTA +6NM -.11%F -.04%P 89%US PTA +1.6PL 2.87SCS +.3DPR 8.3%DCE PTA +1.93T +1.76UDC +1.33FLC 99%R 8/2016

BLK-J-RIDGE HB31 1399 USA 71503131 96%RHA-NA

09/13/2012

-7P# 28%R 8/2016 PTA +165M# +11F# PTA -.8PL# 3.10SCS# -1.5DPR# 8.0%DCE# PTA +.13T# -.17UDC# +.13FLC# 14%R 8/2016

50K GTPI +1880G BRAEDALE GOLDWYN CAN 10705608 100%RHA-NA TV TL TY 01/03/2000 CAN 08Y GP 84 GM 12/11

PTA -358M +13F +1P 99%R 8/2016 PTA +124NM +.10%F +.05%P 9%US PTA -.2PL 2.74SCS -.7DPR 6.1%DCE PTA +1.79T +1.51UDC +1.49FLC 99%R 8/2016 IMP GTPI

MD-DELIGHT DURHAM ATLEE-ET USA 131704103 100%RHA-NA

4-06 92 EEEEE GMD DOM 09/11/2001

PTA -580M -5F -17P 93%R 8/2016 PTA -139NM +.06%F +.00%P PTA -1.5PL 3.02SCS -1.9DPR 10.3%DCE PTA +2.53T +2.24UDC +1.98FLC 92%R 8/2016

AGE X DAYS MILK DCRM % FAT % PRT DCRC * 2-08 2 365 32520 92 4.3 1400 3.1 1013 92 *** 3-11 2 305 33700 94 5.7 1916 3.0 1021 94X 2ND NY FAT

365 38290 94 5.5 2091 3.1 1177 94X

3RD NY FAT

ALL-AMERICAN SR 3Y COW 2005 1st INTERNATIONAL SR 3Y & R I CH 2005

PTPT BLK-J-RIDGE BAXTER NO 31 +1620

USA 140631427 100%RHA-NA 11/28/2008

PTA +449M +35F -2P 80%R 8/2016 PTA +119NM +.07%F -.06%P100%US PTA +1.3PL 3.10SCS -1.5DPR

PTA -.22T# -.68UDC# -.15FLC# 38%R 8/2016

BLK-J-RIDGE HB 1 GOLD 889 USA 69404721 93%RHA-NA 10/06/2010

-13F# -11P# 30%R 8/2016 PTA -120M# PTA -2.8PL# 3.09SCS# -1.5DPR# 7.8%DCE# PTA +.48T# +.34UDC# +.40FLC# 17%R 8/2016

50K GTPI

+1715G

ртрт

+1643

50K GTPI

+1566G

PTPI

+1256

100% Registered Holstein Ancestry (RHA-NA)

PTPI +1553

1889 06/25/2014 FEMALE

BLK-J-RIDGE HB159 1889 USA 73416227 100%RHA-NA

RENEE BEARD 7500 G LAWRENCE RD

SANTA FE, TN 38482-3393 931/682-2220

PTA -144M# -13F# -7P# 20%R 8/2016 PTA -1.1PL# 2.99SCS# +.2DPR# 8.7%DCE# PTA +.53T# +.33UDC# +.86FLC# 19%R 8/2016

Fresh 7-1-16 6516 2.9 2.8

m.E 23,635

R-E-W SEAVER-ET USA 137012381 100%RHA-NA TY 12/08/2005

PTA -479M -28F -2P 99%R 8/2016 PTA -77NM -.04%F +.05%P 6%US
PTA -.3PL 2.72SCS -.7DPR 8.2%DCE

PTA +1.98T +1.67UDC +1.65FLC 98%R 8/2016

BLK-J-RIDGE TOYSTORY 185-ET

Bred 9-15-16 200HO2792 USA 63853170 1008RHA-NA 09/01/20 09/01/2007

PTA +114M +4F +2P PTA +52NM +.00%F -.01%P +2P 60%R 8/2016

PTA +52NM +.00%F -.01%P PTA +1.0PL 3.06SCS +.7DPR 7.7%DCE PTA -.11T# -.23UDC# +.08FLC# 32%R 8/2016

AGE X DAYS MILK DCRM % FAT % * 2-01 3 305 25810 97 3.9 998 3.2 814 90 * 3-01 3 305 25600 97 4.8 1232 2.8 728 88 * 5-11 3 305 31200 87 3.6 1111 2.9 920 80 PTPT * 7-00 3 305 32700 91 3.8 1238 2.9 964 84 +1679 LIFE 1940 181580 3.9 7127 3.0 5495

BLK-J-RIDGE SEAVER HB159 USA 142273799 100%RHA-NA 09/29/2011

PTA -183M# -12F# +0P# PTA +.4PL# 2.89SCS# +.0DPR# +0P# 40%R 8/2016

PTA +.94T# +.72UDC# +.87FLC# 33%R 8/2016

BLK-J-RIDGE TRESSEL 620 USA 68578215 100%RHA-NA

2-05 79 +V++F

09/08/2009

PTA -105M# -14F# -14P# 38%R 8/2016 PTA -2.6PL# 3.08SCS# +.3DPR# 9.4%DCE#

PTA +.11T -.06UDC +.84FLC 44%R 8/2016

3-09 3 305 22410 93 3.8 842 2.9 653 86 5-08 3 305 20950 97 3.2 669 3.0 623

LIFE 1545 125980 3.6 4512 2.9 3703

PTPI USA 138413103 100%RHA-NA +1427 12/15/2006

HARTLINE TRESSEL-ET

 PTA
 -90M
 -13F
 -4P
 94%R
 8/

 PTA
 -130NM
 -.03%F
 -.01%P100%US

 PTA
 -2.6PL
 2.98SCS
 -1.2DPR
 9.1%DCE
 -4P 94%R 8/2016

PTA +.92T +.81UDC +2.13FLC 91%R 8/2016

BLK-J-RIDGE TOUCHDOWN 581 AGE X DAYS MILK DCRM % FAT % PRT DCRC USA 61635059 100%RHA-NA 09/01/2004

> PTA -120M -14F-23P 56%R 8/2016

-PTA -257NM -.04%F -.07%P PTA -2.6PL 3.18SCS +1.7DPR 9.6%DCE PTA -1.07T#-1.15UDC#-1.12FLC# 29%R 8/2016

AGE X DAYS MILK DCRM % FAT % PRT DCRC * 2-00 3 305 29510 97 4.2 1244 2.4 705 90 * 3-03 3 305 20730 97 4.4 916 2.7 562 * 5-00 3 94 6690 4.7 312 2.6 175 562 90

P7 PTPI

+1941

1892 06/29/2014 FEMALE

50K GTPI

+1530G

CTPI

+1448

50K GTPI

+2136G

PTPI

+1647

BLK-J-RIDGE GABOR 1892 USA 73416230 100%RHA-NA

BLACKJACK RIDGE DAIRY 7500 G LAWRENCE RD SANTA FE, TN 38482-3393

931/682-2221

PTA +1189M# +11F# +20P# 34%R 8/2016 PTA +2.6PL# 2.92SCS# +.2DPR# 7.2%DCE# PTA +.96T# +.63UDC# +.62FLC# 33%R 8/2016

Fresh 8-16-16 82 16 4.2 3.5

m.E 24.710 OPSAL FINLEY-ET

USA 120780521 100%RHA-NA TV TL TY

11/03/1997 GM 1/08

+4P 99%R 8/2016 PTA +267M -18F PTA -125NM -.10%F -.02%P 43%US PTA -1.3PL 3.11SCS -.1DPR 10.1%DCE PTA +.67T +.29UDC -.82FLC 99%R 8/2016

JOHCAR CONVINCER GAMA-ET USA 50038790 100%RHA-NA TV

11/14/2000 4-02 88 EVVVV GMD

+4P 84%R 8/2016 PTA +577M +0F

PTA -165NM -.08%F -.05%P PTA -3.3PL 3.04SCS -3.3DPR 8.9%DCE PTA +.70T -.56UDC +.79FLC 83%R 8/2016

AGE X DAYS MILK DCRM % FAT % PRT DCRC *** 2-00 2 305 30580 100 3.7 1139 2.8 856 100

365 36370 100 3.7 1359 2.9 1039 100 HD GTPI -----

+1982G

WILLOW-MARSH-CC GABOR-ET USA 60845420 100%RHA-NA TR TV TL TY TD

8-10 94 EEEE GM 8/13 12/08/2003

+25P 99%R 8/2016 PTA +1740M +4F

PTA +266NM -.21%F -.10%P 60%US PTA +3.5PL 2.91SCS -.5DPR 6.3%DCE

PTA +1.41T +.94UDC +.38FLC 99%R 8/2016

BLK-J-RIDGE BEACON 1419 USA 72002670 100%RHA-NA

09/30/2012

+15P# 35%R 8/2016 PTA +637M# +18F# PTA +1.7PL# 2.92SCS# +.9DPR# 8.0%DCE# PTA +.50T# +.31UDC# +.86FLC# 34%R 8/2016 END-ROAD BEACON-ET

USA 136800233 100%RHA-NA TV TL TY

PTPI GM 4/11 09/10/2005 +1897

+39F +33P 99%R 8/2016 PTA +1249M

PTA +391NM -.03%F -.02%P 34%US PTA +2.5PL 2.93SCS +1.2DPR 7.2%DCE

PTA +1.01T +.40UDC +1.01FLC 99%R 8/2016

BLK-J-RIDGE ARMSTEAD 693-TW USA 68578288 100%RHA-NA

11/01/2009

-4F# -4P# 41%R 8/2016 PTA +25M#

PTA +.8PL# 2.90SCS# +.6DPR# 8.8%DCE# PTA -.01T# +.21UDC# +.70FLC# 37%R 8/2016

AGE X DAYS MILK DCRM % FAT % PRT DCRC * 4-10 3 305 32430 91 3.4 1108 2.8 923 85

LIFE 1221 114310 3.4 3849 2.8 3154



P6 PTPI

1895 07/04/2014 FEMALE

50K GTPI

+1460G

+1402

BLK-J-RIDGE MANIFOLD 1895 USA 73416233 99%RHA-NA

BLACKJACK RIDGE DAIRY 7500 G LAWRENCE RD SANTA FE, TN 38482-3393 931/682-2221

PTA +447M# +18F# +23P# 39%R 8/2016 PTA +1.7PL# 3.06SCS# +.5DPR# 7.1%DCE# PTA +.52T# +.15UDC# -.10FLC# 33%R 8/2016

Fresh 7-2-16 66 16 3.2 2.9

m.E. 23,069

Bred 9-4-16 2004010457 MAINSTREAM MARSH AEROINE HISA 131601848 1008RHA-NA

HD GTPT O-BEE MANFRED JUSTICE-ET USA 122358313 100%RHA-NA TR TV TL TD

7-07 94 EEEE GM 12/11 03/08/1998

+28P 99%R 8/2016 PTA +248M +40F PTA +371NM +.12%F +.08%P 60%US PTA +2.8PL 2.85SCS +2.7DPR 6.6%DCE PTA -1.13T -1.30UDC +.17FLC 99%R 8/2016

CTPI +1803

USA 131601848 100%RHA-NA TV TL 3-11 88 EEEVV GMD DOM 07/12/2001

PTA +934M +29F +20P PTA +222NM -.02%F -.03%P +20P 68%R 8/2016 PTA +2.0PL 2.96SCS -1.0DPR 8.1%DCE

PTA +.25T +.13UDC -.65FLC 66%R 8/2016 AGE X DAYS MILK DCRM % FAT % PRT DCRC

*** 1-11 2 365 40390 99 4.1 1641 3.2 1286 99X *** 3-02 2 365 42120 100 4.0 1691 3.1 1319 100 50K GTPI *** 4-05 2 365 48820 100 4.1 1999 2.9 1429 100

ERBACRES DAMION
USA 130263722 100%RHA-NA TR TV TL TY TD
07/23/2000

+2307G 3RD WA MILK

MAINSTREAM MANIFOLD 4.1 5749 3.1 4391 USA 135747713 100%RHA-NA TV TY TD LIFE 1231 141830 GM 8/15 09/26/2004

PTA +1509M +68F +54P 99%R PTA +604NM +.04%F +.03%P 23%US +54P 99%R 8/2016

PTA +4.4PL 3.00SCS +2.2DPR 6.2%DCE PTA +.41T +.24UDC -.74FLC 98%R 8/2016

PTPI 11-01 96 EEEE 07/23/2000 BLK-J-RIDGE DAMION 231 +1429 USA 64860132 99%RHA-NA 09/26/2007

-8P 57%R 8/2016

PTA -616M -32F -.03%F +.04%P PTA -174NM PTA -1.1PL 3.12SCS -1.2DPR 7.9%DCE PTA +.62T# +.05UDC# +.55FLC# 33%R 8/2016 USA 61361504 99%RHA-NA

-32F

 PTA
 -839M
 -70F
 -13P
 99%R
 8/

 PTA
 -286NM
 -.15%F
 +.05%P
 42%US

 PTA
 -1.0PL
 3.13SCS
 -1.0DPR
 7.3%DCE
 -70F -13P 99%R 8/2016

PTA +2.11T +1.15UDC +2.31FLC 99%R 8/2016 BLK-J-RIDGE FORBIDDEN 1387

05/17/2004 AGE X DAYS MILK DCRM % FAT % PRT DCRC * 2-02 3 294 22220 97 4.1 912 3.2 714 90 PTA -318M +6F -5P 57%R 8/
* 3-01 3 305 24660 97 5.0 1229 3.2 796 88 PTA -50NM +.07%F +.02%P
* 5-09 3 305 29300 91 3.7 1093 3.0 871 84 PTA -.4PL 3.06SCS -1.4DPR 8.6%DCE -5P 57%R 8/2016

LIFE 1570 130220 4.0 5166 3.1 4039 PTA -.87T#-1.05UDC#-1.21FLC# 33%R 8/2016 AGE X DAYS MILK DCRM % FAT % PRT DCRC

* 1-10 3 305 24090 96 4.5 1094 2.9 710 88 * 3-04 3 262 24780 5.2 1285 3.1 756

+1835G

+1655G

PTPI

+1471

100% Registered Holstein Ancestry (RHA-NA)

P6 PTPI

PTPI

1896 07/07/2014 FEMALE +1889

BLK-J-RIDGE MUGNUS 1896 USA 73416234 100%RHA-NA

BLACKJACK RIDGE DAIRY 7500 G LAWRENCE RD SANTA FE, TN 38482-3393 931/682-2221

PTA +304M# +29F# +24F# 33%R 8/2016 PTA -2.7PL# 3.00SCS# -.2DPR# 7.3%DCE# PTA +1.16T# +.79UDC# +.50FLC# 33%R 8/2016

Fresh 7-28-16 83 16 2.7 2.6

M.E. 25,828

Bred 9-27-16 294016754

HD GTPI LONG-LANGS OMAN OMAN-ET USA 135746776 100%RHA-NA TV TL TY TD 4-11 85 VVV+ GM 12/13 04/30/2004

PTA +554M +46F +45P 99%R PTA +389NM +.09%F +.11%P 24%US +45P 99%R 8/2016 PTA -.1PL 2.97SCS +1.6DPR 5.2%DCE PTA +.46T +.51UDC -.10FLC 99%R 8/2016

GOLD-N-OAKS S MARBELLA-ET USA 62213305 100%RHA-NA 2-08 89 EVEVE GMD DOM

09/03/2005

PTA +428M +11F +9P 94%R 8/2016 PTA -6NM -.02%F -.01%P PTA -3.5PL 2.97SCS -.6DPR 7.6%DCE

PTA +2.31T +1.50UDC +1.75FLC 94%R 8/2016

AGE X DAYS MILK DCRM % FAT % PRT DCRC *** 2-00 2 305 26040 95 4.2 1093 3.0 779 95 365 31580 95 4.2 1321 3.0 948 95

50K GTPI -----+2221G

MR GOLDNOAKS MAGNUS-ET USA 68771322 100%RHA-NA TR TV TL TY TD

03/09/2010 5-06 93 EEEV

PTA +557M +63F +50P 99%R 8/2016 PTA +333NM +.16%F +.12%P 87%US PTA -3.2PL 2.95SCS +.5DPR 6.6%DCE

PTA +1.57T +1.15UDC +.61FLC 98%R 8/2016

+1558

BLK-J-RIDGE FREMONT 1308 USA 71503040 100%RHA-NA 06/03/2012

PTA +50M# -6F# -2P# 34%R 8/2016 PTA -2.1PL# 3.04SCS# -.9DPR# 8.0%DCE# PTA +.75T# +.43UDC# +.39FLC# 32%R 8/2016

AGE X DAYS MILK DCRM % FAT % PRT DCRC * 2-01 3 305 27400 83 3.6 987 2.7 743 78 * 3-01 3 305 26870 97 3.4 910 3.0 816 88 PTA +76M#

50K GTPI DUCKETT-SA FREMONT-ET

USA 139716674 100%RHA-NA TY 01/14/2009

USA 65984740 100%RHA-NA

PTA +24M -2F +0P 98%R 8/
PTA -46NM -.01%F +.00%P 59%US
PTA -2.3PL 2.98SCS -.5DPR 6.9%DCE +0P 98%R 8/2016 PTA +1.40T +1.06UDC +.45FLC 96%R 8/2016

BLK-J-RIDGE RENEW 597

06/07/2009 -9F# -3P# 39%R 8/2016 -PTA -1.8PL# 3.10SCS# -1.2DPR# 9.1%DCE# PTA +.09T# -.20UDC# +.32FLC# 32%R 8/2016

AGE X DAYS MILK DCRM % FAT % PRT DCRC * 4-02 3 183 18990 3.6 678 2.7 513

PTPI +1595

+1739

1898 07/08/2014 FEMALE

BLK-J-RIDGE BRAXTON 1898 USA 73416236 100%RHA-NA

BLACKJACK RIDGE DAIRY 7500 G LAWRENCE RD SANTA FE, TN 38482-3393 931/682-2221

PTA +797M# +3F# +9P# 35%R 8/2016 PTA -.6PL# 3.06SCS# -3.2DPR# 7.6%DCE# PTA +1.45T# +.56UDC# +.24FLC# 33%R 8/2016

Fresh 8-19-16

8616 2.3 2.9 m.E. 25,426

HD GTPI +1925G PICSTON SHOTTLE-ET

GBR 598172 100%RHA-NA TV TL TY GM 12/11 07/23/1999

PTA +478M +26F +10P 99%R 8/2016

PTA +209NM +.03%F -.02%P 12%US PTA +1.7PL 2.77SCS -.2DPR 8.1%DCE PTA +1.24T +.91UDC +.76FLC 99%R 8/2016

IMP GTPI +1288G

HD GTPI

+2081G

PTPI

+1399

REGANCREST-PR BARBIE-ET USA 60602011 100%RHA-NA TV 7-01 92 EEEEE GMD DOM

07/24/2001

PTA -366M -38F -12P 95%R 8/2016 PTA -432NM -.09%F +.00%P PTA -6.8PL 3.17SCS -4.8DPR 8.2%DCE

PTA +2.27T +2.11UDC +1.37FLC 95%R 8/2016

AGE X DAYS MILK DCRM % FAT % PRT DCRC *** 2-06 2 305 26720 103 3.9 1054 3.1 834 95 365 31690 103 3.9 1237 3.1 990 95

77K GTPI *** 6-08 2 197 22860 3.7 845 2.7 622 +1451G -----

REGANCREST S BRAXTON-ET USA 61898423 100%RHA-NA TR TV TL TY TD 11/12/2005 5-09 95 EEEV

H.M. ALL-AMERICAN JR 3Y COW 2004

ENSENADA TABOO PLANET-ET

USA 60597003 100%RHA-NA TR TV TL TY TD

+2P 99%R 8/2016 PTA +1012M -12F PTA -232NM -.18%F -.10%P 51%US

PTA -3.2PL 3.06SCS -5.3DPR 6.8%DCE PTA +2.59T +1.10UDC +1.47FLC 99%R 8/2016

BLK-J-RIDGE PLANET 618 USA 68578213 100%RHA-NA 09/07/2009

+16P# 39%R 8/2016 PTA +582M# +18F# PTA +2.0PL# 3.06SCS# -1.0DPR# 8.3%DCE# PTA +.31T# +.01UDC#-1.00FLC# 33%R 8/2016

AGE X DAYS MILK DCRM % FAT % PRT DCRC * 3-03 3 305 31410 88 4.3 1341 2.8 884 81

03/03/2003 PTPI 4-11 90 EEVV GM 12/13 +46P 99%R 8/2016 +40F PTA +1622M

PTA +471NM -.07%F -.01%P 62%US PTA +5.1PL 3.04SCS -1.2DPR 6.8%DCE PTA +.58T +.34UDC -1.34FLC 99%R 8/2016

BLK-J-RIDGE LHEROS 260 USA 64860161 100%RHA-NA

10/28/2007

-4F -14P 58%R 8/2016 -PTA -458M PTA -168NM +.05%F +.00%P

PTA -1.2PL 3.08SCS -.8DPR 9.8%DCE PTA +.03T# -.32UDC# -.66FLC# 32%R 8/2016

AGE X DAYS MILK DCRM % FAT % * 1-10 3 305 18020 98 4.5 813 3.1 561 90 * 3-01 3 305 29650 96 4.5 1343 3.0 878 89 * 6-10 3 305 31440 91 3.7 1170 2.9 914 84 LIFE 2103 172220 4.2 7151 3.0 5188



P6 PTPT

1900 07/10/2014 FEMALE

4.1 5749 3.1 4391

PTPI

+1620

PTPI

BLK-J-RIDGE MANIFOLD 1900 USA 73416238 100%RHA-NA

+1886 BLACKJACK RIDGE DAIRY 7500 G LAWRENCE RD

SANTA FE, TN 38482-3393 931/682-2221

PTA +633M# +36F# +23P# 32%R 8/2016 PTA +1.8PL# 3.03SCS# +.4DPR# 7.4%DCE# PTA +.15T# -.07UDC# -.46FLC# 29%R 8/2016

Fresh 7-18-16

62 16 2.7 3.0 m.E. 20,113

MAINSTREAM MANIFOLD

Bred 9-29-16 74010920

HD GTPT O-BEE MANFRED JUSTICE-ET +1961G USA 122358313 100%RHA-NA TR TV TL TD 7-07 94 EEEE GM 12/11 03/08/1998

+28P 99%R 8/2016 PTA +248M +40F

PTA +371NM +.12%F +.08%P 60%US
PTA +2.8PL 2.85SCS +2.7DPR 6.6%DCE
PTA -1.13T -1.30UDC +.17FLC 99%R 8/2016

CTPI MAINSTREAM MARSH AEROINE +1803

USA 131601848 100%RHA-NA TV TL 07/12/2001 3-11 88 EEEVV GMD DOM

+20P 68%R 8/2016 PTA +934M +29F PTA +222NM -.02%F -.03%P PTA +2.0PL 2.96SCS -1.0DPR 8.1%DCE PTA +.25T +.13UDC -.65FLC 66%R 8/2016

AGE X DAYS MILK DCRM % FAT % PRT DCRC

*** 1-11 2 365 40390 99 4.1 1641 3.2 1286 99X *** 3-02 2 365 42120 100 4.0 1691 3.1 1319 100 50K GTPI *** 4-05 2 365 48820 100 4.1 1999 2.9 1429 100

+2307G 3RD WA MILK

USA 135747713 100%RHA-NA TV TY TD

LIFE 1231 141830 GM 8/15 09/26/2004

+68F +54P 99%R 8/2016 PTA +1509M PTA +604NM +.04%F +.03%P 23%US

PTA +4.4PL 3.00SCS +2.2DPR 6.2%DCE PTA +.41T +.24UDC -.74FLC 98%R 8/2016

BLK-J-RIDGE HB31 1152 +1472

USA 70759400 100%RHA-NA 10/03/2011 PTA -243M# +4F# -8P# 30%R 8/2016

PTA -.8PL# 3.05SCS# -1.4DPR# 8.5%DCE# PTA -.12T# -.37UDC# -.17FLC# 18%R 8/2016

AGE X DAYS MILK DCRM % FAT % PRT DCRC

* 1-09 3 303 21920 91 3.4 742 2.9 631 83 * 2-09 3 305 24950 84 3.4 846 2.9 731 * 3-09 3 268 22570 3.5 788 3.1 697

BLK-J-RIDGE BAXTER NO 31 BLK-U-KIDUB D.M.... USA 140631427 100%RHA-NA 11/28/2008 PTPI 11/28/2008

-2P 80%R 8/2016 PTA +449M +35F PTA +119NM +.07%F -.06%P100%US PTA +1.3PL 3.10SCS -1.5DPR

PTA -.22T# -.68UDC# -.15FLC# 38%R 8/2016 +1335

BLK-J-RIDGE FORTUNE 662 USA 68578257 100%RHA-NA 10/01/2009

-28F# -13P# 41%R 8/2016 78 PTA -934M# PTA -2.8PL# 3.00SCS# -1.2DPR# 8.8%DCE# ---PTA -.01T# -.05UDC# -.19FLC# 34%R 8/2016

> AGE X DAYS MILK DCRM % FAT % PRT DCRC * 3-09 3 149 14500 3.7 534 2.8 412



PTPI +1653

+1478

1901 07/11/2014 FEMALE

06/29/2003

50K GTPI

09/03/1997

+1532G

PTPT

+1436

BLK-J-RIDGE DURABLE 1901 840003125564895 99%RHA-I

BLACKJACK RIDGE DAIRY 7500 G LAWRENCE RD SANTA FE, TN 38482-3393

931/682-2221

PTA -136M# +19F# -11P# 34%R 8/2016 PTA -.6PL# 2.78SCS# -.9DPR# 8.3%DCE# PTA +.39T# +.10UDC#+1.36FLC# 33%R 8/2016

Fresh 7-28-16 6616 2.4 2.6

m.E. 21,669

Bred 9-23-16 200402792

50K GTPI PURSUIT SEPTEMBER STORM-ET +1532G CAN 6820564 100%RHA-NA RC TV TL TY 09/03/1997 GM 2/07 CAN EX

PTA -461M +20F -20P 99%R 8/2016 PTA -120NM +.14%F -.02%P 12%US PTA -2.9PL 2.95SCS -2.2DPR 10.7%DCE PTA +1.02T +.56UDC +2.10FLC 99%R 8/2016 IMP GTPI

+1960G RONELEE OUTSIDE DABBLE-ET USA 134644585 100%RHA-NA TV TL TY

+20P 97%R 8/2016 PTA +926M -1F PTA +273NM -.13%F -.03%P

6-08 91 EEEEE 2E GMD DOM

PTA +4.8PL 2.85SCS +.2DPR 7.6%DCE PTA +.99T +.77UDC +.48FLC 96%R 8/2016

AGE X DAYS MILK DCRM % FAT % PRT DCRC
*** 2-00 3 365 37850 100 3.1 1168 2.9 1114 90 *** 3-06 3 365 42250 100 3.6 1525 2.9 1236 89 50K GTPI *** 5-03 3 305 38050 99 3.6 1378 2.9 1119 89 +1834G 365 44530 99 3.6 1612 2.9 1313 89 +1834G

LIFE 2021 185730 3.6 6757 3.0 5614

RONELEE SS DURABLE USA 136747211 100%RHA-NA RC TV TL TY TD 4-11 90 EVVE GM 12/11 07/12/2005

-6P 99%R 8/2016 +202M +34F PTA PTA +189NM +.10%F -.04%P 76%US PTA +.3PL 2.63SCS -.8DPR 6.1%DCE

+.51T +.39UDC +1.72FLC 99%R 8/2016

BLK-J-RIDGE SEPT STORM 1327 USA 71503059 99%RHA-I 07/06/2012

-15P# 35%R 8/2016 PTA -473M# +4F# PTA -1.5PL# 2.93SCS# -1.0DPR#10.4%DCE# PTA +.27T# -.19UDC#+1.00FLC# 31%R 8/2016 PURSUIT SEPTEMBER STORM-ET

PURSULT SEPTEMBER SIGNAL CAN 6820564 100%RHA-NA RC TV TL TY PTPI CAN EX GM 2/07

+20F -20P 99%R 8/2016 PTA -461M PTA -120NM +.14%F -.02%P 12%US PTA -2.9PL 2.95SCS -2.2DPR 10.7%DCE

PTA +1.02T +.56UDC +2.10FLC 99%R 8/2016

BLK-J-RIDGE CARPENTER 856 USA 69404688 99%RHA-I 08/28/2010

-9P# 39%R 8/2016 PTA -485M# -12F# PTA -.1PL# 2.91SCS# +.3DPR#10.0%DCE# PTA -.48T# -.93UDC# -.10FLC# 26%R 8/2016

AGE X DAYS MILK DCRM % FAT % PRT DCRC * 2-09 3 305 30910 92 4.1 1259 2.9 908 85

1902

+2147G

50K GTPI +1942G

> PTPT +1394M

100% Registered Holstein Ancestry (RHA-NA)

PTPI

+1811M BLACKJACK RIDGE DAIRY 7500 G LAWRENCE RD

931/682-2221

SANTA FE, TN 38482-3393

07/12/2014 FEMALE

BLK-J-RIDGE PEOTI 1902 840003125564894 100%RHA-NA

MACE YIELD EVALUATION PTA +430M# +18F# +28P# 33%R 8/2016 PTA -1.0PL# 3.14SCS# -.4DPR# 8.4%DCE#

PTA +.63T# +.41UDC# +.46FLC# 32%R 8/2016

Fresh 7-23-16

9516 3,1 3,3 m.e 28,398

HD GTPT

LONG-LANGS OMAN OMAN-ET USA 135746776 100%RHA-NA TV TL TY TD

4-11 85 VVV+ GM 12/13 04/30/2004

+45P 99%R 8/2016 PTA +554M +46F PTA +389NM +.09%F +.11%P 24%US

PTA -.1PL 2.97SCS +1.6DPR 5.2%DCE PTA +.46T +.51UDC -.10FLC 99%R 8/2016

50K GTPI

+1985G WELCOME GOLDWYN PENYA

USA 62577996 100%RHA-NA

11/24/2005 2-07 89 VVVEE GMD DOM

 PTA
 +688M
 +24F
 +28P
 94%R
 8/P

 PTA
 +226NM
 -.01%F
 +.03%P

 PTA
 -.1PL
 2.99SCS
 -.7DPR
 6.9%DCE
 +28P 94%R 8/2016

PTA +1.42T +1.11UDC +1.65FLC 93%R 8/2016

*** 2-00 3 305 30130 97 3.5 1066 3.1 929 97 365 34780 97 3.5 1203 3.1 1093 97

50K GTPI *** 6-07 3 150 16780 3.8 643 2.9 492

+1958G -----

WELCOME PEOTI-ET USA 69207565 100%RHA-NA TR TV TL TY TD 2-01 85 V+V+ 02/11/2010

PTA +405M +36F +44P 99%R PTA +218NM +.08%F +.12%P 97%US +44P 99%R 8/2016

PTA -1.1PL 3.11SCS +.0DPR 8.0%DCE

MORNINGVIEW ALTATOTOTAL
USA 137959538 100%RHA-NA TV TL TY TD PTA +.45T +.18UDC +.53FLC 97%R 8/2016 09/18/2006 PTPT

+1667M BLK-J-RIDGE TOYOTA 1351

USA 71503083 100%RHA-NA

07/31/2012 MACE YIELD EVALUATION

PTA +454M# +0F# +11P# 34%R 8/2016 PTA -.8PL# 3.16SCS# -.8DPR# 8.7%DCE#

PTA +.81T# +.64UDC# +.39FLC# 29%R 8/2016

AGE X DAYS MILK DCRM % FAT % PRT DCRC * 1-11 3 305 26100 84 3.3 851 2.8 730 78

PTA +1056M +21F PTA +233NM -.07%F +.01%P 39%US

MORNINGVIEW ALTATOYOTA

+35P 99%R 8/2016

PTA +.9PL 3.20SCS +.0DPR 8.2%DCE PTA +1.01T +.92UDC +.35FLC 97%R 8/2016

BLK-J-RIDGE HB 1 GOLD 849 USA 69404681 100%RHA-NA

08/21/2010 MACE YIELD EVALUATION

_____PTA -149M# -21F# -13P# 35%R 8/2016 PTA -2.5PL# 3.11SCS# -1.5DPR# 9.1%DCE# PTA +.61T# +.36UDC# +.43FLC# 17%R 8/2016

HD GTPI +1459G

CTPI

PRT DCRC

+1390

09/07/1997

-9P 99%R 8/2016

09/19/2004

99% Registered Holstein Ancestry (RHA-I)

PTPT +1731

1904 07/17/2014 FEMALE

BLK-J-RIDGE REGNO 1904-TW 840003125564892 99%RHA-I

BLACKJACK RIDGE DAIRY 7500 G LAWRENCE RD

SANTA FE, TN 38482-3393 931/682-2221

PTA +242M# +4F# +5P# 36%R 8/2016 PTA +2.4PL# 3.03SCS# +.8DPR# 6.3%DCE# PTA -.25T# -.04UDC# -.25FLC# 28%R 8/2016

Fresh 7-29-16 97 16 3.2 3.4

m.E 27,691

Bred 9-29-16 200110 10457 KNS RENDEZVOUS DEU 353764102 S

50K GTPI LADYS-MANOR PL SHAMROCK-ET +2272G USA 68977120 100%RHA-NA TR TV TL TY TD 4-10 88 EVE+ GM 12/14 09/11/2009

+39F +19P 99%R 8/2016 PTA +1102M PTA +581NM -.01%F -.05%P 83%US
PTA +7.7PL 2.80SCS +2.6DPR 4.2%DCE
PTA +.84T +1.02UDC +.01FLC 99%R 8/2016

50K GTPI +2152G

DEU 353764102 99%RHA-I

03/08/2010

+43P 83%R 8/2016 PTA +301M +61F PTA +422NM +.18%F +.12%P

PTA -.1PL 2.91SCS +.1DPR 7.1%DCE PTA +.69T +.63UDC +.14FLC 76%R 8/2016

P7 50K GTPI +2028G

GO-FARM REGNO-ET ITA 19991002585 99%RHA-I TV TL TY 03/10/2012

PTA +697M +33F +24P 85%R PTA +411NM +.02%F +.02%P100%US +24P 85%R 8/2016

PTA +3.4PL 2.96SCS +1.2DPR 4.1%DCE

PTA -.03T +.41UDC -.56FLC 76%R 8/2016

BLK-J-RIDGE STORMATIC 900 +1433

USA 62729600 100%RHA-NA 09/07/2006

PTA

~25F

-14P 59%R 8/2016 -214M -25r -.06%F -.03%P -87NM PTA PTA +1.4PL 3.09SCS +.4DPR 8.4%DCE

AGE X DAYS MILK DCRM % FAT % PRT DCRC * 1-11 3 305 21700 97 3.7 798 2.9 621 90 PTA -426M -28F -18P * 3-01 3 305 26820 97 3.8 1029 2.9 780 90 PTA -85NM -.05%F -.02%P

4-01 3 295 31730 97 4.4 1390 2.6 837 89 PTA +1.4PL 2.90SCS +2.8DPR 8.8%DCE * 6-07 3 305 29290 94 3.6 1063 2.7 787 87 PTA -1.67T -.72UDC -1.57FLC 49%R 8/2016 * 8-10 3 162 16610 3.1 513 2.7 451 LIFE 2289 197430 3.6 7159 2.8 5524 AGE X DAYS MILK DCRM % FAT % PR

PTA -.47T# -.48UDC# +.07FLC# 37%R 8/2016

-28F -18P 62%R 8/2016

3-04 74 G+FFF

COMESTAR STORMATIC-ET

+28M -19F

BLK-J-RIDGE WIZARD 615

USA 62046226 100%RHA-NA

CAN 6947936 100%RHA-NA TV TL

PTPI CAN EX GM 2/07

PTA

LIFE 2289 197430 3.6 7159 2.8 5524 AGE X DAYS MILK DCRM % FAT % PRT DCRC
* 1-11 3 305 19450 97 3.7 727 2.9 559 90
* 2-11 3 305 25160 97 3.9 986 2.7 691 91

PTA -158NM -.08%F -.04%P 11%US PTA -.9PL 3.22SCS -1.8DPR 8.7%DCE PTA +.74T -.24UDC +1.70FLC 99%R 8/2016

* 4-02 3 304 25140 97 4.0 1001 2.6 661 87 * 5-01 3 305 22480 97 4.1 921 2.9 653 91



PTPI

1907 07/15/2014 FEMALE

BLK-J-RIDGE BRAXTON 1907 840003125564889 100%RHA-NA +1518

PTPI

+1590

BLACKJACK RIDGE DAIRY 7500 G LAWRENCE RD SANTA FE, TN 38482-3393 931/682-2221

PTA +533M# -17F# +2P# 34%R 8/2016 PTA -1.8PL# 3.03SCS# -3.5DPR# 7.0%DCE# PTA +1.79T# +.97UDC#+1.02FLC# 33%R 8/2016

Fresh 9-7-16 8116 3.1 2.5

PICSTON SHOTTLE-ET

HD GTPI +1925G

+1288G

50K GTPI

+1637G

PTPI

GBR 598172 100%RHA-NA TV TL TY

GM 12/11 07/23/1999

+10P 99%R 8/2016 PTA +478M +26F PTA +209NM +.03%F -.02%P 12%US PTA +1.7PL 2.77SCS -.2DPR 8.1%DCE PTA +1.24T +.91UDC +.76FLC 99%R 8/2016 IMP GTPI

REGANCREST-PR BARBIE-ET USA 60602011 100%RHA-NA TV 7-01 92 EEEEE GMD DOM

07/24/2001

-38F -12P 95%R 8/2016 PTA -366M PTA -432NM -.09%F +.00%P PTA -6.8PL 3.17SCS -4.8DPR 8.2%DCE

PTA +2.27T +2.11UDC +1.37FLC 95%R 8/2016

AGE X DAYS MILK DCRM % FAT % *** 2-06 2 305 26720 103 3.9 1054 3.1 834 95 365 31690 103 3.9 1237 3.1 990 95

77K GTPI *** 6-08 2 197 22860 3.7 845 2.7 622 +1451G -----

REGANCREST S BRAXTON-ET USA 61898423 100%RHA-NA TR TV TL TY TD 5-09 95 EEEV 11/12/2005

H.M. ALL-AMERICAN JR 3Y COW 2004

PTA +1012M -12F +2P 99%R 8/2016 PTA -232NM -.18%F -.10%P 51%US

PTA -3.2PL 3.06SCS -5.3DPR 6.8%DCE

PTA +2.59T +1.10UDC +1.47FLC 99%R 8/2016

MR MINISTER USA 133588633 100%RHA-NA TM TV TL TY 06/05/2002

BLK-J-RIDGE MINISTER 1317 USA 71503049 100%RHA-NA 06/25/2012

> +2P# 35%R 8/2016 -21F#

PTA +54M# PTA -.3PL# 3.00SCS# -1.6DPR# 7.2%DCE# PTA +.98T# +.84UDC# +.56FLC# 33%R 8/2016

+51M -24F +6P 99%R 8/2016 PTA

PTA -19NM -.09%F +.02%P 16%US PTA -.7PL 2.86SCS -1.7DPR 6.6%DCE PTA +1.02T +1.08UDC +.48FLC 99%R 8/2016

USA 69404710 100%RHA-NA 09/25/2010

+1547 BLK-J-RIDGE SANCHEZ 878

AGE X DAYS MILK DCRM % FAT % PRT DCRC * 2-00 3 305 21460 84 3.1 672 2.8 611 79

-----PTA +56M# -18F# -3P# 40%R 8/2016 PTA +.1PL# 3.13SCS# -1.4DPR# 7.7%DCE# PTA +.94T# +.60UDC# +.63FLC# 33%R 8/2016

> AGE X DAYS MILK DCRM % FAT % PRT DCRC * 2-08 3 305 23530 92 3.5 824 2.8 662 85

PTPI +1724

1908 07/16/2014 FEMALE

50K GTPI

+1656G

+1763G

ртрт

+1201

BLK-J-RIDGE CHELIOS 1908 840003125564888 99%RHA-I

RENEE BEARD

7500 G LAWRENCE RD SANTA FE, TN 38482-3393 931/682-2220

PTA -140M# +20F# +0P# 35%R 8/2016 PTA -.4PL# 3.03SCS# -1.8DPR# 8.5%DCE# PTA +1.30T# +.93UDC#+1.35FLC# 33%R 8/2016

Fresh 8-2-16

6516 3.3 2.6

m.E. 22,173

Bred 9-29-16 200402828

50K GTPI EMERALD-ACR-SA T-BAXTER +1917G

USA 132973942 100%RHA-NA B/R TV TL TY TD 04/07/2002

PTA +1207M +48F +14P 99%R PTA +292NM +.01%F -.08%P 19%US +14P 99%R 8/2016 PTA +3.1PL 3.05SCS -2.5DPR 7.7%DCE PTA +.92T +.49UDC +1.02FLC 99%R 8/2016

DOMICOLE G W SHELIVE-ET CAN 7817758 100%RHA-NA

03/01/2006 2-03 87 VVVVV

PTA -1004M -8F -20P 90%R 8/2016 PTA -99NM +.11%F +.04%P PTA -.9PL 2.88SCS -1.7DPR 8.1%DCE

PTA +2.15T +1.87UDC +1.97FLC 89%R 8/2016

*** 2-00 2 102 7880 4.3 335 2.8 224

50K GTPI

+1476

DOMICOLE CHELIOS-ET +1976G

CAN 7927543 100%RHA-NA B/R TV TL TY TD 01/13/2008 CAN 03Y VG 86

PTA +102M +41F +11P 99%R 8/2016 PTA +209NM +.14%F +.03%P 49%US PTA +1.0PL 2.87SCS -4.3DPR 7.4%DCE

PTA +2.62T +1.91UDC +2.61FLC 98%R 8/2016

BLK-J-RIDGE SANDY 816 USA 69404648 99%RHA-I

04/20/2010

PTA -381M# -2F# -11P# 39%R 8/2016 PTA -1.8PL# 3.18SCS# +.7DPR# 9.5%DCE#

PTA -.03T# -.05UDC# +.09FLC# 32%R 8/2016

AGE X DAYS MILK DCRM % FAT % PRT DCRC * 2-09 3 305 24880 93 4.0 985 3.0 749 86

* 4-02 3 300 23150 85 4.2 983 3.0 704

* 5-03 3 194 12810 3.8 483 3.1 403

AGE X DAYS MILK DCRM % FAT % PRT DCRC

50K GTPI

SANDY-VALLEY TALENT-ET SANDY-VALLEY TALENT-ET
USA 134426763 99%RHA-I TV TL

08/03/2003 PTPI 5-01 83 +V++

PTA -112M +31F +4P 99%R 8/2016 PTA +150NM +.13%F +.03%P 68%US PTA +.4PL 3.26SCS +1.0DPR 8.6%DCE

PTA +.29T +.19UDC +.85FLC 99%R 8/2016

USA 62046405 100%RHA-NA 10/31/2005

BLK-J-RIDGE DUNDEE 794

-34F -26P 57%R 8/2016 PTA -650M

PTA -372NM -.04%F -.02%P -PTA -3.9PL 3.09SCS +.4DPR 10.3%DCE

PTA -.35T# -.28UDC# -.68FLC# 29%R 8/2016

AGE X DAYS MILK DCRM % FAT % * 2-03 3 305 22410 97 4.2 939 2.8 635 90 * 3-03 3 305 25530 96 4.2 1084 2.8 718 * 4-05 3 177 14550 4.1 592 2.5 370 718 86

P6 PTPT

+1982G

+1889M

1910 07/17/2014 FEMALE

50K GTPI

+1530G

HD GTPI

+2081G

PTPT

BLK-J-RIDGE GABOR 1910 840003125564886 100%RHA-NA

MACE YIELD EVALUATION

PTA +1111M# +11F# +21P# 34%R 8/2016 PTA +3.5PL# 2.97SCS# -.1DPR# 7.1%DCE# PTA +.72T# +.33UDC# -.29FLC# 33%R 8/2016

Fresh 9-6-16 85 16 3.3 2.7 BLACKJACK RIDGE DAIRY 7500 G LAWRENCE RD SANTA FE, TN 38482-3393 931/682-2221

OPSAL FINLEY-ET USA 120780521 100%RHA-NA TV TL TY GM 1/08 11/03/1997

-18F +4P 99%R 8/2016 PTA +267M PTA -125NM -.10%F -.02%P 43%US PTA -1.3PL 3.11SCS -.1DPR 10.1%DCE PTA +.67T +.29UDC -.82FLC 99%R 8/2016

CTPI +1448 JOHCAR CONVINCER GAMA-ET USA 50038790 100%RHA-NA TV

4-02 88 EVVVV GMD 11/14/2000 +0F +4P 84%R 8/2016 PTA +577M

PTA -165NM -.08%F -.05%P PTA -3.3PL 3.04SCS -3.3DPR 8.9%DCE PTA +.70T -.56UDC +.79FLC 83%R 8/2016

AGE X DAYS MILK DCRM % FAT % *** 2-00 2 305 30580 100 3.7 1139 2.8 856 100 365 36370 100 3.7 1359 2.9 1039 100

HD GTPI -----

WILLOW-MARSH-CC GABOR-ET

USA 60845420 100%RHA-NA TR TV TL TY TD

8-10 94 EEEE GM 8/13 12/08/2003

+4F +25P 99%R 8/2016 PTA +1740M PTA +266NM -.21%F -.10%P 60%US

PTA +3.5PL 2.91SCS -.5DPR 6.3%DCE

PTA +1.41T +.94UDC +.38FLC 99%R 8/2016

PTPI 4-11 90 EEVV GM 12/13 03/03/2003 BLK-J-RIDGE PLANET 1398 +1795M

USA 71503130 100%RHA-NA

09/13/2012

MACE YIELD EVALUATION

PTA +481M# +17F# +16P# 35%R 8/2016 PTA +3.4PL# 3.02SCS# +.4DPR# 7.9%DCE#

PTA +.02T# -.29UDC# -.96FLC# 33%R 8/2016

AGE X DAYS MILK DCRM % FAT % PRT DCRC * 1-10 3 305 21090 85 4.0 842 3.0 625 79

* 2-09 3 216 18180 3.9 714 3.4 611

+46P 99%R 8/2016 +40F PTA +1622M

PTA +471NM -.07%F -.01%P 62%US PTA +5.1PL 3.04SCS -1.2DPR 6.8%DCE

PTA +.58T +.34UDC -1.34FLC 99%R 8/2016

+1497M BLK-J-RIDGE DEX 754

USA 68578349 100%RHA-NA

12/26/2009

ENSENADA TABOO PLANET-ET

USA 60597003 100%RHA-NA TR TV TL TY TD

12/26/20 MACE YIELD EVALUATION

PTA -661M# -7F# -15P# 40%R 8/2016

-PTA +1.6PL# 2.99SCS# +1.9DPR# 9.0%DCE#

PTA -.54T# -.91UDC# -.58FLC# 33%R 8/2016

AGE X DAYS MILK DCRM % FAT % PRT DCRC * 3-07 3 302 26130 87 3.9 1023 2.9 768 80

+1985G

PTPI

99% Registered Holstein Ancestry (RHA-I) P5 PTPI

+1832

РТРТ

+1710

07/17/2014 FEMALE

BLK-J-RIDGE PEOTI 1913 840003125564883 99%RHA-I

BLACKJACK RIDGE DAIRY 7500 G LAWRENCE RD SANTA FE, TN 38482-3393 931/682-2221

PTA +396M# +16F# +25P# 33%R 8/2016 PTA +.2PL# 3.10SCS# +.2DPR# 7.8%DCE# PTA +.41T# +.30UDC# +.39FLC# 32%R 8/2016

Fresh 7-15-16

89 16 3.2 2.9

m.E 27,523

Bred 9-29-16 200H02770

HD GTPI LONG-LANGS OMAN OMAN-ET +2147G USA 135746776 100%RHA-NA TV TL TY TD 4-11 85 VVV+ GM 12/13 04/30/2004

 PTA
 +554M
 +46F
 +45P
 99%R
 8,

 PTA
 +389NM
 +.09%F
 +.11%P
 24%US

 PTA
 -.1PL
 2.97SCS
 +1.6DPR
 5.2%DCE
 +45P 99%R 8/2016 PTA +.46T +.51UDC -.10FLC 99%R 8/2016 50K GTPI

WELCOME GOLDWYN PENYA USA 62577996 100%RHA-NA 2-07 89 VVVEE GMD DOM 11/24/2005

PTA +688M +24F +28P 94%R 8/2016 PTA +226NM -.01%F +.03%P PTA -.1PL 2.99SCS -.7DPR 6.9%DCE PTA +1.42T +1.11UDC +1.65FLC 93%R 8/2016

AGE X DAYS MILK DCRM % FAT % PRT DCRC *** 2-00 3 305 30130 97 3.5 1066 3.1 929 97 365 34780 97 3.5 1203 3.1 1093 97

50K GTPI *** 6-07 3 150 16780 3.8 643 2.9 492 +1958G -----

WELCOME PEOTI-ET USA 69207565 100%RHA-NA TR TV TL TY TD 2-01 85 V+V+ 02/11/2010

+36F +44P 99%R 8/2016 PTA +405M PTA +218NM +.08%F +.12%P 97%US

PTA -1.1PL 3.11SCS +.0DPR 8.0%DCE PTA +.45T +.18UDC +.53FLC 97%R 8/2016

BLK-J-RIDGE PUNCH 1350 USA 71503082 99%RHA-I 07/29/2012

+6P# 33%R 8/2016 -4F#PTA +387M# PTA +1.4PL# 3.08SCS# +.4DPR# 7.6%DCE#

AGE X DAYS MILK DCRM % FAT % PRT DCRC

PTA +.37T# +.42UDC# +.25FLC# 30%R 8/2016

* 1-11 3 305 29000 85 3.4 980 2.9 827 79 * 2-11 3 305 24750 97 3.8 929 3.1 770 88 -----PTA +.2PL# 3.19SCS# -1.1DPR# 9.2%DCE#

50K GTPI MR FARNEAR SUPER PUNCH-ET +1982G USA 68571328 100%RHA-NA TV TL TY TD 04/04/2010

PTA +1011M +3F +21P 92%R 8/2016 PTA +243NM -.13%F -.03%P100%US PTA +2.6PL 2.96SCS +1.9DPR 6.0%DCE PTA +.97T +1.09UDC +.59FLC 87%R 8/2016

+1439 BLK-J-RIDGE FINAL 554 USA 65984697 99%RHA-I 03/08/2009 PTA -238M# -11F# -9P# 40%R 8/2016

PTA -.23T# -.25UDC# -.10FLC# 33%R 8/2016

AGE X DAYS MILK DCRM % FAT % PRT DCRC * 2-00 3 305 27370 90 4.1 1126 2.9 788 83 _____



+1448

50K GTPI

+1675G

PTPI

+1323M

100% Registered Holstein Ancestry (RHA-NA)

PTPI

07/18/2014 FEMALE

BLK-J-RIDGE GABOR 1914 840003125564882 100%RHA-NA

MACE YIELD EVALUATION

PTA +540M# -2F# +5P# 35%R 8/2016 PTA +2.6PL# 2.95SCS# +.7DPR# 7.7%DCE#

PTA +.44T# +.02UDC# -.10FLC# 33%R 8/2016

Fresh 7-11-16

80 lb 3.4 3.0

M.E 25,383

Bred 9-22-16 260 HO2792 USA 50038790 1008RHA-NA TV

50K GTPI OPSAL FINLEY-ET +1530G

USA 120780521 100%RHA-NA TV TL TY GM 1/08 11/03/1997

PTA +267M -18F +4F 99%R 8, PTA -125NM -.10%F -.02%P 43%US PTA -1.3PL 3.11SCS -.1DPR 10.1%DCE +4P 99%R 8/2016

PTA +.67T +.29UDC -.82FLC 99%R 8/2016 CTPI

JOHCAR CONVINCER GAMA-ET 4-02 88 EVVVV GMD

BLACKJACK RIDGE DAIRY

7500 G LAWRENCE RD SANTA FE, TN 38482-3393

931/682-2221

11/14/2000

PTA +577M +0F +4P 84%R 8/2016 PTA -165NM -.08%F -.05%P PTA -3.3PL 3.04SCS -3.3DPR 8.9%DCE

PTA +.70T -.56UDC +.79FLC 83%R 8/2016

AGE X DAYS MILK DCRM % FAT % PRT DCRC *** 2-00 2 305 30580 100 3.7 1139 2.8 856 100 365 36370 100 3.7 1359 2.9 1039 100

12/01/2001

-3P 99%R 8/2016

HD GTPI -----+1982G

PTPI 5-07 93 EEEE

PTA -403M

WILLOW-MARSH-CC GABOR-ET USA 60845420 100%RHA-NA TR TV TL TY TD

8-10 94 EEEE GM 8/13 12/08/2003

PTA +1740M +4F +25P 99%R 8/2016 PTA +266NM -.21%F -.10%P 60%US PTA +3.5PL 2.91SCS -.5DPR 6.3%DCE

PTA +1.41T +.94UDC +.38FLC 99%R 8/2016

BLK-J-RIDGE DEX 754 +1497M USA 68578349 100%RHA-NA 12/26/2009

MACE YIELD EVALUATION PTA -661M# -7F# -15P# 40%R 8/2016 PTA +1.6PL# 2.99SCS# +1.9DPR# 9.0%DCE# PTA -.54T# -.91UDC# -.58FLC# 33%R 8/2016

AGE X DAYS MILK DCRM % FAT % PRT DCRC * 3-07 3 302 26130 87 3.9 1023 2.9 768 80

PTA -.23T -.46UDC -.97FLC 99%R 8/2016 BLK-J-RIDGE EISENHOWER 303 USA 64860204 100%RHA-NA

01/10/2008 MACE YIELD EVALUATION -PTA -918M -36F -26P 61%R 8/2016

MR REGANCREST DEX-ET

MR REGARCES: DEA-DI USA 60540246 100%RHA-NA TR TV TL TD

+22F

PTA +90NM +.14%F +.03%P 92%US PTA +1.6PL 2.97SCS +1.6DPR 8.3%DCE

PTA -170NM -.01%F +.01%P PTA +1.5PL 3.00SCS +2.1DPR 9.6%DCE PTA -.85T#-1.35UDC# -.19FLC# 32%R 8/2016

AGE X DAYS MILK DCRM % FAT % PRT DCRC * 1-11 3 281 17240 97 3.5 607 3.0 520 90 * 2-10 3 283 23010 96 4.1 944 3.0 701 89



+1770

07/18/2014 FEMALE

BLK-J-RIDGE JORDAN 1915 840003125564881 100%RHA-NA

BLACKJACK RIDGE DAIRY 7500 G LAWRENCE RD SANTA FE, TN 38482-3393 931/682-2221

PTA +340M# +13F# -2P# 39%R 8/2016 PTA +1.4PL# 2.87SCS# +.6DPR# 7.3%DCE# PTA +.56T# +.62UDC# +.40FLC# 36%R 8/2016

Fresh 7-9-16 100 lbs 4.4 3.7 M.E 30,046 Bred 9-8-16 200H02792

50K GTPI +1880G BRAEDALE GOLDWYN CAN 10705608 100%RHA-NA TV TL TY 01/03/2000 CAN 08Y GP 84 GM 12/11

+1P 99%R 8/2016 PTA -358M +13F PTA +124NM +.10%F +.05%P 9%US
PTA -.2PL 2.74SCS -.7DPR 6.1%DCE
PTA +1.79T +1.51UDC +1.49FLC 99%R 8/2016 50K GTPI

GILLETTE-I DURHAM JERICO CAN 8143479 100%RHA-NA TV CAN EX

01/29/2000

+1655G

50K GTPI

+1917G

PTPI

+1410

+0P 89%R 8/2016 PTA -80M -14F PTA +47NM -.04%F +.01%P PTA +1.0PL 2.81SCS +1.6DPR 6.5%DCE PTA -.18T +.06UDC -.24FLC 87%R 8/2016

AGE X DAYS MILK DCRM % FAT % PRT CAN 2-00 3 365 39357 2.8 1111 3.2 1250 CAN 3-05 3 305 37983 3.7 1389 2.6 997 50K GTPI CAN 4-05 3 365 57304 4.0 2310 2.7 1536 +1837G CAN 7-11 3 365 36581 3.8 1391 3.1 1134 LIFE 1780 197036 3.7 7273 3.0 5832

GILLETTE JORDAN-ETS CAN 7588022 100%RHA-NA BY TV TL TD CAN 04Y VG 87

11/07/2005 -----

-3P 99%R 8/2016 -47M +6F PTA +142NM +.03%F -.01%P 8%US PTA +.4PL 2.78SCS +1.6DPR 6.0%DCE PTA +1.01T +1.23UDC +.75FLC 98%R 8/2016

EMERALD-ACR-SA T-BAXTER EMERALD-ACK-SA T-DAALDA USA 132973942 100%RHA-NA B/R TV TL TY TD CTPI 04/07/2002 +1703

BLK-J-RIDGE BAXTER 425 USA 65984568 100%RHA-NA 2-10 82 +VG++ 09/13/2008

+14P 99%R 8/2016 +48F PTA +1207M PTA +292NM +.01%F -.08%P 19%US
PTA +3.1PL 3.05SCS -2.5DPR 7.7%DCE
PTA +.92T +.49UDC +1.02FLC 99%R 8/2016

PTA +726M PTA +144NM -1P 57%R 8/2016 +20F -.03%F -.08%P PTA +2.3PL 2.95SCS -.5DPR 8.6%DCE PTA +.11T +.01UDC +.05FLC 45%R 8/2016 USA 61220635 100%RHA-NA

BLK-J-RIDGE FINLEY 484 10/05/2003

AGE X DAYS MILK DCRM % FAT % PRT DCRC 2-03 3 305 30250 96 4.5 1375 2.5 769 89 PTA -204M -12F -12P 4-08 3 305 33610 94 3.3 1098 2.5 831 87 PTA -115NM -.02%F -.02%P -12P 63%R 8/2016 5-10 3 305 33450 85 3.4 1146 2.5 844 79 PTA -.4PL 2.98SCS +1.6DPR 9.7%DCE LIFE 1444 140080 3.6 5073 2.6 3575 PTA -.70T#-1.09UDC#-1.28FLC# 29%R 8/2016

> AGE X DAYS MILK DCRM % FAT % PRT DCRC 2-01 3 282 20530 96 4.3 887 2.7 563 88 3-00 3 305 25480 97 4.7 1202 2.9 741 90 PRT DCRC 4-00 3 289 25690 97 3.9 992 2.9 751 90 4-11 3 305 23740 98 4.1 965 2.9 685 91 6-07 3 305 26070 97 4.9 1265 2.8 729 89 LIFE 2096 160720 4.2 6770 2.9 4699



+1843G

50K GTPI

+1492G

100% Registered Holstein Ancestry (RHA-NA)

PTPT

1916 07/18/2014 FEMALE

BLK-J-RIDGE BRAWLER 1916 840003125564880 100%RHA-NA +1778

CHRIS W. BEARD 6233 BEARD RD SANTA FE, TN 38482-3401

931/682-2220

-1F# +14P# 35%R 8/2016 PTA +346M# PTA +.4PL# 2.98SCS# -.2DPR# 8.0%DCE# PTA +.66T# +.48UDC# +.89FLC# 32%R 8/2016

Fresh 7-9-16 100 16 4.4 3.7

M.E. 30,046

Bred 9-8-16 200402792

50K GTPI EMERALD-ACR-SA T-BAXTER USA 132973942 100%RHA-NA B/R TV TL TY TD 04/07/2002

+14P 99%R 8/2016 PTA +1207M +48F PTA +292NM +.01%F -.08%P 19%US PTA +3.1PL 3.05SCS -2.5DPR 7.7%DCE PTA +.92T +.49UDC +1.02FLC 99%R 8/2016

GEN-I-BEO SHOTTLE BARBI-ET CAN 102438052 100%RHA-NA TY

12/23/2005 CAN EX 92

+17F -10P 88%R 8/2016 РТА -682M PTA +178NM +.16%F +.04%P PTA +2.3PL 2.75SCS +1.6DPR 8.0%DCE

PTA +.69T +1.11UDC +.06FLC 87%R 8/2016

AGE X DAYS MILK DCRM % FAT % PRT DCRC CAN 2-00 2 365 30284 4.3 1302 3.3 1000 CAN 4-11 2 365 32231 4.6 1472 3.4 1085 50K GTPI CAN 6-06 2 305 30465 4.8 1453 3.2 976

GEN-I-BEO BRAWLER-ET CAN 104854291 100%RHA-NA TV TL TY TD CAN 04Y VG 87

4.8 1656 3.3 1136 4.6 5040 365 34749 +2105G LIFE 1552 122274 4.6 5648 3.4 4167

11/22/2007 -----

+29P 99%R 8/2016 +691M+22F PTA +336NM -.01%F +.03%P 5%US PTA +2.3PL 2.88SCS +.4DPR 6.9%DCE

PTA +1.17T +1.09UDC +1.32FLC 97%R 8/2016

PTPI BLK-J-RIDGE MAGISTRAT 860 +1454 USA 69404692 100%RHA-NA 08/29/2010

-1P# 39%R 8/2016 PTA +1M# -23F# PTA +1M# -23F# -1P# 39%R 8/2 PTA -1.5PL# 3.08SCS# -.8DPR# 9.1%DCE#

PTA +.14T# -.13UDC# +.45FLC# 32%R 8/2016

AGE X DAYS MILK DCRM % FAT % PRT DCRC * 2-10 3 305 29970 90 3.7 1114 3.0 896 83 3-10 3 305 30000 85 3.9 1172 3.0 898 79 PTA -256M * 4-10 3 117 9510 3.7 352 3.0 283

MY-JOHN MAGISTRATE-ET MY-JOHN MAGISTRAL _-USA 52345943 100%RHA-NA TV TL 03/17/2003

> +6P 98%R 8/2016 PTA +258M -22F PTA -91NM -.11%F +.00%P 93%US PTA -.8PL 3.06SCS -.2DPR 9.4%DCE PTA -.23T -.59UDC +.50FLC 93%R 8/2016

PTPT BLK-J-RIDGE MORTY 420 +1421 USA 65984563 100%RHA-NA

-8P 58%R 8/2016 -23F PTA -256M -23F -8P 58%R 8/
PTA -184NM -.05%F +.00%P
-PTA -2.2PL 3.10SCS -1.4DPR 8.8%DCE

09/12/2008

PTA +.51T# +.34UDC# +.40FLC# 36%R 8/2016

AGE X DAYS MILK DCRM % FAT % PRT DCRC * 1-11 3 305 21020 97 4.3 901 3.2 674 88 4-03 3 305 28090 88 3.7 1027 2.8 798 81



HD GTPI

CTPI

+1351

06/04/1994

+1351G

100% Registered Holstein Ancestry (RHA-NA)

PTPI

+1381

1918 07/18/2014 FEMALE +1808

BLK-J-RIDGE CANYON 1918 840003125564878 100%RHA-NA

BLACKJACK RIDGE DAIRY 7500 G LAWRENCE RD SANTA FE, TN 38482-3393 931/682-2221

PTA -16M# +32F# +11P# 36%R 8/2016 PTA +1.7PL# 3.08SCS# -.7DPR# 9.7%DCE# PTA +.75T# +.33UDC# +.41FLC# 33%R 8/2016

Fresh 8-24-16 94 165 4.0 3.1 M.E. 27,312

50K GTPI +2028G E-LONGVIEW CM-ET USA 62190170 100%RHA-NA TV TL TY 4-10 90 EEVV GM 12/12 09/14/2006 +58F +29P 99%R 8/2016 PTA +797M PTA +394NM +.10%F +.02%P 67%US
PTA +2.2PL 3.00SCS -.4DPR 8.5%DCE
PTA +.48T +.56UDC -.48FLC 98%R 8/2016

50K GTPI +2284G SEAGULL-BAY OMAN MIRROR-ET HSA 62115945 100%RHA-NA 11/12/2004 3-09 86 +VVVV DOM

+57F +39P 95%R 8/2016 PTA +355M PTA +547NM +.16%F +.10%P PTA +4.2PL 3.01SCS +2.7DPR 6.9%DCE PTA +.61T +.51UDC +1.06FLC 94%R 8/2016

AGE X DAYS MILK DCRM % FAT % PRT DCRC *** 1-11 2 305 26850 96 4.2 1120 3.3 884 96 340 29320 96 4.2 1230 3.3 971 96 P9 50K GTPI *** 3-00 2 305 32310 100 4.3 1400 3.4 1087 100X +2228G 365 36430 100 4.4 1606 3.4 1235 100X

ROYLANE CM CANYON 5836-ET USA 71293923 100%RHA-NA

BLK-J-RIDGE GIBSON 657

04/09/2012 3-05 90 EE+E

PTA +76F +37P 87%R 8/2016 +543M PTA +504NM +.20%F +.08%P100%US PTA +2.5PL 3.14SCS -.2DPR 7.3%DCE PTA +2.5PL 3.14SCS -.2DPR 7.3%DCE SILKY GIBSON-ET
PTA +.98T +1.07UDC +1.05FLC 80%R 8/2016 CAN 6215479 100%RHA-NA BY TV TL

USA 62046268 100%RHA-NA 12/01/2004 3-01 85 +VVGV -16P 58%R 8/2016 -13F PTA -574M

PTA -163NM +.03%F +.01%P PTA +.8PL 3.02SCS -1.2DPR 12.0%DCE PTA +.51T -.41UDC -.24FLC 52%R 8/2016

AGE X DAYS MILK DCRM % FAT % PRT DCRC 2-01 3 305 23670 97 4.8 1135 3.0 711 89 PTA -142M -14F -12P 61%R 8/2016 3-09 3 305 20590 97 4.4 913 3.2 651 92 PTA -131NM -.03%F -.03%P * 4-10 3 210 13260 5.3 706 3.3 440 PTA -.1PL 3.21SCS +.6DPR 10.2%DCE * 8-03 3 305 24190 94 4.4 1074 2.8 689 87 PTA -.87T -1.11UDC -.33FLC 49%R 8/2016 LIFE 1844 127520 4.8 6076 3.1 3907

SILKY GIBSON-ET CTPI CAN EX 96

> -23P 99%R 8/2016 +3F PTA -1046M

PTA -218NM +.16%F +.03%P 10%US PTA +.0PL 2.91SCS -2.6DPR 14.3%DCE PTA +.64T +.25UDC -.33FLC 99%R 8/2016 BLK-J-RIDGE RUBYTOM 871

USA 124716007 100%RHA-NA 2-06 81 G+GE+ 08/30/1998

AGE X DAYS MILK DCRM % FAT % PRT DCRC 2-00 3 305 23150 94 4.3 1003 2.8 659 94 3-00 3 305 24340 94 4.0 977 2.9 713 86 * 4-03 3 274 21950 97 4.4 972 2.8 610 88 * 5-02 3 305 17420 97 4.1 720 2.9 501 88 * 6-03 3 305 21190 97 4.6 968 2.9 616 90 * 7-05 3 258 17620 4.8 837 2.7 478

8-05 3 155 12870 3.5 453 2.6 334 LIFE 2015 141470 4.3 6061 2.8 4003 * 8-05 3 155 12870

PTPI

+1602

PTPI

+1410

99% Registered Holstein Ancestry (RHA-NA)

P6 PTPI

+1884

07/18/2014 FEMALE

BLK-J-RIDGE ANCHOR 1919 840003125564877 99%RHA-NA

BLACKJACK RIDGE DAIRY 7500 G LAWRENCE RD SANTA FE, TN 38482-3393

931/682-2221

PTA +324M# +33F# +11P# 30%R 8/2016 PTA -.9PL# 2.98SCS# +.9DPR# 7.4%DCE# PTA +1.10T# +.92UDC# +.22FLC# 24%R 8/2016

Fresh 8-23-16 112 16 3.4 2.9 m.E. 30,002

50K GTPI +2340G MARBRI FACEBOOK-ET CAN 10847042 100%RHA-NA TR TV TL TY TD 03/28/2010 CAN 02Y VG 86 GM 8/15

+44P 99%R 8/2016 PTA +1092M +79F +476NM +.14%F +.04%P 50%US +.8PL 2.96SCS +2.7DPR 6.4%DCE PTA +476NM PTA PTA +1.40T +.79UDC +.22FLC 98%R 8/2016 50K GTPI

+1913G RC-LC GOLDWYN ATM USA 62898841 100%RHA-NA TV TL 4-03 92 EEVEE DOM 03/26/2006

+3P 94%R 8/2016 +43F PTA +21M PTA +136NM +.16%F +.01%P PTA -2.5PL 2.80SCS +.2DPR 6.2%DCE PTA +1.73T +1.72UDC +.25FLC 93%R 8/2016

FAT % PRT DCRC AGE X DAYS MILK DCRM % * 2-02 2 305 28240 96 4.5 1257 3.3 933 96X 365 33460 96 4.5 1510 3.4 1130 96

P9 50K GTPI ** 3-10 2 365 37630 94 4.9 1848 3.3 1223 94 +2267G -----

RMW ANCHOR-ET USA 70885451 100%RHA-NA TY 12/06/2011

5th E FALL NATL JR 2Y COW 2008

+25P 89%R 8/2016 +805M +67F PTA PTA +392NM +.13%F +.00%P 20%US -.5PL 2.89SCS +2.6DPR 4.2%DCE

PTA +1.95T +1.90UDC +.38FLC 80%R 8/2016

BLK-J-RIDGE LOCKET 1074 USA 70228927 98%RHA-NA 07/09/2011

-3P# 32%R 8/2016 PTA -158M# -2F# PTA -1.3PL# 3.06SCS# -.8DPR#10.6%DCE# PTA +.25T# -.07UDC# +.05FLC# 17%R 8/2016

TY-ERIN TALENT LOCKET-ET USA 138514082 100%RHA-NA TR

05/26/2007 PTPI 3-03 86 VV+V +51M -17F +7P 72%R 8/2016 PTA

PTA -42NM -.07%F +.02%P100%US PTA +.8PL 3.15SCS -1.8DPR PTA +.98T# +.78UDC# +.73FLC# 44%R 8/2016

BLK-J-RIDGE HB50 98 USA 63331961 96%RHA-NA 12/31/2006

-366M +14F-12P 55%R 8/2016 PTA PTA -135NM +.10%F +.00%P PTA -3.4PL 2.96SCS +.2DPR 10.7%DCE PTA -.49T# -.91UDC# -.64FLC# 23%R 8/2016

AGE X DAYS MILK DCRM % FAT % PRT DCRC * 2-01 3 305 25140 96 4.6 1145 3.0 742 85 * 3-03 3 305 29010 97 6.0 1743 2.9 827 88

+1503

P6 PTPT

+1905

1921 07/20/2014 FEMALE

BLK-J-RIDGE PEOTI 1921 840003125564875 98%RHA-NA

BLACKJACK RIDGE DAIRY 7500 G LAWRENCE RD SANTA FE, TN 38482-3393 931/682-2221

+32F# +30P# 35%R 8/2016 PTA +470M# PTA +.7PL# 3.01SCS# +.1DPR# 8.4%DCE# PTA +.27T# -.06UDC# +.36FLC# 32%R 8/2016

Fresh 8-8-16 63 lb 3.4 3.1

M.E 20,656

HD GTPI LONG-LANGS OMAN OMAN-ET +2147G USA 135746776 100%RHA-NA TV TL TY TD 4-11 85 VVV+ GM 12/13 04/30/2004

+45P 99%R 8/2016 PTA +554M +46F PTA +389NM +.09%F +.11%P 24%US PTA -.IPL 2.97SCS +1.6DPR 5.2%DCE PTA +.46T +.51UDC -.10FLC 99%R 8/2016 50K GTPI

WELCOME GOLDWYN PENYA USA 62577996 100%RHA-NA 2-07 89 VVVEE GMD DOM

11/24/2005

+1985G

50K GTPI +2136G

> PTPI +1540

+688M +24F +28P 94%R 8/2016 PTA +226NM -.01%F +.03%P PTA -.1PL 2.99SCS -.7DPR 6.9%DCE PTA +1.42T +1.11UDC +1.65FLC 93%R 8/2016

AGE X DAYS MILK DCRM % FAT % PRT DCRC *** 2-00 3 305 30130 97 3.5 1066 3.1 929 97

365 34780 97 3.5 1203 3.1 1093 97 50K GTPI *** 6-07 3 150 16780 3.8 643 2.9 492

WELCOME PEOTI-ET USA 69207565 100%RHA-NA TR TV TL TY TD 02/11/2010

2-01 85 V+V+ PTA +405M +36F +44P 99%R PTA +218NM +.08%F +.12%P 97%US +44P 99%R 8/2016

PTA -1.1PL 3.11SCS +.0DPR 8.0%DCE PTA +.45T +.18UDC +.53FLC 97%R 8/2016

BLK-J-RIDGE BEACON 1345 USA 71503077 96%RHA-NA 07/25/2012

+15P# 39%R 8/2016 PTA +535M# +28F# PTA +2.4PL# 2.91SCS# +.1DPR# 8.8%DCE# PTA +.08T# -.30UDC# +.19FLC# 32%R 8/2016

AGE X DAYS MILK DCRM % FAT % PRT DCRC * 1-11 3 305 25600 85 4.3 1101 2.9 748 79

END-ROAD BEACON-BA USA 136800233 100%RHA-NA TV TL TY PTPI GM 4/11 09/10/2005

+33P 99%R 8/2016 PTA +1249M +39F +33P 99%R PTA +391NM -.03%F -.02%P 34%US PTA +2.5PL 2.93SCS +1.2DPR 7.2%DCE PTA +1.01T +.40UDC +1.01FLC 99%R 8/2016

BLK-J-RIDGE JURYMAN 587 USA 65984730 93%RHA-NA

END-ROAD BEACON-ET

+1958G -----

+1843

04/29/2009

+17F -4P 57%R 8/2016 * 3-00 3 305 24490 97 4.0 971 3.2 775 87 PTA -180M +17F -4P 57%R 8/ PTA -.86T#-1.00UDC# -.64FLC# 29%R 8/2016

> AGE X DAYS MILK DCRM % FAT % PRT DCRC 5-05 3 305 32780 94 4.3 1401 3.0 974 87 LIFE 1438 113420 4.2 4795 3.0 3372

BLACKJACK RIDGE DAIRY

7500 G LAWRENCE RD SANTA FE, TN 38482-3393

931/682-2221

+1666

1922 07/21/2014 FEMALE

50K GTPI

PTPI

BLK-J-RIDGE WHITEFACE 1922

840003125564874 93%RHA-NA

+4F# +3P# 33%R 8/2016 PTA -.3PL# 3.09SCS# -1.7DPR# 8.4%DCE# PTA +.93T#+1.15UDC# +.94FLC# 32%R 8/2016

Fresh 7-17-16 8616 3.3 2.9

m.E 26,726 Bred 9-29-16 200H02770

HD GTPI +1911G SANDY-VALLEY BOLTON-ET USA 131823833 100%RHA-NA BY TV TL 5-11 90 EE+V GM 4/11 09/11/2001

PTA +1340M +46F +33P 99%R 8/2016 PTA +200NM -.01%F -.03%P 20%US PTA -.3PL 3.06SCS -4.0DPR 10.7%DCE PTA +1.42T +1.46UDC +1.05FLC 99%R 8/2016 50K GTPI GILLETTE BLITZ 2ND WEDDING-ET +1650G

01/07/2004 CAN 03Y VG 87 PTA +763M +24F -5P 89%R 8/2016 PTA +6NM -.02%F -.10%P PTA -.8PL 2.90SCS -2.6DPR 8.9%DCE PTA +1.23T +.40UDC +.69FLC 88%R 8/2016

CAN 8872097 100%RHA-NA

50K GTPI +1739G

+1598

GILLETTE WHITEFACE-ETS CAN 8932164 100%RHA-NA TY 05/02/2007

PTA +1224M

+20F +19P 98%R 8/2016 PTA +68NM -.09%F -.07%P 75%US

PTA -1.1PL 3.28SCS -3.7DPR 8.5%DCE PTA +1.51T +1.49UDC +.72FLC 96%R 8/2016

BLK-J-RIDGE EMPHASIS 1161 USA 70759409 87%RHA-NA

10/15/2011

PTA +3M# -12F# -14P# 35%R 8/2016 PTA +.6PL# 2.89SCS# +.4DPR# 8.3%DCE#

PTA +.34T# +.81UDC#+1.16FLC# 33%R 8/2016

AGE X DAYS MILK DCRM % FAT %

* 1-09 3 305 24550 90 3.5 869 2.9 708 83 * 2-09 3 305 27620 85 3.5 976 3.0 820 79 PTA -13M# +9F# -12P# 40%R 8/2016 * 3-09 3 305 26250 97 3.4 885 3.1 808 87 PTA -.7PL# 2.98SCS# -.3DPR# 9.3%DCE#

HENKESEEN EMPHASIS-ET +1735G HENKESEEN EMPHASIS-LI USA 61855137 100%RHA-NA TR TV TL TY TD 11/22/2004 PTPI 7-11 90 EEEV

-32F -15P 99%R 8/2016 +18M PTA PTA +36NM -.12%F -.06%P 77%US
PTA +1.9PL 2.80SCS +1.1DPR 7.2%DCE
PTA +1.17T +1.99UDC +2.19FLC 99%R 8/2016

+1466

USA 64860087 75%RHA-NA 09/22/2009

BLK-J-RIDGE AIRRAID 1486

_____PTA -.49T# -.38UDC# +.13FLC# 33%R 8/2016

AGE X DAYS MILK DCRM % FAT % PRT DCRC * 5-01 3 301 29630 94 3.9 1145 3.0 884 87 LIFE 1275 124300 4.1 5108 3.0 3723

PTPT +1800

1923 07/21/2014 FEMALE

50K GTPI

+1738G

PTPI

BLK-J-RIDGE GABOR 1923 840003125564873 98%RHA-I

BLACKJACK RIDGE DAIRY 7500 G LAWRENCE RD

SANTA FE, TN 38482-3393 931/682-2221

PTA +882M# +1F# +15P# 33%R 8/2016 PTA +1.1PL# 2.99SCS# -.8DPR# 7.3%DCE# PTA +1.04T# +.65UDC# +.60FLC# 32%R 8/2016

Fresh 7-21-16

7216 1.9 2.9

m.E. 25,418

Bred 9-13-16 200 HO2770

50K GTPI +1530G OPSAL FINLEY-ET

USA 120780521 100%RHA-NA TV TL TY GM 1/08 11/03/1997

PTA +267M -18F +4P 99%R 8/2016 PTA -125NM -.10%F -.02%P 43%US PTA -1.3PL 3.11SCS -.1DPR 10.1%DCE PTA +.67T +.29UDC -.82FLC 99%R 8/2016

CTPI +1448 JOHCAR CONVINCER GAMA-ET

USA 50038790 100%RHA-NA TV

4-02 88 EVVVV GMD 11/14/2000

+4P 84%R 8/2016 +0F PTA +577M PTA -165NM -.08%F -.05%P

PTA -3.3PL 3.04SCS -3.3DPR 8.9%DCE PTA +.70T -.56UDC +.79FLC 83%R 8/2016

*** 2-00 2 305 MILK DCRM % FAT % PRT DCRC
*** 2-00 2 305 30580 100 3.7 1139 2.8 856 100
365 36370 100 3.7 1359 2.9 1039 100 PRT DCRC

HD GTPI -----+1982G

WILLOW-MARSH-CC GABOR-ET USA 60845420 100%RHA-NA TR TV TL TY TD

8-10 94 EEEE GM 8/13 12/08/2003

PTA +1740M +4F +25P 99%R PTA +266NM -.21%F -.10%P 60%US +25P 99%R 8/2016

PTA +3.5PL 2.91SCS -.5DPR 6.3%DCE PTA +1.41T +.94UDC +.38FLC 99%R 8/2016

PTPI BLK-J-RIDGE AUCTION 1407 +1617 USA 72002658 96%RHA-I

-3F# +5P# 34%R 8/2016 PTA +23M# PTA -1.3PL# 3.06SCS# -1.1DPR# 8.2%DCE# PTA +.67T# +.35UDC# +.81FLC# 30%R 8/2016

09/20/2012

AGE X DAYS MILK DCRM % FAT % PRT DCRC * 1-10 3 305 28720 85 3.3 960 2.8 816 79

CAR-J AUCTION USA 69137841 100%RHA-NA 11/28/2009

> +11P 95%R 8/2016 ~3F PTA +185M PTA -15NM -.04%F +.02%P100%US PTA -1.4PL 2.97SCS -.3DPR 8.1%DCE

PTA +1.23T +.59UDC +1.53FLC 89%R 8/2016 +1504 BLK-J-RIDGE FINAL 557 USA 65984700 93%RHA-I

-1P# 40%R 8/2016 -3F# -PTA -139M# PTA -1.1PL# 3.14SCS# -1.9DPR# 8.2%DCE# PTA +.10T# +.11UDC# +.08FLC# 32%R 8/2016

03/13/2009

1925

PTPT

+1643

PTPT

+1088

07/24/2014 FEMALE

100% Registered Holstein Ancestry (RHA-NA)

PTPI +1586

CHRIS W. BEARD

6233 BEARD RD

SANTA FE, TN 38482-3401 931/682-2220

PTA -15M# -5F# -5P# 20%R 8/2016

PTA -.4PL# 2.95SCS# -.5DPR# 8.5%DCE#

PTA +.57T# +.32UDC# +.35FLC# 16%R 8/2016

Fresh 7-7-16

BLK-J-RIDGE HB159 1925

840003125564871 100%RHA-NA

78 16 2.8 2.8

m.E. 24,810

Bred 9-2-16 200H02770

50K GTPI +1715G R-E-W SEAVER-ET

USA 137012381 100%RHA-NA TY 12/08/2005

PTA -479M -28F -2P 99%R 8/2016

PTA -77NM -.04%F +.05%P 6%US PTA -.3PL 2.72SCS -.7DPR 8.2%DCE PTA +1.98T +1.67UDC +1.65FLC 98%R 8/2016

BLK-J-RIDGE TOYSTORY 185-ET USA 63853170 100%RHA-NA 09/01/2007

+2P 60%R 8/2016 PTA +114M +4F PTA +52NM +.00%F -.01%P

PTA +1.0PL 3.06SCS +.7DPR 7.7%DCE PTA -.11T# -.23UDC# +.08FLC# 32%R 8/2016

AGE X DAYS MILK DCRM % FAT % PRT DCRC * 2-01 3 305 25810 97 3.9 998 3.2 814 90 PRT DCRC * 3-01 3 305 25600 97 4.8 1232 2.8 728 88 * 5-11 3 305 31200 87 3.6 1111 2.9 920 80 * 7-00 3 305 32700 91 3.8 1238 2.9 964 84 PTPT +1679

BLK-J-RIDGE SEAVER HB159 USA 142273799 100%RHA-NA 09/29/2011

PTA -183M# -12F# +0P# 40%R 8/2016 PTA +.4PL# 2.89SCS# +.0DPR#

PTA +.94T# +.72UDC# +.87FLC# 33%R 8/2016

BLK-J-RIDGE BAXTER 607 USA 68578202 100%RHA-NA 06/30/2009

+2F# -10P# 38%R 8/2016 PTA +153M# PTA -1.2PL# 3.01SCS# -.9DPR# 9.0%DCE# PTA +.20T# -.08UDC# -.17FLC# 31%R 8/2016

AGE X DAYS MILK DCRM % FAT % PRT DCRC USA 63853155 100%RHA-NA * 3-07 3 298 25910 93 3.6 928 2.5 650 86 06/08/2

50K GTPT

LIFE 1940 181580 3.9 7127 3.0 5495

+1917G EMERALD-ACR-SA T-BAXTER

PTPI USA 132973942 100%RHA-NA B/R TV TL TY TD 04/07/2002 +1496

+14P 99%R 8/2016 PTA +1207M +48F

PTA +292NM +.01%F -.08%P 19%US PTA +3.1PL 3.05SCS -2.5DPR 7.7%DCE +.92T +.49UDC +1.02FLC 99%R 8/2016

BLK-J-RIDGE 50 170

06/08/2007

-902M -44F -33P 54%R 8/2016 PTA

PTA -457NM -.04%F -.02%P

PTA -5.4PL 2.97SCS +.8DPR 10.3%DCE

PTA -.52T# -.64UDC#-1.36FLC# 23%R 8/2016

AGE X DAYS MILK DCRM % FAT % PRT DCRC

* 2-00 3 296 20560 96 3.8 779 2.7 561 84 * 2-11 3 304 22660 97 4.2 945 2.8 634 88



+1543G

HD GTPT

+1751G

PTPT +1468

100% Registered Holstein Ancestry (RHA-NA)

BLACKJACK RIDGE DAIRY

7500 G LAWRENCE RD SANTA FE, TN 38482-3393

931/682-2221

PTPT +1706

1926 07/24/2014 FEMALE

BLK-J-RIDGE SEAVER 1926

840003126025670 100%RHA-NA

PTA -215M# -1F# +0P# 37%R 8/2016 PTA +.4PL# 2.89SCS# -.9DPR# 8.6%DCE# PTA +1.11T# +.78UDC# +.94FLC# 33%R 8/2016

Fresh 7-24-16 83 lb 2.3 J.9 m.E. 25,155

50K GTPI BRAEDALE GOLDWYN +1880G CAN 10705608 100%RHA-NA TV TL TY 01/03/2000 CAN 08Y GP 84 GM 12/11

PTA -358M +13F +1P 99%R 8/2016 PTA +124NM +.10%F +.05%P 9%US
PTA -.2PL 2.74SCS -.7DPR 6.1%DCE
PTA +1.79T +1.51UDC +1.49FLC 99%R 8/2016 IMP GTPI

MORNINGVIEW DRH SANTA-ET USA 133019872 100%RHA-NA TV TL 2-11 88 EVVVV DOM 03/09/2002

-1F PTA -509M +1P 89%R 8/2016

PTA -161NM +.07%F +.06%P PTA -3.4PL 3.09SCS -2.4DPR 9.9%DCE PTA +1.49T +.54UDC +2.05FLC 89%R 8/2016

AGE X DAYS MILK DCRM % FAT % PRT DCRC *** 2-01 2 305 28500 94 4.9 1392 3.2 909 94 2ND CT FAT

365 33710 94 5.0 1683 3.2 1087 94 50K GTPI +1715G 1ST CT FAT

+1694

R-E-W SEAVER-ET USA 137012381 100%RHA-NA TY 12/08/2005

-2P 99%R 8/2016

PTA -479M -28F -2P 99%R 8/2 PTA -77NM -.04%F +.05%P 6%US PTA -.3PL 2.72SCS -.7DPR 8.2%DCE PTA +1.98T +1.67UDC +1.65FLC 98%R 8/2016

BLK-J-RIDGE ALEXANDER 1023 USA 70228876 100%RHA-NA

03/18/2011 +26F +2P 48%R 8/2016 PTA +50M

PTA +50M +26F +2P 48%R 8/3 PTA +121NM +.09%F +.00%P PTA +1.0PL 3.06SCS -1.0DPR 9.0%DCE PTA +.24T# -.12UDC# +.22FLC# 33%R 8/2016 USA 65984703 100%RHA-NA

AGE X DAYS MILK DCRM % FAT % PRT DCRC

GOLDEN-OAKS ST ALEXANDER-EL USA 61133837 100%RHA-NA TR TV TL TY TD GOLDEN-OAKS ST ALEXANDER-ET 06/19/2003 PTPI 8-02 94 EEEE

+2P 99%R 8/2016 +51F PTA +163M PTA +132NM +.16%F -.01%P 51%US
PTA -.5PL 3.08SCS -3.1DPR 9.2%DCE
PTA +1.04T +.49UDC +.87FLC 99%R 8/2016

BLK-J-RIDGE MAGNITUDE 560 03/19/2009

* 2-02 3 305 23770 94 3.6 866 2.8 656 86 PTA -307M# -2F# -7P# 40%R 8/
* 3-04 3 299 27760 85 3.7 1024 2.8 784 79 PTA -.1PL# 3.12SCS# +.2DPR# 9.2%DCE# -7P# 40%R 8/2016

* 4-03 3 305 27820 97 3.8 1058 3.1 869 88 PTA -.57T# -.73UDC# -.43FLC# 31%R 8/2016 AGE X DAYS MILK DCRM % FAT % PRT DCRC

* 1-11 3 305 20950 91 4.3 904 3.3 682 84 * 4-00 3 305 29010 94 4.0 1151 2.9 843 87 * 5-11 3 305 30190 97 3.8 1150 3.0 916 90 LIFE 1571 134510 3.9 5299 3.0 4097

50K GTPI

+1581G

CTPI

+1162

100% Registered Holstein Ancestry (RHA-NA)

PTPI +1657

1927 07/24/2014 FEMALE

BLK-J-RIDGE ADMIRAL 1927 840003126025671 100%RHA-NA

CHRIS W. BEARD 6233 BEARD RD SANTA FE, TN 38482-3401 931/682-2220

PTA -175M# +8F# -4P# 40%R 8/3 PTA +1.0PL# 2.96SCS# -.1DPR# 8.4%DCE# -4P# 40%R 8/2016 PTA +.15T# +.47UDC# +.55FLC# 37%R 8/2016

Fresh 7-11-16 75 16 3.5 2.8 m.E. 23,157

Bred 9-8-16 200H02792 CAN 05Y VG 88

50K GTPI +1880G BRAEDALE GOLDWYN CAN 10705608 100%RHA-NA TV TL TY 01/03/2000 CAN 08Y GP 84 GM 12/11
 PTA
 -358M
 +13F
 +1P
 99%R
 87

 PTA
 +124NM
 +.10%F
 +.05%P
 9%US

 PTA
 -.2PL
 2.74SCS
 -.7DPR
 6.1%DCE
 +1P 99%R 8/2016 PTA +1.79T +1.51UDC +1.49FLC 99%R 8/2016

50K GTPI SMITHDEN ALLEN ALISON-ET +1476G CAN 9406028 100%RHA-NA 12/11/2001

-9F -2P 88%R 8/2016 РТА +1M PTA +1M -9F -2P PTA -100NM -.03%F -.01%P PTA -.1PL 3.05SCS -2.3DPR 10.6%DCE PTA +.33T -.17UDC +.82FLC 87%R 8/2016

AGE X DAYS MILK DCRM % FAT % PRT DCRC CAN 2-01 2 365 28367 4.0 1133 3.2 914 CAN 5-02 2 365 35038 3.7 1285 3.1 1095 50K GTPI CAN 7-11 2 305 38536 3.8 1457 3.0 1142 365 44226 3.8 1698 3.0 1342 LIFE 1475 127330 3.9 4952 3.2 4088 +1821G

LADINODALE ALANDO-RED-ET

USA 62225670 100%RHA-NA TV TL TY TD

12/16/2004

SMITHDEN ADMIRAL-ET CAN 7925701 100%RHA-NA TY TD EX 92

PTA +183M +35F PTA +143NM +.11%F +9P 99%R 8/2016 +.01%P 22%US

-.1PL 3.01SCS -1.0DPR 8.9%DCE PTA +1.05T +.77UDC +.82FLC 97%R 8/2016

CTPI BLK-J-RIDGE ALANDO 160-TW +1502 USA 63853145 100%RHA-NA RC 2-06 76 FGGGG 04/29/2007 PTA -532M -19F -17P 60%R 8/2016 PTA -12NM +.00%F +.00%P PTA +2.0PL 2.90SCS +.9DPR 7.8%DCE

PTA -480M -15F -5P 99%R PTA +33NM +.01%F +.04%P 52%US -5P 99%R 8/2016 PTA +2.7PL 2.95SCS -.2DPR 7.8%DCE PTA -.03T +.43UDC -.17FLC 97%R 8/2016 BLK-J-RIDGE DURHAM 373-TW USA 60568921 100%RHA-NA -.75T +.17UDC +.27FLC 52%R 8/2016

06/19/2006 -----

2-05 72 PGGGG 11/18/2002 AGE X DAYS MILK DCRM % FAT % PRT DCRC * 1-11 3 305 21630 96 4.4 943 2.8 609 85 PTA -873M -42F -26P 61%R 8/2016 * 6-03 3 290 25030 87 3.9 984 2.7 673 80 PTA -280NM -.04%F +.00%P * 7-02 3 305 32010 85 3.9 1238 2.7 876 79 PTA -1.3PL 3.03SCS +.4DPR 8.3%DCE PTA -1.74T -.89UDC -.38FLC 53%R 8/2016 LIFE 1768 161200 3.9 6347 2.8 4515

> AGE X DAYS MILK DCRM % FAT % * 1-11 3 305 20140 97 4.2 843 2.7 548 90 * 3-02 3 305 21100 97 4.2 888 2.8 590 89 * 4-05 3 305 19980 97 4.1 829 3.0 592 90 * 5-10 3 259 19030 5.0 952 3.0 562



P7 PTPI +1918

07/25/2014 FEMALE

50K GTPI +2127G

> PTPI +1362

PTPT

+1433

BLK-J-RIDGE JENNINGS 1930 840003126025674 100%RHA-NA

BLACKJACK RIDGE DAIRY 7500 G LAWRENCE RD SANTA FE, TN 38482-3393 931/682-2221

PTA +169M# +24F# +15P# 25%R 8/2016 PTA +1.1PL# 3.00SCS# -.1DPR# 8.2%DCE# PTA +1.07T#+1.00UDC#+1.03FLC# 24%R 8/2016

Fresh 7-10-16 68 16 3.1 2.9

m.E. 20,374

Bred 9-9-16 200 HO3859

50K GTPI MOUNTFIELD SSI DCY MOGUL-ET 840003006972816 100%RHA-NA TR TV TL TY TD 5-03 91 EEVE GM 8/15 06/22/2010

 PTA
 +1292M
 +85F
 +40P
 99%R
 8

 PTA
 +689NM
 +.13%F
 +.00%P
 76%US

 PTA
 +3.8PL
 3.01SCS
 -.6DPR
 4.6%DCE

 +40P 99%R 8/2016 PTA +2.46T +2.57UDC +2.62FLC 99%R 8/2016

DE-SU 410-ET USA 69490564 100%RHA-NA 3-00 85 +V++V DOM 10/17/2010

+5F +31P 89%R 8/2016 PTA +758M PTA +330NM -.08%F +.03%P PTA +3.4PL 2.91SCS +2.3DPR 6.3%DCE PTA +1.40T +1.63UDC +.35FLC 88%R 8/2016

AGE X DAYS MILK DCRM % FAT % PRT DCRC *** 2-04 3 305 26200 97 3.6 955 3.1 822 91 365 30620 97 3.7 1148 3.2 982 91

P9 50K GTPI -----

+2443G

ртрт

+1396

DE-SU MGL JENNINGS 11400-ET USA 70626152 100%RHA-NA TV TL TY TD

07/14/2012 3-02 88 VEVV PTA +591M +52F +43P 83%R 8/2016

PTA +591NM +.11%F +.09%P100%US PTA +3.7PL 2.89SCS +1.9DPR 5.9%DCE PTA +1.79T +1.88UDC +2.01FLC 79%R 8/2016

BLK-J-RIDGE HB56 1027 USA 70228880 100%RHA-NA 03/26/2011

-4F# -13P# 18%R 8/2016 PTA -253M# PTA -1.6PL# 3.10SCS# -2.0DPR#10.4%DCE# PTA +.34T# +.11UDC# +.05FLC# 17%R 8/2016

AGE X DAYS MILK DCRM % FAT % PRT DCRC

BLK-J-RIDGE JASPER 56-ET USA 141005894 100%RHA-NA 03/03/2009

PTA -430M# -3F# -20P# 33%R 8/2016 PTA -2.3PL# 3.14SCS# -2.1DPR# PTA +.86T# +.39UDC# -.02FLC# 33%R 8/2016

BLK-J-RIDGE MORTY 502 USA 65984645 100%RHA-NA 12/21/2008

* 1-11 3 305 24200 94 4.3 1029 3.0 720 87 PTA -76M# -5F# -6P# 39%R 8/ -6P# 39%R 8/2016 PTA -.18T# -.17UDC# +.12FLC# 35%R 8/2016

> AGE X DAYS MILK DCRM % FAT % PRT DCRC * 2-03 3 305 23680 90 4.9 1166 3.2 761 83 * 4-08 3 305 25770 87 4.5 1167 3.0 770 80



50K GTPI

+1530G

CTPI

+1448

HD GTPI +1664G

PTPI

+1414

+3P 99%R 8/2016

100% Registered Holstein Ancestry (RHA-NA)

PTPI +1756

1931 07/26/2014 FEMALE

BLK-J-RIDGE GABOR 1931 840003126025675 100%RHA-NA

BLACKJACK RIDGE DAIRY 7500 G LAWRENCE RD SANTA FE, TN 38482-3393 931/682-2221

PTA +714M# +1F# +9P# 33%R 8/ PTA +.9PL# 3.06SCS# -.6DPR# 7.2%DCE# +9P# 33%R 8/2016 PTA +.93T# +.56UDC# +.52FLC# 32%R 8/2016

Fresh 9-1-16 72 1b 3.6 2.8 m.E 23,154

OPSAL FINLEY-ET

USA 120780521 100%RHA-NA TV TL TY GM 1/08 11/03/1997

-18F +4P 99%R 8/2016 PTA +267M PTA -125NM -.10%F -.02%P 43%US PTA -1.3PL 3.11SCS -.1DPR 10.1%DCE PTA +.67T +.29UDC -.82FLC 99%R 8/2016

JOHCAR CONVINCER GAMA-ET USA 50038790 100%RHA-NA TV 4-02 88 EVVVV GMD

PENN-ENGLAND GARRISON-ET USA 60000320 100%RHA-NA TV TL TY

PTPI 8-03 91 EEVV GM 1/08 06/19/2000

 PTA
 -100M
 +9F
 +3P
 99%R
 8,

 PTA
 +15NM
 +.05%F
 +.02%P
 30%US

 PTA
 -1.2PL
 3.27SCS
 -.4DPR
 7.7%DCE

11/14/2000

+4P 84%R 8/2016 PTA +577M +0F PTA +57/M +0F +4F PTA -165NM -.08%F -.05%P PTA -3.3PL 3.04SCS -3.3DPR 8.9%DCE PTA +.70T -.56UDC +.79FLC 83%R 8/2016

AGE X DAYS MILK DCRM % FAT % PRT DCRC *** 2-00 2 305 30580 100 3.7 1139 2.8 856 100 365 36370 100 3.7 1359 2.9 1039 100

HD GTPI ----+1982G

WILLOW-MARSH-CC GABOR-ET USA 60845420 100%RHA-NA TR TV TL TY TD

8-10 94 EEEE GM 8/13 12/08/2003 +25P 99%R 8/2016

PTA +1740M +4F +25P 99%R 8/ PTA +266NM -.21%F -.10%P 60%US PTA +3.5PL 2.91SCS -.5DPR 6.3%DCE

PTA +1.41T +.94UDC +.38FLC 99%R 8/2016

BLK-J-RIDGE GARRISON 1380 USA 71503112 100%RHA-NA 08/23/2012

PTA -312M# -2F# -7P# 33%R 8/ PTA -1.7PL# 3.21SCS# -.7DPR# 8.0%DCE# -7P# 33%R 8/2016 PTA +.45T# +.18UDC# +.65FLC# 29%R 8/2016

PTA +.36T +.09UDC +1.25FLC 99%R 8/2016 BLK-J-RIDGE HB 1 GOLD 885

+1535

AGE X DAYS MILK DCRM % FAT % PRT DCRC * 1-11 3 305 22900 85 3.2 739 2.9 669 80

USA 69404717 100%RHA-NA 10/04/2010

_____PTA -523M# -13F# -16P# 32%R 8/2016 PTA -2.2PL# 3.14SCS# -1.0DPR# 8.2%DCE# PTA +.54T# +.26UDC# +.05FLC# 17%R 8/2016

PTPT

1934 07/28/2014 FEMALE

BLK-J-RIDGE WHITEFACE 1934 840003126025678 100%RHA-NA +1612

BLACKJACK RIDGE DAIRY 7500 G LAWRENCE RD SANTA FE, TN 38482-3393 931/682-2221

PTA +511M# +17F# +2P# 34%R 8/2016 PTA -1.6PL# 3.20SCS# -3.1DPR# 8.6%DCE# PTA +1.16T# +.90UDC# +.71FLC# 32%R 8/2016

Fresh 8-4-16

7216 4.1 3.6

m.e 23,386

Bred 9-29-16 200H02828 PTA +763M +24F -5P 89%R 8/2016 PTA +6NM -.02%F -.10%P PTA -.8PL 2.90SCS -2.6DPR 8.9%DCE PTA +1.23T +.40UDC +.69FLC 88%R 8/2016

HD GTPI +1911G SANDY-VALLEY BOLTON-ET

USA 131823833 100%RHA-NA BY TV TL

5-11 90 EE+V GM 4/11 09/11/2001

+46F +33P 99%R 8/2016 PTA +1340M PTA +200NM -.01%F -.03%P 20%US PTA -.3PL 3.06SCS -4.0DPR 10.7%DCE PTA +1.42T +1.46UDC +1.05FLC 99%R 8/2016

GILLETTE BLITZ 2ND WEDDING-ET

50K GTPI +1650G

HD GTPI

+1751G

CAN 8872097 100%RHA-NA

01/07/2004

50K GTPI +1739G

GILLETTE WHITEFACE-ETS CAN 8932164 100%RHA-NA TY 05/02/2007

+20F +19P 98%R 8/2016 PTA +1224M

PTA +68NM -.09%F -.07%P 75%US

PTA -1.1PL 3.28SCS -3.7DPR 8.5%DCE

PTA +1.51T +1.49UDC +.72FLC 96%R 8/2016

BLK-J-RIDGE ALEXANDER 1006

USA 70228859 100%RHA-NA

02/18/2011

-16P# 38%R 8/2016 PTA -203M# +13F#

PTA -2.1PL# 3.11SCS# -2.4DPR# 8.7%DCE#

PTA +.81T# +.31UDC# +.69FLC# 33%R 8/2016

AGE X DAYS MILK DCRM % FAT % PRT DCRC

GOLDEN-OAKS ST ALEXANDER-ET

USA 61133837 100%RHA-NA TR TV TL TY TD

PTPI 8-02 94 EEEE 06/19/2003

+51F PTA +163M +2P 99%R 8/2016

PTA +132NM +.16%F -.01%P 51%US PTA -.5PL 3.08SCS -3.1DPR 9.2%DCE PTA +1.04T +.49UDC +.87FLC 99%R 8/2016

PTPI +1218

BLK-J-RIDGE JAYZ 528 USA 65984671 100%RHA-NA

02/06/2009

* 1-10 3 305 23970 89 3.7 898 2.7 655 82 * 3-05 3 305 26140 86 4.0 1036 3.0 781 80 PTA -568M -25F

-34P 51%R 8/2016 PTA -343NM -.01%F -.06%P

PTA -3.7PL 3.14SCS -1.6DPR 8.1%DCE

PTA +.57T# +.12UDC# +.50FLC# 33%R 8/2016

+1484

1936

50K GTPT +1917G

PTPI

+1521M

07/29/2014 FEMALE

99% Registered Holstein Ancestry (RHA-NA)

PTPI

+1713M

+1717M

BLACKJACK RIDGE DAIRY 7500 G LAWRENCE RD

SANTA FE, TN 38482-3393

PTA -47M# -7F# -2P# 35%R 8/2016 931/682-2221 PTA +.7PL# 2.87SCS# -1.1DPR# 8.0%DCE#

MACE TYPE EVALUATION

BLK-J-RIDGE SEAVER 1936

840003126025680 99%RHA-NA

PTA +1.35T#+1.12UDC#+1.19FLC# 33%R 8/2016

Fresh 7-25-16

65 16 2.7 2.5

m. E 21,026

Bred 9-23-16 200H02792

50K GTPI +1880G BRAEDALE GOLDWYN CAN 10705608 100%RHA-NA TV TL TY CAN 08Y GP 84 GM 12/11 01/03/2000

PTA -358M +13F +1P 99%R 8/2016 PTA +124NM +.10%F +.05%P 9%US PTA -.2PL 2.74SCS -.7DPR 6.1%DCE

PTA +1.79T +1.51UDC +1.49FLC 99%R 8/2016 MORNINGVIEW DRH SANTA-ET IMP GTPI +1543G

USA 133019872 100%RHA-NA TV TL

2-11 88 EVVVV DOM 03/09/2002

PTA -509M -1F +1P 89%R 8/2016 PTA -161NM +.07%F +.06%P PTA -3.4PL 3.09SCS -2.4DPR 9.9%DCE

PTA +1.49T +.54UDC +2.05FLC 89%R 8/2016

AGE X DAYS MILK DCRM % FAT % PRT DCRC *** 2-01 2 305 28500 94 4.9 1392 3.2 909 94

2ND CT FAT 365 33710 94 5.0 1683 3.2 1087 94 50K GTPI 365 +1715G 1ST CT FAT

R-E-W SEAVER-ET USA 137012381 100%RHA-NA TY 12/08/2005

-28F -2P 99%R 8/2016 PTA -479M

PTPI 04/07/2002

BLK-J-RIDGE BAXTER 602

USA 68578197 98%RHA-NA

06/14/2009

PTA +385M# +15F# -1P# 40%R 8/2016

PTA +1.6PL# 3.01SCS# -1.5DPR# 7.8%DCE# MACE TYPE EVALUATION

PTA +.72T# +.56UDC# +.72FLC# 33%R 8/2016

PTA +1207M +48F +14P 99%R 8/2016 PTA +292NM +.01%F -.08%P 19%US PTA +3.1PL 3.05SCS -2.5DPR 7.7%DCE

PTA +.92T +.49UDC +1.02FLC 99%R 8/2016

BLK-J-RIDGE DRAKE 135 USA 63853120 96%RHA-NA

03/12/2007 -16P 59%R 8/2016

MACE TYPE EVALUATION

PTA +.51T# +.62UDC# +.41FLC# 33%R 8/2016

AGE X DAYS MILK DCRM % FAT % PRT DCRC * 2-03 3 305 22020 96 4.4 978 3.1 686 86 * 3-06 3 305 27390 97 5.1 1391 3.1 862 89

50K GTPI

+1715G

+1643

HD GTPI +1477G

PTPT

+1466

03/02/1996

100% Registered Holstein Ancestry (RHA-NA)

+1609

1937 07/31/2014 FEMALE

BLK-J-RIDGE HB159 1937 840003126025681 100%RHA-NA

BLACKJACK RIDGE DAIRY 7500 G LAWRENCE RD SANTA FE, TN 38482-3393 931/682-2221

PTA +280M# -7F# -1P# 25%R 8/2016 PTA +1.1PL# 2.94SCS# -.7DPR# 8.3%DCE# PTA +.31T# +.11UDC# +.30FLC# 17%R 8/2016

Fresh 7-31-16 7416 4.0 3.5 m.E 23,76/

R-E-W SEAVER-ET USA 137012381 100%RHA-NA TY 12/08/2005

-2P 99%R 8/2016 PTA -479M -28F PTA -4/9M -28F -2F 556N 6/ PTA -77NM -.04%F +.05%P 6%US PTA -.3PL 2.72SCS -.7DPR 8.2%DCE PTA +1.98T +1.67UDC +1.65FLC 98%R 8/2016

BLK-J-RIDGE TOYSTORY 185-ET

USA 63853170 100%RHA-NA 09/01/2007

 PTA
 +114M
 +4F
 +2P
 60%R
 8/PTA

 PTA
 +52NM
 +.00%F
 -.01%P

 PTA
 +1.0PL
 3.06SCS
 +.7DPR
 7.7%DCE
 +2P 60%R 8/2016 PTA -.11T# -.23UDC# +.08FLC# 32%R 8/2016

AGE X DAYS MILK DCRM % FAT % PRT DCRC * 2-01 3 305 25810 97 3.9 998 3.2 814 90 * 3-01 3 305 25600 97 4.8 1232 2.8 728 88 * 5-11 3 305 31200 87 3.6 1111 2.9 920 80 PTPT +1679 * 7-00 3 305 32700 91 3.8 1238 2.9 964 84 LIFE 1940 181580 3.9 7127 3.0 5495

BLK-J-RIDGE SEAVER HB159 USA 142273799 100%RHA-NA 09/29/2011

PTA -183M# -12F# +0P# 40%R 8/2016 PTA +.4PL# 2.89SCS# +.0DPR#

PTA +.94T# +.72UDC# +.87FLC# 33%R 8/2016

FUSTEAD EMORY BLITZ-ET PTPI USA 17013604 100%RHA-NA TV TL +1540 12-06 95 EEEE GM 2/05 BLK-J-RIDGE BLITZ 400

USA 64860301 100%RHA-NA 09/01/2008

-2P 58%R 8/2016 PTA +742M -2F PTA +39NM -.11%F -.09%P PTA +1.8PL 2.98SCS -1.4DPR 8.5%DCE PTA -.32T# -.51UDC# -.28FLC# 34%R 8/2016

AGE X DAYS MILK DCRM % FAT % PRT DCRC * 1-11 3 301 24040 97 4.4 1065 2.8 664 88

PTA +1466M -2F -3P 99%R 8/
PTA -100NM -.20%F -.17%P 49%US
PTA -.5PL 3.11SCS -3.8DPR 8.7%DCE -3P 99%R 8/2016 PTA +.33T +.15UDC +.08FLC 99%R 8/2016

BLK-J-RIDGE POTTER 63 USA 63331926 100%RHA-NA 10/28/2006

-PTA -112M -12F -10P 58%R 8, PTA +4NM -.03%F -.02%P PTA +1.9PL 2.88SCS +.8DPR 8.5%DCE -10P 58%R 8/2016 PTA -.96T#-1.17UDC# -.64FLC# 36%R 8/2016

AGE X DAYS MILK DCRM % FAT % PRT DCRC * 1-10 3 305 23060 97 4.0 917 2.9 675 90 * 2-11 3 305 25580 97 4.2 1084 3.1 796 91 * 4-02 3 305 34050 95 4.5 1531 2.9 975 87 * 6-06 3 117 10330 3.1 318 2.3 241 TIFE 1586 134300 4.1 5509 2.9 3938 4.1 5509 2.9 3938 LIFE 1586 134300



PTPT

1938 08/02/2014 FEMALE

HD GTPT

+1925G

+1288G

50K GTPI +1819G

PTPI

+1501M

BLK-J-RIDGE BRAXTON 1938 840003126025682 100%RHA-NA +1553M

+1658M

BLACKJACK RIDGE DAIRY 7500 G LAWRENCE RD SANTA FE, TN 38482-3393 931/682-2221

MACE YIELD EVALUATION PTA +616M# -4F# +1P# 34%R 8/2016

PTA -1.1PL# 3.00SCS# -3.0DPR# 7.3%DCE#

PTA +1.48T# +.67UDC# +.64FLC# 33%R 8/2016

Fresh 8-6-16

8816 3.7 3.1

M.E 26,756

PICSTON SHOTTLE-ET

GBR 598172 100%RHA-NA TV TL TY GM 12/11 07/23/1999

+10P 99%R 8/2016 PTA +478M +26F

PTA +209NM +.03%F -.02%P 12%US PTA +1.7PL 2.77SCS -.2DPR 8.1%DCE PTA +1.24T +.91UDC +.76FLC 99%R 8/2016

TMP GTPI

REGANCREST-PR BARBIE-ET

07/24/2001

Bred 9-29-16 200 HO 2828 TO 192 EEEEE GMD DOM 7-01 92 EEEEE GMD DOM

> -38F -12P 95%R 8/2016 PTA -366M

> PTA -366M -38F -12F 95%R 8/
> PTA -432NM -.09%F +.00%P
> PTA -6.8PL 3.17SCS -4.8DPR 8.2%DCE PTA +2.27T +2.11UDC +1.37FLC 95%R 8/2016

PRT DCRC AGE X DAYS MILK DCRM % FAT % *** 2-06 2 305 26720 103 3.9 1054 3.1 834 95 365 31690 103 3.9 1237 3.1 990 95

77K GTPI *** 6-08 2 197 22860 3.7 845 2.7 622 +1451G -----

REGANCREST S BRAXTON-ET

USA 61898423 100%RHA-NA TR TV TL TY TD 11/12/2005 5-09 95 EEEV

H.M. ALL-AMERICAN JR 3Y COW 2004

-12F +2P 99%R 8/2016 PTA +1012M PTA -232NM -.18%F -.10%P 51%US

PTA -3.2PL 3.06SCS -5.3DPR 6.8%DCE

PTA +2.59T +1.10UDC +1.47FLC 99%R 8/2016

BLK-J-RIDGE CADET 1061 USA 70228914 100%RHA-NA

06/17/2011 MACE YIELD EVALUATION

PTA +220M# +4F# +0P# 35%R 8/2016 PTA +1.1PL# 2.93SCS# -.6DPR# 7.8%DCE#

PTA +.37T# +.23UDC# -.19FLC# 34%R 8/2016

AGE X DAYS MILK DCRM % FAT % * 2-01 3 305 26160 90 3.9 1018 2.8 720 82

* 3-01 3 305 27520 86 3.9 1075 3.0 813 80 PTA -275M# -4F# -2P# 40%R 8/2016 * 4-02 3 288 21800 98 3.6 795 3.1 677 87 PTA -1.5PL# 3.00SCS# -1.9DPR# 8.5%DCE#

BY-MY BLITZ CADET-ET USA 60182858 100%RHA-NA TR TV TL TY TD PTPI 5-09 91 EEEV 05/04/2002

> +2P 99%R 8/2016 +12F PTA +715MPTA +177NM -.05%F -.07%P 81%US PTA +3.6PL 2.85SCS +.7DPR 7.1%DCE PTA +.34T +.48UDC -.73FLC 99%R 8/2016

BLK-J-RIDGE JAYZ 585

USA 65984728 100%RHA-NA PRT DCRC 04/26/20 720 82 MACE YIELD EVALUATION 04/26/2009

----PTA +.40T# -.03UDC# +.36FLC# 38%R 8/2016

+1715G

+1643

50K GTPI

CTPI

+982

+1311G

100% Registered Holstein Ancestry (RHA-NA)

PTPI +1432M 08/02/2014 FEMALE

BLK-J-RIDGE HB159 1939 840003126025683 100%RHA-NA

MACE YIELD EVALUATION

BLACKJACK RIDGE DAIRY 7500 G LAWRENCE RD SANTA FE, TN 38482-3393 931/682-2221

PTA -255M# -22F# -9P# 26%R 8/2016 PTA -1.5PL# 2.97SCS# -.9DPR# 9.0%DCE# PTA +.28T# -.03UDC# +.30FLC# 22%R 8/2016

Fresh 7-25-16 8016 4.2 3.3 m.E 25,485 Bred 9-23-16 2001102770 USA 63853170 1008RHA-NA 09/01/200

50K GTPI R-E-W SEAVER-ET USA 137012381 100%RHA-NA TY 12/08/2005

-2P 99%R 8/2016 PTA -479M -28F PTA -77NM -.04%F +.05%P 6%US PTA -.3PL 2.72SCS -.7DPR 8.2%DCE PTA +1.98T +1.67UDC +1.65FLC 98%R 8/2016 PTPT

BLK-J-RIDGE TOYSTORY 185-ET 09/01/2007

+4F +2P 60%R 8/2016 PTA +114M PTA +114M +74F -018P
PTA +52NM +.00%F -.01%P
PTA +1.0PL 3.06SCS +.7DPR 7.7%DCE
PTA -.11T# -.23UDC# +.08FLC# 32%R 8/2016

AGE X DAYS MILK DCRM % FAT % PRT DCRC

* 2-01 3 305 25810 97 3.9 998 3.2 814 90

* 3-01 3 305 25600 97 4.8 1232 2.8 728 88

* 5-11 3 305 31200 87 3.6 1111 2.9 920 80 +1679 * 7-00 3 305 32700 91 3.8 1238 2.9 964 84 LIFE 1940 181580 3.9 7127 3.0 5495

BLK-J-RIDGE SEAVER HB159 USA 142273799 100%RHA-NA 09/29/2011

PTA -183M# -12F# +0P# PTA +.4PL# 2.89SCS# +.0DPR# +0P# 40%R 8/2016

PTA +.94T# +.72UDC# +.87FLC# 33%R 8/2016

REGANCREST-LH MODEST-ET CTPI USA 207124561 100%RHA-NA TV TL 09/14/1999

USA 60568786 100%RHA-NA

BLK-J-RIDGE MODES: USA 63331866 100%RHA-NA 09/08/2006

MACE YIELD EVALUATION PTA -326M -32F -18P 62%R 8/2016 PTA -339NM -.07%F -.03%P

PTA -3.4PL 3.04SCS -1.7DPR 10.0%DCE PTA -.39T -.78UDC -.27FLC 53%R 8/2016

+1186M

AGE X DAYS MILK DCRM % FAT % PRT DCRC * 2-01 3 305 25040 98 4.0 1010 2.8 689 90 * 3-02 3 305 23110 97 4.3 997 2.7 634 90 PTA -603M -35F -24P 62%R 8/
* 4-02 3 300 27050 96 4.3 1150 3.0 800 89 PTA -414NM -.05%F -.02%P
* 7-10 3 305 31450 86 3.6 1126 2.6 830 80 PTA -4.6PL 3.25SCS +.2DPR 8.3%DCE

LIFE 2175 192900 3.8 7294 2.8 5388 PTA -2.11T -2.45UDC -1.22FLC 55%R 8/2016

-6P 99%R 8/2016 -35F PTA -159M PTA -334NM -.11%F -.01%P 10%US PTA -3.4PL 2.97SCS -3.2DPR 12.1%DCE PTA +.93T +.53UDC +.25FLC 99%R 8/2016

BLK-J-RIDGE WINCHESTER 238

10/31/2001 3-06 80 ++F+G

-24P 62%R 8/2016

PRT DCRC AGE X DAYS MILK DCRM % FAT % * 1-10 3 305 19350 97 4.0 767 2.9 559 90 * 2-10 3 303 19660 97 4.4 874 3.0 590 90 * 3-10 3 305 19650 97 4.2 817 3.2 620 90



PTPI

1940 08/02/2014 FEMALE

BLK-J-RIDGE ADMIRAL 1940 840003126025684 100%RHA-NA +1638 BLACKJACK RIDGE DAIRY

7500 G LAWRENCE RD SANTA FE, TN 38482-3393

931/682-2221

PTA +112M# +11F# +6P# 33%R 8/2016 PTA -.6PL# 3.08SCS# -1.4DPR# 9.3%DCE# PTA +.62T# +.30UDC# +.43FLC# 29%R 8/2016

Fresh 8-31-16

6016 3.6 2.8

m.E 21,015

50K GTPI BRAEDALE GOLDWYN +1880G

CAN 10705608 100%RHA-NA TV TL TY CAN 08Y GP 84 GM 12/11

01/03/2000

+1602

PTA -358M +13F +1P 99%R 8/2016 PTA +124NM +.10%F +.05%P 9%US PTA -.2PL 2.74SCS -.7DPR 6.1%DCE

PTA +1.79T +1.51UDC +1.49FLC 99%R 8/2016

50K GTPT

SMITHDEN ALLEN ALISON-ET CAN 9406028 100%RHA-NA

06/19/2006 -----

CAN 05Y VG 88 12/11/2001

PTA +1M -9F -2P 88%R 8/2016 PTA -100NM -.03%F -.01%P PTA -.1PL 3.05SCS -2.3DPR 10.6%DCE

PTA +.33T -.17UDC +.82FLC 87%R 8/2016

AGE X DAYS MILK DCRM % FAT % PRT DCRC CAN 2-01 2 365 28367 4.0 1133 3.2 914 CAN 5-02 2 365 35038 3.7 1285 3.1 1095
50K GTPI CAN 7-11 2 305 38536 3.8 1457 3.0 1142
+1821G 365 44226 3.8 1698 3.0 1342
LIFE 1475 127330 3.9 4952 3.2 4088

SMITHDEN ADMIRAL-ET CAN 7925701 100%RHA-NA TY TD CAN EX 92

+9P 99%R 8/2016

PTPT

PTA +183M +35F +9P 99%R 8/
PTA +143NM +.11%F +.01%P 22%US
PTA -.1PL 3.01SCS -1.0DPR 8.9%DCE TY-ERIN TALENT LOCKET-ET USA 138514082 100%RHA-NA TR PTA +1.05T +.77UDC +.82FLC 97%R 8/2016

05/26/2007

PTPI 3-03 86 VV+V BLK-J-RIDGE LOCKET 1078 +1455

PTA +51M -17F +7P 72%R 8/2016 PTA -42NM -.07%F +.02%P100%US PTA +.8PL 3.15SCS -1.8DPR USA 70228931 100%RHA-NA 07/16/2011

PTA +.98T# +.78UDC# +.73FLC# 44%R 8/2016 +2P# 32%R 8/2016 PTA +40M# -13F# PTA -1.0PL# 3.14SCS# -1.8DPR# 9.7%DCE#

PTPI BLK-J-RIDGE APPLICATOR 119 +1317 USA 63853104 100%RHA-NA

AGE X DAYS MILK DCRM % FAT % PRT DCRC * 3-00 3 305 25440 86 3.3 850 3.0 754 80

PTA +.19T# -.17UDC# +.04FLC# 20%R 8/2016

-PTA +29M -8F -3P 55%R 8/2016

PTA -194NM -.03%F -.01%P PTA -2.8PL 3.13SCS -1.8DPR 8.8%DCE PTA -.60T#-1.11UDC# -.66FLC# 34%R 8/2016

02/14/2007

AGE X DAYS MILK DCRM % FAT % PRT DCRC * 1-11 3 305 26680 96 3.9 1053 2.8 742 86 * 2-11 3 305 29500 97 4.3 1278 2.8 825 90

PTPI

1941 08/04/2014 FEMALE

BLK-J-RIDGE WHITEFACE 1941 840003126025685 100%RHA-NA +1654

BLACKJACK RIDGE DAIRY 7500 G LAWRENCE RD SANTA FE, TN 38482-3393 931/682-2221

PTA +661M# +1F# +6P# 34%R 8/2016 PTA -.3PL# 3.11SCS# -2.0DPR# 8.7%DCE# PTA +.99T# +.95UDC# +.66FLC# 33%R 8/2016

Fresh 9-9-16 83 16 26 26

HD GTPI SANDY-VALLEY BOLTON-ET +1911G USA 131823833 100%RHA-NA BY TV TL 5-11 90 EE+V GM 4/11 09/11/2001

+33P 99%R 8/2016 PTA +1340M +46F PTA +200NM -.01%F -.03%P 20%US PTA -.3PL 3.06SCS -4.0DPR 10.7%DCE

PTA +1.42T +1.46UDC +1.05FLC 99%R 8/2016

50K GTPI

GILLETTE BLITZ 2ND WEDDING-ET CAN 8872097 100%RHA-NA

CAN 03Y VG 87

01/07/2004

50K GTPI

+1699G

PTPI

+1436

+1650G

-5P 89%R 8/2016 PTA +763M +24F

PTA +6NM -.02%F -.10%P
PTA -.8PL 2.90SCS -2.6DPR 8.9%DCE
PTA +1.23T +.40UDC +.69FLC 88%R 8/2016

50K GTPI +1739G

GILLETTE WHITEFACE-ETS CAN 8932164 100%RHA-NA TY

05/02/2007

PTA +1224M +20F +19P 98%R PTA +68NM -.09%F -.07%P 75%US +19P 98%R 8/2016

PTA -1.1PL 3.28SCS -3.7DPR 8.5%DCE

PTA +1.51T +1.49UDC +.72FLC 96%R 8/2016

SCHILLDALE OUTBOOND-E1
USA 134468987 100%RHA-NA TV TL TY PTPI 4-11 87 VVVV BLK-J-RIDGE OUTBOUND 853 +1567

USA 69404685 100%RHA-NA

08/26/2010

-19F# -8P# 39%R 8/2016 PTA +98M# PTA +98M# -198# -88P# 398R 67 PTA +.6PL# 2.93SCS# -.2DPR# 8.9%DCE#

PTA +.46T# +.41UDC# +.60FLC# 34%R 8/2016

* 2-10 3 305 31610 90 4.0 1253 2.9 903 83

AGE X DAYS MILK DCRM % FAT % PRT DCRC

* 3-11 3 305 34810 86 3.4 1183 2.8 967 * 5-01 3 202 12660 3.1 387 3.0 386 LIFE 1246 109770 3.6 3946 2.9 3190

PTA +12NM -.08%F -.07%P 20%US PTA +1.0PL 3.02SCS -.4DPR 8.9%DCE

+358M

PTA

SCHILLDALE OUTBOUND-ET

PTA +1.35T +1.15UDC +1.58FLC 98%R 8/2016

-8F

BLK-J-RIDGE MOSCOW 156 USA 63853141 100%RHA-NA

04/24/2007

-30F -8P 58%R 8/2016 PTA -163M

PTA -117NM -.09%F -.01%P

PTA +.2PL 2.84SCS +.0DPR 8.8%DCE

--PTA -.44T# -.33UDC# -.39FLC# 37%R 8/2016

07/06/2003

-8P 99%R 8/2016

AGE X DAYS MILK DCRM % FAT % PRT DCRC * 2-04 3 305 19770 97 3.9 772 3.1 611 90 * 3-04 3 305 21860 97 4.2 911 3.2 701 88

PTPI +1527C

08/06/2014 FEMALE

BLK-J-RIDGE BRAXTON 1942 840003126367936 100%RHA-NA

CONVERTED YIELD EVALUATION PTA +320M# -3F# -1P# 35%R 8/2016 PTA -2.1PL# 3.01SCS# -2.8DPR# 7.0%DCE# PTA +1.46T# +.67UDC# +.73FLC# 38%R 8/2016

BLACKJACK RIDGE DAIRY 7500 G LAWRENCE RD SANTA FE, TN 38482-3393 931/682-2221

Fresh 8-5-16 163 16 3.5 2.9 M.E. 42048

HD GTPI PICSTON SHOTTLE-ET +1925G GBR 598172 100%RHA-NA TV TL TY GM 12/11 07/23/1999 +26F +10P 99%R 8/2016 PTA +478M

PTA +209NM +.03%F -.02%P 12%US
PTA +1.7PL 2.77SCS -.2DPR 8.1%DCE
PTA +1.24T +.91UDC +.76FLC 99%R 8/2016 IMP GTPI +1288G REGANCREST-PR BARBIE-ET

USA 60602011 100%RHA-NA TV 7-01 92 EEEEE GMD DOM

07/24/2001

50K GTPI

CTPI

+1325

-38F -12P 95%R 8/2016 PTA -366M PTA -432NM -.09%F +.00%P PTA -6.8PL 3.17SCS -4.8DPR 8.2%DCE PTA +2.27T +2.11UDC +1.37FLC 95%R 8/2016

*** 2-06 2 305 26720 103 3.9 1054 3.1 834 95 365 31690 103 3.9 1237 3.1 990 95

77K GTPI *** 6-08 2 197 22860 3.7 845 2.7 622 +1451G -----

REGANCREST S BRAXTON-ET USA 61898423 100%RHA-NA TR TV TL TY TD 11/12/2005 5-09 95 EEEV

H.M. ALL-AMERICAN JR 3Y COW 2004

PTA +1012M -12F +2P 99%R 8/ PTA -232NM -.18%F -.10%P 51%US PTA -3.2PL 3.06SCS -5.3DPR 6.8%DCE +2P 99%R 8/2016

PTA +2.59T +1.10UDC +1.47FLC 99%R 8/2016 BLK-J-RIDGE LAND 1342 BLK-J-RIDGE LAND 1012 USA 71503074 100%RHA-NA RC 07/23/2012

CONVERTED YIELD EVALUATION PTA -372M# +6F# -3P# 39%R 8/2016

PTA -.9PL# 2.95SCS# -.3DPR# 7.2%DCE# PTA +.32T +.23UDC -.02FLC 51%R 8/2016

FAT % PRT DCRC AGE X DAYS MILK DCRM % * 2-00 3 305 22550 87 4.3 972 3.2 720 81

+1852G TIGER-LILY DTRY LAND-RED-ET USA 69405979 100%RHA-NA TV TL TD PTPI 3-00 87 EV+V 05/1 1612C CONVERTED YIELD EVALUATION 05/19/2010

PTA -1061M +25F -7P 95%R 8/2016 PTA +155NM +.25%F +.10%P100%US PTA +.8PL 2.94SCS +.9DPR 6.2%DCE PTA +1.29T +1.32UDC +.31FLC 91%R 8/2016

USA 62046402 100%RHA-NA 10/27/2005 2-03 69 GFGGP

BLK-J-RIDGE CHAMPION 791

+2P 61%R 8/2016 -PTA +318M -PTA +318M -13F +2P PTA -168NM -.09%F -.03%P -13F PTA -2.5PL 2.95SCS -1.4DPR 8.1%DCE PTA -1.12T -1.70UDC -.58FLC 55%R 8/2016

AGE X DAYS MILK DCRM % FAT % PRT DCRC * 1-10 3 305 25750 97 4.2 1082 2.9 734 90 * 3-00 3 305 31180 97 4.0 1254 2.7 834 88 * 4-02 3 305 32750 97 3.9 1279 2.7 899 90 LIFE 1588 146190 4.0 5787 2.8 4109

PTPT

+1311

1943 08/06/2014 FEMALE

BLK-J-RIDGE INDY 1943 840003126025687 96%RHA-I

BLACKJACK RIDGE DAIRY 7500 G LAWRENCE RD SANTA FE, TN 38482-3393 931/682-2221

PTA +151M# +4F# +11P# 35%R 8/2016 PTA +1.6PL# 2.74SCS# +.0DPR# 6.9%DCE# PTA +.47T# +.68UDC# -.02FLC# 31%R 8/2016

Fresh 7-7-16 88 16 3.1 2.9 m.E. 27,806

Bred 9-21-16 200 HOS592

50K GTPI DE-SU OBSERVER-ET +2165G USA 65917481 100%RHA-NA TR TV TL TY TD 6-10 91 EEEV GM 12/14 11/07/2008

PTA +1007M +17F +28P 99%R 8.
PTA +418NM -.08%F -.01%P 90%US
PTA +4.7PL 2.84SCS +1.2DPR 6.8%DCE +28P 99%R 8/2016 PTA +1.48T +2.14UDC -.60FLC 99%R 8/2016 50K GTPI

CO-OP RAMOS 809-ET CO-OP RAMUS 809-22 USA 65468678 99%RHA-I TY 01/29/2008

+10P 87%R 8/2016 PTA +57M -4F -4F +10P -.02%F +.03%P PTA +256NM PTA +3.4PL 2.59SCS +3.3DPR 6.4%DCE PTA +.25T +.48UDC +.01FLC 86%R 8/2016

AGE X DAYS MILK DCRM % FAT % PRT DCRC ** 2-00 2 305 23920 93 3.0 709 3.1 733 93 365 27910 93 3.1 857 3.1 871 93

P9 50K GTPI -----+2311G

CO-OP RB OBSR INDY-ET USA 69908689 99%RHA-I TV TL TY TD

05/23/2011 PTA +946M +33F +38P 99%R 8/2016

PTA +584NM -.01%F +.03%P 99%US PTA +5.5PL 2.54SCS +2.6DPR 4.6%DCE PTA +.50T +.98UDC -.49FLC 93%R 8/2016

BLK-J-RIDGE AFFIRMED 821 USA 69404653 93%RHA-NA 05/02/2010

-16P# 40%R 8/2016 -25F# PTA -645M# PTA -2.4PL# 2.94SCS# -2.6DPR# 9.2%DCE# PTA +.43T# +.37UDC# +.45FLC# 32%R 8/2016

AGE X DAYS MILK DCRM % FAT % PRT DCRC * 3-03 3 305 24990 88 3.6 901 3.0 739 80

* 4-03 3 305 31330 87 3.3 1024 3.1 968 81

50K GTPT +1145G BKB AFFIRMED-ET

09/17/2001

PTPI

+1485

USA 132277541 100%RHA-NA TV TL PTPI CAN 05Y VG 87

> PTA -992M -42F -25P 99%R 8, PTA -430NM -.02%F +.02%P 50%US PTA -3.0PL 2.88SCS -4.3DPR 10.1%DCE -25P 99%R 8/2016

> PTA +.89T +.62UDC +.93FLC 99%R 8/2016 BLK-J-RIDGE DRAKE 1464

USA 62729484 87%RHA-NA 03/27/2007

-8F -6P 60%R 8/2016 PTA -298M PTA -97NM +.01%F +.01%P PTA -1.7PL 3.00SCS -.8DPR 8.3%DCE PTA -.03T# +.12UDC# -.04FLC# 29%R 8/2016

> AGE X DAYS MILK DCRM % FAT % PRT DCRC * 1-11 3 305 25450 97 4.2 1076 3.1 779 86 * 6-00 3 305 32050 94 3.8 1213 2.8 896 87 LIFE 1274 112730 3.8 4250 2.9 3268

PTPT +1587

+1720

08/06/2014 FEMALE

BLK-J-RIDGE BRAXTON 1944 840003126025688 100%RHA-NA

BLACKJACK RIDGE DAIRY 7500 G LAWRENCE RD SANTA FE, TN 38482-3393 931/682-2221

PTA +648M# -2F# +7P# 34%R 8/2016 PTA -.5PL# 3.03SCS# -2.8DPR# 7.5%DCE# PTA +1.38T# +.56UDC# +.27FLC# 32%R 8/2016

Fresh 7-30-16

69 16 3.3 2.9

M.E 23,646 Bred 9-29-16 714011314

HD GTPT +1925G PICSTON SHOTTLE-ET GBR 598172 100%RHA-NA TV TL TY GM 12/11 07/23/1999

 PTA
 +478M
 +26F
 +10P
 99%R
 8/2016

 PTA
 +209NM
 +.03%F
 -.02%P
 12%US

 PTA
 +1.7PL
 2.77SCS
 -.2DPR
 8.1%DCE

 PTA
 +1.24T
 +.91UDC
 +.76FLC
 99%R
 8/2016

REGANCREST-PR BARBIE-ET USA 60602011 100%RHA-NA TV 7-01 92 EEEEE GMD DOM

07/24/2001

IMP GTPI +1288G

HD GTPI

+2081G

PTPT +1357

 PTA
 -366M
 -38F
 -12P
 95%R
 8/PTA

 PTA
 -432NM
 -.09%F
 +.00%P

 PTA
 -6.8PL
 3.17SCS
 -4.8DPR
 8.2%DCE
 -12P 95%R 8/2016

PTA +2.27T +2.11UDC +1.37FLC 95%R 8/2016

*** 2-06 2 305 26720 103 3.9 1054 3.1 834 95 365 31690 103 3.9 1237 3.1 990 95 77K GTPI *** 6-08 2 197 22860 3.7 845 2.7 622

AGE X DAYS MILK DCRM % FAT % PRT DCRC

+1451G -----

REGANCREST S BRAXTON-ET USA 61898423 100%RHA-NA TR TV TL TY TD 11/12/2005 5-09 95 EEEV

H.M. ALL-AMERICAN JR 3Y COW 2004

 PTA
 +1012M
 -12F
 +2P
 99%R
 87

 PTA
 -232NM
 -.18%F
 -.10%P
 51%US

 PTA
 -3.2PL
 3.06SCS
 -5.3DPR
 6.8%DCE
 +2P 99%R 8/2016

PTA +2.59T +1.10UDC +1.47FLC 99%R 8/2016

ENSENADA TABOO PLANET-ET USA 60597003 100%RHA-NA TR TV TL TY TD PTPI 4-11 90 EEVV GM 12/13 03/03/2003

BLK-J-RIDGE PLANET 820 USA 69404652 100%RHA-NA 04/30/2010

PTA +283M# +8F# +11P# 38%R 8/2016 PTA +2.3PL# 2.99SCS# -.3DPR# 8.1%DCE# PTA +.17T# +.01UDC# -.93FLC# 29%R 8/2016 PTA +1622M +40F +46P 99%R 8/2016 PTA +471NM -.07%F -.01%P 62%US PTA +5.1PL 3.04SCS -1.2DPR 6.8%DCE

PTA +.58T +.34UDC -1.34FLC 99%R 8/2016

BLK-J-RIDGE HB1 322 USA 64860223 100%RHA-NA 02/08/2008

AGE X DAYS MILK DCRM % FAT % PRT DCRC * 3-02 3 305 25010 90 4.2 1060 3.2 794 83 4-03 3 305 25300 87 3.9 984 3.2 817 81 PTA -1057M

* 5-04 3 255 21830 3.8 840 3.3 712 LIFE 1326 103130 4.1 4219 3.3 3354

-24F-24P 52%R 8/2016 PTA -1037M +.06%F +.03%P
PTA -.6PL 2.94SCS +.6DPR 9.4%DCE

-----PTA -.25T# -.33UDC# -.51FLC# 16%R 8/2016

AGE X DAYS MILK DCRM % FAT % PRT DCRC * 2-02 3 305 24000 97 4.6 1112 3.0 720 88 * 3-05 3 305 26090 85 3.7 963 3.0 789 83 * 4-06 2 305 18800 92 3.4 634 3.4 634 92

1951

HD GTPI

+1751G

PTPI

+1543

08/16/2014 FEMALE

100% Registered Holstein Ancestry (RHA-NA)

P7 PTPI

+1960

931/682-2221

BLACKJACK RIDGE DAIRY 7500 G LAWRENCE RD SANTA FE, TN 38482-3393

PTA +1092M +79F

BLK-J-RIDGE ANCHOR 1951 840003126025695 100%RHA-NA

PTA +325M# +48F# +11P# 32%R 8/2016 PTA +.3PL# 2.98SCS# +.6DPR# 6.9%DCE# PTA +1.08T# +.93UDC# +.31FLC# 28%R 8/2016

Fresh 8-1-16

89 16 3.0 2.8 m.E 27,612

50K GTPI +2340G MARBRI FACEBOOK-ET CAN 10847042 100%RHA-NA TR TV TL TY TD 03/28/2010

CAN 02Y VG 86 GM 8/15

PTA +476NM +.14%F +.04%P 50%US PTA +.8PL 2.96SCS +2.7DPR 6.4%DCE PTA +1.40T +.79UDC +.22FLC 98%R 8/2016

50K GTPI +1913G RC-LC GOLDWYN ATM

+44P 99%R 8/2016

USA 62898841 100%RHA-NA TV TL 03/26/2006 4-03 92 EEVEE DOM

+3P 94%R 8/2016 +21M +43F

PTA +136NM +.16%F +.01%P PTA -2.5PL 2.80SCS +.2DPR 6.2%DCE PTA +1.73T +1.72UDC +.25FLC 93%R 8/2016

AGE X DAYS MILK DCRM % FAT % * 2-02 2 305 28240 96 4.5 1257 3.3 933 96X 365 33460 96 4.5 1510 3.4 1130 96

P9 50K GTPI ** 3-10 2 365 37630 94 4.9 1848 3.3 1223 94 +2267G ------

RMW ANCHOR-ET USA 70885451 100%RHA-NA TY

12/06/2011

+1650

PTA +805M +67F +25P 89%R PTA +392NM +.13%F +.00%P 20%US +25P 89%R 8/2016

PTA -.5PL 2.89SCS +2.6DPR 4.2%DCE

PTA +1.95T +1.90UDC +.38FLC 80%R 8/2016

BLK-J-RIDGE ALEXANDER 884 USA 69404716 100%RHA-NA 10/01/2010

+28F# -4P# 40%R 8/2016 PTA -155M# PTA +1.1PL# 3.06SCS# -1.4DPR# 9.6%DCE#

PTA +.20T# -.04UDC# +.24FLC# 33%R 8/2016

AGE X DAYS MILK DCRM % FAT % PRT DCRC * 3-10 3 305 32470 88 3.9 1256 2.9 941 82

5th E FALL NATL JR 2Y COW 2008

GOLDEN-OAKS ST ALEXANDER-ET GOLDEN-OAKS ST ADDAMNDER DE USA 61133837 100%RHA-NA TR TV TL TY TD 06/19/2003 PTPI 8-02 94 EEEE

+51F +2P 99%R 8/2016 PTA +163M

PTA +132NM +.16%F -.01%P 51%US
PTA -.5PL 3.08SCS -3.1DPR 9.2%DCE
PTA +1.04T +.49UDC +.87FLC 99%R 8/2016

BLK-J-RIDGE SANCHO 390 USA 64860291 100%RHA-NA 06/16/2008

+5F -10P 62%R 8/2016 -473M -PTA

PTA +49NM +.09%F +.02%P PTA +2.6PL 3.04SCS +.4DPR 10.0%DCE PTA -.65T# -.57UDC# -.39FLC# 33%R 8/2016

AGE X DAYS MILK DCRM % FAT % PRT DCRC * 2-03 3 281 16150 97 4.7 767 3.3 529 88 * 4-05 3 297 26180 88 3.9 1030 2.9 771 81 * 6-11 3 305 30660 97 3.7 1124 3.0 930 88 LIFE 1786 134100 4.3 5821 3.1 4187



P6 PTPI

+1893

1952 08/16/2014 FEMALE

50K GTPI

+2345G

HD GTPI

06/18/1995

+1582G

PTPI

+1202

BLK-J-RIDGE LONIC 1952 840003126025696 87%RHA-NA

BLACKJACK RIDGE DAIRY 7500 G LAWRENCE RD

SANTA FE, TN 38482-3393

931/682-2221

+44F# +13P# 35%R 8/2016 PTA +91M# PTA +.4PL# 2.83SCS# +.9DPR# 6.4%DCE#

PTA +.19T# +.10UDC# -.69FLC# 27%R 8/2016

Fresh 8-28-16

7216 2.7 2.7

m.E 22,930

MISTY SPRINGS SUPERSONIC-ET CAN 11113974 100%RHA-NA TR TY

06/29/2010 GM 8/15

+39P 99%R 8/2016 PTA +1140M +67F

PTA +548NM +.09%F +.01%P 55%US PTA +3.2PL 2.93SCS +3.2DPR 4.6%DCE

PTA +1.28T +.85UDC -.52FLC 98%R 8/2016

50K GTPI +2066G MACPES MANOMAN LOLI-ET

CAN 106473186 100%RHA-NA BY 06/08/2010

+70F +31P 83%R 8/2016 PTA +187M

PTA +339NM +.23%F +.09%P PTA -.3PL 2.99SCS -1.2DPR 7.4%DCE

PTA +1.12T +1.10UDC +.02FLC 79%R 8/2016

P9 50K GTPI +2314G

MACPES LONIC-ET CAN 107805989 100%RHA-NA TV TL TY

04/29/2012

+35P 82%R 8/2016 +83F PTA +391M

PTA +524NM +.25%F +.08%P100%US

PTA +1.3PL 2.70SCS +1.1DPR 6.4%DCE

PTA +1.52T +1.14UDC -.08FLC 78%R 8/2016

+1469

BLK-J-RIDGE ITO 1445 USA 62035045 75%RHA-NA

01/19/2006

-9P 59%R 8/2016 -210M +4FPTA

-13NM +.04%F -.01%P PTA-.5PL 2.96SCS +.6DPR 6.4%DCE

PTA -1.15T# -.94UDC#-1.29FLC# 30%R 8/2016

AGE X DAYS MILK DCRM % FAT % PRT DCRC

2-01 3 305 25810 97 4.5 1157 2.8 730 90 PTA -662M -11F -20P 51%R 8/3-08 3 305 26090 97 4.8 1255 2.9 747 90 PTA -251NM +.05%F +.00%P 5-01 3 305 32790 92 4.2 1391 2.9 954 85 PTA -3.4PL 2.98SCS +.2DPR 6.4%DCE

LIFE 2220 185490 4.2 7869 2.9 5388

BARBEE-M JUROR ITO-ET

USA 2287161 100%RHA-NA TV TL

PTPI 9-08 90 EEEV GM 8/04

-11P 99%R 8/2016

 PTA
 -82M
 -13F
 -11P
 99%R
 8/2016

 PTA
 +21NM
 -.04%F
 -.03%P
 70%US
 70%US</t

BLK-J-RIDGE HB4 1340 USA 60652978 50%RHA-NA 10/21/2002

-20P 51%R 8/2016

* 6-10 3 305 35230 87 3.7 1291 2.6 930 81 PTA -1.98T#-1.83UDC#-1.43FLC# 21%R 8/2016

AGE X DAYS MILK DCRM % FAT % * 1-10 3 305 21180 97 4.6 968 2.9 609 90

* 3-02 3 305 23970 97 4.7 1133 2.9 689 89 * 5-05 3 305 27060 97 4.9 1331 3.0 811 91

P6 PTPI +1884

1953 08/17/2014 FEMALE

BLK-J-RIDGE GABOR 1953 840003126025697 100%RHA-NA

BLACKJACK RIDGE DAIRY 7500 G LAWRENCE RD SANTA FE, TN 38482-3393 931/682-2221

PTA +937M# +6F# +13P# 34%R 8/2016 PTA +2.1PL# 2.96SCS# +.2DPR# 6.5%DCE# PTA +1.06T#+1.00UDC# +.39FLC# 33%R 8/2016

Fresh 6-23-16

9415 3,2 2.9

M.E. 29,221

Bred 10-2-16 74011419

50K GTPI OPSAL FINLEY-ET +1530G

USA 120780521 100%RHA-NA TV TL TY GM 1/08 11/03/1997

PTA +267M -18F +4P 99%R 8/2016 PTA +20/M -18F +4P 99%R 8/2016 PTA -125NM -.10%F -.02%P 43%US PTA -1.3PL 3.11SCS -.1DPR 10.1%DCE PTA +.67T +.29UDC -.82FLC 99%R 8/2016

CTPT +1448

JOHCAR CONVINCER GAMA-ET USA 50038790 100%RHA-NA TV 4-02 88 EVVVV GMD

11/14/2000

+0F PTA +577M +4P 84%R 8/2016 PTA -165NM -.08%F -.05%P

PTA -3.3PL 3.04SCS -3.3DPR 8.9%DCE PTA +.70T -.56UDC +.79FLC 83%R 8/2016

*** 2-00 2 305 30580 100 3.7 1139 2.8 856 100 365 36370 100 3.7 1359 2.9 1039 100 HD GTPI -----

+1778

WILLOW-MARSH-CC GABOR-ET +1982G USA 60845420 100%RHA-NA TR TV TL TY TD

8-10 94 EEEE GM 8/13 12/08/2003

+25P 99%R 8/2016 +4F PTA +1740M PTA +266NM -.21%F -.10%P 60%US PTA +3.5PL 2.91SCS -.5DPR 6.3%DCE

PTA +1.41T +.94UDC +.38FLC 99%R 8/2016

GILLETTE JERRICK-ETS GILLETTE UERRICA ----CAN 7588018 100%RHA-NA BY TD PTPI CAN 03Y VG 85

USA 69404720 100%RHA-NA

11/06/2005

50K GTPI

+1829G

PTPI +1725

BLK-J-RIDGE JERRICK 1396 USA 71503128 100%RHA-NA 09/10/2012

+0P# 35%R 8/2016 PTA +133M# +8F# PTA +.7PL# 3.00SCS# +.8DPR# 6.7%DCE#

PTA +.71T#+1.05UDC# +.39FLC# 34%R 8/2016

AGE X DAYS MILK DCRM % FAT % PRT DCRC * 1-11 3 305 23090 88 3.8 886 2.9 667 82 * 2-11 3 305 24750 97 3.6 898 3.1 779 87 PTA +313M#

-3P 99%R 8/2016 +6F PTA -47M PTA +142NM +.03%F -.01%P 8%US PTA +.4PL 2.78SCS +1.6DPR 6.0%DCE PTA +1.00T +1.16UDC +.59FLC 98%R 8/2016

BLK-J-RIDGE KALAHARI 888

10/05/2010 3 305 24750 97 3.6 898 3.1 779 87 PTA +313M# +10F# +3P# 40%R 8. +10F# +3P# 40%R 8/2016 PTA +.42T# +.94UDC# +.19FLC# 36%R 8/2016

> AGE X DAYS MILK DCRM % FAT % PRT DCRC * 2-09 3 128 9640 3.4 332 3.1 295

+1779

08/21/2014 FEMALE

50K GTPI

PRT DCRC

50K GTPI

+1493G

PTPI

+1100

BLK-J-RIDGE ANCHOR 1957 840003126025701 100%RHA-NA

BLACKJACK RIDGE DAIRY 7500 G LAWRENCE RD SANTA FE, TN 38482-3393 931/682-2221

PTA -49M# +15F# -2P# 37%R 8/2016 PTA -1.0PL# 2.89SCS# +1.1DPR# 6.1%DCE#

PTA +.81T# +.94UDC# +.33FLC# 28%R 8/2016

Fresh 7-5-16 M.E 25,265
Bred 9-1-16 200403859

50K GTPT MARBRI FACEBOOK-ET CAN 10847042 100%RHA-NA TR TV TL TY TD CAN 02Y VG 86 GM 8/15 03/28/2010

 PTA
 +1092M
 +79F
 +44P
 99%R
 8/2016

 PTA
 +476NM
 +.14%F
 +.04%P
 50%US

 PTA
 +.8PL
 2.96SCS
 +2.7DPR
 6.4%DCE

 PTA
 +1.40T
 +.79UDC
 +.22FLC
 98%R
 8/2016

+1913G RC-LC GOLDWYN ATM USA 62898841 100%RHA-NA TV TL 4-03 92 EEVEE DOM 03/26/2006

+21M +43F +3P 94%R 8/2016 PTA +136NM +.16%F +.01%P PTA -2.5PL 2.80SCS +.2DPR 6.2%DCE

PTA +1.73T +1.72UDC +.25FLC 93%R 8/2016 AGE X DAYS MILK DCRM % FAT %

06/15/2005

PTA +.1PL 2.89SCS -.7DPR 7.3%DCE PTA +.72T +1.12UDC +1.57FLC 90%R 8/2016

* 2-02 2 305 28240 96 4.5 1257 3.3 933 96X 365 33460 96 4.5 1510 3.4 1130 96 P9 50K GTPI ** 3-10 2 365 37630 94 4.9 1848 3.3 1223 94 +2267G -----

RMW ANCHOR-ET USA 70885451 100%RHA-NA TY 12/06/2011

PTPT

+1288

5th E FALL NATL JR 2Y COW 2008

+67F +25P 89%R 8/2016 PTA +805M PTA +392NM +.13%F +.00%P 20%US PTA -.5PL 2.89SCS +2.6DPR 4.2%DCE

PTA +1.95T +1.90UDC +.38FLC 80%R 8/2016

BLK-J-RIDGE HARRIS 317

USA 64860218 100%RHA-NA 01/31/2008

-29P 58%R 8/2016 PTA -903M -38F

AGE X DAYS MILK DCRM % FAT % PRT DCRC
* 1-11 3 305 23230 97 4.1 944 2.8 648 90 PTA -1252M -46F 5-06 3 305 23860 89 3.7 888 2.6 631 81 PTA -372NM +.00%F -.01%P LIFE 1540 111780 4.0 4474 2.9 3216 PTA -1.9PL 2.82SCS +1.2DPR 8.8%DCE

PTA -256NM -.02%F -.01%P
PTA -1.4PL 2.88SCS -.5DPR 7.9%DCE BLK-J-RIDGE MAJESTIC
PTA -.34T# -.03UDC# +.27FLC# 30%R 8/2016 USA 61220581 100%RHA-NA BLK-J-RIDGE MAJESTIC 430 06/03/2003

SANDY-VALLEY HARRIS-ET

USA 62188582 100%RHA-NA

PTA -772M

-42P 59%R 8/2016

-41F

PTA -165NM -.04%F +.01%P100%US PTA +.1PL 2.89SCS -.7DPR 7.3%DCE

-----PTA -1.40T#-1.17UDC#-1.03FLC# 30%R 8/2016

PRT DCRC AGE X DAYS MILK DCRM % FAT % * 2-06 3 305 24060 97 4.6 1102 2.9 690 89 * 3-06 3 305 25310 97 4.3 1085 2.8 720 90 * 4-07 3 305 24590 97 4.5 1115 3.0 733 * 5-11 3 113 8780 5.6 492 2.2 192 733

-21P 95%R 8/2016

1958

50K GTPI

+1530G

50K GTPI

11/06/2005

+1829G

PTPI

+1570

93% Registered Holstein Ancestry (RHA-NA)

P5 PTPI

+1844

08/21/2014 FEMALE

BLK-J-RIDGE GABOR 1958 840003126025702 93%RHA-NA

BLACKJACK RIDGE DAIRY 7500 G LAWRENCE RD SANTA FE, TN 38482-3393 931/682-2221

PTA +880M# +5F# +13P# 34%R 8/2016 PTA +2.0PL# 2.90SCS# -.1DPR# 6.4%DCE# PTA +.81T# +.64UDC# +.36FLC# 33%R 8/2016

> OPSAL FINLEY-ET USA 120780521 100%RHA-NA TV TL TY GM 1/08 11/03/1997

Fresh 7-22-16

PTA +267M +4P 99%R 8/2016 -18F PTA -125NM -.10%F -.02%P 43%US PTA -1.3PL 3.11SCS -.1DPR 10.1%DCE PTA +.67T +.29UDC -.82FLC 99%R 8/2016

JOHCAR CONVINCER GAMA-ET

CTPI +1448

m. E 26,072

PTA +.67T +.29UDC

JOHCAR CONVINCER GAMA-ET
USA 50038790 1008RHA-NA
USA 50038790 1008RHA-NA
4-02 88 EVVVV GMD

USA 50038790 100%RHA-NA TV 11/14/2000

PTA +577M +0F +4P 84%R 8/2016 PTA -165NM -.08%F -.05%P PTA -3.3PL 3.04SCS -3.3DPR 8.9%DCE PTA +.70T -.56UDC +.79FLC 83%R 8/2016

AGE X DAYS MILK DCRM % FAT % PRT DCRC
*** 2-00 2 305 30580 100 3.7 1139 2.8 856 100
365 36370 100 3.7 1359 2.9 1039 100

HD GTPI -----+1982G

WILLOW-MARSH-CC GABOR-ET USA 60845420 100%RHA-NA TR TV TL TY TD

8-10 94 EEEE GM 8/13 12/08/2003 +25P 99%R 8/2016 +4F PTA +1740M

PTA +266NM -.21%F -.10%P 60%US PTA +3.5PL 2.91SCS -.5DPR 6.3%DCE

PTA +1.41T +.94UDC +.38FLC 99%R 8/2016

BLK-J-RIDGE JERRICK 1376 +1701 USA 71503108 87%RHA~NA

08/21/2012 PTA +19M# +5F# +0P# 35%R 8/2016 PTA +.5PL# 2.88SCS# +.3DPR# 6.5%DCE# PTA +.20T# +.33UDC# +.33FLC# 33%R 8/2016

GILLETTE JERRICK-ETS CAN 7588018 100%RHA-NA BY TD

PTPI CAN 03Y VG 85

-3P 99%R 8/2016 +6F PTA -47M PTA +142NM +.03%F -.01%P 8%US PTA +.4PL 2.78SCS +1.6DPR 6.0%DCE PTA +1.00T +1.16UDC +.59FLC 98%R 8/2016

BLK-J-RIDGE KRAMER 1492 USA 64860093 75%RHA-NA 10/05/2010

+3P# 39%R 8/2016 +3F# PTA +85M# PTA +.6PL# 2.97SCS# -1.0DPR# 7.0%DCE# PTA -.61T# -.51UDC# +.07FLC# 33%R 8/2016



PTPT

1960 08/24/2014 FEMALE

> HD GTPI +1475G

> > PTPI

BLK-J-RIDGE TRUMP 1960 840003126025704 100%RHA-NA +1731 BLACKJACK RIDGE DAIRY

7500 G LAWRENCE RD SANTA FE, TN 38482-3393

931/682-2221

+6P# 34%R 8/2016 PTA +468M# +19F# PTA +.OPL# 2.98SCS# -1.5DPR# 9.0%DCE# PTA +.98T# +.96UDC# +.65FLC# 33%R 8/2016

Fresh 8-29-16

72 16 2.7 2.8

m.E. 23,442

HD GTPI +1925G PICSTON SHOTTLE-ET

GBR 598172 100%RHA-NA TV TL TY 07/23/1999 GM 12/11

+10P 99%R 8/2016 +26F PTA +478M

PTA +209NM +.03%F -.02%P 12%US PTA +1.7PL 2.77SCS -.2DPR 8.1%DCE PTA +1.24T +.91UDC +.76FLC 99%R 8/2016

TMP GTPI

+1385G JENNY-LOU MARSHALL 0618-ET USA 60435703 100%RHA-NA TR TV TL TD 05/10/2001 8-09 88 EE+VV GMD

-2P 90%R 8/2016 PTA +253M +7F PTA -233NM -.01%F -.04%P

PTA -4.9PL 2.91SCS -3.7DPR 9.3%DCE PTA +.54T -.19UDC +.75FLC 89%R 8/2016

AGE X DAYS MILK DCRM % FAT % PRT DCRC
*** 2-01 4 289 24700 102 3.9 962 2.9 718 88 *** 3-01 3 305 34500 102 3.8 1302 2.8 968 90

365 36910 102 3.7 1369 2.8 1040 90 50K GTPI +2013G *** 8-07 3 107 11600 4.3 504 2.6 296

JENNY-LOU SHOTTLE TRUMP-ET USA 61886730 100%RHA-NA TV TL TY TD

6-07 95 EEEE GM 8/11 02/13/2006

+18P 99%R 8/2016 +31F PTA +1144M

PTA +253NM -.04%F -.06%P 59%US PTA +2.0PL 2.84SCS +.4DPR 9.2%DCE

USA 70228948 100%RHA-NA

PTA +1.37T +1.22UDC +1.02FLC 98%R 8/2016

+1448 BLK-J-RIDGE MILLION 1095

08/09/2011 +7F# -7P# 35%R 8/2016 PTA -208M#

PTA -2.0PL# 3.11SCS# -3.3DPR# 8.7%DCE# PTA +.58T# +.70UDC# +.27FLC# 33%R 8/2016

FAT % PRT DCRC AGE X DAYS MILK DCRM %

* 2-00 3 305 19130 88 4.0 766 3.0 567 80

* 3-00 3 305 25770 89 4.3 1102 3.1 801 82 PTA -387M# -12F# -9P# 39%R 8/2016 * 4-00 3 160 15740 4.0 625 3.1 482 PTA -2.1PL# 3.05SCS# -2.4DPR# 8.8%DCE#

ENGLAND-AMMON MILLION-ET

USA 61547476 100%RHA-NA TR TV TL TY TD 04/30/2003 PTPI 6-07 92 EEEE GM 4/11

> -5P 99%R 8/2016 +25F PTA -29MPTA -74NM +.10%F -.01%P 58%US PTA -1.9PL 3.17SCS -4.2DPR 8.5%DCE PTA +.45T +.95UDC +.37FLC 99%R 8/2016

BLK-J-RIDGE JAYZ 588

USA 65984731 100%RHA-NA 05/07/2009

-----PTA +.71T# +.45UDC# +.16FLC# 34%R 8/2016

AGE X DAYS MILK DCRM % FAT % PRT DCRC * 3-08 3 268 27870 3.7 1022 2.7 749



PTPT

1962 08/26/2014 FEMALE

50K GTPI

+1530G

CTPT +1448

HD GTPI +1766G

> PTPI +1219

BLK-J-RIDGE GABOR 1962 840003126025706 99%RHA-I +1733

BLACKJACK RIDGE DAIRY 7500 G LAWRENCE RD SANTA FE, TN 38482-3393 931/682-2221

-8F# +6P# 35%R 8/2016 PTA +659M# PTA +.4PL# 2.95SCS# -.4DPR# 7.4%DCE# PTA +1.06T# +.78UDC# +.62FLC# 32%R 8/2016

Fresh 8-18-16

7516 2.7 2.9

m.E 23,891

OPSAL FINLEY-ET

USA 120780521 100%RHA-NA TV TL TY

GM 1/08 11/03/1997 +4P 99%R 8/2016 PTA +267M -18F

PTA -125NM -.10%F -.02%P 43%US PTA -1.3PL 3.11SCS -.1DPR 10.1%DCE PTA +.67T +.29UDC -.82FLC 99%R 8/2016

JOHCAR CONVINCER GAMA-ET USA 50038790 100%RHA-NA TV

CASCINA GIOBBI ZELGADIS-ET

04/03/2006

PTA -8NM -.03%F +.00%P 12%US PTA -.2PL 2.76SCS +.0DPR 6.4%DCE PTA +1.68T +2.05UDC +1.94FLC 98%R 8/2016

10/23/2007

ITA 4990278559 99%RHA-I TV TL TY

-379M -22F

BLK-J-RIDGE HB43 256 USA 64860157 100%RHA-NA

4-02 88 EVVVV GMD 11/14/2000

PTA +577M +0F +4P 84%R 8/2016 PTA -165NM -.08%F -.05%P PTA -3.3PL 3.04SCS -3.3DPR 8.9%DCE PTA +.70T -.56UDC +.79FLC 83%R 8/2016

AGE X DAYS MILK DCRM % FAT % PRT DCRC *** 2-00 2 305 30580 100 3.7 1139 2.8 856 100

365 36370 100 3.7 1359 2.9 1039 100

-12P 99%R 8/2016

HD GTPI -----+1982G

PTPI

PTA

+1489

WILLOW-MARSH-CC GABOR-ET USA 60845420 100%RHA-NA TR TV TL TY TD

8-10 94 EEEE GM 8/13 12/08/2003 +25P 99%R 8/2016

PTA +1740M +4F +25P 99%R PTA +266NM -.21%F -.10%P 60%US PTA +3.5PL 2.91SCS -.5DPR 6.3%DCE

PTA +1.41T +.94UDC +.38FLC 99%R 8/2016

BLK-J-RIDGE ZELGADIS 1453 USA 72002704 99%RHA-I 11/10/2012

PTA -422M# -19F# -13P# 39%R 8/2016 PTA -2.7PL# 2.98SCS# -.3DPR# 8.4%DCE#

PTA +.71T# +.62UDC# +.85FLC# 30%R 8/2016

Protein reported is true protein.

AGE X DAYS MILK DCRM % FAT % PRT DCRC * 1-09 3 290 15190 88 4.0 612 3.0 449 81 * 2-08 3 285 18430 97 3.8 698 3.1 569 87

PTA PTA -5.2PL 3.20SCS -.6DPR 10.3%DCE

-16F -13P 57%R 8/2016 -464M

PTA -.27T# -.81UDC# -.24FLC# 23%R 8/2016

* 2-00 3 305 28280 97 4.6 1311 3.0 835 91 * 3-01 3 305 33320 96 4.6 1545 3.0 989 89

AGE X DAYS MILK DCRM % FAT % PRT DCRC



PTPI

08/27/2014 FEMALE

BLK-J-RIDGE MILLION 1963 840003126025707 100%RHA-NA +1646

BLACKJACK RIDGE DAIRY 7500 G LAWRENCE RD

SANTA FE, TN 38482-3393 931/682-2221

+7P# 35%R 8/2016 PTA +219M# +24F# PTA +.7PL# 3.04SCS# -1.5DPR# 8.2%DCE#

PTA -.14T# +.18UDC# -.41FLC# 34%R 8/2016

Fresh 8-14-16

7216 2.8 2.7

m.E 23,215

COMESTAR OUTSIDE-ET CAN 6026421 100%RHA-NA TV TL CAN EX 95 GM 1/08

+1680G 02/27/1994

> CTPI +1471

50K GTPI

+2307G

CTPI

+1328

HD GTPT

-17P 99%R 8/2016 PTA -141M +14F

PTA +79NM +.07%F -.05%P 17%US PTA +3.5PL 3.06SCS +.8DPR 10.3%DCE

PTA +.36T +.00UDC +1.00FLC 99%R 8/2016

REGANCREST-HHF MAYA-ET USA 60531869 100%RHA-NA

2-10 85 +VV+V

MAINSTREAM MANIFOLD

MAINSTREAM MAINTLOGG USA 135747713 100%RHA-NA TV TY TD

GM 8/15 09/26/2004

PTA +4.4PL 3.00SCS +2.2DPR 6.2%DCE PTA +.41T +.24UDC -.74FLC 98%R 8/2016

+68F

PTA +604NM +.04%F +.03%P 23%US

04/24/2001

+54P 99%R 8/2016

-2F -2P 72%R 8/2016 PTA -14M

PTA -172NM -.01%F -.01%P

PTA -4.2PL 3.05SCS -2.4DPR 8.2%DCE PTA +.68T +.85UDC +.54FLC 69%R 8/2016

PRT DCRC AGE X DAYS MILK DCRM % FAT %

*** 2-04 3 305 21780 100 4.1 886 3.1 667 83 365 24240 100 4.0 971 3.1 743 83

HD GTPI *** 4-00 2 260 20260 3.7 756 2.9 597 +1475G -----

ENGLAND-AMMON MILLION-ET

USA 61547476 100%RHA-NA TR TV TL TY TD 6-07 92 EEEE GM 4/11 04/30/2003

-5P 99%R 8/2016 +25F PTA -29M

+.10%F -.01%P 58%US PTA -74NM

PTA -1.9PL 3.17SCS -4.2DPR 8.5%DCE

PTA +.45T +.95UDC +.37FLC 99%R 8/2016

BLK-J-RIDGE MANIFOLD 1359 USA 71503091 100%RHA-NA 08/07/2012

+19P# 40%R 8/2016 PTA +466M# +23F# PTA +3.2PL# 2.91SCS# +1.3DPR# 7.9%DCE#

AGE X DAYS MILK DCRM % FAT % PRT DCRC * 2-00 3 305 20720 89 4.0 838 2.9 602 82

PTA -.73T# -.60UDC#-1.18FLC# 35%R 8/2016

* 3-00 3 157 15150 3.9 590 3.4 511

USA 60568843 100%RHA-NA 3~00 78 GG+GG

BLK-J-RIDGE HB4 295

PTA +1509M

PTPI

+1815

04/01/2002

PTA -578M -22F -16P -PTA -62NM +.00%F +.01%P -16P 62%R 8/2016

PTA +1.9PL 2.81SCS +.4DPR 9.6%DCE PTA -1.86T -1.44UDC -1.61FLC 43%R 8/2016

PRT DCRC AGE X DAYS MILK DCRM % FAT % 1-11 3 305 16540 97 4.2 688 3.0 3-05 3 305 26350 97 4.5 1195 3.0 501 90 785 90

* 4-05 3 305 24520 97 4.7 1164 3.2 782 90

* 5-05 3 305 23680 97 4.6 1086 2.9 697 89 * 6-08 3 305 26040 97 5.2 1349 3.1 795 87 * 8-00 3 305 25350 97 5.2 1323 3.1 788 89

LIFE 3506 252440 4.611543 3.1 7827



P5 PTPI

+1833

PTPI +1647

1964 08/28/2014 FEMALE

50K GTPI

+1757G

CTPI

BLK-J-RIDGE SHANE 1964 840003126025708 100%RHA-NA

BLACKJACK RIDGE DAIRY 7500 G LAWRENCE RD SANTA FE, TN 38482-3393 931/682-2221

PTA +333M# +18F# +11P# 34%R 8/2016 PTA +.6PL# 2.88SCS# -.7DPR# 7.7%DCE# PTA +.74T# +.62UDC#+1.11FLC# 33%R 8/2016

Fresh 8-12-16

94 16 2.6 2.8 m.e. 27,913

LADYS-MANOR AUDEN-ET USA 133272606 100%RHA-NA TM TV TL TY

03/28/2002

PTA +158NM +.09%F +.06%P100%US PTA -3.0PL 3.03SCS -5.9DPR 7.8%DCE

USA 62360741 100%RHA-NA TY

5-04 90 EEVVE GMD DOM 10/14/2005

+26F PTA -278M PTA +205NM +.14%F +.01%P PTA +2.3PL 2.78SCS -1.0DPR 6.4%DCE

AGE X DAYS MILK DCRM % FAT % PRT DCRC *** 1-10 2 305 25140 100 4.5 1123 3.3 833 95 365 29690 100 4.5 1324 3.3 986 95

50K GTPI *** 4-04 2 305 33440 100 4.7 1561 3.1 1033 95 +2009G 365 37920 100 4.8 1808 3.2 1208 95

LADYS-MANOR SHANE-ET USA 139681138 100%RHA-NA TV TL TY TD 12/26/2008

+25P 95%R 8/2016 +640M +40F PTA +259NM +.06%F +.02%P100%US PTA +.4PL 2.86SCS -2.0DPR 6.6%DCE

PTA +1.49T +1.02UDC +1.51FLC 93%R 8/2016

BLK-J-RIDGE ARMSTEAD 692-TW USA 68578287 100%RHA-NA 5-02 89 EVVVV

11/01/2009 -4P# 41%R 8/2016

PTA +25M# -4F# -4P# 41%R 8/ PTA +.8PL# 2.90SCS# +.6DPR# 8.8%DCE# PTA -.01T# +.21UDC# +.70FLC# 37%R 8/2016

AGE X DAYS MILK DCRM % FAT % PRT DCRC 2-04 77 GGFG+ * 3-08 3 305 33360 90 3.5 1169 2.8 948 83 4-09 3 305 34350 89 3.7 1266 2.9 1009 83 LIFE 1077 107800 3.6 3833 2.9 3159

+55F +39P 98%R 8/2016 PTA +787M

PTA +.12T +.05UDC +.64FLC 96%R 8/2016 50K GTPI +1920G LADYS-MANOR RUBY D SHAWN-ET

-6P 95%R 8/2016

PTA +1.74T +1.77UDC +1.46FLC 95%R 8/2016

50K GTPI DIAMOND-OAK ARMSTEAD-ET +1778G USA 132967734 100%RHA-NA TR TV TL TY 04/19/2002

 PTA
 +116M
 +12F
 -6P
 99%R
 8/P

 PTA
 +114NM
 +.03%F
 -.04%P
 34%US

 PTA
 +1.2PL
 2.91SCS
 +1.5DPR
 8.2%DCE
 -6P 99%R 8/2016

PTA +.43T +.28UDC +.88FLC 99%R 8/2016 +1518 BLK-J-RIDGE DURHAM 743 USA 62046354 100%RHA-NA

09/04/2005 -66M -20F -2P 63%R 8/2016 PTA PTA -43NM -.07%F +.00%P

--PTA +.3PL 2.88SCS -.4DPR 9.3%DCE PTA -.44T +.14UDC +.51FLC 49%R 8/2016

AGE X DAYS MILK DCRM % FAT % PRT DCRC * 2-00 3 305 24850 97 3.9 974 3.0 744 90 * 3-02 3 305 24520 97 4.2 1027 2.9 709 88 * 4-01 3 301 27110 97 4.9 1319 3.2 873 90 * 5-00 3 305 21530 97 4.4 944 3.6 772 89 * 7-07 3 305 27130 94 3.7 996 2.8 772 87 LIFE 2459 195800 4.0 7865 3.0 5943



PTPI

BLK-J-RIDGE GABOR 1965 840003126025709 100%RHA-NA +1687

1965 09/01/2014 FEMALE

50K GTPI

+1530G

CTPI +1448

HD GTPI

+1710G

PTPI +1079

BLACKJACK RIDGE DAIRY 7500 G LAWRENCE RD SANTA FE, TN 38482-3393 931/682-2221

-11F# +7P# 34%R 8/2016 PTA +858M# PTA +1.3PL# 2.92SCS# -.6DPR# 8.1%DCE# PTA +.70T# +.40UDC# +.07FLC# 33%R 8/2016

Fresh 8-23-16

OPSAL FINLEY-ET

USA 120780521 100%RHA-NA TV TL TY GM 1/08 11/03/1997

+4P 99%R 8/2016 -18F PTA +267M PTA -125NM -.10%F -.02%P 43%US PTA -1.3PL 3.11SCS -.1DPR 10.1%DCE PTA -1.3PL 3.11SCS -.1DPR 10.1%DCE PTA +.67T +.29UDC -.82FLC 99%R 8/2016

JOHCAR CONVINCER GAMA-ET USA 50038790 100%RHA-NA TV

11/14/2000 4-02 88 EVVVV GMD

+4P 84%R 8/2016 PTA +577M +0F PTA -165NM -.08%F -.05%P PTA -3.3PL 3.04SCS -3.3DPR 8.9%DCE PTA +.70T -.56UDC +.79FLC 83%R 8/2016

AGE X DAYS MILK DCRM % FAT % PRT DCRC
*** 2-00 2 305 30580 100 3.7 1139 2.8 856 100 365 36370 100 3.7 1359 2.9 1039 100

HD GTPI -----+1982G

+1388

WILLOW-MARSH-CC GABOR-ET USA 60845420 100%RHA-NA TR TV TL TY TD

8-10 94 EEEE GM 8/13 12/08/2003

+25P 99%R 8/2016 PTA +1740M +4F PTA +266NM -.21%F -.10%P 60%US

PTA +3.5PL 2.91SCS -.5DPR 6.3%DCE PTA +1.41T +.94UDC +.38FLC 99%R 8/2016

BLK-J-RIDGE MOSCOW 639 USA 68578234 100%RHA-NA 09/17/2009

-12P# 38%R 8/2016 PTA -25M# -26F# PTA -1.0PL# 2.93SCS# -.6DPR# 9.9%DCE#

PTA -.01T# -.15UDC# -.24FLC# 31%R 8/2016

FAT % PRT DCRC AGE X DAYS MILK DCRM % * 3-07 3 305 21760 94 4.1 889 2.7 595 87 * 4-11 3 298 23770 89 3.7 881 3.0 713 83 PTA -942M -42F -32P * 5-10 3 271 25130 97 3.9 972 3.1 789 85 PTA -443NM -.03%F -.01%P

ROBTHOM MOSCOW-ET

USA 132582764 100%RHA-NA TR TV TL TY TD PTPI 10-02 94 EEEE GM 8/08 06/30/2001

> +9P 99%R 8/2016 -9F PTA +893M PTA +81NM -.15%F -.07%P 68%US PTA +2.0PL 2.73SCS +.2DPR 8.4%DCE PTA +.01T +.10UDC -.05FLC 99%R 8/2016

BLK-J-RIDGE 50 176 USA 63853161 100%RHA-NA

07/15/2007 -32P 51%R 8/2016

-PTA -3.9PL 3.12SCS -1.4DPR 11.3%DCE PTA -.02T# -.40UDC# -.42FLC# 24%R 8/2016

AGE X DAYS MILK DCRM % FAT % PRT DCRC * 2-02 3 305 17350 97 4.1 710 3.1 535 90



50K GTPI

+2207G

PTPT

+1428

99% Registered Holstein Ancestry (RHA-NA)

PTPT +1636

+1817

1967 09/01/2014 FEMALE

BLK-J-RIDGE BRAXTON 1967 840003126025711 99%RHA-NA

BLACKJACK RIDGE DAIRY 7500 G LAWRENCE RD SANTA FE, TN 38482-3393 931/682-2221

-5F# +9P# 35%R 8/2016 PTA +757M# PTA -1.0PL# 3.03SCS# -2.0DPR# 6.8%DCE# PTA +1.29T# +.52UDC#+1.25FLC# 33%R 8/2016

Fresh 8-24-16 6316 3.1 3.1

m.E. 20,862

HD GTPI +1925G PICSTON SHOTTLE-ET

GBR 598172 100%RHA-NA TV TL TY GM 12/11 07/23/1999

+10P 99%R 8/2016 +26F PTA +478M PTA +209NM +.03%F -.02%P 12%US PTA +1.7PL 2.77SCS -.2DPR 8.1%DCE PTA +1.24T +.91UDC +.76FLC 99%R 8/2016 TMP GTPI

+1288G REGANCREST-PR BARBIE-ET USA 60602011 100%RHA-NA TV 07/24/2001 7-01 92 EEEEE GMD DOM

-12P 95%R 8/2016 PTA -366M -38F PTA -432NM -.09%F +.00%P PTA -6.8PL 3.17SCS -4.8DPR 8.2%DCE

PTA +2.27T +2.11UDC +1.37FLC 95%R 8/2016

AGE X DAYS MILK DCRM % FAT % PRT DCRC
*** 2-06 2 305 26720 103 3.9 1054 3.1 834 95 365 31690 103 3.9 1237 3.1 990 95

77K GTPI *** 6-08 2 197 22860 3.7 845 2.7 622 +1451G -----

REGANCREST S BRAXTON-ET USA 61898423 100%RHA-NA TR TV TL TY TD 11/12/2005 5-09 95 EEEV

H.M. ALL-AMERICAN JR 3Y COW 2004

BADGER-BLUFF FANNY FREDDIE

PTPI GM 12/14 10/31/2004

USA 60996956 99%RHA-NA TV TL TY TD

-12F +2P 99%R 8/2016 PTA +1012M PTA +1012M -12F +2P 99%R PTA -232NM -.18%F -.10%P 51%US PTA -3.2PL 3.06SCS -5.3DPR 6.8%DCE

PTA +2.59T +1.10UDC +1.47FLC 99%R 8/2016 BLK-J-RIDGE FREDDIE 1228

USA 71113556 99%RHA-NA 12/16/2011 +2F# +16P# 39%R 8/2016 PTA +502M#

PTA +1.2PL# 3.00SCS# +1.3DPR# 6.7%DCE# PTA -.01T# -.06UDC#+1.03FLC# 34%R 8/2016

AGE X DAYS MILK DCRM % FAT % PRT DCRC * 2-08 3 305 30500 90 3.5 1067 2.8 867 83 * 3-07 3 305 30320 97 3.5 1051 2.9 885 87 PTA +184M

+26P 99%R 8/2016 +30F PTA +819M PTA +460NM +.00%F +.00%P 74%US PTA +4.5PL 2.96SCS +3.6DPR 5.6%DCE PTA +.40T +.57UDC +1.56FLC 99%R 8/2016

BLK-J-RIDGE MANGO 214 USA 64860115 100%RHA-NA 09/16/2007

+6P 57%R 8/2016 -26F ----PTA -134NM -.12%F +.00%P PTA -2.2PL 3.04SCS -1.0DPR 7.7%DCE PTA -.41T# -.68UDC# +.49FLC# 38%R 8/2016

AGE X DAYS MILK DCRM % FAT % PRT DCRC 2-01 3 305 14440 97 3.4 492 3.1 454 90 3-02 3 305 28850 96 5.2 1488 2.7 774 89



+1517G

CTPT

+1280

100% Registered Holstein Ancestry (RHA-NA)

PTPI

BLK-J-RIDGE AN-O-MAN2 1970 840003126025714 100%RHA-NA +1734

1970 09/03/2014 FEMALE

BLACKJACK RIDGE DATRY 7500 G LAWRENCE RD SANTA FE, TN 38482-3393 931/682-2221

PTA +144M# +16F# +16P# 39%R 8/2016 PTA -2.1PL# 3.10SCS# +.0DPR# 6.8%DCE# PTA +.43T# +.11UDC# +.01FLC# 37%R 8/2016

Fresh 8-29-16 85 16 30 2.9

m.E 25,989

HD GTPI O-BEE MANFRED JUSTICE-ET USA 122358313 100%RHA-NA TR TV TL TD 7-07 94 EEEE GM 12/11 03/08/1998

+28P 99%R 8/2016 PTA +248M +40F PTA +371NM +.12%F +.08%P 60%US PTA +2.8PL 2.85SCS +2.7DPR 6.6%DCE PTA -1.13T -1.30UDC +.17FLC 99%R 8/2016

50K GTPT +1534G WINNING-WAY MARCI-ET USA 130677626 100%RHA-NA CV

7-04 89 EEEVV 09/24/2000

PTA -302M +14F +18P 89%R 8/2016 PTA -55NM +.09%F +.10%P PTA -4.2PL 3.01SCS -1.8DPR 9.1%DCE PTA -.22T -.37UDC -1.07FLC 88%R 8/2016

AGE X DAYS MILK DCRM % FAT % PRT DCRC ** 1-11 2 305 26520 94 4.6 1226 3.4 904 94 365 32010 94 4.8 1544 3.4 1098 94 50K GTPI ** 5-03 2 305 29460 96 4.4 1308 3.3 965 96

+2147G ** 6-07 2 305 16680 93 4.1 685 3.8 628 93 365 19970 93 4.0 793 3.8 763 93 LONG-LANGS OMAN OMAN 2-ETN 840003006030062 100%RHA-NA TV TL TY TD 40003006030062 100%RHA-NA TV TL TY TD 4-02 92 EEEE GM 12/13 04/04/2010

+45P 99%R 8/2016 PTA +554M +46F PTA +389NM +.09%F +.11%P 24%US PTA -.1PL 2.97SCS +1.6DPR 5.2%DCE

PTA +.46T +.51UDC -.10FLC 99%R 8/2016

BLK-J-RIDGE BLADE 504 +1320 USA 65984647 100%RHA-NA 12/24/2008 2-07 82 V++++

-14F -13P -.02%F -.02%P -13P 58%R 8/2016 PTA -266M PTA -4.0PL 3.22SCS -1.6DPR 8.3%DCE PTA -266NM

PTA +.39T -.30UDC +.11FLC 50%R 8/2016 USA 62046218 100%RHA-NA

AGE X DAYS MILK DCRM % FAT % PRT DCRC * 1-11 3 305 23470 96 4.3 1019 3.0 711 89 PTA -745M -10F -10P * 4-06 3 305 25490 90 4.0 1007 2.9 740 83 PTA -233NM +.07%F +.05%P 5-08 3 282 21350 90 4.1 879 3.1 655 83 PTA -3.1PL 3.07SCS -1.2DPR 9.3%DCE

* 6-09 3 98 7540 3.8 287 3.1 235 LIFE 1503 106430 4.1 4387 3.0 3234

HD GTPI PALMCREST BLITZ BLADE-ET USA 60869180 100%RHA-NA TR TV TL TY TD CTPI 9-04 94 EEEE GM 8/07 04/06/2002

> -8F +OP 99%R 8/2016 PTA +939M -8F +0P 99%R PTA -142NM -.15%F -.10%P 54%US PTA -3.0PL 3.19SCS -1.8DPR 7.5%DCE PTA +.88T +.56UDC +.06FLC 99%R 8/2016

BLK-J-RIDGE JAMES 607 09/13/2004

PTA -.56T -1.20UDC -.54FLC 42%R 8/2016

AGE X DAYS MILK DCRM % FAT % PRT DCRC * 2-00 3 305 23840 98 4.6 1098 3.1 735 91 * 3-02 3 305 26110 97 5.2 1360 3.1 813 91

* 4-03 3 281 20890 85 4.4 920 3.2 671 85

-10P 64%R 8/2016

```
100% Registered Holstein Ancestry (RHA-NA)
                                                                                                      1971
                                               PTPT
                                                                                        09/04/2014 FEMALE
                                               +1647
BLK-J-RIDGE MILLION 1971
                                                     BLACKJACK RIDGE DAIRY
840003126025715 100%RHA-NA
                                                     7500 G LAWRENCE RD
                                                     SANTA FE, TN 38482-3393
PTA +461M# +28F# +9P# 38%R 8/2016
                                                     931/682-2221
PTA -1.3PL# 3.14SCS# -2.5DPR# 8.6%DCE#
PTA +.64T# +.53UDC# +.38FLC# 38%R 8/2016
                                                                                                 HD GTPI
 Fresh 8-5-16
                                                                                                  +1680G
                                                     COMESTAR OUTSIDE-ET
                                                     CAN 6026421 100%RHA-NA TV TL
881b 2.6 2.7
m.E. 27,446
                                                                                                02/27/1994
                                                          EX 95 GM 1/08
                                                     CAN
                                                     PTA -141M +14F -17P 99%R
PTA +79NM +.07%F -.05%P 17%US
                                                                               -17P 99%R 8/2016
                                                     PTA +3.5PL 3.06SCS +.8DPR 10.3%DCE
                                                     PTA +.36T +.00UDC +1.00FLC 99%R 8/2016
                                                                                                    +1471
                                                     REGANCREST-HHF MAYA-ET
                                                     USA 60531869 100%RHA-NA
                                                                                  04/24/2001
                                                       2-10 85 +VV+V
                                                     PTA -14M -2F -2P 72%R 8/2016
PTA -172NM -.01%F -.01%P
PTA -4.2PL 3.05SCS -2.4DPR 8.2%DCE
                                                     PTA +.68T +.85UDC +.54FLC 69%R 8/2016
                                                           AGE X DAYS MILK DCRM % FAT % PRT DCRC
                                                     *** 2-04 3 305 21780 100 4.1 886 3.1 667 83 365 24240 100 4.0 971 3.1 743 83
                                             HD GTPI *** 4-00 2 260 20260 3.7 756 2.9 597
                                             +1475G -----
ENGLAND-AMMON MILLION-ET
USA 61547476 100%RHA-NA TR TV TL TY TD
   6-07 92 EEEE GM 4/11 04/30/2003
                          -5P 99%R 8/2016
                +25F
     -29M
PTA -74NM +.10%F -.01%P 58%US
PTA -1.9PL 3.17SCS -4.2DPR 8.5%DCE
PTA +.45T +.95UDC +.37FLC 99%R 8/2016
                                                                                                  50K GTPI
                                                                                                      +1942G
                                                       MORNINGVIEW ALTATOYOTA
                                                USA 137959538 100%RHA-NA TV TL TY TD
                                               CTPI
                                                                      09/18/2006
                                               +1820
BLK-J-RIDGE TOYOTA 1364

        PTA
        +1056M
        +21F
        +35P
        99%R
        87

        PTA
        +233NM
        -.07%F
        +.01%P
        39%US

        PTA
        +.9PL
        3.20SCS
        +.0DPR
        8.2%DCE

                                                                               +35P 99%R 8/2016
USA 71503096 100%RHA-NA
 2-05 80 G+G++
                             08/12/2012
                                                      PTA +1.01T +.92UDC +.35FLC 97%R 8/2016
                       +23P 52%R 8/2016
PTA +950M
              +30F
                                                                                                     CTPI
PTA +153NM -.02%F -.02%P
PTA -.6PL 3.10SCS -.8DPR 8.6%DCE
                                                        BLK-J-RIDGE MORTY 764
                                                                                                        +1690
PTA -.6PL 3.10SCS -.8DPR 8.6%DCE
PTA +.83T +.10UDC +.39FLC 52%R 8/2016
                                                      USA 62046375 100%RHA-NA
                                                                                  09/23/2005
                                                         2-04 81 ++GG+
      AGE X DAYS MILK DCRM % FAT % PRT DCRC
                                                                                +8P 64%R 8/2016
  * 2-00 3 305 30380 90 3.7 1112 2.9 871 83 PTA +750M
                                                                   +21F +8P
-.03%F -.05%P
         PTA +.63T +.12UDC +.43FLC 56%R 8/2016
                                                            AGE X DAYS MILK DCRM % FAT %
                                                        * 1-11 3 305 29100 98 4.3 1259 2.7 779 91
                                                        * 3-02 3 305 31120 97 4.5 1414 2.8 861 88
* 4-07 3 305 29280 97 5.5 1597 2.7 789 88
                                                            LIFE 1571 144690 4.5 6507 2.8 4013
```

1972

50K GTPI

+1530G

CTPI

+1448

100% Registered Holstein Ancestry (RHA-NA)

P6 PTPI

+1911

09/04/2014 FEMALE

BLK-J-RIDGE GABOR 1972 840003126025716 100%RHA-NA

BLACKJACK RIDGE DAIRY 7500 G LAWRENCE RD

SANTA FE, TN 38482-3393 931/682-2221

+17F# +22P# 38%R 8/2016 PTA +1356M# PTA +1.3PL# 2.96SCS# -.3DPR# 7.3%DCE#

PTA +.98T# +.50UDC# +.41FLC# 33%R 8/2016

Fresh 8-10-16

82 16 27 28

NO ME

OPSAL FINLEY-ET

USA 120780521 100%RHA-NA TV TL TY

GM 1/08 11/03/1997

+4P 99%R 8/2016 -18F PTA +267M

PTA -125NM -.10%F -.02%P 43%US PTA -1.3PL 3.11SCS -.1DPR 10.1%DCE PTA -1.3PL 3.11SCS -.1DPR 10.1%DCE PTA +.67T +.29UDC -.82FLC 99%R 8/2016

USA 50038790 100%RHA-NA TV

11/14/2000 4-02 88 EVVVV GMD

+4P 84%R 8/2016 PTA +577M +0F

365 36370 100 3.7 1359 2.9 1039 100

+1982G

WILLOW-MARSH-CC GABOR-ET USA 60845420 100%RHA-NA TR TV TL TY TD

8-10 94 EEEE GM 8/13 12/08/2003

+25P 99%R 8/2016 PTA +1740M +4F

PTA +266NM -.21%F -.10%P 60%US

PTA +3.5PL 2.91SCS -.5DPR 6.3%DCE

PTA +1.41T +.94UDC +.38FLC 99%R 8/2016

+1839 BLK-J-RIDGE BEACON 1490

USA 72002741 100%RHA-NA

12/17/2012

PTA +971M +30F +19P 52%R 8/2 PTA +173NM -.02%F -.04%P PTA -1.0PL 3.01SCS +.0DPR 8.2%DCE +19P 52%R 8/2016

PTA +.55T# +.05UDC# +.44FLC# 34%R 8/2016

AGE X DAYS MILK DCRM % FAT % PRT DCRC

* 1-08 3 302 25390 90 3.9 984 2.8 717 83 PTA +462M +2F +0P * 2-08 3 305 28250 98 3.6 1007 3.0 858 87 PTA -131NM -.06%F -.05%P

JOHCAR CONVINCER GAMA-ET

PTA -165NM -.08%F -.05%P PTA -3.3PL 3.04SCS -3.3DPR 8.9%DCE PTA +.70T -.56UDC +.79FLC 83%R 8/2016

AGE X DAYS MILK DCRM % FAT % PRT DCRC *** 2-00 2 305 30580 100 3.7 1139 2.8 856 100 PRT DCRC

HD GTPI -----

50K GTPI +2136G

PTPI

+1444

END-ROAD BEACON-ET USA 136800233 100%RHA-NA TV TL TY

PTPI GM 4/11 09/10/2005

+39F +33P 99%R 8/2016 PTA +1249M PTA +391NM -.03%F -.02%P 34%US

PTA +2.5PL 2.93SCS +1.2DPR 7.2%DCE PTA +1.01T +.40UDC +1.01FLC 99%R 8/2016

BLK-J-RIDGE MORTY 152

USA 63853137 100%RHA-NA 04/17/2007

+0P 62%R 8/2016

PTA +.08T# -.30UDC# -.14FLC# 37%R 8/2016

AGE X DAYS MILK DCRM % FAT % PRT DCRC

* 1-11 3 304 25630 96 4.3 1097 2.8 707 85 * 2-10 3 305 25100 97 4.5 1132 2.7 672 89

LIFE 1415 118310 4.0 4696 2.8 3327

PTPI

PTPI +1368

PTPI

CTPI

+1369

+1093

+1535

100% Registered Holstein Ancestry (RHA-NA) PTPI

1974 09/06/2014 FEMALE

BLK-J-RIDGE HB166 1974 840003126025718 100%RHA-NA +1367

BLACKJACK RIDGE DAIRY 7500 G LAWRENCE RD SANTA FE, TN 38482-3393 931/682-2221

PTA -178M# -11F# -8P# 19%R 8/2016 PTA -1.8PL# 3.10SCS# -1.2DPR#10.7%DCE# PTA -.07T# -.30UDC# -.07FLC# 10%R 8/2016

Fresh 8-15-16 6316 2.8 2.8

M.E 20,821

BLK-J-RIDGE AIRRAID NO 33 USA 140631436 100%RHA-NA 12/09/2008

+18F# -3P# 41%R 8/2016 PTA +5M# PTA -1.5PL# 2.99SCS# -1.3DPR#

PTA +.00T# +.12UDC# +.36FLC# 38%R 8/2016

LESPEREE MORTY MICKY CAN 101664308 100%RHA-NA 03/03/2003 6-07 90 EEVEE

PTA -33M# -15F# -12P# 33%R 8/2016 PTA -2.2PL# 3.12SCS# -.9DPR# 9.8%DCE# PTA -.15T# -.32UDC# -.01FLC# 33%R 8/2016

AGE X DAYS MILK DCRM % FAT % PRT DCRC CAN 1-11 2 305 22749 3.5 789 2.8 631 365 27288 3.5 956 2.8 765 3.3 575 2.7 465 CAN 4-03 2 207 17418

PTPI +1448

BLK-J-RIDGE NO33 HB166 USA 142278927 100%RHA-NA 10/15/2011

-8P# 19%R 8/2016 PTA -14M# +2F#

PTA -1.9PL# 3.06SCS# -1.1DPR#

PTA -.08T# -.10UDC# +.18FLC# 18%R 8/2016 +1292

BLK-J-RIDGE HB43 122 USA 63853107 100%RHA-NA 02/22/2007

PTA -341M -24F -8P PTA -245NM -.04%F +.01%P -8P 57%R 8/2016

PTA -1.7PL 3.14SCS -1.2DPR 11.3%DCE PTA -.05T# -.50UDC# -.32FLC# 23%R 8/2016

AGE X DAYS MILK DCRM % FAT % PRT DCRC

2-08 3 305 23690 97 3.9 934 2.9 684 90 3-11 3 305 29830 94 4.7 1408 3.0 887 87 PTA -378M -18F * 6-04 3 305 26140 91 3.4 882 2.9 763 84 PTA -144NM -.01%F +.02%P * 7-06 3 256 28930 3.1 908 2.8 803 PTA -.8PL 3.15SCS -1.2DPR 9.4%DCE * 7-06 3 256 28930 3.1 908 2.8 803 LIFE 1793 158790 3.8 5963 2.9 4629

PTA -888M -47F -26P 80%R 8/2016 PTA -471NM -.05%F +.00%P100%US PTA -2.6PL 3.18SCS -.4DPR

MS ERICA ASTRON EDDIE-ET

PTPI USA 136725448 100%RHA-NA

PTA +.05T# -.63UDC# +.01FLC# 38%R 8/2016

09/26/2004

BLK-J-RIDGE RUBENS-RC 665 USA 62046276 100%RHA-NA 12/18/2004 2-06 81 G+G++

-6P 60%R 8/2016

-.15T -.37UDC -.64FLC 53%R 8/2016 PTA

AGE X DAYS MILK DCRM % FAT % PRT DCRC * 2-02 3 293 22990 97 4.7 1086 3.0 698 90 * 3-01 3 305 22490 97 3.8 855 3.1 699 89 * 4-02 3 305 22520 96 4.4 994 3.2 711 86

CTPI +1448

50K GTPI

+2139G

PTPI

+1663

100% Registered Holstein Ancestry (RHA-NA)

P7 PTPI +1916

1975 09/07/2014 FEMALE

BLK-J-RIDGE GABOR 1975 840003126025719 100%RHA-NA

BLACKJACK RIDGE DAIRY 7500 G LAWRENCE RD SANTA FE, TN 38482-3393 931/682-2221

PTA +1290M# +15F# +23P# 37%R 8/2016 PTA +2.9PL# 2.86SCS# -.6DPR# 7.1%DCE# PTA +.76T# +.53UDC# -.11FLC# 36%R 8/2016

Fresh 9-21-16 6916 3.4 3.8

No ME

50K GTPT OPSAL FINLEY-ET +1530G USA 120780521 100%RHA-NA TV TL TY 11/03/1997 GM 1/08

+4P 99%R 8/2016 PTA +267M -18F PTA -125NM -.10%F -.02%P 43%US PTA -1.3PL 3.11SCS -.1DPR 10.1%DCE PTA +.67T +.29UDC -.82FLC 99%R 8/2016

JOHCAR CONVINCER GAMA-ET USA 50038790 100%RHA-NA TV 11/14/2000 4-02 88 EVVVV GMD

+0F +4P 84%R 8/2016 PTA +577M

PTA -165NM -.08%F -.05%P PTA -3.3PL 3.04SCS -3.3DPR 8.9%DCE PTA +.70T -.56UDC +.79FLC 83%R 8/2016

AGE X DAYS MILK DCRM % FAT % PRT DCRC *** 2-00 2 305 30580 100 3.7 1139 2.8 856 100 365 36370 100 3.7 1359 2.9 1039 100

HD GTPI -----+1982G

CTPI +1852

WILLOW-MARSH-CC GABOR-ET USA 60845420 100%RHA-NA TR TV TL TY TD

8-10 94 EEEE GM 8/13 12/08/2003

+25P 99%R 8/2016 PTA +1740M +4F PTA +266NM -.21%F -.10%P 60%US PTA +3.5PL 2.91SCS -.5DPR 6.3%DCE

PTA +1.41T +.94UDC +.38FLC 99%R 8/2016

BLK-J-RIDGE BRONX 1462

USA 72002713 100%RHA-NA 2-02 77 FVGFG 11/18/2012 +20P 50%R 8/2016

PTA +840M +25F +20P 50%R 8/ PTA +265NM -.02%F -.02%P PTA +2.3PL 2.80SCS -.6DPR 7.8%DCE PTA +.11T +.11UDC -.60FLC 44%R 8/2016

+865M +7F +27P 95%R 8/2016 PTA PTA +376NM -.09%F +.01%P100%US PTA +3.7PL 2.69SCS +1.5DPR 6.6%DCE PTA +1.58T +1.56UDC +.65FLC 93%R 8/2016

06/30/2010

BLK-J-RIDGE MARION 70 USA 63331933 100%RHA-NA 11/04/2006

BO-IRISH-RN SUPER BRONX-ET

USA 68711460 100%RHA-NA TR TV TL TD

AGE X DAYS MILK DCRM % FAT % PRT DCRC * 1-09 3 305 22870 90 3.7 849 2.9 657 84 PTA +899M

2.9 657 84 PTA +899M +30F +14P -----PTA +177NM -.01%F -.05%P PTA +1.7PL 2.78SCS -1.1DPR 9.5%DCE PTA -.87T#-1.00UDC# -.99FLC# 34%R 8/2016

> AGE X DAYS MILK DCRM % FAT % PRT DCRC * 2-04 3 274 23950 96 4.5 1086 3.0 711 85 * 3-03 3 305 28780 97 4.7 1358 2.9 825 89 LIFE 1198 108580 4.3 4715 3.0 3238

+14P 60%R 8/2016



PTPT +1255

50K GTPI +2074G

PTPT

+1608M

100% Registered Holstein Ancestry (RHA-NA)

PTPI +1728

1979 09/11/2014 FEMALE

BLK-J-RIDGE HB161 1979 840003126025723 100%RHA-NA

BLACKJACK RIDGE DAIRY 7500 G LAWRENCE RD SANTA FE, TN 38482-3393 931/682-2221

PTA -40M# +5F# -1P# 21%R 8/ PTA +2.2PL# 2.83SCS# +.3DPR# 7.8%DCE# -1P# 21%R 8/2016 PTA +.41T# -.03UDC# +.53FLC# 21%R 8/2016

Fresh 8-13-16 7816 3.0 2.9

m.E. 24,318

50K GTPI BRAEDALE GOLDWYN +1880G CAN 10705608 100%RHA-NA TV TL TY 01/03/2000 CAN 08Y GP 84 GM 12/11

+1P 99%R 8/2016 PTA -358M +13F PTA +124NM +.10%F +.05%P 9%US PTA -.2PL 2.74SCS -.7DPR 6.1%DCE PTA +1.79T +1.51UDC +1.49FLC 99%R 8/2016

VT-POND-VIEW STM SOLITAIRE USA 133667253 100%RHA-NA 5-02 90 EEVEV

08/02/2002

-14F# -22P# 41%R 8/2016 PTA -720M# PTA -.7PL# 2.90SCS# +.3DPR#12.2%DCE# PTA -1.14T -1.88UDC -.07FLC 66%R 8/2016

AGE X DAYS MILK DCRM % FAT % PRT DCRC *** 2-09 2 305 21350 99 3.7 788 3.1 665 99 365 24550 100 3.8 930 3.2 779 100 *** 4-06 2 305 25550 99 4.1 1053 3.0 765 99 330 26840 100 4.1 1105 3.0 811 100 +1559 -----

VT-POND-VIEW GOLDWYN 161-ET USA 142354067 100%RHA-NA 10/02/2011

PTA -539M# -1F# -11P# 35%R 8/2016 PTA -.5PL# 2.82SCS# -.2DPR#

PTA +.33T# -.19UDC# +.71FLC# 41%R 8/2016

BLK-J-RIDGE BUDDY 1409 USA 72002660 100%RHA-NA

09/21/2012 2-04 79 G+G+G

+11F +10P 50%R 8/2016 PTA +459M PTA +289NM -.02%F -.01%P PTA +4.9PL 2.84SCS +.8DPR 6.4%DCE

PTA +.49T +.14UDC +.34FLC 43%R 8/2016

AGE X DAYS MILK DCRM % FAT % PRT DCRC * 1-11 3 295 19860 91 3.9 767 3.0 596 84 PRT DCRC

* 2-10 3 168 16470 3.5 575 2.9 485

 PTA
 +753M
 +21F
 +26P
 94%R
 8/2016

 PTA
 +351NM
 -.03%F
 +.01%P100%US
 +.01%P1000%US
 +.01%P10000%US
 +.01%P10000%US
 +.01%P10000%US
 +.01%P10000 +26P 94%R 8/2016

07/10/2010

BLK-J-RIDGE COLEMAN 309 USA 64860210 100%RHA-NA

COMYN-PBCD DOMAIN BUDDY-ET

CTPI USA 69625437 100%RHA-NA

+1900

01/24/2008

PTA +437M +8F +2P -PTA +87NM -.03%F -.04%P +2P 58%R 8/2016

PTA +2.5PL 3.11SCS +.0DPR 7.4%DCE

MACE TYPE EVALUATION

PTA -.34T# -.50UDC# -.68FLC# 33%R 8/2016

* 2-00 3 305 23620 97 4.8 1141 2.9 685 90 * 6-10 3 305 34970 96 3.5 1212 2.7 931 89

LIFE 1915 174180 4.0 6929 2.8 4919



50K GTPI

+1757G

SOK GTPT

+1778G

CTPI

+1347

100% Registered Holstein Ancestry (RHA-NA)

PTPI

+1565

PTPI

1980 09/12/2014 FEMALE

BLK-J-RIDGE SHANE 1980 840003126025724 100%RHA-NA +1791 CHRIS W. BEARD 6233 BEARD RD

SANTA FE, TN 38482-3401

931/682-2220

PTA -23M# +10F# +4P# 34%R 8/2016 PTA +.7PL# 2.90SCS# -.4DPR# 7.5%DCE# PTA +.96T# +.68UDC#+1.07FLC# 32%R 8/2016

Fresh 8-31-16

m.E 24,681

LADYS-MANOR AUDEN-ET

USA 133272606 100%RHA-NA TM TV TL TY 03/28/2002

PTA +787M 455F +39P 98%R 8/2016

PTA +787M +55F +39P 98%R 8/
PTA +158NM +.09%F +.06%P100%US
PTA -3.0PL 3.03SCS -5.9DPR 7.8%DCE

PTA +.12T +.05UDC +.64FLC 96%R 8/2016

50K GTPI LADYS-MANOR RUBY D SHAWN-ET +1920G

USA 62360741 100%RHA-NA TY

5-04 90 EEVVE GMD DOM 10/14/2005

PTA -278M +26F -6P 95%R 8/2016 PTA +205NM +.14%F +.01%P PTA +2.3PL 2.78SCS -1.0DPR 6.4%DCE

PTA +1.74T +1.77UDC +1.46FLC 95%R 8/2016

AGE X DAYS MILK DCRM % FAT % PRT DCRC *** 1-10 2 305 25140 100 4.5 1123 3.3 833 95

365 29690 100 4.5 1324 3.3 986 95 50K GTPI *** 4-04 2 305 33440 100 4.7 1561 3.1 1033 95

+2009G 365 37920 100 4.8 1808 3.2 1208 95

LADYS-MANOR SHANE-ET USA 139681138 100%RHA-NA TV TL TY TD 12/26/2008

+25P 95%R 8/2016 PTA +640M +40F

PTA +259NM +.06%F +.02%P100%US PTA +.4PL 2.86SCS -2.0DPR 6.6%DCE

PTA +1.49T +1.02UDC +1.51FLC 93%R 8/2016

BLK-J-RIDGE ARMSTEAD 663

USA 68578258 100%RHA-NA

10/01/2009

-21F# -18P# 40%R 8/2016 PTA -685M#

PTA +1.0PL# 2.94SCS# +1.3DPR# 8.4%DCE#

* 4-11 3 242 21100 4.0 849 2.9 618 * 5-10 3 232 20570 4.1 843 3.0 619 PTA -1486M -

LIFE 1419 122870 4.2 5115 3.0 3724

BLK-J-RIDGE DURHAM 742 PTA +.42T# +.34UDC# +.63FLC# 36%R 8/2016

USA 62046353 100%RHA-NA 09/04/2005

DIAMOND-OAK ARMSTEAD-ET USA 132967734 100%RHA-NA TR TV TL TY

04/19/2002

PTA -1486M -54F -30P 62%R 8/2016

PTA +116M +12F -6P 99%R 8/2016 PTA +114NM +.03%F -.04%P 34%US PTA +1.2PL 2.91SCS +1.5DPR 8.2%DCE

PTA +.43T +.28UDC +.88FLC 99%R 8/2016

PTA -230NM +.01%F +.06%P -PTA +.7PL 2.96SCS +1.0DPR 8.6%DCE ---PTA PTA +.40T +.40UDC +.37FLC 46%R 8/2016

> AGE X DAYS MILK DCRM % FAT % * 1-11 3 305 18280 97 4.6 849 3.3 603 90

* 3-00 3 232 13440 3.8 515 3.2 435 * 4-00 3 305 17750 97 4.0 715 3.3 584 90

PTPI +1478

+1501

100% Registered Holstein Ancestry (RHA-NA)

PTPT

+1811

50K GTPI +2120G

> PTPT +1500

1981 09/12/2014 FEMALE

BLK-J-RIDGE O-STYLE 1981 840003126025725 100%RHA-NA

BLACKJACK RIDGE DAIRY 7500 G LAWRENCE RD SANTA FE, TN 38482-3393 931/682-2221

+8F# +14P# 31%R 8/2016 PTA +768M# PTA +1.8PL# 2.97SCS# +.9DPR# 7.4%DCE# PTA +.17T# -.01UDC# +.72FLC# 34%R 8/2016

Fresh 8-30-16 88 16 2.9 2.8

m.E 26,677

HD GTPI +1961G O-BEE MANFRED JUSTICE-ET USA 122358313 100%RHA-NA TR TV TL TD 7-07 94 EEEE GM 12/11 03/08/1998

+28P 99%R 8/2016 +40F PTA +248M PTA +371NM +.12%F +.08%P 60%US PTA +2.8PL 2.85SCS +2.7DPR 6.6%DCE PTA -1.13T -1.30UDC +.17FLC 99%R 8/2016 50K GTPI

+2069G KINGS-RANSOM TM DEVA CRI-ET USA 61089361 100%RHA-NA TY 10/23/2003 4-00 88 EE+VV GMD DOM

+33P 93%R 8/2016 PTA +1385M ~3F PTA +384NM -.19%F -.03%P PTA +5.5PL 2.92SCS +2.4DPR 6.2%DCE PTA +.46T +.92UDC -.60FLC 89%R 8/2016

AGE X DAYS MILK DCRM % FAT % PRT DCRC * 2-00 3 305 30220 102 2.7 817 3.0 892 92 * 3-02 3 305 36930 101 3.5 1281 2.9 1057 90 * 4-10 3 305 37230 100 2.8 1058 2.7 1019 97 365 43120 100 2.8 1206 2.8 1188 97 LIFE 1418 147750 3.0 4475 3.0 4362

CO-OP O-STYLE OMAN JUST-ET USA 137611441 100%RHA-NA TR TV TL TY 01/28/2006 GM 8/14

PTA +1483M +18F +34P 99%R PTA +406NM -.13%F -.04%P 98%US +34P 99%R 8/2016

PTA +4.2PL 2.92SCS +2.1DPR 6.4%DCE PTA +.48T +.20UDC +1.28FLC 99%R 8/2016

BLK-J-RIDGE BELLE TOY 8 758 USA 68578353 100%RHA-NA 2-08 79 +GG+G 01/06/2010

PTA +53M# -2F# -6P# 23%R 8/2016 PTA -.7PL# 3.01SCS# -.4DPR# 8.4%DCE# PTA -.15T -.22UDC +.16FLC 37%R 8/2016

AGE X DAYS MILK DCRM % FAT % PRT DCRC

-3F# -11P# 33%R 8/2016 PTA -188M# PTA -.8PL# 3.07SCS# +.2DPR# PTA -.11T# -.23UDC# +.08FLC# 32%R 8/2016

BLK-J-RIDGE TOYSTORY 209 USA 64860110 100%RHA-NA 09/13/2007

BLK-J-RIDGE TOYSTORY 8-ET

USA 139891423 100%RHA-NA

* 3-06 3 305 31670 91 3.3 1057 2.7 851 84 PTA +293M +0F -1P 60%R 8/ * 4-08 3 305 32330 91 3.5 1116 2.7 869 84 PTA -32NM -.04%F -.04%P LIFE 1182 107240 3.4 3681 2.8 2960 PTA -.6PL 2.95SCS -1.0DPR 8.0%DCE -1P 60%R 8/2016 -----PTA -.34T# -.41UDC# -.18FLC# 29%R 8/2016

09/11/2007

AGE X DAYS MILK DCRM % FAT % PRT DCRC * 2-03 3 298 25660 97 4.5 1150 2.6 676 90 3-02 3 279 29030 96 4.3 1250 2.9 841 89 5-03 3 305 31610 88 3.2 998 2.6 836 78 LIFE 1295 128960 3.9 5002 2.7 3523



PTPI

1983 09/13/2014 FEMALE

BLK-J-RIDGE HB161 1983 840003126025727 100%RHA-NA +1429

JACOB BEARD 7500 GORDON LAWRENCE RD SANTA FE, TN 38482-3393

931/682-2200

-12F# -16P# 22%R 8/2016 PTA -305M# PTA -1.9PL# 2.92SCS# -1.6DPR# 8.9%DCE# PTA +.93T# +.18UDC# +.74FLC# 20%R 8/2016

BRAEDALE GOLDWYN

50K GTPI +1880G

77 16 26 26

Fresh 9-16-16

CAN 10705608 100%RHA-NA TV TL TY CAN 08Y GP 84 GM 12/11

01/03/2000

no m.E

+1P 99%R 8/2016 +13F PTA -358M

PTA +124NM +.10%F +.05%P 9%US PTA -.2PL 2.74SCS -.7DPR 6.1%DCE

PTA +1.79T +1.51UDC +1.49FLC 99%R 8/2016

VT-POND-VIEW STM SOLITAIRE

PTPI +1255

USA 133667253 100%RHA-NA 5-02 90 EEVEV

08/02/2002

-14F# -22P# 41%R 8/2016 PTA -720M# PTA -.7PL# 2.90SCS# +.3DPR#12.2%DCE# PTA -1.14T -1.88UDC -.07FLC 66%R 8/2016

*** 2-09 2 305 21350 99 3.7 788 3.1 665 99 365 24550 100 3.8 930 3.2 779 100 PRT DCRC *** 4-06 2 305 25550 99 4.1 1053 3.0 765 99 330 26840 100 4.1 1105 3.0 811 100

+1559 -----

VT-POND-VIEW GOLDWYN 161-ET USA 142354067 100%RHA-NA 10/02/2011

-11P# 35%R 8/2016 PTA -539M# -1F#

PTA -.5PL# 2.82SCS# -.2DPR#

PTA +.33T# -.19UDC# +.71FLC# 41%R 8/2016

REGANCREST S BRAXTON-ET

77K GTPI +1451G

FUTURE-VISIONS BRAXTON 1403 USA 72002654 100%RHA-NA

PTA

09/18/2012

-20P 52%R 8/2016

-70M -22F PTA -315NM -.07%F -.07%P PTA -3.3PL 3.02SCS -3.0DPR 8.6%DCE

PTA +1.53T# +.55UDC# +.77FLC# 40%R 8/2016

PTPI USA 61898423 100%RHA-NA TR TV TL TY TD 11/12/2005 +1304 5-09 95 EEEV

> +2P 99%R 8/2016 PTA +1012M -12F

PTA -232NM -.18%F -.10%P 51%US PTA -3.2PL 3.06SCS -5.3DPR 6.8%DCE

PTA +2.59T +1.10UDC +1.47FLC 99%R 8/2016

FUTURE-VISIONS COUST PETEY USA 135809480 100%RHA-NA

CTPI +1227

AGE X DAYS MILK DCRM % FAT % PRT DCRC 6-02 93 EEEEE 2E

* 1-11 3 293 23200 91 3.3 756 2.6 610 84 * 2-10 3 279 18600 97 3.5 655 3.1 571 86 PTA -1010M

10/12/2004

-18F -35P 57%R 8/2016 -PTA -328NM +.08%F -.02%P

PTA -2.6PL 2.98SCS -1.4DPR 10.8%DCE PTA +.46T -.01UDC +.06FLC 60%R 8/2016

AGE X DAYS MILK DCRM % FAT %

1-11 2 305 16940 100 3.9 654 3.1 517 100 365 19990 100 3.9 785 3.1 618 100 3-01 2 305 22890 99 3.7 838 2.9

23270 99 3.7 857 2.9 676 99 316 4-02 2 305 21250 99 4.0 854 3.2 673 99 365

23420 99 4.1 963 3.2 757 99 24830 98 4.0 1001 3.0 735 98 5-04 2 305 365 28640 98 4.1 1178 3.0 873 98 * 6-10 3 305 22570 98 4.1 921 3.3 750 97 LIFE 1877 125660 4.0 5066 3.2 3960

005030468



PTPI

1985 09/14/2014 FEMALE

BLK-J-RIDGE HB161 1985 840003126025729 100%RHA-NA +1417

BLACKJACK RIDGE DAIRY 7500 G LAWRENCE RD SANTA FE, TN 38482-3393 931/682-2221

PTA -703M# -13F# -18P# 20%R 8/2016 PTA -1.5PL# 2.98SCS# -.6DPR# 9.4%DCE# PTA +.36T# -.01UDC# +.33FLC# 15%R 8/2016

Fresh 9-1-16 86 16 2.8 2.6

m.E. 27,050

50K GTPI BRAEDALE GOLDWYN +1880G

CAN 10705608 100%RHA-NA TV TL TY CAN 08Y GP 84 GM 12/11

01/03/2000

PTA -358M +13F +1P 99%R 8/2016 PTA +124NM +.10%F +.05%P 9%US PTA -.2PL 2.74SCS -.7DPR 6.1%DCE PTA +1.79T +1.51UDC +1.49FLC 99%R 8/2016

VT-POND-VIEW STM SOLITAIRE USA 133667253 100%RHA-NA 5-02 90 EEVEV

PTPI +1255

РТРТ

+1362

08/02/2002

PTA -720M# -14F# -22P# 41%R 8/2016 PTA -.7PL# 2.90SCS# +.3DPR#12.2%DCE# PTA -1.14T -1.88UDC -.07FLC 66%R 8/2016

+1559 -----

*** 2-09 2 305 21350 99 3.7 788 3.1 665 99 365 24550 100 3.8 930 3.2 779 100 *** 4-06 2 305 25550 99 4.1 1053 3.0 765 99 330 26840 100 4.1 1105 3.0 811 100 PTPT

VT-POND-VIEW GOLDWYN 161-ET USA 142354067 100%RHA-NA 10/02/2011

-11P# 35%R 8/2016 PTA -539M# -1F# PTA -.5PL# 2.82SCS# -.2DPR#

PTA +.33T# -.19UDC# +.71FLC# 41%R 8/2016

BLK-J-RIDGE JASPER 56-ET PTPI USA 141005894 100%RHA-NA +1281 03/03/2009

BLK-J-RIDGE HB56 1404 USA 72002655 100%RHA-NA 09/19/2012

PTA -866M -24F -25P 44%R 8/2016

PTA -269NM +.03%F +.01%P PTA -2.4PL 3.14SCS -1.0DPR 9.5%DCE

PTA +.39T# +.17UDC# -.05FLC# 17%R 8/2016

PTA -430M# -3F# -20P# 33%R 8/2016 PTA -2.3PL# 3.14SCS# -2.1DPR#

PTA +.86T# +.39UDC# -.02FLC# 33%R 8/2016

PTPI BLK-J-RIDGE BOOKMAN 570 +1358C USA 65984713 100%RHA-NA

03/31/2009 CONVERTED YIELD EVALUATION

PTA -824M# -26F# -13P# 39%R 8/2016 PTA -1.5PL# 3.17SCS# -.1DPR# 9.2%DCE# PTA -.08T# -.05UDC# -.07FLC# 33%R 8/2016

PR PTPI

+2053

1987 09/16/2014 FEMALE

BLK-J-RIDGE JUGGERNAU 1987 840003126025731 100%RHA-NA

BLACKJACK RIDGE DAIRY 7500 G LAWRENCE RD SANTA FE, TN 38482-3393 931/682-2221

+29P# 30%R 8/2016 PTA +606M# +32F# PTA +3.4PL# 3.02SCS# +.1DPR# 7.1%DCE# PTA +1.04T# +.85UDC# +.09FLC# 31%R 8/2016

Fresh 8-23-16 9116 2.9 30

M.E. 27,278

77K GTPI +2284G GENERVATIONS EPIC-ET

CAN 11104016 100%RHA-NA TV TL TY TD 05/26/2010 GM 12/14

+29P 99%R 8/2016 +24F PTA +908M PTA +468NM -.03%F +.01%P 33%US PTA +6.0PL 2.81SCS +1.6DPR 6.7%DCE PTA +1.96T +1.64UDC +2.06FLC 99%R 8/2016

BENNER PLANET JAKOVA-ET CAN 9989189 100%RHA-NA CAN 02Y GP 83

07/31/2009

+2148G

PTPI

+1489

PTA +519M +65F +41P 87%R 8/2016 PTA +445NM +.17%F +.09%P PTA +2.5PL 3.00SCS -.7DPR 7.9%DCE PTA +1.14T +.17UDC +.29FLC 81%R 8/2016

AGE X DAYS MILK DCRM % FAT % PRT DCRC CAN 2-00 2 305 28157 5.3 1505 3.5 998 5.5 1840 3.5 1183 365 33468

P9 50K GTPI -----+2302G

+1801

DONNANDALE JUGGERNAUT-ET CAN 11458020 100%RHA-NA TV TL TY TD 07/08/2012

+32P 79%R 8/2016 +41F PTA +465M

PTA +490NM +.09%F +.06%P100%US PTA +5.2PL 2.87SCS +1.5DPR 6.9%DCE PTA +2.01T +1.42UDC +1.23FLC 78%R 8/2016

BLK-J-RIDGE PLANET 786 USA 68578381 100%RHA-NA

02/15/2010 2-07 81 +++G+

PTA +747M# +22F# +26P# 39%R 8/2016 PTA +1.6PL# 3.17SCS# -1.3DPR# 7.2%DCE#

PTA +.07T +.28UDC -1.05FLC 45%R 8/2016

AGE X DAYS MILK DCRM % FAT % PRT DCRC * 3-01 3 305 28160 94 4.3 1214 3.2 889 87 * 4-07 3 305 31630 91 4.0 1258 3.1 977 84 PTA

HD GTPI ENSENADA TABOO PLANET-ET +2081G USA 60597003 100%RHA-NA TR TV TL TY TD PTPI 4-11 90 EEVV GM 12/13 03/03/2003

+46P 99%R 8/2016 +40F PTA +1622M PTA +471NM -.07%F -.01%P 62%US
PTA +5.1PL 3.04SCS -1.2DPR 6.8%DCE
PTA +.58T +.34UDC -1.34FLC 99%R 8/2016

BLK-J-RIDGE JAMESON 327 USA 64860228 100%RHA-NA 02/14/2008

+6P 57%R 8/2016 +4F -129M

-PTA -44NM +.03%F +.04%P PTA -2.0PL 3.30SCS -1.4DPR 7.6%DCE PTA -.62T# -.72UDC# +.18FLC# 31%R 8/2016

AGE X DAYS MILK DCRM % FAT % PRT DCRC * 2-00 3 305 24020 98 4.8 1156 3.1 755 90

50K GTPI

+2071G

+1339M

98% Registered Holstein Ancestry (RHA-I)

PTPI +1634M

1988 09/16/2014 FEMALE

BLK-J-RIDGE HB161 1988 840003126025732 98%RHA-I

BLACKJACK RIDGE DAIRY 7500 G LAWRENCE RD SANTA FE, TN 38482-3393

931/682-2221

+1559 -----

PTA -343M# +10F# -4P# 17%R 8/2016 PTA +.8PL# 2.92SCS# -.2DPR# 8.7%DCE#

MACE TYPE EVALUATION

PTA +.08T# -.15UDC# +.29FLC# 17%R 8/2016

Fresh 6-27-16 81 16 3.2 3.1

M.E 25,314

Bred 9-14-16 200+010457 USA 133667253 1008RHA-NA

50K GTPI BRAEDALE GOLDWYN +1880G CAN 10705608 100%RHA-NA TV TL TY 01/03/2000 CAN 08Y GP 84 GM 12/11

+1P 99%R 8/2016 PTA -358M +13F PTA +124NM +.10%F +.05%P 9%US PTA -.2PL 2.74SCS -.7DPR 6.1%DCE PTA +1.79T +1.51UDC +1.49FLC 99%R 8/2016

PTPI VT-POND-VIEW STM SOLITAIRE +1255

5-02 90 EEVEV 08/02/2002

PTA -720M# -14F# -22P# 41%R 8/2016 PTA -.7PL# 2.90SCS# +.3DPR#12.2%DCE# PTA -1.14T -1.88UDC -.07FLC 66%R 8/2016

AGE X DAYS MILK DCRM % FAT % PRT DCRC *** 2-09 2 305 21350 99 3.7 788 3.1 665 99 365 24550 100 3.8 930 3.2 779 100 *** 4-06 2 305 25550 99 4.1 1053 3.0 765 99 PTPI 330 26840 100 4.1 1105 3.0 811 100

VT-POND-VIEW GOLDWYN 161-ET USA 142354067 100%RHA-NA 10/02/2011

-1F# -11P# 35%R 8/2016 PTA -539M# PTA -.5PL# 2.82SCS# -.2DPR#

PTA +.33T# -.19UDC# +.71FLC# 41%R 8/2016

WILMERS ALTABERLAGE PTPI NLD 443047659 97%RHA-I TV TL TY TD +1705M 03/06/2006

BLK-J-RIDGE BERLAGE 1433 USA 72002684 97%RHA-I 10/24/2012

+20F# +4P# 33%R 8/2016 PTA +2.0PL# 3.02SCS# -.1DPR# 8.2%DCE# MACE TYPE EVALUATION

PTA -.18T# -.11UDC# -.14FLC# 27%R 8/2016

AGE X DAYS MILK DCRM % FAT % PRT DCRC

* 1-10 3 283 20990 91 4.3 910 3.2 672 84

* 2-09 3 278 19960 97 4.6 912 3.5 692 85 PTA -1039M# ______

07/20/2009

PTA -.24T -.02UDC +.24FLC 92%R 8/2016

-26P# 34%R 8/2016 -21F# -PTA -.9PL# 2.97SCS# +.1DPR# 9.6%DCE#

 PTA
 +746M
 +60F
 +34P
 99%R
 8/PTA

 PTA
 +521NM
 +.12%F
 +.04%P
 54%US

 PTA
 +4.8PL
 3.07SCS
 -.3DPR
 6.7%DCE

BLK-J-RIDGE HB1 RUBENS 609

USA 68578204 96%RHA-NA

MACE TYPE EVALUATION PTA -.12T# -.20UDC# -.51FLC# 15%R 8/2016

+34P 99%R 8/2016



HD GTPI

+2110G

100% Registered Holstein Ancestry (RHA-NA)

931/682-2221

P6 PTPI

1989 09/17/2014 FEMALE

BLK-J-RIDGE DAY 1989 840003126025733 100%RHA-NA +1869M

BLACKJACK RIDGE DAIRY 7500 G LAWRENCE RD SANTA FE, TN 38482-3393

MACE YIELD EVALUATION

PTA +602M# +7F# +14P# 30%R 8/2016 PTA +1.3PL# 2.87SCS# -.1DPR# 7.9%DCE# PTA +1.13T#+1.00UDC# +.54FLC# 29%R 8/2016

Fresh 8-29-16

9716 3.7 3.2

M.E. 28,531

CHARLESDALE SUPERSTITION-ET

USA 62065919 100%RHA-NA TR TV TL TY TD GM 8/14 12/29/2004

PTA +1121M -10F +29P 99%R 8/2016 PTA +365NM -.18%F -.02%P 42%US PTA +5.7PL 2.72SCS +3.5DPR 7.1%DCE

PTA +.87T +1.06UDC +.23FLC 99%R 8/2016

50K GTPI +1970G HENDEL BOLTON FLORIDA-ET

05/03/2008

FAT % PRT DCRC

PTPI

PTPI

+1451M

+1218

USA 64855726 100%RHA-NA TY 6-02 90 EEVVE 2E

+30F +30P 87%R 8/2016 PTA +1287M

PTA +249NM -.06%F -.03%P PTA +.5PL 2.95SCS -1.9DPR 8.3%DCE PTA +1.19T +1.22UDC +1.12FLC 87%R 8/2016

*** 2-04 2 365 34140 94 3.2 1079 2.9 1007 94 *** 4-01 2 365 42760 94 3.0 1277 2.8 1218 94

50K GTPI *** 5-06 2 305 41200 94 2.9 1212 2.9 1197 94 +2408G 365 46590 94 3.0 1398 2.9 1369 94 LIFE 1407 141100 3.1 4377 2.9 4148 LIFE 1407 141100 3.1 4377 2.9 4148

AGE X DAYS MILK DCRM %

MINNIGAN-HILLS DAY-ET USA 69774730 100%RHA-NA TV TL TY TD

GM 8/15 08/06/2010

+41P 99%R 8/2016 PTA +1439M +37F PTA +566NM -.06%F -.01%P 81%US

PTA +5.0PL 2.66SCS +1.9DPR 6.7%DCE PTA +1.79T +1.91UDC +.76FLC 99%R 8/2016

PTPI +1327M BLK-J-RIDGE HB 12 1026 USA 70228879 100%RHA-NA

03/25/2011 MACE YIELD EVALUATION

PTA -236M# -23F# -13P# 20%R 8/2016 PTA -2.5PL# 3.08SCS# -2.0DPR# 9.1%DCE#

PTA +.47T# +.08UDC# +.32FLC# 17%R 8/2016

AGE X DAYS MILK DCRM % FAT % PRT DCRC MACE YIELD EVALUATION * 1-11 3 305 22390 94 3.5 773 2.8 617 87 PTA -18M# -13F#

09/25/2007 PTA -454M# -32F# -19P# 40%R 8/2016 PTA -2.3PL# 3.02SCS# -1.6DPR#

PTA -.06T# -.41UDC# -.08FLC# 34%R 8/2016

BLK-J-RIDGE JAYZ 538 USA 65984681 100%RHA-NA 02/18/2009

BLK-J-RIDGE AFFIRMED NO12 USA 139944680 100%RHA-NA

-6P# 40%R 8/2016 * 3-05 3 305 30450 91 4.0 1204 2.8 865 84 PTA -2.7PL# 3.13SCS# -2.3DPR# 9.1%DCE# _____PTA +.99T# +.57UDC# +.71FLC# 33%R 8/2016

> AGE X DAYS MILK DCRM % FAT % PRT DCRC * 2-01 3 305 24610 90 3.8 931 3.0 744 83

+1255

50K GTPI

PTPI

+1421

+2021G

100% Registered Holstein Ancestry (RHA-NA)

+1559 -----

PTPI +1670

1992 09/19/2014 FEMALE

BLK-J-RIDGE HB161 1992 840003126025736 100%RHA-NA

BLACKJACK RIDGE DAIRY 7500 G LAWRENCE RD SANTA FE, TN 38482-3393 931/682-2221

PTA -194M# +16F# -1P# 22%R 8/2016 PTA +.2PL# 2.87SCS# -.6DPR# 9.0%DCE# PTA +.39T# -.10UDC# +.68FLC# 18%R 8/2016

Fresh 8-2-16 63 16 3.3 3.1

m.E. 22,222 Bred 9-29-16 200402770

50K GTPI +1880G BRAEDALE GOLDWYN CAN 10705608 100%RHA-NA TV TL TY CAN 08Y GP 84 GM 12/11

+1P 99%R 8/2016 PTA -358M +13F PTA +124NM +.10%F +.05%P 9%US PTA -.2PL 2.74SCS -.7DPR 6.1%DCE PTA +1.79T +1.51UDC +1.49FLC 99%R 8/2016 PTPI

VT-POND-VIEW STM SOLITAIRE USA 133667253 100%RHA-NA 08/02/2002 5-02 90 EEVEV

-14F# -22P# 41%R 8/2016 PTA -720M# PTA -.7PL# 2.90SCS# +.3DPR#12.2%DCE# PTA -1.14T -1.88UDC -.07FLC 66%R 8/2016

AGE X DAYS MILK DCRM % FAT % PRT DCRC *** 2-09 2 305 21350 99 3.7 788 3.1 665 99 365 24550 100 3.8 930 3.2 779 100 *** 4-06 2 305 25550 99 4.1 1053 3.0 765 99 PTPI 330 26840 100 4.1 1105 3.0 811 100

VT-POND-VIEW GOLDWYN 161-ET USA 142354067 100%RHA-NA 10/02/2011

PTA -539M# -1F# -11P# 35%R 8/2016 PTA -.5PL# 2.82SCS# -.2DPR#

PTA +.33T# -.19UDC# +.71FLC# 41%R 8/2016

PINE-SHELTER CESAR SAN-ET PTPI USA 68641069 100%RHA-NA TR TV TL TY TD 09/14/2009 +1786 4-10 91 EEEE

BLK-J-RIDGE SAN 1392 USA 71503124 100%RHA-NA 09/06/2012

+32F +10P 51%R 8/2016 PTA +183NM +.10%F +.02%P PTA +.9PL 2.91SCS -1.0DPR 8.7%DCE PTA +.44T# +.00UDC# +.64FLC# 32%R 8/2016

AGE X DAYS MILK DCRM % FAT % PRT DCRC

+23P 98%R 8/2016 +18F PTA +512M PTA +304NM +.00%F +.03%P100%US
PTA +3.3PL 2.94SCS +1.0DPR 6.3%DCE
PTA +.87T +.20UDC +1.63FLC 95%R 8/2016

BLK-J-RIDGE FREELANCE 519 USA 65984662 100%RHA-NA 01/14/2009

* 2-00 3 301 24230 91 4.3 1054 3.0 731 84 -4P 56%R 8/2016 -PTA -154M +19F PTA -61NM +.09%F +.00%P PTA -1.5PL 2.98SCS -3.6DPR 11.4%DCE PTA +.01T# -.20UDC# -.35FLC# 34%R 8/2016

> AGE X DAYS MILK DCRM % FAT % PRT DCRC * 1-11 3 305 23230 95 4.5 1036 3.0 705 88

PTPT +1805

+1595

1993 09/20/2014 FEMALE

HD GTPI

+1925G

+1385G

50K GTPI +1722G

PTPI

+1465

BLK-J-RIDGE TRUMP 1993 840003126025737 99%RHA-I

CHRIS W. BEARD 6233 BEARD RD

SANTA FE, TN 38482-3401

931/682-2220

PTA +699M# +24F# +14P# 34%R 8/2016 PTA +.4PL# 2.91SCS# -1.1DPR# 9.2%DCE# PTA +.84T# +.49UDC# +.68FLC# 33%R 8/2016

Fresh 7-27-16

9416 2.6 2.8

m.E. 28,272

PICSTON SHOTTLE-ET GBR 598172 100%RHA-NA TV TL TY

GM 12/11 07/23/1999

 PTA
 +478M
 +26F
 +10P
 99%R
 8,

 PTA
 +209NM
 +.03%F
 -.02%P
 12%US

 PTA
 +1.7PL
 2.77SCS
 -.2DPR
 8.1%DCE
 +10P 99%R 8/2016

PTA +1.24T +.91UDC +.76FLC 99%R 8/2016

IMP GTPI

JENNY-LOU MARSHALL 0618-ET USA 60435703 100%RHA-NA TR TV TL TD 8-09 88 EE+VV GMD 05/10/2001

 PTA
 +253M
 +7F
 -2P
 90%R
 8/P

 PTA
 -233NM
 -.01%F
 -.04%P

 PTA
 -4.9PL
 2.91SCS
 -3.7DPR
 9.3%DCE
 -2P 90%R 8/2016

PTA +.54T -.19UDC +.75FLC 89%R 8/2016

AGE X DAYS MILK DCRM % FAT % PRT DCRC *** 2-01 4 289 24700 102 3.9 962 2.9 718 88 *** 3-01 3 305 34500 102 3.8 1302 2.8 968 90 50K GTPI 365 36910 102 3.7 1369 2.8 1040 90

+2013G *** 8-07 3 107 11600 4.3 504 2.6 296

JENNY-LOU SHOTTLE TRUMP-ET USA 61886730 100%RHA-NA TV TL TY TD 6-07 95 EEEE GM 8/11 02/13/2006

PTA +1144M +31F +18P 99%R 8/2016 PTA +253NM -.04%F -.06%P 59%US PTA +2.0PL 2.84SCS +.4DPR 9.2%DCE

PTA +1.37T +1.22UDC +1.02FLC 98%R 8/2016

BLK-J-RIDGE DENETHOR 1125 USA 70759373 99%RHA-I 09/06/2011

+16F# +10P# 35%R 8/2016 PTA -1.2PL# 2.98SCS# -2.5DPR# 9.1%DCE#

PTA +.30T# -.24UDC# +.34FLC# 33%R 8/2016

AGE X DAYS MILK DCRM % FAT % PRT DCRC * 3-00 3 305 36380 91 3.1 1138 2.7 965 85

SANDY-VALLEY DENETHOR-ET USA 62188532 99%RHA-I TV TL TY

PTPI 7-04 94 EEEE 02/13/2005

PTA +174M +14F +16P 99%R 8/2016 PTA +56NM +.03%F +.04%P 32%US PTA -.5PL 2.89SCS -3.1DPR 8.7%DCE

PTA +1.22T +.31UDC +1.32FLC 97%R 8/2016

BLK-J-RIDGE ONWARD 734 USA 68578329 100%RHA-NA 12/02/2009

-PTA +332M# +17F# +3P# 41%R 8/2016 PTA -1.9PL# 3.06SCS# -1.9DPR# 9.5%DCE# PTA -.62T# -.79UDC# -.64FLC# 36%R 8/2016

AGE X DAYS MILK DCRM % FAT % PRT DCRC * 3-09 3 119 12360 2.9 362 2.5 314 _____

PTPI

PTPT

+1496

+1362

96% Registered Holstein Ancestry (RHA-NA)

PTPI +1761

+1982G

09/20/2014 FEMALE

BLK-J-RIDGE GABOR 1994 840003126025738 96%RHA-NA

BLACKJACK RIDGE DAIRY 7500 G LAWRENCE RD

SANTA FE, TN 38482-3393 931/682-2221

PTA +949M# -1F# +11P# 36%R 8/2016 PTA +2.2PL# 3.01SCS# -.9DPR# 8.1%DCE# PTA +.95T# +.58UDC# +.19FLC# 28%R 8/2016

Fresh 6-29-16

92 16. 3.5 3.0

m.E. 29,163

Bred 9-14-16 200405592 JOHCAR CONVINCER GAMA-ET USA 50038790 1008RHA-NA TV

50K GTPI OPSAL FINLEY-ET +1530G

USA 120780521 100%RHA-NA TV TL TY GM 1/08 11/03/1997

 PTA
 +267M
 -18F
 +4P
 99%R
 8/2016

 PTA
 -125NM
 -.10%F
 -.02%P
 43%US

 PTA
 -1.3PL
 3.11SCS
 -.1DPR
 10.1%DCE

 PTA
 +.67T
 +.29UDC
 -.82FLC
 99%R
 8/2016
 +4P 99%R 8/2016

CTPI

+1448

11/14/2000 4-02 88 EVVVV GMD

PTA +577M +0F +4P PTA -165NM -.08%F -.05%P +0F +4P 84%R 8/2016

PTA -3.3PL 3.04SCS -3.3DPR 8.9%DCE PTA +.70T -.56UDC +.79FLC 83%R 8/2016

AGE X DAYS MILK DCRM % FAT % PRT DCRC *** 2-00 2 305 30580 100 3.7 1139 2.8 856 100 365 36370 100 3.7 1359 2.9 1039 100

HD GTPI -----

WILLOW-MARSH-CC GABOR-ET

USA 60845420 100%RHA-NA TR TV TL TY TD

8-10 94 EEEE GM 8/13 12/08/2003

+25P 99%R 8/2016 PTA +1740M +4F PTA +266NM -.21%F -.10%P 60%US

PTA +3.5PL 2.91SCS -.5DPR 6.3%DCE

PTA +1.41T +.94UDC +.38FLC 99%R 8/2016

PTPI BLK-J-RIDGE HB56 1489 +1542 USA 72002740 93%RHA-NA 12/17/2012

PTA +158M -5F -4P 43%R 8/2016 PTA

-32NM -.04%F -.03%P +.8PL 3.10SCS -1.2DPR 9.8%DCE PTA PTA +.49T# +.22UDC# +.00FLC# 13%R 8/2016

BLK-J-RIDGE JASPER 56-ET USA 141005894 100%RHA-NA 03/03/2009

-3F# -20P# 33%R 8/2016 PTA -430M# PTA -2.3PL# 3.14SCS# -2.1DPR#

PTA +.86T# +.39UDC# -.02FLC# 33%R 8/2016

BLK-J-RIDGE LOCKET 883 USA 69404715 87%RHA-NA 10/01/2010

-17F# -1P# 32%R 8/2016 PTA +301M# PTA +.6PL# 3.14SCS# -1.3DPR# 8.5%DCE# PTA +.12T# +.04UDC# +.02FLC# 19%R 8/2016

CTPT +1448

50K GTPI +1610G

PTPI

+1488

99% Registered Holstein Ancestry (RHA-NA)

PTPT

1997 09/23/2014 FEMALE

BLK-J-RIDGE GABOR 1997 840003126025741 99%RHA-NA +1756 BLACKJACK RIDGE DAIRY 7500 G LAWRENCE RD

SANTA FE, TN 38482-3393 931/682-2221

PTA +859M# -3F# +7P# 37%R 8/2016 PTA +.6PL# 2.95SCS# -.5DPR# 6.9%DCE# PTA +1.00T# +.89UDC# +.41FLC# 34%R 8/2016

Fresh 8-1-16 85 lb 3.3 2.9

m.E. 26,181

Bred 9-29-16 74011419

50K GTPI OPSAL FINLEY-ET +1530G USA 120780521 100%RHA-NA TV TL TY

+4P 99%R 8/2016 PTA +267M -18F PTA +267M -18F +4P 99%R 8/2016 PTA -125NM -.10%F -.02%P 43%US PTA -1.3PL 3.11SCS -.1DPR 10.1%DCE PTA +.67T +.29UDC -.82FLC 99%R 8/2016

JOHCAR CONVINCER GAMA-ET USA 50038790 100%RHA-NA TV

GM 1/08 11/03/1997

4-02 88 EVVVV GMD 11/14/2000

PTA +577M +0F +4P 84%R 8/2016 PTA -165NM -.08%F -.05%P PTA -3.3PL 3.04SCS -3.3DPR 8.9%DCE PTA +.70T -.56UDC +.79FLC 83%R 8/2016

*** 2-00 2 305 30580 100 3.7 1359 2.8 856 100 365 36370 100 3.7 1359 2.9 1039 100

HD GTPI -----

+1982G

WILLOW-MARSH-CC GABOR-ET USA 60845420 100%RHA-NA TR TV TL TY TD

8-10 94 EEEE GM 8/13 12/08/2003

+25P 99%R 8/2016 +4F PTA +1740M PTA +266NM -.21%F -.10%P 60%US

PTA +3.5PL 2.91SCS -.5DPR 6.3%DCE

PTA +1.41T +.94UDC +.38FLC 99%R 8/2016

+1531 BLK-J-RIDGE DELON 1452 USA 72002703 98%RHA-NA 11/09/2012

-11P 50%R 8/2016 -10F PTA -22M PTA -114NM -.03%F -.04%P PTA -2.3PL 2.98SCS -.4DPR 7.5%DCE

PTA +.58T# +.84UDC# +.43FLC# 36%R 8/2016

AGE X DAYS MILK DCRM % FAT % PRT DCRC

-17F -12P 98%R 8/2016 +204M PTA PTA -71NM -.09%F -.07%P 65%US

REGANCREST-BH TO DELICE 2.
USA 62496636 100%RHA-NA TV TL TY TD REGANCREST-BH TS DELON-ET

PTPI 5-07 87 VV+V

PTA -.8PL 3.04SCS +.5DPR 5.9%DCE PTA +1.21T +1.61UDC -.34FLC 95%R 8/2016

11/30/2006

BLK-J-RIDGE TRESSEL 699 USA 68578294 96%RHA-NA 2-03 77 GGFGG 11/04/2009

-6P# 38%R 8/2016 -1F# * 1-10 3 305 22060 91 3.4 756 2.8 616 85 PTA -273M# _____PTA -3.0PL# 3.02SCS# -1.0DPR# 9.4%DCE# PTA -.05T +.06UDC +1.19FLC 49%R 8/2016

P6 PTPI +1872M

1998 09/23/2014 FEMALE

50K GTPI

+1920G

HD GTPI

+1751G

PTPI

+1717M

BLK-J-RIDGE SHANE 1998 840003126025742 99%RHA-NA

BLACKJACK RIDGE DAIRY 7500 G LAWRENCE RD SANTA FE, TN 38482-3393 931/682-2221

PTA +457M# +37F# +13P# 33%R 8/2016 PTA +.5PL# 2.96SCS# -2.2DPR# 7.6%DCE# MACE TYPE EVALUATION

PTA +1.19T# +.78UDC#+1.16FLC# 32%R 8/2016

Fresh 7-19-16 65 16. 3.3 2.6

m.E. 21,437

Bred 9-29-16 74011419

LADYS-MANOR AUDEN-ET USA 133272606 100%RHA-NA TM TV TL TY 03/28/2002

PTA +787M +55F +39P 98%R 8/2016 PTA +787M +55F +39P 98%R 8/2016 PTA +158NM +.09%F +.06%P100%US PTA -3.0PL 3.03SCS -5.9DPR 7.8%DCE PTA +.12T +.05UDC +.64FLC 96%R 8/2016

LADYS-MANOR RUBY D SHAWN-ET

USA 62360741 100%RHA-NA TY 5-04 90 EEVVE GMD DOM

10/14/2005

PTA -278M +26F -6P 95%R 8/2016 PTA +205NM +.14%F +.01%P PTA +2.3PL 2.78SCS -1.0DPR 6.4%DCE PTA +1.74T +1.77UDC +1.46FLC 95%R 8/2016

AGE X DAYS MILK DCRM % FAT % PRT DCRC *** 1-10 2 305 25140 100 4.5 1123 3.3 833 95 365 29690 100 4.5 1324 3.3 986 95 50K GTPI *** 4-04 2 305 33440 100 4.7 1561 3.1 1033 95 +2009G 365 37920 100 4.8 1808 3.2 1208 95

GOLDEN-OAKS ST ALEXANDER-ET

LADYS-MANOR SHANE-ET USA 139681138 100%RHA-NA TV TL TY TD

12/26/2008

+40F +25P 95%R 8/2016 PTA +640M PTA +259NM +.06%F +.02%P100%US PTA +.4PL 2.86SCS -2.0DPR 6.6%DCE

PTA +.4PL 2.86SCS -2.0DPR 6.6%DCE GOLDEN-OAKS ST ALEXANDER-ET
PTA +1.49T +1.02UDC +1.51FLC 93%R 8/2016 USA 61133837 100%RHA-NA TR TV TL TY TD

BLK-J-RIDGE ALEXANDER 1109 USA 70759357 99%RHA-NA 08/15/2011

+1P# 35%R 8/2016 PTA +274M# +33F# PTA +.6PL# 3.05SCS# -2.3DPR# 8.5%DCE# MACE TYPE EVALUATION

PTA +.88T# +.53UDC# +.80FLC# 33%R 8/2016

AGE X DAYS MILK DCRM % FAT % PRT DCRC * 3-01 3 305 27220 91 4.1 1121 3.1 837 85 PTA +385M# +15F# -1P# 40%R 8/2016

+51F +2P 99%R 8/2016 PTA +163M

06/19/2003

PTA +132NM +.16%F -.01%P 51%US
PTA -.5PL 3.08SCS -3.1DPR 9.2%DCE
PTA +1.04T +.49UDC +.87FLC 99%R 8/2016

BLK-J-RIDGE BAXTER 602 USA 68578197 98%RHA-NA 06/14/2009

PTPI 8-02 94 EEEE

+1737M

-----PTA +1.6PL# 3.01SCS# -1.5DPR# 7.8%DCE#

MACE TYPE EVALUATION PTA +.72T# +.56UDC# +.72FLC# 33%R 8/2016

AGE X DAYS MILK DCRM % FAT % PRT DCRC * 4-01 3 305 33390 89 3.7 1250 2.8 948 81 FAT % PRT DCRC LIFE 1111 103690 3.9 4005 2.9 3016



HD GTPI

09/07/1997

+1459G

PTPI

+1561

99% Registered Holstein Ancestry (RHA-I)

PTPI

2004 09/28/2014 FEMALE

BLK-J-RIDGE MILLION 2004 840003126629258 99%RHA-I +1486 BLACKJACK RIDGE DAIRY 7500 G LAWRENCE RD SANTA FE, TN 38482-3393 931/682-2221

PTA +46M# +6F# -5P# 38%R 8/2016 PTA -1.9PL# 3.17SCS# -2.4DPR# 8.8%DCE# PTA +.41T# +.43UDC# +.64FLC# 33%R 8/2016

Fresh 9-4-16 72 16 3.2 2.8

no mE

HD GTPI +1680G COMESTAR OUTSIDE-ET CAN 6026421 100%RHA-NA TV TL CAN EX 95 GM 1/08 02/27/1994

-17P 99%R 8/2016 PTA -141M +14F PTA +79NM +.07%F -.05%P 17%US PTA +3.5PL 3.06SCS +.8DPR 10.3%DCE PTA +.36T +.00UDC +1.00FLC 99%R 8/2016

CTPI +1471 REGANCREST-HHF MAYA-ET USA 60531869 100%RHA-NA 04/24/2001 2-10 85 +VV+V

-2P 72%R 8/2016 -2F PTA -14MPTA -172NM -.01%F -.01%P PTA -4.2PL 3.05SCS -2.4DPR 8.2%DCE PTA +.68T +.85UDC +.54FLC 69%R 8/2016

PRT DCRC AGE X DAYS MILK DCRM % FAT % *** 2-04 3 305 21780 100 4.1 886 3.1 667 83

365 24240 100 4.0 971 3.1 743 83 HD GTPI *** 4-00 2 260 20260 3.7 756 2.9 597

+1475G -----ENGLAND-AMMON MILLION-ET USA 61547476 100%RHA-NA TR TV TL TY TD 6-07 92 EEEE GM 4/11 04/30/2003

-29M+25F -5P 99%R 8/2016 PTA -74NM +.10%F -.01%P 58%US

PTA -1.9PL 3.17SCS -4.2DPR 8.5%DCE PTA +.45T +.95UDC +.37FLC 99%R 8/2016

BLK-J-RIDGE STORMATIC 1357

USA 71503089 99%RHA-I 08/03/2012 PTA +120M -13F -5P PTA -125NM -.06%F -.03%P -5P 52%R 8/2016

PTA -1.8PL 3.16SCS -.6DPR 9.0%DCE PTA +.36T# -.09UDC# +.91FLC# 33%R 8/2016

 PTA
 +28M
 -19F
 -9P
 99%R
 8/2016

 PTA
 -158NM
 -.08%F
 -.04%P
 11%US

 PTA
 -.9PL
 3.22SCS
 -1.8DPR
 8.7%DCE

 PTA
 +.74T
 -.24UDC
 +1.70FLC
 99%R
 8/2016
 BLK-J-RIDGE JET STREAM 855

+1496

USA 69404687 98%RHA-I 08/26/2010

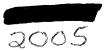
COMESTAR STORMATIC-ET

CAN 6947936 100%RHA-NA TV TL

PTPI CAN EX GM 2/07

AGE X DAYS MILK DCRM % FAT % PRT DCRC * 2-01 3 302 26240 92 3.4 902 2.8 735 85 PTA -56M# -1F# +1P# 39%R 8/2016 --PTA -1.7PL# 3.12SCS# +.1DPR# 9.7%DCE# PTA -.02T# +.07UDC# +.11FLC# 31%R 8/2016

> AGE X DAYS MILK DCRM % FAT % PRT DCRC * 2-11 3 293 29710 88 3.3 992 2.8 844 80 * 3-10 3 305 27300 85 3.4 930 2.9 787 79



P5 PTPI +1860

09/28/2014 FEMALE

BLK-J-RIDGE SHANE 2005 840003126629259 100%RHA-NA

RENEE BEARD 7500 G LAWRENCE RD SANTA FE, TN 38482-3393 931/682-2220

PTA +370M# +14F# +10P# 32%R 8/2016 PTA +1.0PL# 2.84SCS# -.7DPR# 7.3%DCE# PTA +.99T# +.96UDC#+1.49FLC# 32%R 8/2016

Fresh 7-25-16 74 16 3.2 2.6 m.E. 24,426

50K GTPI +1757G LADYS-MANOR AUDEN-ET USA 133272606 100%RHA-NA TM TV TL TY 03/28/2002

PTA +787M +55F +39P 98%R 8/2016 PTA +158NM +.09%F +.06%P100%US PTA -3.0PL 3.03SCS -5.9DPR 7.8%DCE PTA +.12T +.05UDC +.64FLC 96%R 8/2016 +39P 98%R 8/2016 50K GTPI

LADYS-MANOR RUBY D SHAWN-ET USA 62360741 100%RHA-NA TY 5-04 90 EEVVE GMD DOM

10/14/2005

+1920G

PTPI +1687

+26F -6P 95%R 8/2016 PTA -278M PTA +205NM +.14%F +.01%P PTA +2.3PL 2.78SCS -1.0DPR 6.4%DCE PTA +1.74T +1.77UDC +1.46FLC 95%R 8/2016

AGE X DAYS MILK DCRM % FAT % PRT DCRC *** 1-10 2 305 25140 100 4.5 1123 3.3 833 95 365 29690 100 4.5 1324 3.3 986 95 50K GTPI *** 4-04 2 305 33440 100 4.7 1561 3.1 1033 95 +2009G 365 37920 100 4.8 1808 3.2 1208 95

LADYS-MANOR SHANE-ET USA 139681138 100%RHA-NA TV TL TY TD 12/26/2008

+40F +25P 95%R 8/2016 PTA +640M PTA +259NM +.06%F +.02%P100%US PTA +.4PL 2.86SCS -2.0DPR 6.6%DCE

PTA +1.49T +1.02UDC +1.51FLC 93%R 8/2016 BLK-J-RIDGE EMPHASIS 1187 USA 70759435 100%RHA-NA

11/12/2011

-6P# 34%R 8/2016 PTA +99M# -12F# PTA +1.6PL# 2.81SCS# +.6DPR# 8.0%DCE# PTA +.49T# +.90UDC#+1.47FLC# 33%R 8/2016

AGE X DAYS MILK DCRM % FAT % PRT DCRC * 2-10 3 305 26600 92 3.9 1034 2.9 761 85

50K GTPI +1735G HENKESEEN EMPHASIS-ET HENKESEEN EMPHASISEL USA 61855137 100%RHA-NA TR TV TL TY TD

11/22/2004 PTPI 7-11 90 EEEV +1711 -32F -15P 99%R 8/2016 +18M PTA

PTA +36NM -.12%F -.06%P 77%US PTA +1.9PL 2.80SCS +1.1DPR 7.2%DCE PTA +1.17T +1.99UDC +2.19FLC 99%R 8/2016

BLK-J-RIDGE HAYDEN 648 USA 68578243 100%RHA-NA 09/23/2009

+4P# 38%R 8/2016 -PTA +180M# 48F# PTA +1.2PL# 2.82SCS# +.1DPR# 8.7%DCE# PTA -.20T# -.19UDC# +.75FLC# 33%R 8/2016

AGE X DAYS MILK DCRM % FAT % PRT DCRC * 3-05 3 305 29540 94 3.2 951 2.9 845 87 * 5-04 3 305 34480 97 3.2 1093 2.9 995 90 LIFE 1366 131340 3.4 4439 2.9 3838



99% Registered Holstein Ancestry (RHA-NA) 2006 PTPI 09/29/2014 FEMALE +1561 BLK-J-RIDGE OLT P 2006 BLACKJACK RIDGE DAIRY 840003126629260 99%RHA-NA RC 7500 G LAWRENCE RD SANTA FE, TN 38482-3393 PTA -3M# -38F# -9P# 36%R 8/2016 931/682-2221 PTA +.9PL# 2.89SCS# +1.2DPR# 8.4%DCE# PTA +.38T# +.44UDC# +.22FLC# 29%R 8/2016 HD GTPI Fresh 7-29-16 AGGRAVATION LAWN BOY P-RED +1752G USA 133080890 100%RHA-NA PO TV TL TY TD 88 16 2.3 2.4 m.E. 26,706 7-07 93 EEEE GM 8/08 04/03/2002 -20F +10P 99%R 8/2016 PTA -129M PTA +144NM -.06%F +.05%P 49%US PTA +3.8PL 3.10SCS +1.4DPR 7.2%DCE PTA +.06T +.56UDC +.02FLC 99%R 8/2016 50K GTPI +1623G SANDY-VALLEY-W B CRYSTAL-ET USA 63114952 100%RHA-NA RC TY 2-09 86 VVGVV 08/07/2007
 PTA
 +326M
 -17F
 +10P
 88%R
 8/2016

 PTA
 -137NM
 -.11%F
 +.00%F

 PTA
 -2.5PL
 2.89SCS
 -1.7DPR
 10.3%DCE

 PTA
 +1.53T
 +.94UDC
 +.75FLC
 87%R
 8/2016
 -17F +10P 88%R 8/2016 *** AGE X DAYS MILK DCRM % FAT % PRT DCRC *** 2-01 2 305 31470 95 2.9 908 3.1 970 95 365 36350 95 2.8 1005 3.1 1133 95 50K GTPI -----SANDY-VALLEY COLT P-RED-TW +1792G USA 68731810 100%RHA-NA PC TV TL TY TD 09/15/2009 PTA +238M -47F +5P 99%R 8/2016 PTA +121NM -.20%F -.01%P 68%US PTA +4.7PL 2.79SCS +2.5DPR 6.7%DCE PTPT MR-BLK-J-RIDGE HB58-ET +1354 MR-BLA-U-A1202 ...
USA 140746558 100%RHA-NA PTA +.31T +.99UDC +.26FLC 99%R 8/2016 06/03/2009 PTPT BLK-J-RIDGE HB 58 1471 +1325 PTA -609M -28F -26P 67%R 8/2016 PTA -236NM -.02%F -.03%P100%US USA 72002722 99%RHA-NA 11/29/2012 PTA -1.0PL 3.05SCS -1.0DPR PTA +.86T# +.04UDC#+1.03FLC# 46%R 8/2016 -22P 45%R 8/2016 PTA -243M -29F PTPT PTA -285NM -.07%F -.05%P PTA -3.0PL 2.99SCS -.2DPR 10.0%DCE +1343 BLK-J-RIDGE 50 144 PTA +.44T# ~.11UDC# +.17FLC# 16%R 8/2016 USA 63853129 99%RHA-NA 04/03/2007 -18P 58%R 8/2016 PTA -144M-16F PTA -237NM -.04%F -.05%P PTA -3.4PL 2.94SCS +.0DPR 10.2%DCE PTA +.01T# -.26UDC# -.69FLC# 19%R 8/2016

AGE X DAYS MILK DCRM % FAT % PRT DCRC * 1-11 3 302 21630 96 3.8 832 2.6 568 85 * 2-10 3 293 22820 97 4.1 936 2.7 609 89 * 3-09 3 305 33940 94 4.3 1458 2.6 887 87 * 5-07 3 305 35750 86 3.2 1135 2.5 898 80 LIFE 1614 141250 3.8 5423 2.7 3769



P6 PTPI

09/29/2014 FEMALE

50K GTPI

+1722G

PTPI

+1034

BLK-J-RIDGE DOORMAN 2007 840003126629261 99%RHA-I

BLACKJACK RIDGE DAIRY 7500 G LAWRENCE RD SANTA FE, TN 38482-3393

931/682-2221

PTA -10M# +20F# +6P# 34%R 8/2016 PTA +.9PL# 2.82SCS# -1.1DPR# 7.0%DCE# PTA +1.50T#+1.10UDC# +.79FLC# 32%R 8/2016

Fresh 7-27-16

71 16 3.1 3.0

m.E. 22,511

Bred 9-22-16 200405592

50K GTPI DE-SU 521 BOOKEM-ET +2342G USA 66636657 99%RHA-I TR TV TL TY TD 6-07 88 EV+V GM 8/15 02/21/2009

+48P 99%R 8/2016 PTA +1311M +30F PTA +1311M +30F +48P 99%R 8/2016 PTA +550NM -.07%F +.03%P 49%US PTA +4.8PL 2.83SCS +.3DPR 3.8%DCE PTA +1.59T +1.10UDC +1.14FLC 99%R 8/2016

50K GTPI VAL-BISSON SHOTTLE IMELDA-ET +1868G

CAN 106173432 100%RHA-NA

10/25/2009 CAN 04Y VG 89

PTA -996M +18F -11P 88%R 8/ PTA +116NM +.21%F +.07%P PTA +.8PL 2.66SCS -.3DPR 8.1%DCE +18F -11P 88%R 8/2016

PTA +1.88T +1.68UDC +1.33FLC 86%R 8/2016

P9 50K GTPI

VAL-BISSON DOORMAN-ET +2354G

CAN 107281711 99%RHA-I TV TL TY TD CAN 03Y VG 87

08/06/2011

+1370

+25P 98%R 8/2016

PTA -25M +42F +25P 98%R 8/2 PTA +440NM +.16%F +.10%P 32%US PTA +2.5PL 2.58SCS -.6DPR 5.8%DCE

PTA +3.54T +2.46UDC +2.23FLC 98%R 8/2016

BLK-J-RIDGE PLATO 1141

USA 70759389 100%RHA-NA

09/25/2011

-3F# -13P# 38%R 8/2016 PTA +5M#

PTA -.8PL# 3.06SCS# -1.6DPR# 8.1%DCE#

PTA -.54T# -.26UDC# -.66FLC# 30%R 8/2016

AGE X DAYS MILK DCRM % FAT % PRT DCRC * 3-00 3 305 26160 92 3.2 841 2.7 699 85

BOMAZ POTTER PLATO-ET

BOMAZ POTTER PLATO-E1 USA 62297905 100%RHA-NA TR TV TL TY TD 07/18 PTPI 7-10 90 VEEE GM 12/11 07/18/2005

> -5P 99%R 8/2016 +31F PTA +614M

> PTA +214NM +.03%F -.09%P 87%US PTA +2.9PL 2.93SCS -3.0DPR 4.3%DCE

PTA +.16T +.72UDC +.35FLC 98%R 8/2016

BLK-J-RIDGE HB43 259

USA 64860160 100%RHA-NA

10/27/2007

-21P 54%R 8/2016

PTA -1.23T#-1.23UDC#-1.67FLC# 23%R 8/2016

AGE X DAYS MILK DCRM % FAT % PRT DCRC * 2-00 3 302 24490 97 4.0 987 2.9 701 90 * 3-00 3 287 26080 97 3.9 1026 2.9 754 89



2008

+2037G

PTPI +1404

09/29/2014 FEMALE

99% Registered Holstein Ancestry (RHA-NA)

P5 PTPI +1851

+1657

BLK-J-RIDGE JOHNSON 2008

840003126629262 99%RHA-NA

BLACKJACK RIDGE DAIRY 7500 G LAWRENCE RD SANTA FE, TN 38482-3393 931/682-2221

PTA +67M# +26F# +12P# 30%R 8/2016 PTA +1.8PL# 2.92SCS# +.5DPR# 7.4%DCE# PTA +.04T# +.16UDC# +.64FLC# 33%R 8/2016

Fresh 7-5-16 59 16 2.2 3.0

m.E 19,886

Bred 9-24-16 200402770

50K GTPI MORNINGVIEW LEVI +2062G USA 63927723 100%RHA-NA TV TL TY TD 09/21/2006

PTA +237M +54F +36P 99%R 8/2016 PTA +426NM +.16%F +.10%P 40%US
PTA +2.3PL 2.89SCS +2.0DPR 5.7%DCE
PTA -.32T -.88UDC +.04FLC 98%R 8/2016 50K GTPT

DRIFTY-HOLLOW HOT SHOT BOLT USA 65314586 100%RHA-NA TY 7-05 91 EEEVE DOM

6-04 88 EEV+ GM 8/13

04/01/2008

+39F +26P 86%R 8/2016 PTA +384M PTA +269NM +.09%F +.05%P PTA +.7PL 2.85SCS -1.5DPR 8.1%DCE PTA +1.40T +1.36UDC +1.24FLC 84%R 8/2016

AGE X DAYS MILK DCRM % FAT % PRT DCRC

*** 2-00 2 305 21880 99 4.2 912 3.2 699 99

*** 4-02 2 305 22520 100 4.3 968 3.2 728 100

P7 50K GTPI *** 5-08 2 305 26690 99 4.7 1257 3.2 867 99

+2037G *** 7-02 2 305 25840 99 4.8 1241 3.1 801 99

DRIFTY-HOLLOW LV JOHNSON-ET USA 70408693 100%RHA-NA TV TL TY TD

05/07/2012

LIFE 1921 126650 4.6 5770 3.4 4247 _______

+41F +23P 84%R 8/2016 PTA -53M PTA +368NM +.16%F +.09%P100%US PTA +3.2PL 2.93SCS +1.7DPR 6.1%DCE

PTA +.13T +.10UDC +.55FLC 78%R 8/2016

BLK-J-RIDGE KRAMER 906 USA 69828022 98%RHA-NA 10/22/2010 3-01 77 +F++G

PTA +187M# +11F# +0P# 34%R 8/ PTA +.4PL# 2.90SCS# -.8DPR# 8.6%DCE# +0P# 34%R 8/2016 PTA -.05T +.21UDC +.73FLC 52%R 8/2016

AGE X DAYS MILK DCRM % FAT % PRT DCRC

* 2-09 3 305 24250 88 3.8 917 3.0 727 80 * 3-11 3 305 29910 92 3.6 1063 2.8 837 85 PTA -677M#

50K GTPT BOMAZ OMAN KRAMER 561-ET +1931G BOMAZ OMAN KRAMER JOI-EL USA 61802729 100%RHA-NA TV TL TY TD PTPI 8-05 88 EEV+ GM 12/11 04/14/2004

+20P 99%R 8/2016 +25F PTA +1051M PTA +261NM -.05%F -.04%P 48%US PTA +2.1PL 2.84SCS -.6DPR 7.5%DCE PTA +.44T +.50UDC +1.50FLC 98%R 8/2016

BLK-J-RIDGE SANCHO 710 USA 62046321 96%RHA-NA

-4F# -20P# 36%R 8/2016 ----PTA -1.3PL# 2.96SCS# -1.0DPR# 9.7%DCE# PTA -.13T +.06UDC +.06FLC 52%R 8/2016

2-02 79 GGGG+

04/13/2005



+1448

PTPT

+1339

100% Registered Holstein Ancestry (RHA-NA)

P5 PTPI

 ± 1845

2011 10/01/2014 FEMALE

BLK-J-RIDGE GABOR 2011 840003126629265 100%RHA-NA

BLACKJACK RIDGE DAIRY 7500 G LAWRENCE RD SANTA FE, TN 38482-3393 931/682-2221

PTA +1309M# +6F# +22P# 38%R 8/2016 PTA +2.0PL# 3.05SCS# -.4DPR# 7.4%DCE# PTA +.86T# +.54UDC# -.01FLC# 33%R 8/2016

tresh 7-29-16

8816 3.7 3.2

mE 27,937

Bred 9-29-16 711010920

50K GTPI +1530G OPSAL FINLEY-ET

USA 120780521 100%RHA-NA TV TL TY GM 1/08 11/03/1997

PTA +267M -18F +4P 99%R PTA -125NM -.10%F -.02%P 43%US +4P 99%R 8/2016 PTA -1.3PL 3.11SCS -.1DPR 10.1%DCE PTA +.67T +.29UDC -.82FLC 99%R 8/2016

JOHCAR CONVINCER GAMA-ET USA 50038790 100%RHA-NA TV 4-02 88 EVVVV GMD

11/14/2000

PTA +577M +0F +4P 84%R 8/2016 PTA -165NM -.08%F -.05%P PTA -3.3PL 3.04SCS -3.3DPR 8.9%DCE PTA +.70T -.56UDC +.79FLC 83%R 8/2016

AGE X DAYS MILK DCRM % FAT % PRT DCRC *** 2-00 2 305 30580 100 3.7 1139 2.8 856 100 365 36370 100 3.7 1359 2.9 1039 100

HD GTPI -----

PTPI

WILLOW-MARSH-CC GABOR-ET USA 60845420 100%RHA-NA TR TV TL TY TD

8-10 94 EEEE GM 8/13 12/08/2003

PTA +1740M +4F +25P 99%R 8/2016 PTA +266NM -.21%F -.10%P 60%US PTA +3.5PL 2.91SCS -.5DPR 6.3%DCE

PTA +1.41T +.94UDC +.38FLC 99%R 8/2016

BLK-J-RIDGE PLANET 1465 +1707 USA 72002716 100%RHA-NA 11/21/2012

PTA +85NM -.09%F -.03%P PTA +.4PL 3.19SCS -.2DPR 8.5%DCE PTA +.31T# +.13UDC# -.39FLC# 33%R 8/2016

+8F +18P 52%R 8/2016

AGE X DAYS MILK DCRM % FAT % PRT DCRC * 1-10 3 304 29630 92 3.4 999 2.9 851 85 PTA -278M * 2-09 3 146 14190 3.4 481 2.8 401

+2081G ENSENADA TABOO PLANET-ET
USA 60597003 100%RHA-NA TR TV TL TY TD 4-11 90 EEVV GM 12/13 03/03/2003

+46P 99%R 8/2016 PTA +1622M +40F PTA +471NM -.07%F -.01%P 62%US PTA +5.1PL 3.04SCS -1.2DPR 6.8%DCE PTA +.58T +.34UDC -1.34FLC 99%R 8/2016

BLK-J-RIDGE AIRRAID 521 USA 65984664 100%RHA-NA 01/21/2009

-16P 56%R 8/2016 -19F -.03%F -.03%P PTA -246NM ---PTA -2.3PL 3.20SCS +.2DPR 10.8%DCE PTA +.04T# -.09UDC# +.57FLC# 33%R 8/2016

AGE X DAYS MILK DCRM % FAT % PRT DCRC * 1-11 3 277 13310 95 3.6 484 3.2 430 88



PTPT

2013 10/02/2014 FEMALE

BLK-J-RIDGE OLT P 2013 840003126629267 100%RHA-NA RC

BLACKJACK RIDGE DAIRY 7500 G LAWRENCE RD SANTA FE, TN 38482-3393 931/682-2221

PTA +612M# -17F# +12P# 38%R 8/2016 PTA +3.5PL# 2.97SCS# +.8DPR# 7.0%DCE# PTA +.32T# +.56UDC# -.17FLC# 32%R 8/2016

Fresh 8-6-16 8116. 2.7 2.4 m.E. 25,986

HD GTPI AGGRAVATION LAWN BOY P-RED USA 133080890 100%RHA-NA PO TV TL TY TD 7-07 93 EEEE GM 8/08 04/03/2002

 PTA
 -129M
 -20F
 +10P
 99%R
 8

 PTA
 +144NM
 -.06%F
 +.05%P
 49%US

 PTA
 +3.8PL
 3.10SCS
 +1.4DPR
 7.2%DCE
 +10P 99%R 8/2016 PTA +.06T +.56UDC +.02FLC 99%R 8/2016 50K GTPI

SANDY-VALLEY-W B CRYSTAL-ET USA 63114952 100%RHA-NA RC TY 08/07/2007 2-09 86 VVGVV

PTA +326M -17F +10P 88%R 8/2016 PTA -137NM -.11%F +.00%P PTA -2.5PL 2.89SCS -1.7DPR 10.3%DCE PTA +1.53T +.94UDC +.75FLC 87%R 8/2016

AGE X DAYS MILK DCRM % FAT % PRT DCRC *** 2-01 2 305 31470 95 2.9 908 3.1 970 95 365 36350 95 2.8 1005 3.1 1133 95

50K GTPI -----+1792G

SANDY-VALLEY COLT P-RED-TW USA 68731810 100%RHA-NA PC TV TL TY TD

09/15/2009 PTA +238M -47F +5P 99%R 8/2016

PTA +121NM -.20%F -.01%P 68%US PTA +4.7PL 2.79SCS +2.5DPR 6.7%DCE PTA +.31T +.99UDC +.26FLC 99%R 8/2016

BLK-J-RIDGE PLANET 1458 +1767

USA 72002709 100%RHA-NA 11/15/2012 +19P 51%R 8/2016 PTA +985M +14F

PTA +172NM -.08%F -.04%P
PTA +2.3PL 3.15SCS -.9DPR 7.3%DCE
PTA +.33T# +.13UDC# -.60FLC# 29%R 8/2016

AGE X DAYS MILK DCRM % FAT % PRT DCRC

* 1-10 3 305 29620 92 3.3 988 2.8 817 85 PTA -49M# -16F# -16F# 23%R 8/2016
------PTA -.7PL# 3.12SCS# -.5DPR# 8.8%DCE#

HD GTPI ENSENADA TABOO PLANET-ET +2081G ENSENADA TABUU FLANDI LI USA 60597003 100%RHA-NA TR TV TL TY TD PTPI 4-11 90 EEVV GM 12/13 03/03/2003

PTA +1622M +40F +46P 99%R 8/2016 PTA +471NM -.07%F -.01%P 62%US PTA +5.1PL 3.04SCS -1.2DPR 6.8%DCE PTA +.58T +.34UDC -1.34FLC 99%R 8/2016

PTPI +1406 BLK-J-RIDGE BELLE TOY 9 697 USA 68578292 100%RHA-NA 11/03/2009

PTA +.07T# -.09UDC# +.14FLC# 17%R 8/2016

* 3-00 3 305 30370 85 3.5 1049 2.7 833 79 * 5-08 3 289 17270 96 3.1 528 2.7 461 91 LIFE 1377 115420 3.4 3877 2.7 3097



HD GTPT

+1703G

CTPT

+1390

100% Registered Holstein Ancestry (RHA-NA)

12K GTPI

+1777G

+1547

2015 10/03/2014 FEMALE

BLK-J-RIDGE PAYTON 2015 840003126629269 100%RHA-NA

RENEE BEARD 7500 G LAWRENCE RD

SANTA FE, TN 38482-3393 931/682-2220

PTA -431M -18F -5P 77%R 8/2016

PTA +111NM -.01%F +.03%P

PTA +3.4PL 2.79SCS -.6DPR 6.4%DCE PTA +1.21T +1.65UDC +.91FLC 75%R 8/2016

Fresh 7-22-16

9716 4.4 3.1

m.E 29,544

Bred 9-22-16 200405592

FARNEAR-TBR DAMIN PAYTON-ET

USA 63050057 100%RHA-NA TV TL TD 08/05/2007

-5P 97%R 8/2016 -49F PTA -37M-37M -49F -5P 97%R -82NM -.18%F -.02%P 59%US

PΤΆ PTA +1.5PL 3.04SCS -.9DPR 5.5%DCE

PTA +1.61T +1.54UDC +1.62FLC 93%R 8/2016

BLK-J-RIDGE BUCKEYE 882 USA 69404714 100%RHA-NA

09/30/2010

-6F# +4P# 40%R 8/2016 PTA +512M# PTA +.3PL# 3.02SCS# -1.2DPR# 8.2%DCE# PTA -.13T# -.10UDC# +.32FLC# 37%R 8/2016

AGE X DAYS MILK DCRM % FAT % PRT DCRC

* 4-00 3 305 34460 92 3.5 1219 2.8 977 85

50K GTPI ERBACRES DAMION +1460G

USA 130263722 100%RHA-NA TR TV TL TY TD 11-01 96 EEEE 07/23/2000

PTA -839M -70F -13P 99%R 8/2016

PTA -286NM -.15%F +.05%P 42%US PTA -1.0PL 3.13SCS -1.0DPR 7.3%DCE PTA +2.11T +1.15UDC +2.31FLC 99%R 8/2016

50K GTPI +1749G

WINDY-KNOLL-VIEW PRAIRIE-ET USA 137033425 100%RHA-NA

10/23/2005 5-04 92 EEEVE GMD DOM

+7F +5P 91%R 8/2016 +517M PTA PTA +50NM -.04%F -.04%P

PTA +.5PL 3.02SCS -.1DPR 8.4%DCE PTA +.70T +.82UDC +.14FLC 90%R 8/2016

AGE X DAYS MILK DCRM % FAT % PRT DCRC *** 2-07 3 365 36900 96 3.4 1263 3.0 1098 94 *** 4-08 2 365 43890 95 3.7 1632 3.0 1296 95

50K GTPI *** 7-00 2 305 38690 94 3.9 1498 2.7 1048 94 +1645G

365 45270 94 3.8 1737 2.8 1258 94 LIFE 1923 191630 3.8 7314 3.0 5780 _____

R-E-W BUCKEYE-ET

USA 130588960 100%RHA-NA TR TV TL TY TD PTPI 12/25/2000

> +11P 99%R 8/2016 PTA +679M +2F PTA +82NM -.08%F -.03%P 12%US

> PTA +.4PL 2.95SCS -.4DPR 7.6%DCE PTA +.35T +.47UDC +.61FLC 99%R 8/2016

BLK-J-RIDGE SENSASS 718 USA 62046329 100%RHA-NA

05/05/2005 2-08 81 GGG+V

-13F -4P 62%R 8/2016 +344M

-PTA PTA -100NM -.09%F -.05%P

PTA +.2PL 3.08SCS -2.0DPR 8.7%DCE PTA -.61T -.66UDC +.02FLC 47%R 8/2016

PRT DCRC AGE X DAYS MILK DCRM % FAT % 1-10 3 305 28760 97 4.0 1161 2.8 792 90 3-04 3 305 32100 97 3.9 1250 2.8 883 92

* 4-05 3 305 27290 97 4.1 1123 2.8 758 90 * 5-04 3 305 36010 97 4.3 1534 2.7 968 87 * 8-00 3 305 38210 94 3.0 1142 2.6 976 86 * 9-05 3 305 37470 94 3.0 1130 2.7 1028 87

LIFE 2957 294100 3.610583 2.8 8147



PTPI

BLK-J-RIDGE HB161 2016 840003126629270 100%RHA-NA +1633

2016 10/05/2014 FEMALE

CHRIS W. BEARD 6233 BEARD RD SANTA FE, TN 38482-3401 931/682-2220

PTA +217M# +14F# +5P# 23%R 8/2016 PTA -.3PL# 2.90SCS# -1.5DPR# 9.4%DCE# PTA +.24T# -.08UDC# +.33FLC# 19%R 8/2016

Fresh 9-1-16 63 16 3,2 2.6 m.E 22,690

BRAEDALE GOLDWYN CAN 10705608 100%RHA-NA TV TL TY CAN 08Y GP 84 GM 12/11

+1880G 01/03/2000

50K GTPI

+1P 99%R 8/2016 PTA -358M +13F PTA +124NM +.10%F +.05%P 9%US PTA -.2PL 2.74SCS -.7DPR 6.1%DCE PTA +1.79T +1.51UDC +1.49FLC 99%R 8/2016

PTPI +1255 VT-POND-VIEW STM SOLITAIRE USA 133667253 100%RHA-NA 08/02/2002

-14F# -22P# 41%R 8/2016 PTA ~720M# PTA -.7PL# 2.90SCS# +.3DPR#12.2%DCE# PTA -1.14T -1.88UDC -.07FLC 66%R 8/2016

*** 2-09 2 305 21350 99 3.7 788 3.1 665 99 PRT DCRC

365 24550 100 3.8 930 3.2 779 100 *** 4-06 2 305 25550 99 4.1 1053 3.0 765 99 PTPI 330 26840 100 4.1 1105 3.0 811 100 +1559 -----

VT-POND-VIEW GOLDWYN 161-ET USA 142354067 100%RHA-NA 10/02/2011

-1F# -11P# 35%R 8/2016 PTA -539M# PTA -.5PL# 2.82SCS# -.2DPR#

PTA +.33T# -.19UDC# +.71FLC# 41%R 8/2016

SANDY-VALLEY BOLTON-ET PTPI USA 131823833 100%RHA-NA BY TV TL

BLK-J-RIDGE EMERSON 339

5-02 90 EEVEV

HD GTPI

CTPI +1414

+1911G

BLK-J-RIDGE BOLTON 431 USA 65984574 100%RHA-NA 09/17/2008

PTA +972M +28F +20P 58%R 8/2016 PTA +117MM -.03%F -.03%P PTA +.0PL 2.98SCS -2.7DPR 9.6%DCE

PTA +.15T# +.04UDC# -.06FLC# 36%R 8/2016

+1699 5-11 90 EE+V GM 4/11 09/11/2001 PTA +1340M +46F +33P 99%R 8/2016 PTA +200NM -.01%F -.03%P 20%US PTA -.3PL 3.06SCS -4.0DPR 10.7%DCE

PTA +1.42T +1.46UDC +1.05FLC 99%R 8/2016

USA 60568887 100%RHA-NA 09/27/2002

AGE X DAYS MILK DCRM % FAT % PRT DCRC 2-07 81 +V+G+

* 2-00 3 305 27920 97 4.1 1133 2.8 770 89 * 4-03 3 305 34600 91 3.7 1269 2.7 941 84 PTA +208M -1F +1P 65%R 8/ * 6-00 3 305 33450 92 3.6 1205 2.9 955 86 PTA -60NM -.03%F -.02%P LIFE 1633 156640 3.9 6079 2.9 4560 PTA -1PL 2.96SCS -.9DPR 9.1%DCE -----PTA -1.12T -1.39UDC -1.17FLC 46%R 8/2016

+1P 65%R 8/2016

AGE X DAYS MILK DCRM % FAT % PRT DCRC * 2-00 3 305 25870 97 4.2 1074 2.7 700 90 * 3-04 3 305 30980 97 4.1 1256 2.7 849 89 * 4-06 3 305 31560 97 3.9 1216 2.7 867 90 * 5-11 3 305 29440 97 3.6 1070 2.9 843 90

LIFE 1700 145230 3.9 5670 2.8 4116



+1733G

PTPI

+1215

99% Registered Holstein Ancestry (RHA-I) P5 PTPI

+1845

2018 10/07/2014 FEMALE

BLK-J-RIDGE BOOKEM 2018 840003126629272 99%RHA-T

BLACKJACK RIDGE DAIRY 7500 G LAWRENCE RD SANTA FE, TN 38482-3393 931/682-2221

PTA +688M# +17F# +23P# 35%R 8/2016 PTA +.6PL# 2.99SCS# -1.7DPR# 6.3%DCE# PTA +.80T# +.68UDC# +.44FLC# 33%R 8/2016

Fresh 7-21-16 91 1b 37 31 m.E. 27,623

Bred 9-29-16 7HO11314 CLEAR-ECHO 822 RAMO 1199-ET USA 61765027 998RHA-I TL

HD GTPI ENSENADA TABOO PLANET-ET USA 60597003 100%RHA-NA TR TV TL TY TD 4-11 90 EEVV GM 12/13 03/03/2003

PTA +1622M +40F +46P 99%R 8/2016 PTA +471NM -.07%F -.01%P 62%US PTA +5.1PL 3.04SCS -1.2DPR 6.8%DCE PTA +.58T +.34UDC -1.34FLC 99%R 8/2016 IMP GTPI

USA 61765027 99%RHA-I TL 10/17/2004

PTA +630M -18F +22P 94%R 8/2016 PTA +81NM -.15%F +.01%P PTA +1.6PL 2.99SCS -1.3DPR 6.4%DCE PTA +.48T +.01UDC +1.13FLC 93%R 8/2016

AGE X DAYS MILK DCRM % FAT % PRT DCRC *** 2-00 3 305 26750 97 3.5 944 3.1 828 95 365 32190 97 3.4 1103 3.1 1003 95

50K GTPI -----+2342G

+1344

DE-SU 521 BOOKEM-ET USA 66636657 99%RHA-I TR TV TL TY TD 6-07 88 EV+V GM 8/15 02/21/2009

+48P 99%R 8/2016

PTA +1311M +30F +48P 99%R 8/
PTA +550NM -.07%F +.03%P 49%US
PTA +4.8PL 2.83SCS +.3DPR 3.8%DCE PTA +1.59T +1.10UDC +1.14FLC 99%R 8/2016

BLK-J-RIDGE MILLION 612 USA 68578207 100%RHA-NA 09/05/2009

-3P# 39%R 8/2016 PTA +65M# +4F# PTA -3.6PL# 3.14SCS# -3.7DPR# 8.7%DCE# PTA +.01T# +.26UDC# -.26FLC# 34%R 8/2016

AGE X DAYS MILK DCRM % FAT % PRT DCRC * 5-01 3 305 33340 93 3.1 1017 2.8 942 86 LIFE 1207 108580 3.5 3810 2.9 3149

HD GTPI ENGLAND-AMMON MILLION-ET +1475G ENGLAND-AMMON MILLION-ET USA 61547476 100%RHA-NA TR TV TL TY TD PTPI 6-07 92 EEEE GM 4/11 04/30/2003

-5P 99%R 8/2016 +25F -2.9MPTA PTA -74NM +.10%F -.01%P 58%US
PTA -1.9PL 3.17SCS -4.2DPR 8.5%DCE
PTA +.45T +.95UDC +.37FLC 99%R 8/2016

BLK-J-RIDGE WILDMAN 201 USA 64860102 100%RHA-NA 09/09/2007

PTA +158M -18F +0P 58%R 8/2016 -PTA -304NM -.09%F -.02%P PTA -5.3PL 3.10SCS -3.2DPR 8.8%DCE PTA -.43T# -.44UDC# -.88FLC# 38%R 8/2016

AGE X DAYS MILK DCRM % FAT % * 1-11 3 305 21420 97 4.0 861 2.8 590 90 * 3-03 3 305 21930 96 3.9 854 3.1 689 89



PTPI

+1766M

2019 10/07/2014 FEMALE

50K GTPI

+1787G

PTPI +1509

PTPI +1496M

BLK-J-RIDGE IMPRESSIO 2019 840003126629273 100%RHA-NA

MACE YIELD EVALUATION

PTA +32M# -2F# -2P# 33%R 8/2016 PTA +1.1PL# 2.88SCS# -.6DPR# 7.2%DCE#

PTA +1.34T#+1.29UDC# +.74FLC# 28%R 8/2016

Fresh 8-23-16

7816 2.8 2.7 m.E 25,015

VELVET-VIEW-KJ SOCRATES-ET

BLACKJACK RIDGE DAIRY

7500 G LAWRENCE RD SANTA FE, TN 38482-3393

931/682-2221

USA 133126053 100%RHA-NA TR TV TL TD 5-07 94 EEEE GM 8/09 07/16/2002

PTA +725M +6P 99%R 8/2016 +37F PTA +272NM +.04%F -.06%P 77%US
PTA +3.8PL 2.67SCS -2.4DPR 6.0%DCE
PTA -.29T -.84UDC -.38FLC 99%R 8/2016

IMP GTPI +1825G RIVER-GORGE JUDY-ET

USA 62233521 100%RHA-NA

03/26/2005 5-06 90 VE+VE DOM

+6P 79%R 8/2016 -1F PTA +474M PTA +152NM -.07%F -.03%P PTA +3.0PL 3.11SCS -.1DPR 6.4%DCE

PTA +1.56T +1.10UDC +1.06FLC 77%R 8/2016

AGE X DAYS MILK DCRM % FAT % PRT DCRC *** 2-01 3 305 30950 94 3.6 1107 3.1 952 83 FAT % PRT DCRC 365 36210 94 3.5 1272 3.1 1126 83

LIFE 1278 123650 3.5 4328 2.9 3597

50K GTPI * 3-07 3 305 35640 84 +2033G * 4-09 3 327 32290 89

MONUMENT IMPRESSION-ET USA 66382657 100%RHA-NA TR TY TD GM 12/13 09/08/2008

+7P 98%R 8/2016 PTA +306M +20F

PTA +306M +20F +7P 96%R 67 PTA +282NM +.03%F -.01%P 56%US PTA +3.6PL 2.76SCS -.6DPR 6.5%DCE

PTA +2.05T +1.75UDC +1.09FLC 96%R 8/2016

BLK-J-RIDGE HB 1 GOLD 874 USA 69404706 100%RHA-NA

09/22/2010 MACE YIELD EVALUATION

PTA -243M# -24F# -11P# 34%R 8/2016 PTA -1.5PL# 3.00SCS# -.6DPR# 7.9%DCE# PTA +.63T# +.82UDC# +.38FLC# 17%R 8/2016

USA 139891478 100%RHA-NA PTPI

+1497M

PTA -141M -13F -13P 76%R 8/2016 PTA -111NM -.03%F -.03%P100%US PTA -1.3PL 3.04SCS -1.2DPR

03/05/2007

MR BLK-J-RIDGE GOLDWYN 1-ET

PTA +.82T# +.60UDC# +.74FLC# 33%R 8/2016

BLK-J-RIDGE MINISTER 417 USA 65984560 100%RHA-NA

09/12/2008

MACE YIELD EVALUATION

PTA -344M -35F -8P 58%R 8/2016 PTA -136NM -.08%F +.01%P

PTA -1.7PL 2.96SCS +.1DPR 8.2%DCE PTA +.44T#+1.03UDC# +.01FLC# 36%R 8/2016

AGE X DAYS MILK DCRM % FAT % PRT DCRC * 2-00 3 290 20000 97 3.4 684 3.1 618 89 LIFE 1255 103080 3.4 3549 3.0 3090

Protein reported is true protein.

005030468

2616078

9/27/2016

99% Registered Holstein Ancestry (RHA-I) P6 PTPI

+1877

10/08/2014 FEMALE

IMP GTPI

+1624G

50K GTPI

+2066G

PTPI

+1590

BLK-J-RIDGE ATWOOD 2021 840003126629275 99%RHA-I

BLACKJACK RIDGE DAIRY 7500 G LAWRENCE RD SANTA FE, TN 38482-3393 931/682-2221

+23F# +8P# 34%R 8/2016 PTA +368M# PTA +.9PL# 2.94SCS# -1.2DPR# 8.7%DCE#

PTA +1.87T#+1.28UDC#+1.41FLC# 33%R 8/2016

Fresh 7-15-16

78 16 41 33

M.E. 25,691

50K GTPI BRAEDALE GOLDWYN +1880G CAN 10705608 100%RHA-NA TV TL TY 01/03/2000 CAN 08Y GP 84 GM 12/11

PTA -358M +13F +1P 99%R 8/2016 PTA +124NM +.10%F +.05%P 9%US PTA -.2PL 2.74SCS -.7DPR 6.1%DCE PTA +1.79T +1.51UDC +1.49FLC 99%R 8/2016

Bred 9-29-16 200402828USA 131704103 1008RHA-NA

09/11/2001 4-06 92 EEEEE GMD DOM

PTA -580M -5F -17P 93%R 8/2016 PTA -139NM +.06%F +.00%P PTA -1.5PL 3.02SCS -1.9DPR 10.3%DCE PTA +2.53T +2.24UDC +1.98FLC 92%R 8/2016

AGE X DAYS MILK DCRM % FAT % PRT DCRC * 2-08 2 365 32520 92 4.3 1400 3.1 1013 92 *** 3-11 2 305 33700 94 5.7 1916 3.0 1021 94X

50K GTPI 2ND NY FAT 365 38290 94 5.5 2091 3.1 1177 94X +1927G

 ± 1834

3RD NY FAT

MAPLE-DOWNS-I G W ATWOOD-ET CAN 8956379 100%RHA-NA TR TV TL TY TD

02/24/2007 4-06 90 EE+V +30F +3P 99%R 8/2016 PTA ~2.6M

PTA +81NM +.12%F +.02%P 54%US PTA -.1PL 3.04SCS -3.0DPR 9.9%DCE

PTA +3.65T +2.58UDC +2.83FLC 99%R 8/2016

BLK-J-RIDGE R2 1158 USA 70759406 99%RHA-I 10/11/2011

+13P# 35%R 8/2016 +16F# PTA +761M# PTA +1.9PL# 2.83SCS# +.7DPR# 7.4%DCE# PTA +.09T# -.02UDC# -.02FLC# 32%R 8/2016

AGE X DAYS MILK DCRM % FAT % PRT DCRC * 2-11 3 305 33190 93 3.6 1198 2.7 889 86

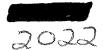
ALL-AMERICAN SR 3Y COW 2005 1st INTERNATIONAL SR 3Y & R I CH 2005

CLEAR-ECHO ALTAR2-ET USA 62916235 99%RHA-I TV TL TY TD PTPI GM 8/12 07/30/2006

> PTA +1253M +26F +23P 99%R 8/2016 PTA +402NM -.07%F -.05%P 32%US PTA +4.5PL 2.64%CS +1.9DPR 6.0%DCE PTA +.22T -.21UDC +.16FLC 98%R 8/2016

BLK-J-RIDGE RUFFIAN 745 USA 68578340 100%RHA-NA 12/09/2009

-PTA +268M# +5F# +2P# 39%R 8/ PTA -.7PL# 3.01SCS# -.5DPR# 8.8%DCE# +2P# 39%R 8/2016 -----PTA +268M# PTA -.04T# +.17UDC# -.20FLC# 29%R 8/2016



50K GTPI +2066G

PTPT

99% Registered Holstein Ancestry (RHA-I)

PTPT +1751

2022 10/09/2014 FEMALE

BLK-J-RIDGE HB161 2022 840003126629276 99%RHA-I

BLACKJACK RIDGE DAIRY 7500 G LAWRENCE RD SANTA FE, TN 38482-3393 931/682-2221

+3P# 22%R 8/2016 +66M# +17F# PTA +.8PL# 2.80SCS# +.3DPR# 8.0%DCE# PTA +.19T# -.26UDC# +.54FLC# 19%R 8/2016

Fresh 8-11-16 m.E 26,569

50K GTPI +1880G BRAEDALE GOLDWYN CAN 10705608 100%RHA-NA TV TL TY 01/03/2000 CAN 08Y GP 84 GM 12/11 +1P 99%R 8/2016 +13F

PTA -358M PTA +124NM +.10%F +.05%P 9%US PTA -.2PL 2.74SCS -.7DPR 6.1%DCE PTA +1.79T +1.51UDC +1.49FLC 99%R 8/2016

PTPI +1255 VT-POND-VIEW STM SOLITAIRE USA 133667253 100%RHA-NA 08/02/2002 5-02 90 EEVEV

-14F# -22P# 41%R 8/2016 PTA -720M# PTA -.7PL# 2.90SCS# +.3DPR#12.2%DCE# PTA -1.14T -1.88UDC -.07FLC 66%R 8/2016

AGE X DAYS MILK DCRM % FAT % PRT DCRC *** 2-09 2 305 21350 99 3.7 788 3.1 665 99 365 24550 100 3.8 930 3.2 779 100 *** 4-06 2 305 25550 99 4.1 1053 3.0 765 99 330 26840 100 4.1 1105 3.0 811 100 +1559 -----

VT-POND-VIEW GOLDWYN 161-ET USA 142354067 100%RHA-NA 10/02/2011

BLK-J-RIDGE R2 1437 USA 72002688 99%RHA-I

-11P# 35%R 8/2016 PTA -539M# -1F# PTA -.5PL# 2.82SCS# -.2DPR#

PTA +.33T# -.19UDC# +.71FLC# 41%R 8/2016

10/26/2012 +16P 52%R 8/2016 PTA +671M +34F

PTA +311NM +.03%F -.02%P PTA +2.1PL 2.78SCS +.8DPR 6.7%DCE PTA +.04T# -.33UDC# +.36FLC# 34%R 8/2016

+1934 GM 8/12 07/30/2006 +23P 99%R 8/2016 +26F PTA +1253M PTA +402NM -.07%F -.05%P 32%US

CLEAR-ECHO ALTAR2-ET

PTPI USA 62916235 99%RHA-I TV TL TY TD

PTA +4.5PL 2.64SCS +1.9DPR 6.0%DCE PTA +.22T -.21UDC +.16FLC 98%R 8/2016 BLK-J-RIDGE GARRISON 189 +1657 USA 63853174 100%RHA-NA

09/04/2007

AGE X DAYS MILK DCRM % FAT % PRT DCRC * 1-11 3 305 27360 93 3.9 1069 2.9 805 86

+2P 60%R 8/2016 +11F -PTA+106M PTA +57NM +.03%F +.00%P PTA -.3PL 3.00SCS +.1DPR 7.9%DCE PTA -.14T# -.45UDC# +.56FLC# 36%R 8/2016

AGE X DAYS MILK DCRM % FAT % PRT DCRC * 2-00 3 305 23620 97 4.3 1016 3.0 712 90 2-11 3 305 28340 97 4.9 1383 3.0 851 88 * 6-00 3 164 18510 3.7 689 2.9 529 LIFE 1462 136640 4.1 5644 2.9 4012



PTPI

+1460M

96% Registered Holstein Ancestry (RHA-NA)

PTPT

2023 10/09/2014 FEMALE +1699M

BLK-J-RIDGE HB161 2023 840003126629277 96%RHA-NA

BLACKJACK RIDGE DATRY 7500 G LAWRENCE RD SANTA FE, TN 38482-3393 931/682-2221

PTA -279M# +10F# -1P# 22%R 8/2016 PTA -.4PL# 2.90SCS# +.4DPR# 8.2%DCE#

MACE TYPE EVALUATION

Fresh 8-10-16

66 16 3.6 2.6 m.E. 22,796

PTA +.47T# +.17UDC# +.54FLC# 18%R 8/2016

50K GTPI +1880G BRAEDALE GOLDWYN

CAN 10705608 100%RHA-NA TV TL TY

01/03/2000 CAN 08Y GP 84 GM 12/11

PTA -358M +13F +1P 99%R 8/2016 PTA +124NM +.10%F +.05%P 9%US PTA -.2PL 2.74SCS -.7DPR 6.1%DCE

PTA +1.79T +1.51UDC +1.49FLC 99%R 8/2016

VT-POND-VIEW STM SOLITAIRE +1255 USA 133667253 100%RHA-NA

5-02 90 EEVEV 08/02/2002

-22P# 41%R 8/2016 PTA -720M# -14F# PTA -.7PL# 2.90SCS# +.3DPR#12.2%DCE#

PTA -1.14T -1.88UDC -.07FLC 66%R 8/2016

AGE X DAYS MILK DCRM % FAT % PRT DCRC *** 2-09 2 305 21350 99 3.7 788 3.1 665 99 365 24550 100 3.8 930 3.2 779 100 *** 4-06 2 305 25550 99 4.1 1053 3.0 765 99

330 26840 100 4.1 1105 3.0 811 100 +1559 -----

VT-POND-VIEW GOLDWYN 161-ET USA 142354067 100%RHA-NA 10/02/2011

PTA -539M# -1F# -11P# 35%R 8/2016 PTA -.5PL# 2.82SCS# -.2DPR#

PTA +.33T# -.19UDC# +.71FLC# 41%R 8/2016

50K GTPI +2179G REGANCREST ALTAIOTA-ET

PTPI USA 61898306 100%RHA-NA TV TL TY TD GM 12/14 06/12/2005 BLK-J-RIDGE IOTA 1422 +1837M

USA 72002673 93%RHA-NA +490M +32P 99%R 8/2016 3-05 87 VV+VE 10/05/2012 PTA +52F PTA +383NM +.12%F +.06%P 18%US

+20F +10P 51%R 8/2016 PTA +.OPL 3.00SCS +1.4DPR 5.6%DCE PTA +1.33T +1.14UDC +.96FLC 99%R 8/2016

PTA +148NM +.08%F +.04%P PTA -.2PL 2.97SCS +.9DPR 7.1%DCE

MACE TYPE EVALUATION

BLK-J-RIDGE HB1 RUBENS 492 USA 65984635 87%RHA-NA PTA +.60T# +.53UDC# +.37FLC# 30%R 8/2016

12/04/2008

AGE X DAYS MILK DCRM % FAT % PRT DCRC * 2-00 3 305 24990 93 3.7 937 3.0 761 86 PTA -764M -16F -18P -18P 55%R 8/2016

PTA -.1PL 2.96SCS +.8DPR 9.1%DCE

MACE TYPE EVALUATION

PTA -.13T# -.09UDC# -.22FLC# 20%R 8/2016

AGE X DAYS MILK DCRM % FAT % PRT DCRC * 1-10 3 305 23600 97 3.9 929 3.0 707 89 PRT DCRC * 5-11 3 288 20880 95 3.5 736 3.0 617 88

LIFE 1616 131770 3.8 4945 3.0 3941

+1690

2024 10/13/2014 FEMALE

HD GTPI

+1911G

+1884G

50K GTPI

+1368G

PTPI +1368

BLK-J-RIDGE BILLINGS 2024 840003126629278 100%RHA-NA

+1362

MADISON GARVIN 7500 GORDON LAWRENCE RD SANTA FE, TN 38482-3393 931/682-2244

PTA +567M# +20F# +7P# 33%R 8/2016 PTA -1.7PL# 3.05SCS# -1.7DPR#10.0%DCE# PTA +1.10T# +.71UDC# +.72FLC# 32%R 8/2016

Fresh 8-28-16 92 1b 3,1 2,8 m.e. 28,305

SANDY-VALLEY BOLTON-ET USA 131823833 100%RHA-NA BY TV TL

5-11 90 EE+V GM 4/11 09/11/2001

+33P 99%R 8/2016 PTA +1340M +46F PTA +200NM -.01%F -.03%P 20%US PTA -.3PL 3.06SCS -4.0DPR 10.7%DCE PTA +1.42T +1.46UDC +1.05FLC 99%R 8/2016 IMP GTPI

DE-SU 7049-ET USA 62720607 100%RHA-NA 5-05 88 VEVVV DOM

02/02/2006

FAT %

+4P 91%R 8/2016 PTA +374M +36F PTA +191NM +.08%F -.03%P PTA +.6PL 2.73SCS +.1DPR 10.2%DCE PTA +.91T +.66UDC +.84FLC 91%R 8/2016

AGE X DAYS MILK DCRM % *** 2-02 3 305 28950 99 3.8 1095 2.9 853 88 365 34100 99 3.8 1287 3.0 1023 88 50K GTPI *** 5-01 3 305 36600 98 4.1 1493 2.7 991 85 +2019G * 5-01 3 365 43050 98 4.1 1768 2.8 1196 85

DE-SU BILLINGS-ET USA 64700388 100%RHA-NA TR TV TL TY TD

04/21/2008

+34P 98%R 8/2016 PTA +1563M +43F PTA +246NM -.05%F -.05%P100%US PTA -1.1PL 2.96SCS -1.3DPR 9.2%DCE

PTA +1.34T +1.03UDC +1.45FLC 93%R 8/2016

BLK-J-RIDGE JASPER 547-ET USA 65984690 100%RHA-NA 03/04/2009

-20P# 33%R 8/2016 PTA -430M# -3F# PTA -2.3PL# 3.14SCS# -2.1DPR#10.8%DCE# PTA +.86T# +.39UDC# -.02FLC# 33%R 8/2016

AGE X DAYS MILK DCRM % FAT % PRT DCRC

* 2-00 3 305 24660 90 3.8 934 2.8 696 83 LIFE 1685 153920 4.0 6129 2.9 4428

WILCOXVIEW JASPER-ET USA 128620869 100%RHA-NA TV TL TD

PTPI 06/05/1999 -27P 99%R 8/2016 +10F

PTA -826M PTA -244NM +.15%F -.01%P 16%US PTA -2.3PL 3.16SCS -3.2DPR 11.8%DCE PTA +1.87T +1.09UDC -.03FLC 99%R 8/2016

LESPEREE MORTY MICKY CAN 101664308 100%RHA-NA 6-07 90 EEVEE

03/03/2003

5-07 3 298 31450 93 4.0 1262 2.9 907 86 PTA -33M# -15F# -12P# 33%R 8/2016 PTA -2.2PL# 3.12SCS# -.9DPR# 9.8%DCE# -----PTA -.15T# -.32UDC# -.01FLC# 33%R 8/2016

> AGE X DAYS MILK DCRM % FAT % PRT DCRC CAN 1-11 2 305 22749 3.5 789 2.8 631 365 27288 3.5 956 2.8 765 365 27288 CAN 4-03 2 207 17418 3.3 575 2.7 465



HD GTPI

IMP GTPI +2050G

HD GTPI

+1632G

PTPI +1336

+1911G

100% Registered Holstein Ancestry (RHA-NA)

PTPI

2025 10/13/2014 FEMALE

BLK-J-RIDGE ABRAM 2025 840003126629279 100%RHA-NA +1799 MADISON GARVIN

7500 GORDON LAWRENCE RD SANTA FE, TN 38482-3393 931/682-2244 PTA +163M# +1.9F# +8P# 34%R 8/2016 PTA +.5PL# 2.95SCS# -1.3DPR# 8.6%DCE#

PTA +1.22T# +.92UDC# +.62FLC# 33%R 8/2016 Fresh 9-18-16

81 16 3.4 2.8

SANDY-VALLEY BOLTON-ET

USA 131823833 100%RHA-NA BY TV TL 5-11 90 EE+V GM 4/11 09/11/2001

PTA +1340M +46F +33P 99%R 8/2016 PTA +200NM -.01%F -.03%P 20%US PTA -.3PL 3.06SCS -4.0DPR 10.7%DCE PTA +1.42T +1.46UDC +1.05FLC 99%R 8/2016

BEERY-VAL O-MAN 3515 USA 61930682 100%RHA-NA 09/16/2004 2-06 85 V+VV+ DOM

+16P 72%R 8/2016 PTA +333M +22F

PTA +319NM +.04%F +.02%P PTA +3.3PL 2.87SCS +3.9DPR 7.3%DCE PTA +.30T +.56UDC +.48FLC 70%R 8/2016

AGE X DAYS MILK DCRM % FAT % PRT DCRC *** 1-11 3 300 23720 101 4.1 977 3.1 730 92 *** 2-11 3 305 26820 99 4.0 1072 3.2 846 89 365 28950 99 4.0 1150 3.2 918 89

04/18/2003

77K GTPT +2109G -----

BEERY-VAL BOLTON ABRAM USA 62265473 100%RHA-NA TR TV TL TY TD 4-07 90 EEVE GM 8/13 08/16/2007

PTA +595M +54F +25P 99%R 8/2016 PTA +399NM +.12%F +.02%P 91%US PTA +2.4PL 2.76SCS +.1DPR 8.4%DCE PTA +.75T +.85UDC +.17FLC 96%R 8/2016

DUNVIS SANCHEZ 1329 USA 71503061 100%RHA-NA 07/09/2012

-10P# 35%R 8/2016 PTA -269M# -17F# PTA -1.4PL# 3.13SCS# -2.7DPR# 8.7%DCE# PTA +1.68T# +.98UDC#+1.06FLC# 35%R 8/2016

AGE X DAYS MILK DCRM % FAT % PRT DCRC * 2-03 3 211 10320 3.8 393 2.9 302 4.0 340 3.0 255 * 3-01 3 117 8520

+1481 -16F +8P 99%R 8/2016 PTA +515M PTA -89NM -.13%F -.03%P 45%US PTA -.8PL 3.20SCS -3.5DPR 6.8%DCE PTA +2.04T +1.16UDC +1.84FLC 99%R 8/2016

USA 134422312 100%RHA-NA TR TV TL TY TD

GEN-MARK STMATIC SANCHEZ

PTPI 6-07 94 EEEE

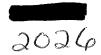
TODDSDALE JASPER RUBY-ET USA 69745961 100%RHA-NA

06/10/2010 PTA -1053M# -18F# -28P# 40%R 8/2016 ----PTA -1.9PL# 3.06SCS# -1.8DPR#10.5%DCE#

2616013

PTA +1.32T# +.80UDC# +.28FLC# 41%R 8/2016

AGE X DAYS MILK DCRM % FAT % PRT DCRC * 4-07 3 294 25220 97 4.0 1002 2.9 720 90



+1448

50K GTPI +1829G

11/06/2005

PTPT

+1596

100% Registered Holstein Ancestry (RHA-NA)

PTPI +1797

2026 10/15/2014 FEMALE

BLK-J-RIDGE GABOR 2026 840003126629280 100%RHA-NA

BLACKJACK RIDGE DAIRY 7500 G LAWRENCE RD SANTA FE, TN 38482-3393 931/682-2221

PTA +866M# -7F# +9P# 38%R 8/2016 PTA +1.7PL# 2.91SCS# -.3DPR# 6.6%DCE# PTA +1.09T# +.86UDC# +.52FLC# 33%R 8/2016

Fresh 8-2-16 78 16 3.6 3.0

m.E. 25,339

50K GTPI +1530G OPSAL FINLEY-ET USA 120780521 100%RHA-NA TV TL TY GM 1/08 11/03/1997

 PTA
 +267M
 -18F
 +4P
 99%R
 8/

 PTA
 -125NM
 -.10%F
 -.02%P
 43%US

 PTA
 -1.3PL
 3.11SCS
 -.1DPR
 10.1%DCE
 +4P 99%R 8/2016 PTA +.67T +.29UDC -.82FLC 99%R 8/2016

JOHCAR CONVINCER GAMA-ET USA 50038790 100%RHA-NA TV 11/14/2000 4-02 88 EVVVV GMD

PTA +577M +0F +4P 84%R 8/2016 PTA -165NM -.08%F -.05%P PTA -3.3PL 3.04SCS -3.3DPR 8.9%DCE PTA +.70T -.56UDC +.79FLC 83%R 8/2016

AGE X DAYS MILK DCRM % FAT % PRT DCRC *** 2-00 2 305 30580 100 3.7 1139 2.8 856 100 365 36370 100 3.7 1359 2.9 1039 100

HD GTPI -----

GILLETTE JERRICK-ETS

WILLOW-MARSH-CC GABOR-ET

USA 60845420 100%RHA-NA TR TV TL TY TD

8-10 94 EEEE GM 8/13 12/08/2003

PTA +1740M +4F +25P 99%R 8/
PTA +266NM -.21%F -.10%P 60%US
PTA +3.5PL 2.91SCS -.5DPR 6.3%DCE +25P 99%R 8/2016

GILLETTE JERRICA 222 CAN 7588018 100%RHA-NA BY TD PTA +1.41T +.94UDC +.38FLC 99%R 8/2016 PTPI CAN 03Y VG 85 +1609 BLK-J-RIDGE JERRICK 1466

USA 72002717 100%RHA-NA 11/21/2012 -8P 51%R 8/2016 -18F PTA -8M

PTA -31NM -.07%F -.03%P PTA -.2PL 2.90SCS +.0DPR 6.9%DCE

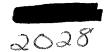
PTA +.76T# +.77UDC# +.65FLC# 33%R 8/2016

AGE X DAYS MILK DCRM % FAT % PRT DCRC

PTA -47M +6F -3P 99%R 8/2016 PTA +142NM +.03%F -.01%P 8%US PTA +.4PL 2.78SCS +1.6DPR 6.0%DCE PTA +1.00T +1.16UDC +.59FLC 98%R 8/2016

BLK-J-RIDGE OUTBOUND 956 USA 69828072 100%RHA-NA 12/12/2010

AGE X DAYS MILK DCRM % FAT % PRT DCRC * 1-11 3 305 21040 86 3.8 806 2.7 574 79 * 3-11 3 261 23450 3.0 709 2.6 613



99% Registered Holstein Ancestry (RHA-I) P7 PTPI

+1941M

2028 10/17/2014 FEMALE

BLK-J-RIDGE JABIR 2028 840003126629282 99%RHA-I

BLACKJACK RIDGE DAIRY 7500 G LAWRENCE RD SANTA FE, TN 38482-3393 931/682-2221

+2P# 33%R 8/2016 PTA -231M# +28F# PTA +2.5PL# 2.84SCS# +2.1DPR# 6.8%DCE#

MACE TYPE EVALUATION

M.E 19,953

PTA +.66T# +.24UDC# +.91FLC# 31%R 8/2016

50K GTPI +2340G MARBRI FACEBOOK-ET

CAN 10847042 100%RHA-NA TR TV TL TY TD CAN 02Y VG 86 GM 8/15

03/28/2010

HD GTPI

+1751G

5116 33 2.9 +44P 99%R 8/2016 PTA +1092M +79F PTA +476NM +.14%F +.04%P 50%US

Fresh 8-15-16

PTA +.8PL 2.96SCS +2.7DPR 6.4%DCE PTA +1.40T +.79UDC +.22FLC 98%R 8/2016

50K GTPI

+2101G COYNE-FARMS FREDDIE JILL-ET USA 68677598 99%RHA-I TV TL

6-02 86 VVGVV

10/20/2009

+13F +10P 89%R 8/2016 PTA +98M PTA +397NM +.03%F +.03%P PTA +5.9PL 2.79SCS +4.0DPR 5.1%DCE

PTA +.17T +.17UDC +1.70FLC 87%R 8/2016

AGE X DAYS MILK DCRM % FAT % PRT DCRC *** 2-00 3 305 29460 102 3.3 958 2.8 838 89 365 33860 102 3.3 1125 2.9 984 89

P9 140K GTPI *** 5-11 3 305 32280 102 3.8 1228 2.9 931 86

COYNE-FARMS JABIR-ET USA 70801850 99%RHA-I TY 01/19/2012

+16P 98%R 8/2016 +41F -24M PTA

PTA +520NM +.16%F +.06%P 82%US

PTA +5.6PL 2.65SCS +5.7DPR 4.2%DCE

PTA +.85T +.32UDC +1.63FLC 96%R 8/2016

GOLDEN-OAKS ST ALEXANDER-ET USA 61133837 100%RHA-NA TR TV TL TY TD

PTPI 8-02 94 EEEE 06/19/2003 BLK-J-RIDGE ALEXANDER 1146 +1544M

USA 70759394 98%RHA-NA

09/27/2011 -12P# 33%R 8/2016 PTA -438M# +15F#

PTA -.7PL# 3.03SCS# -1.5DPR# 9.4%DCE# MACE TYPE EVALUATION

+51F +2P 99%R 8/2016 PTA +163M PTA +132NM +.16%F -.01%P 51%US

PTA -.5PL 3.08SCS -3.1DPR 9.2%DCE PTA +1.04T +.49UDC +.87FLC 99%R 8/2016

PTPI BLK-J-RIDGE HB1 RUBENS 609 +1339M

USA 68578204 96%RHA-NA

PTA +.46T# +.15UDC# +.18FLC# 29%R 8/2016 07/20/2009

AGE X DAYS MILK DCRM % FAT % PRT DCRC * 3-00 3 305 31290 94 4.0 1245 3.1 956 87 PTA -1039M# -21F# -26P# 34%R 8/2016 -----PTA -.9PL# 2.97SCS# +.1DPR# 9.6%DCE#

MACE TYPE EVALUATION PTA -.12T# -.20UDC# -.51FLC# 15%R 8/2016



CTPI

PTPT

+1354

99% Registered Holstein Ancestry (RHA-I)

PTPI

10/23/2014 FEMALE

BLK-J-RIDGE GABOR 2031 840003126629285 99%RHA-I +1647

BLACKJACK RIDGE DAIRY 7500 G LAWRENCE RD SANTA FE, TN 38482-3393 931/682-2221

PTA +676M# -9F# -1P# 36%R 8/2016 PTA +1.9PL# 2.97SCS# -.5DPR# 7.8%DCE# PTA +.61T# +.25UDC# +.22FLC# 31%R 8/2016

7-29-16 Fresh

8/16 3.3 2.8

m.E. 27,055

Bred 9-29-16 74011419

50K GTPI +1530G OPSAL FINLEY-ET USA 120780521 100%RHA-NA TV TL TY

GM 1/08 11/03/1997

 PTA
 +267M
 -18F
 +4F
 99%R
 8/

 PTA
 -125NM
 -.10%F
 -.02%P
 43%US

 PTA
 -1.3PL
 3.11SCS
 -.1DPR
 10.1%DCE
 +4P 99%R 8/2016 PTA +.67T +.29UDC -.82FLC 99%R 8/2016

+1448 JOHCAR CONVINCER GAMA-ET

USA 50038790 100%RHA-NA TV 4-02 88 EVVVV GMD 11/14/2000

 PTA
 +577M
 +0F
 +4P
 84%R
 8/PTA

 PTA
 -165NM
 -.08%F
 -.05%P

 PTA
 -3.3PL
 3.04SCS
 -3.3DPR
 8.9%DCE
 +0F +4P 84%R 8/2016

PTA +.70T -.56UDC +.79FLC 83%R 8/2016

AGE X DAYS MILK DCRM % FAT % PRT DCRC *** 2-00 2 305 30580 100 3.7 1139 2.8 856 100 365 36370 100 3.7 1359 2.9 1039 100

HD GTPI ----

+1982G

WILLOW-MARSH-CC GABOR-ET USA 60845420 100%RHA-NA TR TV TL TY TD 8-10 94 EEEE GM 8/13 12/08/2003

PTA +1740M +25P 99%R 8/2016 +4F PTA +266NM -.21%F -.10%P 60%US PTA +3.5PL 2.91SCS -.5DPR 6.3%DCE

PTA +1.41T +.94UDC +.38FLC 99%R 8/2016

PTPI +1325 BLK-J-RIDGE HB 58 1461 USA 72002712 99%RHA-I 11/17/2012

-26P 44%R 8/2016 -388M -21F PTA PTA -183NM -.02%F -.05%P PTA +.3PL 3.03SCS -.4DPR 9.3%DCE PTA -.19T# -.45UDC# +.06FLC# 24%R 8/2016

MR-BLK-J-RIDGE HB58-ET USA 140746558 100%RHA-NA 06/03/2009


PTA -609M -28F -26P 67%R
PTA -236NM -.02%F -.03%P100%US
PTA -1.0PL 3.05SCS -1.0DPR -26P 67%R 8/2016

PTA +.86T# +.04UDC#+1.03FLC# 46%R 8/2016 +1287 BLK-J-RIDGE SCULLY 173 USA 63853158 99%RHA-I

06/20/2007 2-04 76 GGFGG PTA -195M -24F PTA -150NM -.06%F -19P 56%R 8/2016

-.05%P PTA +.9PL 2.96SCS -.2DPR 8.7%DCE PTA -1.24T -.94UDC -.92FLC 48%R 8/2016

AGE X DAYS MILK DCRM % FAT % PRT DCRC * 2-00 3 305 20270 96 4.1 830 2.8 566 85 * 3-07 3 305 32070 93 4.1 1319 2.7 866 86 * 5-04 3 302 29500 85 3.2 939 2.5 746 79 LIFE 1657 132820 3.6 4835 2.7 3597



P5 PTPI

+1861

+1418

2034 10/25/2014 FEMALE

77K GTPI

PRT DCRC

PTPI

+1509

PTPI

+1336

+2284G

BLK-J-RIDGE NADEZM 2034 840003126629288 99%RHA-I

+5F# +1P# 28%R 8/2016

PTA -21M# PTA +2.0PL# 2.84SCS# +1.3DPR# 7.0%DCE#

PTA +.98T# +.78UDC# +.86FLC# 24%R 8/2016 Fresh 9-20-16

911b 3.6 2.8 No m.E.

GENERVATIONS EPIC-ET

BLACKJACK RIDGE DAIRY

7500 G LAWRENCE RD SANTA FE, TN 38482-3393

931/682-2221

CAN 11104016 100%RHA-NA TV TL TY TD 05/26/2010 GM 12/14

+24F

PTA +908M PTA +468NM -.03%F +.01%P 33%US PTA +6.0PL 2.81SCS +1.6DPR 6.7%DCE PTA +1.96T +1.64UDC +2.06FLC 99%R 8/2016

+29P 99%R '8/2016

50K GTPI JIMTOWN DESTRY NURTURE-RED +1921G

USA 69303477 99%RHA-I TY

10/11/2010 5-01 91 EEVVE

-3P 83%R 8/2016 PTA -681M +0F PTA +160NM +.10%F +.07%P PTA +2.2PL 2.83SCS +2.0DPR 6.3%DCE PTA +1.72T +1.66UDC +.56FLC 84%R 8/2016

*** 4-10 2 305 25790 95 4.7 1204 3.3 848 95

AGE X DAYS MILK DCRM % FAT % PRT DCRC
*** 2-00 2 305 22300 95 4.9 1098 3.2 718 95 365 26020 95 4.9 1276 3.3 856 95 P9 50K GTPI *** 3-08 2 305 25420 95 4.8 1210 3.4 865 95 +2292G 365 30040 95 4.9 1470 3.5 1053 95

JIMTOWN NADEEM-ET USA 70836300 99%RHA-I RC TY

08/03/2012 +20F +11P 78%R 8/2016 -55M PTA

PTA +470NM +.08%F +.05%P100%US PTA +6.7PL 2.64SCS +4.4DPR 5.6%DCE PTA +1.66T +1.60UDC +1.15FLC 78%R 8/2016

BLK-J-RIDGE HB 1 GOLD 854 USA 69404686 100%RHA-NA 08/26/2010

-10P# 33%R 8/2016 PTA +14M# -11F# PTA -2.8PL# 3.04SCS# -1.8DPR# 8.4%DCE# PTA +.29T# -.04UDC# +.57FLC# 17%R 8/2016

MR BLK-J-RIDGE GOLDWYN 1-ET USA 139891478 100%RHA-NA

PTPI 03/05/2007


PTA -141M -13F -13P 76%R 8/2016 PTA -111NM -.03%F -.03%P100%US PTA -1.3PL 3.04SCS -1.2DPR

PTA +.82T# +.60UDC# +.74FLC# 33%R 8/2016 BLK-J-RIDGE STORMATIC 13

USA 63331876 100%RHA-NA 09/12/2006

-8F -6P 54%R 8/2016 PTA +168M PTA -208NM -.05%F -.04%P PTA -4.2PL 3.04SCS -2.4DPR 9.1%DCE PTA -.24T# -.67UDC# +.40FLC# 34%R 8/2016

AGE X DAYS MILK DCRM % FAT % PRT DCRC * 2-02 3 305 29230 97 4.0 1165 2.6 764 88



P7 PTPI +1940

2035 10/27/2014 FEMALE

BLK-J-RIDGE DOORMAN 2035 840003126629289 93%RHA-I

no m.E

BLACKJACK RIDGE DAIRY 7500 G LAWRENCE RD SANTA FE, TN 38482-3393 931/682-2221

PTA +1M# +26F# +4P# 34%R 8/ PTA +1.5PL# 2.75SCS# -.7DPR# 5.6%DCE# +4P# 34%R 8/2016 PTA +1.63T#+1.12UDC# +.96FLC# 32%R 8/2016

DE-SU 521 BOOKEM-ET USA 66636657 99%RHA-I TR TV TL TY TD 6-07 88 EV+V GM 8/15 02/21/2009

66 16 3.5 3.1

Fresh 9-21-16

+48P 99%R 8/2016 +30F PTA +1311M PTA +550NM -.07%F +.03%P 49%US PTA +4.8PL 2.83SCS +.3DPR 3.8%DCE PTA +1.59T +1.10UDC +1.14FLC 99%R 8/2016

50K GTPI

VAL-BISSON SHOTTLE IMELDA-ET

10/25/2009

50K GTPI

+1722G

+1868G

50K GTPI

+2342G

CAN 106173432 100%RHA-NA CAN 04Y VG 89

-996M +18F -11P 88%R 8/2016 PTA

PTA +116NM +.21%F +.07%P
PTA +.8PL 2.66SCS -.3DPR 8.1%DCE

PTA +1.88T +1.68UDC +1.33FLC 86%R 8/2016

P9 50K GTPI

+2354G

VAL-BISSON DOORMAN-ET CAN 107281711 99%RHA-I TV TL TY TD

CAN 03Y VG 87

08/06/2011

+42F +25P 98%R 8/2016 -25M PTA

PTA +440NM +.16%F +.10%P 32%US

PTA +2.5PL 2.58SCS -.6DPR 5.8%DCE

PTA +3.54T +2.46UDC +2.23FLC 98%R 8/2016

+1530

BLK-J-RIDGE PLATO 1230 USA 71113558 87%RHA-NA

12/23/2011

PTA +27M# +10F# -17P# 39%R 8/2016 PTA +.5PL# 2.92SCS# -.7DPR# 5.4%DCE#

PTA -.29T# -.22UDC# -.31FLC# 30%R 8/2016

AGE X DAYS MILK DCRM % FAT % PRT DCRC

* 2-10 3 305 22450 94 4.2 936 2.8 638 87

BOMAZ POTTER PLATO-ET

USA 62297905 100%RHA-NA TR TV TL TY TD

PTPI 7-10 90 VEEE GM 12/11 07/18/2005

-5P 99%R 8/2016 +614M +31F PTA PTA +214NM +.03%F -.09%P 87%US

PTA +2.9PL 2.93SCS -3.0DPR 4.3%DCE PTA +.16T +.72UDC +.35FLC 98%R 8/2016

PTPI +1343 BLK-J-RIDGE 50 1467

USA 62729487 75%RHA-NA

06/09/2007

-28P 56%R 8/2016 ----PTA -561M -12F

PTA -223NM +.03%F -.04%P

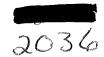
PTA -2.0PL 2.90SCS +1.6DPR 6.4%DCE PTA -.74T#-1.15UDC# -.96FLC# 20%R 8/2016

AGE X DAYS MILK DCRM % FAT % PRT DCRC

* 1-10 3 305 23690 96 3.8 900 2.7 636 85 * 2-10 3 305 27700 97 4.8 1327 2.6 720 88

* 5-07 3 305 28470 93 3.5 1010 2.6 740 85

LIFE 1684 139060 4.1 5675 2.7 3795



2036

96% Registered Holstein Ancestry (RHA-I)

P7 PTPI +1950

BLACKJACK RIDGE DAIRY

931/682-2221

10/27/2014 FEMALE

BLK-J-RIDGE DOORMAN 2036 840003126629290 96%RHA-I

7500 G LAWRENCE RD SANTA FE, TN 38482-3393

PTA -103M# +30F# +11P# 39%R 8/2016 PTA +2.4PL# 2.73SCS# -.8DPR# 8.1%DCE# PTA +1.34T# +.73UDC# +.80FLC# 32%R 8/2016

50K GTPI +2342G

Fresh 8-4-16

DE-SU 521 BOOKEM-ET USA 66636657 99%RHA-I TR TV TL TY TD 6-07 88 EV+V GM 8/15 02/21/2009

6016 2.7 3.2

+48P 99%R 8/2016 PTA +1311M +30F

m. E. 22,053

PTA +550NM -.07%F +.03%P 49%US PTA +4.8PL 2.83SCS +.3DPR 3.8%DCE PTA +1.59T +1.10UDC +1.14FLC 99%R 8/2016

50K GTPI +1868G

VAL-BISSON SHOTTLE IMELDA-ET CAN 106173432 100%RHA-NA

10/25/2009

CAN 04Y VG 89 PTA -996M +18F -11P 88%R 8/2016

PTA +116NM +.21%F +.07%P PTA +.8PL 2.66SCS -.3DPR 8.1%DCE

PTA +1.88T +1.68UDC +1.33FLC 86%R 8/2016

P9 50K GTPI

+2354G

VAL-BISSON DOORMAN-ET CAN 107281711 99%RHA-I TV TL TY TD CAN 03Y VG 87

08/06/2011

+25P 98%R 8/2016

PTA -25M +42F +25P 98%R 8/2 PTA +440NM +.16%F +.10%P 32%US PTA +2.5PL 2.58SCS -.6DPR 5.8%DCE PTA +2.5PL 2.58SCS -.6DPR 5.8%DCE O-BEE JURYMAN-ET
PTA +3.54T +2.46UDC +2.23FLC 98%R 8/2016 USA 131825509 100%RHA-NA TV TL TY

09/18/2001 PTPI +1540

BLK-J-RIDGE JURYMAN 587 USA 65984730 93%RHA-NA

04/29/2009

+34F +28P 99%R 8/2016 PTA +1034M PTA +145NM -.02%F -.01%P 67%US

+17F -4P 57%R 8/2016 +.09%F +.01%P PTA -180M +17F

PTA +.0PL 2.98SCS -3.2DPR 11.4%DCE PTA -.28T -.67UDC -.54FLC 98%R 8/2016

11/21/2005

PTA +84NM +.09%F +.01%P PTA +2.3PL 2.88SCS -1.0DPR 10.4%DCE

 PTA
 +2.3PL
 2.88SCS
 -1.0DPR
 10.4%DCE
 BLK-J-RIDGE STRAW LE

 PTA
 -.86T#-1.00UDC#
 -.64FLC#
 29%R
 8/2016
 USA
 62035035
 87%RHA-NA

BLK-J-RIDGE STRAW LEE 1435

PTPI +1276

50K GTPI


+1676G

AGE X DAYS MILK DCRM % FAT % PRT DCRC * 5-05 3 305 32780 94 4.3 1401 3.0 974 87 PTA -1144M -21F -31P 54%R 8/
LIFE 1438 113420 4.2 4795 3.0 3372 PTA -134NM +.08%F +.01%P

-31P 54%R 8/2016

PTA -1.43T#-1.33UDC# -.73FLC# 17%R 8/2016

AGE X DAYS MILK DCRM % FAT % PRT DCRC * 2-05 3 301 18070 97 4.8 864 3.1 566 90 * 3-05 3 94 8810 4.7 414 2.6 233



PTPI +1801

2037 10/28/2014 FEMALE

> 50K GTPI +1368G

> > +1461

BLK-J-RIDGE SUPER 2037 840003126629291 100%RHA-NA

BLACKJACK RIDGE DAIRY 7500 G LAWRENCE RD SANTA FE, TN 38482-3393 931/682-2221

2-08 85 +V+VV DOM

PTA +290M# -6F# +6P# 40%R 8/2016 PTA +3.0PL# 2.94SCS# +1.5DPR# 8.6%DCE# PTA +.87T# +.82UDC# -.04FLC# 33%R 8/2016

Fresh 8-4-16

m.E. 25,612

HD GTPI END-ROAD PVF BOLIVER-ET USA 123586443 100%RHA-NA TV TL TY TD 11-11 96 EEEE GM 8/09 11/27/1998

PTA +468M +19F +20P 99%R PTA +183NM +.00%F +.02%P 52%US +20P 99%R 8/2016 PTA +1.4PL 3.01SCS -1.2DPR 7.7%DCE PTA +.18T +.38UDC -.93FLC 99%R 8/2016

+1784G CHARLESDALE SWEET STAR USA 133701030 100%RHA-NA 10/28/2000

PTA +518M +10F +14P 85%R 8/2016 PTA +193NM -.03%F -.01%P PTA +3.3PL 2.94SCS +2.0DPR 6.8%DCE

PTA -.58T -1.02UDC -.34FLC 85%R 8/2016 AGE X DAYS MILK DCRM % FAT % PRT DCRC

** 1-10 3 305 28080 94 3.4 943 3.1 880 94 365 33740 94 3.3 1106 3.1 1058 94 HD GTPI ** 4-02 2 305 25050 100 3.4 847 3.0 749 100 365 29250 100 3.4 991 3.0 883 100 +2110G

CHARLESDALE SUPERSTITION-ET USA 62065919 100%RHA-NA TR TV TL TY TD GM 8/14 12/29/2004

LIFE 1391 105450 3.3 3519 3.2 3390 _____

PTA +1121M -10F +29P 99%R 8/2016 PTA +365NM -.18%F -.02%P 42%US PTA +5.7PL 2.72SCS +3.5DPR 7.1%DCE

WILCOXVIEW JASPER-ET USA 128620869 100%RHA-NA TV TL TD PTA +.87T +1.06UDC +.23FLC 99%R 8/2016 PTPI 06/05/1999

+1476 BLK-J-RIDGE JASPER 432 USA 65984575 100%RHA-NA 09/20/2008 4-07 90 EEEVE

-18P 59%R 8/2016 PTA -542M -2F PTA -108NM +.07%F -.01%P PTA +.2PL 3.16SCS -.6DPR 10.0%DCE

PTA +.86T# +.57UDC# -.31FLC# 33%R 8/2016

AGE X DAYS MILK DCRM % FAT % PRT DCRC

* 2-02 3 305 23900 96 4.6 1092 3.0 725 89 PTA -404M -20F -14P 62%R 8/

* 01 3 171 20590 3.7 771 2.7 562 PTA -81NM -.02%F -.01%P

* 0 4045 2.9 2975 PTA +1.0PL 3.05SCS +.7DPR 8.5%DCE

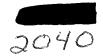
PTA -826M +10F -27P 99%R 87 PTA -244NM +.15%F -.01%P 16%US PTA -2.3PL 3.16SCS -3.2DPR 11.8%DCE -27P 99%R 8/2016 PTA +1.87T +1.09UDC -.03FLC 99%R 8/2016

MATS-UNO DURHAM 672 USA 62046283 100%RHA-NA

_____PTA -.16T# +.04UDC# -.58FLC# 33%R 8/2016 AGE X DAYS MILK DCRM % FAT %

* 1-11 3 305 18710 98 3.9 724 2.7 514 91 764 92 * 3-08 3 305 27480 97 4.4 1201 2.8 * 4-09 3 294 25750 97 5.1 1320 2.8 718 90 * 5-08 3 305 29430 97 4.8 1416 2.9 845 89 * 8-00 3 305 18700 91 3.7 697 2.7 508 84 LIFE 2284 176020 4.3 7643 2.8 4914

-14P 62%R 8/2016



P5 PTPI

+1848

2040 10/29/2014 FEMALE

BLK-J-RIDGE ROCKYMAN 2040 840003126629294 100%RHA-NA

BLACKJACK RIDGE DAIRY 7500 G LAWRENCE RD SANTA FE, TN 38482-3393

931/682-2221

+22F# +11P# 30%R 8/2016 PTA +175M# PTA +.1PL# 2.88SCS# -.2DPR# 7.1%DCE# PTA +.88T# +.82UDC# +.75FLC# 28%R 8/2016

DA-SO-BURN ALTASONIC-ET

50K GTPI +2060G

8316 4.1 3.2 m.E. 26,459

Fresh 8-12-16

USA 68972296 100%RHA-NA TV TL TY TD 06/23/2010

PTA +379M +10P 98%R 8/2016 ~9F PTA +254NM -.09%F -.01%P 52%US PTA +2.5PL 2.63SCS +4.2DPR 5.6%DCE

PTA +.80T +1.72UDC +1.28FLC 94%R 8/2016

50K GTPI +2031G

50K GTPI

+1615G

MISTY SPRINGS SHASTA-ET CAN 11025206 100%RHA-NA 09/09/2010

PTA -82M +48F +18P 84%R 8/2016

PTA +300NM +.19%F +.08%P PTA +.6PL 3.00SCS +.3DPR 7.4%DCE PTA +1.44T +1.43UDC +.42FLC 80%R 8/2016

P7 50K GTPI

+2063G

+1638

ARDROSS ROCKYMAN-ET CAN 11565284 100%RHA-NA TR TV TL TY TD

06/01/2012

+15P 79%R 8/2016 -160M +27F PTA

PTA +258NM +.12%F +.07%P100%US

PTA +.3PL 2.82SCS +1.7DPR 5.5%DCE

PTA +1.39T +1.61UDC +1.33FLC 77%R 8/2016

HORNLAND UALL-EL USA 134154363 100%RHA-NA TV TL TY 12/01/2002 PTPI

HORNLAND JAYZ-ET

BLK-J-RIDGE JAYZ 551 USA 65984694 100%RHA-NA

PTA +510M#

03/08/2009

+7P# 40%R 8/2016 +17F#

PTA -.1PL# 2.93SCS# -2.0DPR# 8.6%DCE#

PTA +.36T# +.02UDC# +.16FLC# 33%R 8/2016

FAT % PRT DCRC AGE X DAYS MILK DCRM %

2-00 3 305 27400 91 3.6 991 2.8 771 84 * 5-07 3 305 37330 94 3.5 1321 2.7 1018 87

LIFE 1539 161350 3.8 6111 2.7 4437

+0P 99%R 8/2016 +3F PTA +120M

PTA -50NM -.01%F -.01%P 35%US PTA -1.8PL 3.08SCS -2.9DPR 7.6%DCE

PTA +1.58T +1.03UDC +1.30FLC 99%R 8/2016

PTPI BLK-J-RIDGE MARION 70 +1663 USA 63331933 100%RHA-NA

11/04/2006

PTA +899M +30F +14P PTA +177NM -.01%F -.05%P +30F +14P 60%R 8/2016

-PTA +1.7PL 2.78SCS -1.1DPR 9.5%DCE

PTA -.87T#-1.00UDC# -.99FLC# 34%R 8/2016

AGE X DAYS MILK DCRM % FAT % PRT DCRC * 2-04 3 274 23950 96 4.5 1086 3.0 711 85 * 3-03 3 305 28780 97 4.7 1358 2.9 825 89

LIFE 1198 108580 4.3 4715 3.0 3238



P7 PTPI

2043 11/05/2014 FEMALE

50K GTPI

+1917G

+1947G

50K GTPI

+1869G

PTPI

BLK-J-RIDGE JETT AIR 2043 840003126629297 100%RHA-NA +1947

+1701

BLACKJACK RIDGE DAIRY 7500 G LAWRENCE RD SANTA FE, TN 38482-3393 931/682-2221

PTA +509M# +14F# +6P# 34%R 8/2016 PTA +2.5PL# 2.85SCS# +2.0DPR# 5.7%DCE# PTA +.75T# +.77UDC#+1.01FLC# 34%R 8/2016

Fresh 9-2-16

69 16 2.9 28

m.E 23,921

EMERALD-ACR-SA T-BAXTER USA 132973942 100%RHA-NA B/R TV TL TY TD 04/07/2002

 PTA
 +1207M
 +48F
 +14P
 99%R
 8/2016

 PTA
 +292NM
 +.01%F
 -.08%P
 19%US

 PTA
 +3.1PL
 3.05SCS
 -2.5DPR
 7.7%DCE

 PTA
 +.92T
 +.49UDC
 +1.02FLC
 99%R
 8/2016

 IMP GTPI

SILDAHL AIR MARSHALL USA 135514896 100%RHA-NA 6-00 91 EEVVE 2E DOM

06/14/2004

+30F +4P 77%R 8/2016 PTA +280M PTA +274NM +.07%F -.02%P PTA +2.6PL 2.60SCS +.9DPR 7.2%DCE PTA +.72T +.64UDC +.67FLC 76%R 8/2016

AGE X DAYS MILK DCRM % FAT % PRT DCRC
*** 2-01 2 365 27350 99 3.9 1074 3.1 849 99 *** 3-06 2 305 29800 100 4.1 1227 2.9 879 100 50K GTPI 365 32820 100 4.1 1227 2.0 1100 OK GTPI 365 32820 100 4.1 1354 3.0 980 100 +2188G *** 4-10 2 365 37660 99 3.7 1380 2.8 1057 99

LIFE 1528 120210 3.9 4743 3.0 3605

SILDAHL JETT AIR-ET USA 138974820 100%RHA-NA B/R TY GM 8/14 12/28/2007

+32F +4P 99%R 8/2016 +786M PTA +421NM +.01%F -.07%P 33%US

PTA +4.7PL 2.77SCS +2.6DPR 4.5%DCE PTA +1.69T +1.40UDC +2.17FLC 98%R 8/2016

BLK-J-RIDGE FOCUS 1140 USA 70759388 100%RHA-NA 09/24/2011

PTA +231M# -5F# +8P# 35%R 8/2016 PTA +.2PL# 2.93SCS# +1.3DPR# 6.9%DCE# PTA -.19T# +.14UDC# -.16FLC# 36%R 8/2016

AGE X DAYS MILK DCRM % FAT % PRT DCRC 2-03 75 GGF+F * 3-01 3 255 26110 3.5 908 3.1 805

RALMA FOCUS-ET RALMA FOCUS-E1 USA 52357952 100%RHA-NA BY TV TL TD PTPI 7-05 88 EEEG GM 4/11 06/07/2004

USA 68578299 100%RHA-NA

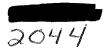
+6P 99%R 8/2016 +0F PTA +368M PTA +211NM -.05%F -.02%P 19%US

PTA +2.4PL 2.75SCS +3.4DPR 5.1%DCE PTA -.08T +.36UDC -.53FLC 97%R 8/2016 BLK-J-RIDGE SIDNEY 704 +1531

908 3.1 803 PTA +93M# -9F# +9P# 41%R 8/2016 PTA -2.1PL# 3.10SCS# -.8DPR# 8.6%DCE# PTA -.30T -.09UDC +.22FLC 45%R 8/2016

> AGE X DAYS MILK DCRM % FAT % PRT DCRC * 5-06 3 305 30930 97 3.5 1093 3.1 964 89 LIFE 1217 111320 3.9 4338 3.2 3536

11/11/2009



PTPI

+1718

99% Registered Holstein Ancestry (RHA-NA)

P8 PTPI

BLK-J-RIDGE JETT AIR 2044 840003126629298 99%RHA-NA +2022

+1850

2044 11/06/2014 FEMALE

BLACKJACK RIDGE DAIRY 7500 G LAWRENCE RD SANTA FE, TN 38482-3393 931/682-2221

PTA +952M# +20F# +12P# 34%R 8/2016 PTA +3.7PL# 2.86SCS# +1.0DPR# 5.9%DCE# PTA +1.29T# +.92UDC#+1.01FLC# 33%R 8/2016

Fresh 9-16-16

8616 3.8 2.5

SILDAHL JETT AIR-ET

USA 138974820 100%RHA-NA B/R TY

GM 8/14 12/28/2007 PTA +786M +32F +4P 99%R 8/2016

PTA +421NM +.01%F -.07%P 33%US PTA +4.7PL 2.77SCS +2.6DPR 4.5%DCE PTA +1.69T +1.40UDC +2.17FLC 98%R 8/2016

BLK-J-RIDGE GABOR 1219 USA 71113547 99%RHA-NA 12/12/2011

+7F# +19P# 35%R 8/2016 PTA +1117M# PTA +2.6PL# 2.95SCS# -.6DPR# 7.3%DCE# PTA +.89T# +.44UDC# -.16FLC# 34%R 8/2016

AGE X DAYS MILK DCRM % FAT % PRT DCRC * 2-10 3 305 35860 95 3.3 1196 2.6 937 88

50K GTPI +1917G EMERALD-ACR-SA T-BAXTER USA 132973942 100%RHA-NA B/R TV TL TY TD 04/07/2002

PTA +1207M +48F +14P 99%R 8/2016 PTA +292NM +.01%F -.08%P 19%US PTA +3.1PL 3.05SCS -2.5DPR 7.7%DCE PTA +.92T +.49UDC +1.02FLC 99%R 8/2016 IMP GTPI

SILDAHL AIR MARSHALL USA 135514896 100%RHA-NA 06/14/2004 6-00 91 EEVVE 2E DOM

+4P 77%R 8/2016

PTA +280M +30F +4P 77%R 8/ PTA +274NM +.07%F -.02%P PTA +2.6PL 2.60SCS +.9DPR 7.2%DCE PTA +.72T +.64UDC +.67FLC 76%R 8/2016

AGE X DAYS MILK DCRM % FAT % PRT DCRC *** 3-06 2 305 2/350 99 3.9 1074 3.1 849 99 *** 3-06 2 305 29800 100 4.1 1227 2.9 879 100 50K GTPI 365 32820 100 4.1 1324 2.2 *** 2-01 2 365 27350 99 3.9 1074 3.1 849 99 0K GTPI 365 32820 100 4.1 1354 3.0 980 100 +2188G *** 4-10 2 365 37660 99 3.7 1380 2.8 1057 99

LIFE 1528 120210 3.9 4743 3.0 3605

HD GTPT WILLOW-MARSH-CC GABOR-ET USA 60845420 100%RHA-NA TR TV TL TY TD PTPI 8-10 94 EEEE GM 8/13 12/08/2003

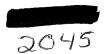
PTA +1740M +4F +25P 99%R 8/2016 PTA +266NM -.21%F -.10%P 60%US PTA +3.5PL 2.91SCS -.5DPR 6.3%DCE PTA +1.41T +.94UDC +.38FLC 99%R 8/2016

BLK-J-RIDGE PLANET 740 USA 68578335 98%RHA-NA 12/05/2009

PTA +1.6PL# 2.98SCS# -.6DPR# 8.3%DCE# PTA +.36T# -.07UDC# -.69FLC# 36%R 8/2016

2616017

AGE X DAYS MILK DCRM % FAT % PRT DCRC * 4-10 3 305 21070 94 3.6 762 2.9 613 87



PTPI +1288

100% Registered Holstein Ancestry (RHA-NA)

P8 PTPI

BLK-J-RIDGE BARNABY 2045 840003126629299 100%RHA-NA +2020

2045 11/07/2014 FEMALE

BLACKJACK RIDGE DAIRY 7500 G LAWRENCE RD SANTA FE, TN 38482-3393 931/682-2221

PTA +445M# +19F# +14P# 30%R 8/2016 PTA +4.2PL# 2.76SCS# +1.3DPR# 7.3%DCE# PTA +.73T# +.85UDC# +.33FLC# 28%R 8/2016

Fresh 9-4-16 68 16 3.4 2.8

no m.E

50K GTPI SHEMA JEEVES CAMERON-ET +2063G USA 66747411 100%RHA-NA TV TL TY TD

03/18/2010

 PTA
 +158M
 +10F
 -4P
 99%R
 8.0

 PTA
 +330NM
 +.02%F
 -.03%P
 91%US

 PTA
 +5.1PL
 2.55SCS
 +2.6DPR
 7.5%DCE

 -4P 99%R 8/2016 PTA +1.15T +1.52UDC +1.52FLC 98%R 8/2016 50K GTPI

+2309G RICHMOND-FD S BARBARA-ET USA 69305043 100%RHA-NA TY

06/25/2010 6-03 88 VV+VE DOM

PTA +1334M +38F +26P 86%R 8/2016 PTA +512NM -.04%F -.05%P PTA +5.4PL 2.75SCS +1.8DPR 6.2%DCE PTA +1.80T +1.70UDC +1.19FLC 85%R 8/2016

AGE X DAYS MILK DCRM % FAT % PRT DCRC *** 2-04 3 365 33460 97 4.2 1401 3.0 1002 97

P9 50K GTPI +2342G

+1688

RICHMOND-FD JC BARNABY-ET USA 71637294 100%RHA-NA 07/07/2012

+18P 79%R 8/2016 +530M +36F PTA +557NM +.07%F +.01%P100%US

PTA +6.4PL 2.56SCS +3.5DPR 7.2%DCE PTA +1.33T +1.54UDC +1.20FLC 78%R 8/2016

BLK-J-RIDGE PLANET 772 USA 68578367 100%RHA-NA

01/23/2010

+9P# 39%R 8/2016 PTA +360M# +1F# PTA +1.9PL# 2.96SCS# -.9DPR# 7.4%DCE#

PTA +.12T# +.16UDC# -.54FLC# 32%R 8/2016

AGE X DAYS MILK DCRM % FAT % PRT DCRC

* 3-04 3 305 29480 93 3.8 1117 3.0 895 86 * 4-09 3 305 23270 95 3.8 893 3.1 729 88 PTA -903M

HD GTPI ENSENADA TABOO PLANET-ET +2081G USA 60597003 100%RHA-NA TR TV TL TY TD PTPI 4-11 90 EEVV GM 12/13 03/03/2003


PTA +1622M +46P 99%R 8/2016 +40F PTA +471NM -.07%F -.01%P 62%US PTA +5.1PL 3.04SCS -1.2DPR 6.8%DCE PTA +.58T +.34UDC -1.34FLC 99%R 8/2016

USA 64860218 100%RHA-NA 01/31/2008

BLK-J-RIDGE HARRIS 317

-38F -29P 58%R 8/2016 -PTA -256NM -.02%F -.01%P PTA -1.4PL 2.88SCS -.5DPR 7.9%DCE PTA -.34T# -.03UDC# +.27FLC# 30%R 8/2016

AGE X DAYS MILK DCRM % FAT % PRT DCRC * 1-11 3 305 23230 97 4.1 944 2.8 648 90 * 5-06 3 305 23860 89 3.7 888 2.6 631 81 LIFE 1540 111780 4.0 4474 2.9 3216



PTPT +1725M

2049 11/10/2014 FEMALE

BLK-J-RIDGE SHANE 2049 840003126629303 100%RHA-NA

BLACKJACK RIDGE DAIRY 7500 G LAWRENCE RD SANTA FE, TN 38482-3393 931/682-2221

PTA +274M# +21F# +9P# 30%R 8/2016 PTA -.4PL# 2.99SCS# -1.2DPR# 8.0%DCE# MACE TYPE EVALUATION PTA +.59T# +.26UDC# +.58FLC# 27%R 8/2016

LADYS-MANOR AUDEN-ET

50K GTPI +1757G

7816 3.8 2.7 m.E 26,711

Fresh 8-3-16

USA 133272606 100%RHA-NA TM TV TL TY 03/28/2002 +39P 98%R 8/2016 PTA +787M +55F

PTA +787M +55F +39P 98%R 8/
PTA +158NM +.09%F +.06%P100%US
PTA -3.0PL 3.03SCS -5.9DPR 7.8%DCE PTA +.12T +.05UDC +.64FLC 96%R 8/2016 50K GTPI +1920G

LADYS-MANOR RUBY D SHAWN-ET USA 62360741 100%RHA-NA TY 5-04 90 EEVVE GMD DOM

10/14/2005

PTA -278M +26F -6P 95%R 8/2016 PTA +205NM +.14%F +.01%P PTA +2.3PL 2.78SCS -1.0DPR 6.4%DCE

PTA +1.74T +1.77UDC +1.46FLC 95%R 8/2016

*** 1-10 2 305 25140 100 4.5 1123 3.3 833 95 365 29690 100 4.5 1324 3.3 986 95 50K GTPI *** 4-04 2 305 33440 100 4.7 1561 3.1 1033 95 +2009G 365 37920 100 4.8 1808 3.2 1208 95

LADYS-MANOR SHANE-ET USA 139681138 100%RHA-NA TV TL TY TD

12/26/2008

+25P 95%R 8/2016 PTA +640M +40F PTA +259NM +.06%F +.02%P100%US PTA +.4PL 2.86SCS -2.0DPR 6.6%DCE PTA +1.49T +1.02UDC +1.51FLC 93%R 8/2016

PTPI BLK-J-RIDGE TOYSTORY 9-ET +1478 USA 139891441 100%RHA-NA

AGE X DAYS MILK DCRM % FAT % PRT DCRC

PTPI BLK-J-RIDGE BELLE TOY 9 700 +1445M USA 68578295 100%RHA-NA 11/05/2009

PTA -188M# -3F# -11P# 33%R 8/2016 PTA -.8PL# 3.07SCS# +.2DPR# PTA -.11T# -.23UDC# +.08FLC# 32%R 8/2016

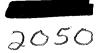
09/13/2007

PTA -93M# +1F# -7P# 23%R 8/2016 PTA -1.2PL# 3.11SCS# -.4DPR# 9.3%DCE# MACE TYPE EVALUATION PTA -.32T# -.50UDC# -.36FLC# 16%R 8/2016

PTPI +1416M BLK-J-RIDGE LHEROS 247 USA 64860148 100%RHA-NA 10/09/2007

+4F -2P 57%R 8/2016 PTA +2M PTA -107NM +.01%F -.01%P PTA -1.6PL 3.15SCS -1.0DPR 9.8%DCE MACE TYPE EVALUATION PTA -.52T# -.76UDC# -.80FLC# 33%R 8/2016

AGE X DAYS MILK DCRM % FAT % PRT DCRC * 2-00 3 305 26590 97 4.8 1289 3.0 789 90



PTPI

2050 11/11/2014 FEMALE

BLK-J-RIDGE HB161 2050 840003126629304 100%RHA-NA +1671

BLACKJACK RIDGE DAIRY 7500 G LAWRENCE RD SANTA FE, TN 38482-3393 931/682-2221

PTA +130M# +12F# +3P# 21%R 8/2016 PTA +.3PL# 2.93SCS# -1.2DPR# 8.5%DCE# PTA +.41T# +.08UDC# +.37FLC# 19%R 8/2016

Fresh 9-7-16

7416 3.3 2.6

no mie

50K GTPI +1880G BRAEDALE GOLDWYN

CAN 10705608 100%RHA-NA TV TL TY CAN 08Y GP 84 GM 12/11

01/03/2000

50K GTPI

PTPI +1636

+1917G

PTA -358M +13F +1P 99%R 8/2016 PTA +124NM +.10%F +.05%P 9%US PTA -.2PL 2.74SCS -.7DPR 6.1%DCE PTA +1.79T +1.51UDC +1.49FLC 99%R 8/2016

PTPI +1255 VT-POND-VIEW STM SOLITAIRE USA 133667253 100%RHA-NA

08/02/2002 5-02 90 EEVEV

-14F# -22P# 41%R 8/2016 PTA -720M# PTA -.7PL# 2.90SCS# +.3DPR#12.2%DCE# PTA -1.14T -1.88UDC -.07FLC 66%R 8/2016

AGE X DAYS MILK DCRM % FAT % PRT DCRC *** 2-09 2 305 21350 99 3.7 788 3.1 665 99 365 24550 100 3.8 930 3.2 779 100 *** 4-06 2 305 25550 99 4.1 1053 3.0 765 99 330 26840 100 4.1 1105 3.0 811 100 PTPT +1559 -----

VT-POND-VIEW GOLDWYN 161-ET USA 142354067 100%RHA-NA 10/02/2011

PTA -539M# -1F# -11P# 35%R 8/2016

PTA -.5PL# 2.82SCS# -.2DPR#

PTA +.33T# -.19UDC# +.71FLC# 41%R 8/2016

EMERALD-ACR-SA T-BAXTER PTPI USA 132973942 100%RHA-NA B/R TV TL TY TD 04/07/2002

BLK-J-RIDGE BAXTER 1332 USA 71503064 100%RHA-NA

07/14/2012

PTA +799M +24F +16P 49%R 8/2016 PTA +179NM -.02%F -.03%P PTA +1.1PL 3.04SCS -2.1DPR 7.8%DCE

PTA +.48T# +.34UDC# +.03FLC# 33%R 8/2016

 PTA
 +1207M
 +48F
 +14P
 99%R
 8/2016

 PTA
 +292NM
 +.01%F
 -.08%P
 19%US

 PTA
 +3.1PL
 3.05SCS
 -2.5DPR
 7.7%DCE

 PTA
 +.92T
 +.49UDC
 +1.02FLC
 99%R
 8/2016

BLK-J-RIDGE PLANET 707 USA 68578302 100%RHA-NA

11/12/2009

AGE X DAYS MILK DCRM % FAT % PRT DCRC * 2-03 3 305 24820 95 3.5 878 3.0 753 88

_____PTA +461M# +0F# +14P# 40%R 8/2016 PTA +.4PL# 3.14SCS# -.8DPR# 8.2%DCE# PTA +.03T# +.18UDC# -.96FLC# 34%R 8/2016

> AGE X DAYS MILK DCRM % FAT % PRT DCRC * 4-10 3 305 27940 91 3.5 966 3.0 835 84 LIFE 1389 111250 3.8 4243 3.0 3329



2054

HD GTPI +1923G

50K GTPI +1819G

PTPI

+1451

11/15/2014 FEMALE

100% Registered Holstein Ancestry (RHA-NA)

P7 PTPI +1964

CHRIS W. BEARD

6233 BEARD RD SANTA FE, TN 38482-3401

931/682-2220

PTA +500M# +30F# +20P# 34%R 8/2016 PTA +1.9PL# 2.81SCS# -.2DPR# 7.6%DCE#

PTA +.55T# +.68UDC# +.24FLC# 33%R 8/2016

Fresh 8-6-16

BLK-J-RIDGE MASSEY 2054

840003126629308 100%RHA-NA

7216 3.4 2.7

miE. 24,601

MASCOL-ET

DEU 578891748 100%RHA-NA TV TL

GM 4/11 07/13/2000

PTA +58M +29F +23P 99%R 8/2016 PTA +308NM +.10%F +.08%P 1%US PTA +2.3PL 2.78SCS +.6DPR 8.2%DCE

PTA -.22T -.30UDC +.00FLC 98%R 8/2016 50K GTPI +1839G

COYNE-FARMS YELENA CRI-ET USA 61376428 100%RHA-NA TV 2-08 85 +VV+V GMD DOM

08/20/2004

PTA +670M +11F +20P 94%R 8/2016 PTA +234NM -.05%F +.00%P PTA +2.8PL 2.85SCS +.2DPR 8.7%DCE

PTA -.32T +.06UDC +.19FLC 91%R 8/2016

AGE X DAYS MILK DCRM % FAT % PRT DCRC * 1-11 3 305 31610 102 3.6 1152 3.0 956 92 365 36930 102 3.6 1336 3.1 1129 92

50K GTPI ** 6-10 2 101 7250 3.4 245 2.6 191 +2288G -----

CO-OP BOSSIDE MASSEY-ET

USA 63026939 100%RHA-NA TV TL TY TD GM 12/14 02/05/2007

PTA +739M +44F +41P 99%R 8/2016

PTA +525NM +.06%F +.07%P 48%US PTA +3.2PL 2.65SCS +.4DPR 6.6%DCE

PTA +.88T +1.30UDC +.86FLC 99%R 8/2016

BLK-J-RIDGE CADET 1216 +1637

USA 71113544 100%RHA-NA 12/07/2011

-2P# 35%R 8/2016 PTA +260M# +16F# PTA +.5PL# 2.97SCS# -.8DPR# 8.5%DCE#

PTA +.21T# +.05UDC# -.38FLC# 34%R 8/2016

AGE X DAYS MILK DCRM % FAT % PRT DCRC * 2-11 3 305 31400 95 4.3 1342 3.0 938 88 * 3-10 3 90 9290 4.1 382 3.1 288

BY-MY BLITZ CADET-ET USA 60182858 100%RHA-NA TR TV TL TY TD

PTPI 5-09 91 EEEV 05/04/2002

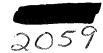
> PTA +715M +12F +2P 99%R 8/2016 PTA +177NM -.05%F -.07%P 81%US PTA +3.6PL 2.85SCS +.7DPR 7.1%DCE

> PTA +.34T +.48UDC -.73FLC 99%R 8/2016

BLK-J-RIDGE ONWARD 725 USA 68578320 100%RHA-NA

11/26/2009 PTA -195M# +19F# -6P# 40%R 8/2016

--PTA -2.7PL# 3.09SCS# -2.3DPR# 9.8%DCE# PTA +.07T# -.38UDC# -.02FLC# 36%R 8/2016



77K GTPI

+2056G

3K GTPI +1984G

PTPI

+1509

PTPI

+1295M

99% Registered Holstein Ancestry (RHA-I) THTT

+1394M

2059 11/19/2014 FEMALE

BLK-J-RIDGE CINEMA 2059 840003126629313 99%RHA-I +1765M BLACKJACK RIDGE DAIRY 7500 G LAWRENCE RD

SANTA FE, TN 38482-3393

931/682-2221

MACE YIELD EVALUATION PTA +178M# +10F# +4P# 29%R 8/2016 PTA +.5PL# 2.94SCS# +.1DPR# 6.8%DCE# PTA +.53T# +.55UDC# +.47FLC# 24%R 8/2016

Fresh 8-17-16

6316 3.0 3.2

m.E. 22,692

UFM-DUBS OLEGANT-ET

USA 62658255 100%RHA-NA TR TV TL TY TD

08/22/2006 6-02 93 EEVE +22P 99%R 8/2016 +7F

PTA +633M PTA +309NM -.06%F +.01%P 80%US PTA +2.8PL 3.02SCS +3.5DPR 3.3%DCE PTA +.38T +1.20UDC -.27FLC 98%R 8/2016

DIRT-ROAD SHOTLE CINDERELLA USA 65954121 99%RHA-I

6-10 90 EEVVV

11/16/2008

+6P 80%R 8/2016 +47F -346M PTA +284NM +.22%F +.06%P PTA +1.4PL 2.64SCS -.5DPR 7.5%DCE

PTA +1.43T +.66UDC +1.13FLC 83%R 8/2016

AGE X DAYS MILK DCRM % FAT % PRT DCRC

*** 2-03 2 305 31770 94 3.9 1233 3.1 998 94X

*** 4-01 2 305 34550 93 4.2 1454 3.3 1154 93

P8 77K GTPI *** 5-10 2 305 31520 95 4.3 1359 3.3 1053 95

+2124G LIFE 1570 148860 4.2 6324 3.5 5196

DIRT-ROAD OLEGANT CINEMA-ET USA 67681052 99%RHA-I TV TL TY TD 08/27/2012

+20P 79%R 8/2016

PTA +505M +40F +20P 79%R PTA +426NM +.08%F +.02%P100%US

PTA +3.5PL 2.76SCS +1.6DPR 4.5%DCE

PTA +.44T +.73UDC +.51FLC 79%R 8/2016

BLK-J-RIDGE HB 1 GOLD 849

USA 69404681 100%RHA-NA

08/21/2010 MACE YIELD EVALUATION

PTA -149M# -21F# -13P# 35%R 8/2016 PTA -2.5PL# 3.11SCS# -1.5DPR# 9.1%DCE#

PTA +.61T# +.36UDC# +.43FLC# 17%R 8/2016

MR BLK-J-RIDGE GOLDWYN 1-ET MR BLK-U-KIDOL USA 139891478 100%RHA-NA 03/05/200

03/05/2007

PTPI

PTA -141M -13F -13P 76%R 8/2016 PTA -111NM -.03%F -.03%P100%US PTA -1.3PL 3.04SCS -1.2DPR

PTA +.82T# +.60UDC# +.74FLC# 33%R 8/2016

MS BLK-J-RIDGE MODEST 80-ET

USA 63331943 100%RHA-NA

12/05/2006 MACE YIELD EVALUATION

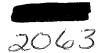
PTA -156M -28F -12P 62%R 8/2016 PTA -318NM -.08%F -.03%P

PTA -3.6PL 3.17SCS -1.7DPR 10.6%DCE

PTA +.39T# +.11UDC# +.12FLC# 33%R 8/2016

AGE X DAYS MILK DCRM % FAT % PRT DCRC * 2-02 3 305 18620 96 4.0 745 2.7 500 86 * 3-08 3 282 24320 97 4.2 1016 2.8 670 88

LIFE 1431 104150 4.1 4230 2.9 2989



HD GTPI

+1632G

PTPI

+1469

99% Registered Holstein Ancestry (RHA-NA)

P6 PTPI

+1898

+1549

11/20/2014 FEMALE

BLK-J-RIDGE LOCHINVAR 2063 840003126629317 99%RHA-NA

BLACKJACK RIDGE DAIRY 7500 G LAWRENCE RD

SANTA FE, TN 38482-3393

931/682-2221

+6P# 31%R 8/2016 PTA +381M# +14F# PTA +1.4PL# 3.01SCS# +1.0DPR# 7.4%DCE# PTA +1.52T#+1.02UDC#+1.03FLC# 27%R 8/2016

Fresh 9-12-16

7216 3.0 2.8

no m.E

50K GTPT AMIGHETTI NUMERO UNO-ET +2397G ITA 17990915143 100%RHA-NA TV TL TY TD

GM 8/15 07/15/2010

 PTA
 -372M
 +59F
 +3P
 99%R
 87

 PTA
 +541NM
 +.27%F
 +.05%P
 23%US

 PTA
 +5.3PL
 2.61SCS
 +3.1DPR
 5.9%DCE
 +3P 99%R 8/2016

PTA +2.46T +2.30UDC +1.64FLC 99%R 8/2016 50K GTPI

ROCKYMOUNTAIN SUPER LEITA-ET +2156G

CAN 10945258 100%RHA-NA CAN 02Y VG 85

09/02/2010

PTA +1085M +17F +23P 84%R 8/2016 PTA +391NM -.08%F -.04%P PTA +4.9PL 2.75SCS +1.3DPR 6.7%DCE PTA +1.73T +1.41UDC +1.21FLC 81%R 8/2016

AGE X DAYS MILK DCRM % FAT % PRT DCRC CAN 2-00 2 305 21243 4.2 890 2.8 599 4.0 1031 2.9 742 365 25613

P9 50K GTPI -----

ROCKYMOUNTAIN LOCHINVAR-ET +2246G

CAN 11445821 100%RHA-NA TR B/R TV TL TY TD 06/08/2012

PTA +340M +37F +9P 82%R 8/2016

PTA +410NM +.09%F +.00%P100%US

PTA +4.0PL 2.85SCS +2.5DPR 6.3%DCE

PTA +2.44T +2.05UDC +1.73FLC 78%R 8/2016

BLK-J-RIDGE SANCHEZ 1019 USA 70228872 99%RHA-NA

03/04/2011

+3P# 40%R 8/2016 PTA +422M# -10F#

PTA -1.3PL# 3.17SCS# -.5DPR# 8.5%DCE#

PTA +.59T# -.02UDC# +.33FLC# 29%R 8/2016

AGE X DAYS MILK DCRM % FAT % PRT DCRC

* 1-08 3 302 28800 87 3.1 902 2.8 792 80 * 3-08 3 305 38930 95 2.6 1007 2.7 1065 89 PTA +328M LIFE 952 103180 2.9 2981 2.7 2785

PTA +515M -16F +8P 99%R 8/
PTA -89NM -.13%F -.03%P 45%US
PTA -.8PL 3.20SCS -3.5DPR 6.8%DCE +8P 99%R 8/2016

PTA +2.04T +1.16UDC +1.84FLC 99%R 8/2016

BLK-J-RIDGE 50 146 USA 63853131 99%RHA-NA

GEN-MARK STMATIC SANCHEZ

PTPI 6-07 94 EEEE 04/18/2003

USA 134422312 100%RHA-NA TR TV TL TY TD

04/05/2007 -4F-2P 60%R 8/2016

PTA -92NM -.06%F -.04%P -PTA -1.8PL 3.13SCS +2.6DPR 10.1%DCE

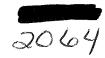
PTA -.86T#-1.19UDC#-1.18FLC# 18%R 8/2016

AGE X DAYS MILK DCRM % FAT % PRT DCRC * 1-11 3 305 22160 96 3.8 835 2.9 632 85

* 2-11 3 301 27410 97 4.5 1233 2.7 737 89 * 3-10 3 278 30810 91 3.7 1141 3.0 922 84

* 3-10 3 278 30810 91 3.7 1141 3.0 922 84 * 5-08 3 305 34970 87 3.2 1112 2.6 909 81

LIFE 1790 168990 3.7 6221 2.8 4676



50K GTPI

+1735G

HD GTPI

PTPI +1295M

+2081G

100% Registered Holstein Ancestry (RHA-NA)

PTPI

BLK-J-RIDGE HB227 2064 840003126629318 100%RHA-NA +1650

2064 11/23/2014 FEMALE

BLACKJACK RIDGE DAIRY 7500 G LAWRENCE RD SANTA FE, TN 38482-3393 931/682-2221

+1F# +5P# 23%R 8/2016 PTA +469M# PTA +.4PL# 3.03SCS# +.0DPR# 8.8%DCE# PTA +.22T# +.17UDC# -.14FLC# 17%R 8/2016

Fresh 8-17-16

6016 3.0 25

M.E. 21,551

HENKESEEN EMPHASIS-ET

USA 61855137 100%RHA-NA TR TV TL TY TD 7-11 90 EEEV 11/22/2004

-15P 99%R 8/2016 +18M -32F PTA PTA +36NM -.12%F -.06%P 77%US PTA +1.9PL 2.80SCS +1.1DPR 7.2%DCE PTA +1.17T +1.99UDC +2.19FLC 99%R 8/2016

CTPI ± 1384 BLK-J-RIDGE 50 151 USA 63853136 100%RHA-NA

04/14/2007 2-06 72 GFFFF

+0F -6P 56%R 8/2016 PTA +202M PTA -90NM -.03%F -.04%P PTA -.8PL 2.98SCS +1.0DPR 10.6%DCE

PTA -.8PL 2.98SCS +1.0DPR 10.6%DUL PTA -1.26T -1.80UDC -1.52FLC 42%R 8/2016

AGE X DAYS MILK DCRM % FAT % PRT DCRC
* 2-00 3 305 24890 96 4.0 994 2.7 672 85
* 3-02 3 305 33150 97 4.4 1451 2.7 891 88 PRT DCRC

LIFE 1661 162990 3.7 6084 2.7 4411 PTPT +1559 -----

BLK-J-RIDGE EMPHASIS HB227 USA 142781427 100%RHA-NA 08/01/2012

-16F# -11P# 39%R 8/2016 PTA +110M#

PTA +.6PL# 2.89SCS# +1.1DPR#

PTA -.05T# +.10UDC# +.34FLC# 35%R 8/2016

BLK-J-RIDGE PLANET 1363 USA 71503095 100%RHA-NA 08/11/2012

PTA +828M +17F +20P 53%R 8/2016 PTA +116NM -.05%F -.02%P PTA +.1PL 3.17SCS -1.1DPR 8.6%DCE

PTA +.49T# +.23UDC# -.61FLC# 33%R 8/2016

AGE X DAYS MILK DCRM % FAT % PRT DCRC * 2-03 3 282 26410 95 3.8 1004 2.9 763 88

+46P 99%R 8/2016 +40F PTA +1622M

ENSENADA TABOO PLANET-ET

PTPI USA 60597003 100%RHA-NA TR TV TL TY TD +1731 4-11 90 EEVV GM 12/13 03/03/2003

PTA +471NM -.07%F -.01%P 62%US
PTA +5.1PL 3.04SCS -1.2DPR 6.8%DCE
PTA +.58T +.34UDC -1.34FLC 99%R 8/2016

MS BLK-J-RIDGE MODEST 80-ET USA 63331943 100%RHA-NA

12/05/2006 MACE YIELD EVALUATION

PTA -318NM -.08%F -.03%P PTA -3.6PL 3.17SCS -1.7DPR 10.6%DCE

PTA +.39T# +.11UDC# +.12FLC# 33%R 8/2016

* 2-02 3 305 18620 96 4.0 745 2.7 500 86 * 3-08 3 282 24320 97 4.2 1016 2.8 670 88

LIFE 1431 104150 4.1 4230 2.9 2989



2077

77K GTPI

+1451G

50K GTPI

PTPI +1623

+2071G

99% Registered Holstein Ancestry (RHA-I)

12K GTPI

+1703G

12/03/2014 FEMALE

BLK-J-RIDGE HB217 2077 840003126629331 99%RHA-I

BLACKJACK RIDGE DAIRY 7500 G LAWRENCE RD

SANTA FE, TN 38482-3393 931/682-2221

+8P 74%R 8/2016 +547M +11F

PTA

+41NM -.03%F -.03%P -.2PL 3.06SCS +.5DPR 6.1%DCE +.31T -.49UDC +.34FLC 71%R 8/2016

Fresh 9-16-16 69 16 2.9 3.0

REGANCREST S BRAXTON-ET

USA 61898423 100%RHA-NA TR TV TL TY TD 5-09 95 EEEV 11/12/2005

PTA +1012M -12F +2P 99%R 8/2016

PTA -232NM -.18%F -.10%P 51%US PTA -3.2PL 3.06SCS -5.3DPR 6.8%DCE

PTA +2.59T +1.10UDC +1.47FLC 99%R 8/2016

PTPI BLK-J-RIDGE BLADE 534 +1474USA 65984677 100%RHA-NA

02/11/2009

PTA +447M# -20F# -5P# 41%R 8/2016 PTA -.3PL# 3.10SCS# -.3DPR# 7.9%DCE# PTA -.02T# +.06UDC# -.37FLC# 34%R 8/2016

AGE X DAYS MILK DCRM % FAT % PRT DCRC * 5-07 3 305 28980 92 2.7 770 2.6 759 85

LIFE 1460 138200 3.2 4375 2.6 3626 _____

PTPI +1460

+1943

BLK-J-RIDGE BRAXTON HB217 USA 142781418 100%RHA-NA 07/02/2012

-2P# 35%R 8/2016 PTA +730M# -16F#

PTA -1.8PL# 3.08SCS# -2.8DPR#

PTA +1.29T# +.58UDC# +.55FLC# 33%R 8/2016

WILMERS ALTABERLAGE PTPI NLD 443047659 97%RHA-I TV TL TY TD

BLK-J-RIDGE BERLAGE 1394

USA 71503126 98%RHA-I

09/09/2012

PTA +1004M +54F +28P 52%R 8/2016 PTA +368NM +.06%F -.01%P PTA +2.3PL 2.98SCS -1.2DPR 7.4%DCE

PTA -.17T# +.07UDC# -.06FLC# 32%R 8/2016

AGE X DAYS MILK DCRM % FAT % PRT DCRC

PTA +746M +60F

PTA +521NM +.12%F +.04%P 54%US
PTA +4.8PL 3.07SCS -.3DPR 6.7%DCE
PTA -.24T -.02UDC +.24FLC 92%R 8/2016

03/06/2006

BLK-J-RIDGE RUFFIAN 680 USA 68578275 100%RHA-NA

10/20/2009

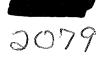
* 2-02 3 305 26740 96 3.9 1045 3.0 812 89

-----PTA +961M# +15F# +11P# 40%R 8/2016 PTA -1.1PL# 2.97SCS# -1.8DPR# 8.6%DCE# PTA -.09T# +.16UDC# -.35FLC# 34%R 8/2016

AGE X DAYS MILK DCRM % FAT % PRT DCRC

* 4-09 3 301 36430 88 3.3 1202 2.6 957 82 * 5-08 3 305 34980 97 3.2 1128 2.9 1023 88 LIFE 1544 151620 3.5 5235 2.8 4220

+34P 99%R 8/2016



P8 12K GTPI

+2001G

12/05/2014 FEMALE

50K GTPI

+1530G

CTPT +1448

+1825G

PTPT

+1566

BLK-J-RIDGE GABOR 2079 840003126629333 100%RHA-NA

MADISON GARVIN 7500 GORDON LAWRENCE RD SANTA FE, TN 38482-3393

931/682-2244

+12P 77%R 8/2016 PTA +751M +8F

PTA +253NM -.07%F -.04%P PTA +3.1PL 2.81SCS +.5DPR 6.2%DCE

PTA +1.59T +1.27UDC +1.47FLC 74%R 8/2016

Fresh 9-8-16

6316 3.0 2.9

no m.E.

OPSAL FINLEY-ET

USA 120780521 100%RHA-NA TV TL TY GM 1/08 11/03/1997

+4P 99%R 8/2016 PTA +267M -18F PTA -125NM -.10%F -.02%P 43%US

PTA -1.3PL 3.11SCS -.1DPR 10.1%DCE PTA +.67T +.29UDC -.82FLC 99%R 8/2016

JOHCAR CONVINCER GAMA-ET USA 50038790 100%RHA-NA TV

4-02 88 EVVVV GMD

11/14/2000

PTA +577M +0F +4P 84%R 8/2016

PTA -165NM -.08%F -.05%P

PTA -3.3PL 3.04SCS -3.3DPR 8.9%DCE

PTA +.70T -.56UDC +.79FLC 83%R 8/2016

AGE X DAYS MILK DCRM % FAT % PRT DCRC
*** 2-00 2 305 30580 100 3.7 1139 2.8 856 100
365 36370 100 3.7 1359 2.9 1039 100

HD GTPI -----+1982G

+1801

WILLOW-MARSH-CC GABOR-ET USA 60845420 100%RHA-NA TR TV TL TY TD

8-10 94 EEEE GM 8/13 12/08/2003

+4F +25P 99%R 8/2016 PTA +1740M

PTA +266NM -.21%F -.10%P 60%US

PTA +3.5PL 2.91SCS -.5DPR 6.3%DCE

PTA +1.41T +.94UDC +.38FLC 99%R 8/2016

BLK-J-RIDGE COLTEN 1468 USA 72002719 100%RHA-NA

11/24/2012

-208M +14F +95NM +.08%F +2P 48%R 8/2016 PTA

+95NM +.08%F +.03%P -.1PL 2.89SCS -.5DPR 7.7%DCE PTA

PTA +1.63T# +.95UDC#+1.30FLC# 31%R 8/2016

P5 50K GTPI

MR CHASSITY ATWOD COLTEN-ET

USA 70476839 100%RHA-NA

02/20/2011 PTPI 2-02 90 EVEV

> +7P 80%R 8/2016 PTA +112M +32F

PTA +68NM +.11%F +.01%P100%US

PTA -1.3PL 2.99SCS -1.8DPR

PTA +2.20T +1.24UDC +1.46FLC 80%R 8/2016

PLAIN-O GOLDWYN KAT-ET

USA 69745966 100%RHA-NA

3-08 86 VV+VV

10/20/2010

PTA -659M# -16F# -13P# 46%R 8/2016 PTA -.9PL# 2.89SCS# -.4DPR# 7.9%DCE#

PTA +1.05T# +.66UDC#+1.13FLC# 45%R 8/2016

AGE X DAYS MILK DCRM % FAT % PRT DCRC

* 2-01 3 305 24620 86 3.8 944 2.9 709 80 * 4-03 3 305 32300 97 2.9 942 2.8 920 90 LIFE 1111 100670 3.7 3710 2.9 2917



P7 PTPI

BLK-J-RIDGE UGGERNAUT 2091 840003126629345 99%RHA-I

+1963

2091 12/15/2014 FEMALE

BLACKJACK RIDGE DAIRY 7500 G LAWRENCE RD SANTA FE, TN 38482-3393 931/682-2221

PTA +16M# +23F# +16P# 33%R 8/2016 PTA +2.6PL# 2.93SCS# +.7DPR# 7.4%DCE# PTA +.97T# +.55UDC# +.86FLC# 28%R 8/2016

Fresh 9-19-16

7216 3.1 2.9

no m.E

GENERVATIONS EPIC-ET

CAN 11104016 100%RHA-NA TV TL TY TD GM 12/14 05/26/2010

 PTA
 +908M
 +24F
 +29P
 99%R
 8,

 PTA
 +468NM
 -.03%F
 +.01%P
 33%US

 PTA
 +6.0PL
 2.81SCS
 +1.6DPR
 6.7%DCE
 +29P 99%R 8/2016 PTA +1.96T +1.64UDC +2.06FLC 99%R 8/2016

BENNER PLANET JAKOVA-ET CAN 9989189 100%RHA-NA CAN 02Y GP 83

07/31/2009

+2148G

HD GTPI

+1664G

PTPI

+1483

77K GTPI +2284G

PTA +519M +65F +41P 87%R 8/2016 PTA +445NM +.17%F +.09%P PTA +2.5PL 3.00SCS -.7DPR 7.9%DCE PTA +1.14T +.17UDC +.29FLC 81%R 8/2016

AGE X DAYS MILK DCRM % FAT % PRT DCRC CAN 2-00 2 305 28157 5.3 1505 3.5 998 365 33468 5.5 1840 3.5 1183

P9 50K GTPI -----+2302G

+1618

DONNANDALE JUGGERNAUT-ET CAN 11458020 100%RHA-NA TV TL TY TD

07/08/2012

+32P 79%R 8/2016 PTA +465M +41F PTA +490NM +.0%F +.06%P100%US
PTA +5.2PL 2.87SCS +1.5DPR 6.9%DCE PENN-ENGLAND GARRISON-ET
PTA +2.01T +1.42UDC +1.23FLC 78%R 8/2016 USA 60000320 100%RHA-NA TV TL TY

BLK-J-RIDGE GARRISON 1428

USA 72002679 99%RHA-I 10/18/2012

-1P 51%R 8/2016 +4F PTA -434M

PTA +36NM +.08%F +.05%P
PTA +.0PL 2.98SCS -.2DPR 7.8%DCE
PTA -.08T# -.32UDC# +.48FLC# 32%R 8/2016

AGE X DAYS MILK DCRM % FAT % PRT DCRC * 2-01 3 305 25480 96 3.5 896 3.1 796 89 PTA -547M# -7F# -11P# 39%R 8/2016

+9F +3P 99%R 8/2016 PTA -100M

PTPI 8-03 91 EEVV GM 1/08 06/19/2000

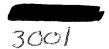
PTA +15NM +.05%F +.02%P 30%US PTA -1.2PL 3.27SCS -.4DPR 7.7%DCE PTA +.36T +.09UDC +1.25FLC 99%R 8/2016

BLK-J-RIDGE CARPENTER 936 USA 69828052 99%RHA-I

11/10/2010

_____PTA +.1PL# 2.82SCS# +.6DPR# 8.5%DCE# PTA -.51T# -.73UDC# -.30FLC# 29%R 8/2016

* 3-09 3 293 22700 90 4.6 1035 3.3 742 83 * 4-08 3 276 20800 97 4.2 882 3.3 694 86



PTPT +1275C

3001 12/28/2011 FEMALE

WINTERFIELD RL ELENA 840003009035919 100%RHA-NA RC

CONVERTED YIELD EVALUATION

MADISON GARVIN 7500 GORDON LAWRENCE RD SANTA FE, TN 38482-3393

931/682-2244

PTA -457M# -25F# -16P# 39%R 8/2016 PTA -2.9PL# 3.19SCS# -1.7DPR#10.0%DCE#

PTA +.33T# +.24UDC# -.07FLC# 37%R 8/2016

AGE X DAYS MILK DCRM % FAT % PRT DCRC

50K GTPT +1368G

* 3-07 3 305 23980 98 3.5 847 3.2 756 87 LADINO PARK TALENT-IMP-ET -----AUS 930377 100%RHA-NA RC TV TL 03/31/1998 Fresh 7-31-16

100 lb 3,4 3.0

2-4 26,730 2.9 2.8 3-7 23,978 3.5 3.2

Bred 9-29.16 200H02770

PTA -557M -44F -9P 99%R 8, PTA -202NM -.09%F +.03%P 13%US PTA +1.2PL 3.29SCS -3.0DPR 11.4%DCE -9P 99%R 8/2016

PTA +1.11T +1.25UDC +.32FLC 99%R 8/2016

TMP GTPT +1321G

FRADON RUDOLPH JODIE-ET CAN 6979772 100%RHA-NA RC

CAN EX 2E

03/21/1998

PTA -610M -19F -27P 84%R 8/2016 PTA -253NM +.01%F -.03%P PTA -1.0PL 3.10SCS +.8DPR 10.3%DCE PTA +.11T -.48UDC -.61FLC 83%R 8/2016

AGE X DAYS MILK DCRM % FAT % PRT DCRC CAN 2-02 2 330 23170 4.0 926 3.1 719

CAN 3-02 2 365 28898 3.4 970 3.2 930

50K GTPI CAN 4-03 2 365 33237 4.4 1479 3.0 1006

+1327G CAN 6-05 2 365 29725 3.8 1127 2.9 872

LIFE 1734 132950 3.9 5247 3.0 4051

FRADON REDLINER-RED-ET CAN 7528698 100%RHA-NA TV TL EX 91 04/01/2005 -----

CONVERTED YIELD EVALUATION

PTA -248M -38F -8F 99%R 8/2016 PTA -306NM -.11%F +.00%P 48%US PTA -2.0PL 3.20SCS -2.2DPR 8.5%DCE

PTA +.90T +.65UDC -.31FLC 99%R 8/2016

PURSUIT SEPTEMBER STORM-ET
D16 CAN 6820564 100%RHA-NA RC TV TL TY

PTA +1.02T +.56UDC +2.10FLC 99%R 8/2016

+1532G

50K GTPI

CTPI CAN EX GM 2/07 09/03/1997 MS EBONY-ET +1226 PTA -461M +20F -20P 99%R 8/2016 PTA -120NM +.14%F -.02%P 12%US PTA -2.9PL 2.95SCS -2.2DPR 10.7%DCE

USA 137454145 100%RHA-NA 6-04 88 VEV+E 03/09/2006

PTA -665M -12F -24P 55%R 8/2016 PTA -321NM +.05%F -.01%P PTA -3.8PL 3.18SCS -1.2DPR 11.4%DCE

PTA -.24T -.18UDC +.17FLC 48%R 8/2016

COMBINATION JED ERICA CAN 6943899 100%RHA-NA B/R CTPI +1116

12-08 94 EEEVE 4E 02/06/1998 AGE X DAYS MILK DCRM % FAT % PRT DCRC
*** 2-08 2 305 22470 95 4.2 934 3.1 694 95 PTA -878M -43F -24P 68%R 8/2016

343 24530 95 4.2 1037 3.1 771 95 PTA -413NM -.04%F +.01%P

*** 3-09 2 305 26150 94 4.2 1102 3.0 783 94 PTA -2.2PL 3.20SCS +.0DPR 12.6%DCE

365 28720 94 4.3 1235 3.1 881 94 PTA -.69T -.62UDC -.46FLC 54%R 8/2016

AGE X DAYS MILK DCRM % FAT % PRT DCRC * 4-11 2 305 31020 91 3.6 1115 3.1 956 91 * 6-05 2 305 35930 93 3.6 1301 3.0 1087 93 365 41920 93 3.6 1492 3.0 1277 93 *** 10-04 2 305 26370 94 3.7 970 3.0 785 94 365 30180 94 3.7 1116 3.0 915 94

LIFE 1093 107980 3.6 3905 3.1 3324