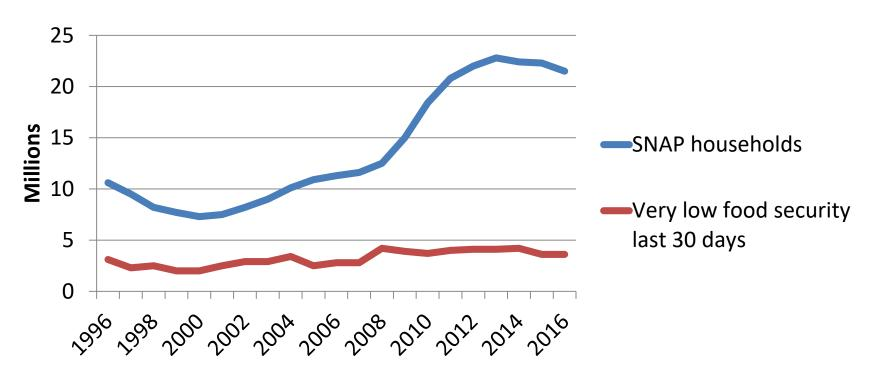
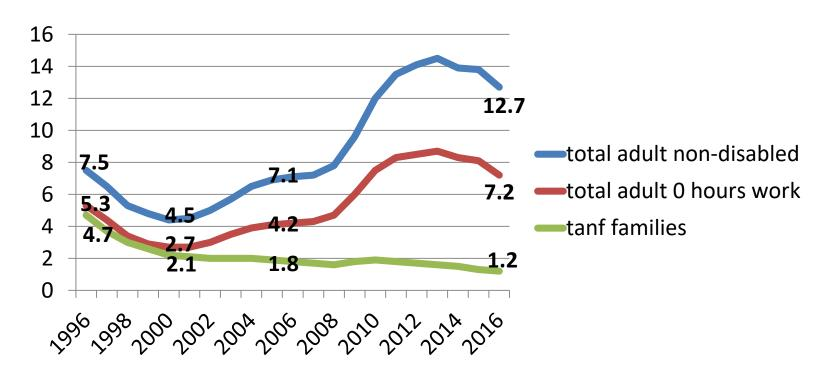


Numbers of households experiencing food insecurity is unrelated to the prevalence of SNAP benefit receipt



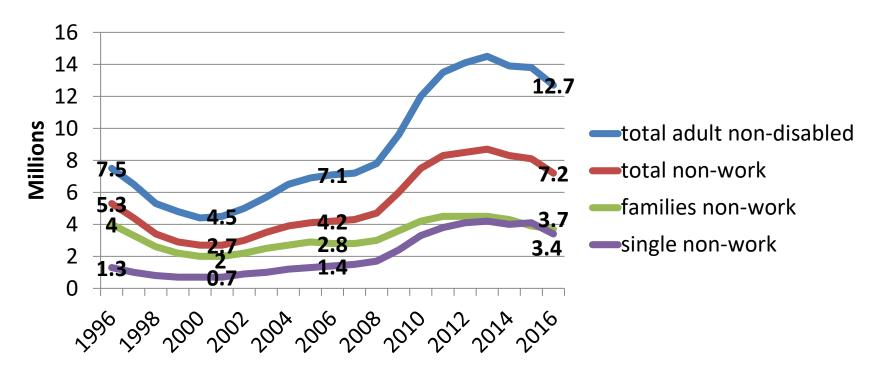
Source: FNS- SNAP Quality Control Sample. USDA- ERS Household Food Security in the U.S. data 2000-16. Estimated effects of differences in data collection screening 1996-99.

Numbers of non-working SNAP households closely mirrors TANF trends for the first five years after welfare reform, then diverges Millions of households 1996-2016



Source: FNS- SNAP Quality Control Sample & HHS- TANF Caseload Data

Growth of non-working households (millions) 1996-2016



Source: FNS- SNAP Quality Control Sample & HHS- TANF Caseload Data