





x4 POST OPEN/CLOSED FRONT WHEEL ALIGNMENT

OR SERVICE LIFTS

15,000 LB. 4 POST **ALIGNMENT LIFTS**





15,000 LB. 4 POST HEAVY DUTY PLATFORM "OPEN" OR CLOSED FRONT ALIGNMENT LIFTS
100% MADE IN NORTH AMERICA





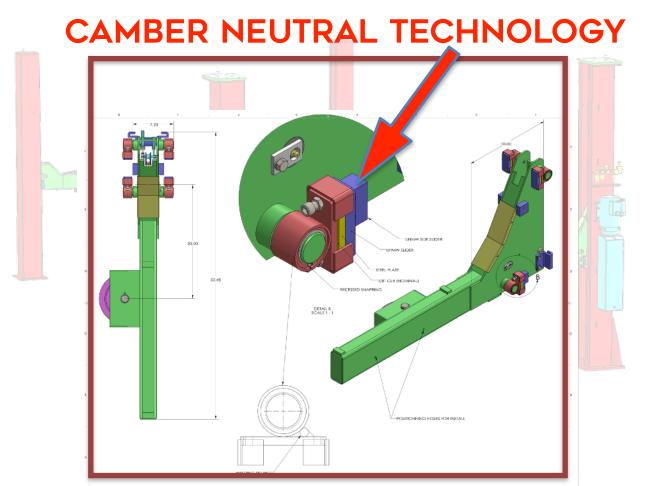







ADJUSTABLE FRONT ARMS







UNIQUE ADJUSTABLE ARM DESIGN






FOUR POST OPEN FRONT



CAMBER NEUTRAL TECHNOLOGY



DESIGN FEATURES:

- * NO FRONT TRAVERSE BEAM OBSTRUCTION
- * PRECISE ALIGNMENT READINGS
- * LOW MAINTENANCE COSTS LARGER DOUBLE STACKED PULLEYS & CABLES LAST LONGER
- * FIELD REPLACEABLE FRONT BEARINGS





4 POST

TLS415ALOXR1 / TLS415FDOXR1

AUTOMOTIVE AND LIGHT TRUCK GENERAL SERVICE

100% DESIGNED AND BUILT IN NORTH AMERICA

THE ONLY 4 POST WITH "CAMBER NEUTRAL" TECHNOLOGY

"OPEN FRONT"4 POST ALIGNMENT OR SERVICE 15,000 LB. / 6.8T CAPACITY

THE TLS DIFFERENCE

- * PREMIUM 1/2" (12,3MM) CABLES / 9" (229MM) MACHINED STEEL PULLEYS
- * RUNWAYS LIFT HIGHER & COLLAPSE LOWER
- * PREMIUM POWDER COAT & GREASE FITTINGS AT ALL PULLEY PINS
- * LEVEL NON FLEX DOUBLE WALL RUNWAYS WITH "Z' RAILS"
- * BUILT IN NORTH AMERICA WITH PREMIUM COMPONENTS



"CAMBER NEUTRAL" TECHNOLOGY - ADJUSTABLE ARM BEARINGS **PATENT PENDING**

OPTIONAL ACCESSORIES



Heavy duty 7,500 lb. (3.4T) Jacking beam TLS-RJ75HD 5 vr. parts warranty



Stainless Steel Turnplates TLSSTP



Shatterproof 24V LED Lighting kit shuts off automatically before reaching the floor #TI SI FD



Removeable Runway Step Platforms with non slip surface #TLSMWS

4 POST ALIGNMENT 15,000 LB./ 6.8T CAPACITY

ALIGNMENT OR GENERAL SERVICE 210" OR 237"/ 5.3M OR 6M LONG RUNWAYS

AT TLS WE BUILD LIFTS THAT LAST LONGER, PERFORM BETTER & COST LESS TO OPERATE

SPECIFICATIONS	
Capacity	15,000 lbs / 6.8T
Overall Length Extended Model	287 1/2" / 7303 mm
Overall Length Standard Model	260 1/2" / 6617 mm
Deck Length Extended Model	238" / 6045mm
Deck Length Standard Model	211" / 5359mm
Overall Width	143" 3632mm front /137 1/2" /
	3493mm rear
Deck Width	23" / 584mm
Lowered Height	8 3/8" / 267mm
Raised Height	75" / 1905mm
Min. 4 Wheel Align. WB	84" / 2134mm
Max.4 Wheel Align. WB	164-1/2" / 4178mm
Max. 2 Wheel Align. WB	209" or 182" /
	5309mm or 4623mm
Max. Service WB	220" or 193" / 5588mm or 4902mm
Lift Time	70 seconds
Power Requirement	230V - 60Hz - 1 Ph - 20amp
Shipping Weight	5,000 lb. / 2.3T
Part Number	TLS415ALOXR1/TLS415FDOXR1

ADDITIONAL FEATURES



Pulley and cables



Double wall deck with Z rail



Open runway slots under rear slip plates



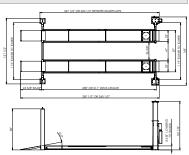
"Camber Neutral" adjustable front arms

FEATURES

- Built to higher quality standard; 100% North American made premium US Bucher 2HP / 1.5kw power unit.
- · Corrosion resistant protection - steel components are wheela-brator shot blasted and acid washed before a "double bake" powder coat finish is applied.
- · Superior structural strength provides longer life and more precise alignments - Non flex double wall 23" / 584mm wide runways with built in "Z" rail. Heavy duty 10" x 8-3/8" x 1/4" wall / 254mm x 213mm x 6mm wall columns and 3" x 8-1/4" / 72mm x 210mm tube traverse
- Greater flexibility with more models to chose from - Available in two runway lengths with built in wheel alignment or service deck. Lift can be ordered in red or blue.
- Premium options and accessories can expand the capabilities and service life - Stainless steel radius plates and rear steer plates, built in tire inflation hoses, removable work steps. LED runway lighting and premium long life 5 year warranty HD jacking beams

- style grease fittings at all 1-1/2" / 38mm plated hinge pins. Runway under rear slip plates is open to prevent water and dirt collecting. Thirty 7/8" / 22mm enclosed plated steel slip plate balls provide better support with minimal
- Extended Life "Non Twist" Cable design - Machined steel nickel plated 9" / 229mm pulleys with bronze self lubricating bushings. Non spin fatique resistant 1/2" / 12.3 mm cables are routed on double stacked pulleys (versus four stacked) to reduce stress
- Low pressure hydraulics provides longer life - 4"ID x 65" / 102mm ID x 1651mm cylinder is mounted under the runway and use a premium "Parker" seal and wear ring with chrome plated plunger
- Designed for optimum productivity - OPEN FRONT design provides clear access .Single point control with stainless steel cylinder air releases engage 12 locking positions. Adjustable locking ladders 81" x 2-3/4" x 3/8" / 2057mm x 70mm x 9.5mm thick allow for accurate levelling. Power

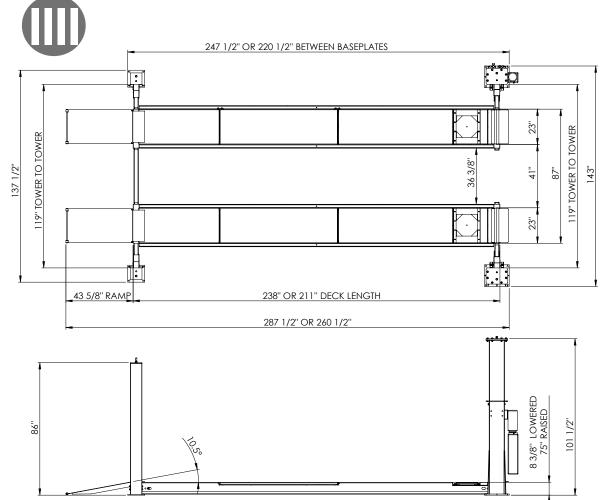
EQUIPMENT FOOTPRINT



TOTAL AUTOMOTIVE LIFTING SOLUTIONS INC. 2300 SPEERS RD OAKVILLE, ON L6L 2X8 PHONE (877) 799-5438



"OPEN FRONT" STANDARD OR EXTENED





IDEAL WORKING DIMENSIONS

RAISED HEIGHT 74", LOWERED HEIGHT 8 3/8"- 4 WHEEL ALIGNMENT - 84" TO 164 1/2" 2 WHEEL ALIGNMENT -182" TO 209"



"OPEN FRONT" SPECIFICATIONS



SPECIFICATIONS	
Capacity	15,000 lbs / 6.8T
Overall Length Extended Model	287 1/2" / 7303 mm
Overall Length Standard Model	260 1/2" / 6617 mm
Deck Length Extended Model	238" / 6045mm
Deck Length Standard Model	211" / 5359mm
Overall Width	143" 3632mm front /137 1/2" /
	3493mm rear
Deck Width	23" / 584mm
Lowered Height	8 3/8" / 267mm
Raised Height	75" / 1905mm
Min. 4 Wheel Align. WB	84" / 2134mm
Max.4 Wheel Align. WB	164-1/2" / 4178mm
Max. 2 Wheel Align. WB	209" or 182" /
	5309mm or 4623mm
Max. Service WB	220" or 193" / 5588mm or 4902mm
Lift Time	70 seconds
Power Requirement	230V - 60Hz - 1 Ph - 20amp
Shipping Weight	5,000 lb. / 2.3T
Part Number	TLS415ALOXR1/ TLS415FDOXR1










15,000 LB. 4 POST PLATFORM "CLOSED FRONT" ALIGNMENT LIFTS

100% MADE IN NORTH AMERICA





TLS415ALCRX1



FOUR POST CLOSED FRONT



RUGGED WORK PLATFORM FOR CARS & LIGHT TRUCKS

DESIGN FEATURES:

- * STRUCTURALLY STRONGER THAN COMPETITORS
- * TWO RUNWAY LENGTHS TO CHOSE FROM
- * PRECISE ALIGNMENT READINGS
- * LOW MAINTENANCE COSTS LARGER DOUBLE STACKED PULLEYS & CABLES LAST LONGER





4 POST TLS415ALCRx1 / TLS415FDCRx1

AUTOMOTIVE AND LIGHT TRUCK GENERAL SERVICE

100% DESIGNED AND BUILT IN NORTH AMERICA

LIGHT DUTY 4 POST ALIGNMENT OR SERVICE 15,000 LB. / 6.8T CAPACITY

THE TLS DIFFERENCE

- * PREMIUM 1/2" (12.3MM) CABLES / 9" (229MM) MACHINED STEEL PULLEYS * RUNWAYS LIFT HIGHER & COLLAPSE LOWER
- * PREMIUM POWDER COAT & GREASE FITTINGS AT ALL PULLEY PINS
- * LEVEL NON FLEX DOUBLE WALL RUNWAYS WITH "Z' RAILS"
- * BUILT IN NORTH AMERICA WITH PREMIUM COMPONENTS





4 POST ALIGNMENT 15,000 LB./ 6.8T CAPACITY ALIGNMENT TLS415ALCRx1 / EXTENDED TLS415ALCXx1 SERVICE TLS415FDCRx1 / EXTENDED TLS415FDCXx1

AT TLS OUR GOAL IS TO BUILD LIFTS THAT LAST LONGER, PERFORM BETTER AND COST LESS TO OPERATE

SPECIFICATIONS	
Capacity	15,000 lbs / 6.8T
Overall Length Extended Model	285" / 7239 mm
Overall Length Standard Model	258" / 6553 mm
Deck Length Extended Model	238" / 6045mm
Deck Length Standard Model	211" / 5359mm
Overall Width	137 1/2" / 3493mm
Deck Width	23" / 584mm
Lowered Height	8 3/8" / 213mm
Raised Height	75" / 1905mm
Min. 4 Wheel Align. WB	84" / 2134mm
Max.4 Wheel Align. WB	164-1/2" / 4178mm
Max. 2 Wheel Align. WB	209" or 182" /
	5309mm or 4623mm
Max. Service WB	220" or 193" / 5588mm or 4902mm
Lift Time	70 seconds
Power Requirement	230V - 60Hz - 1 Ph - 20amp
Shipping Weight	4,750 lb. / 2.2T
Part Number	TLS415ALOXR1/TLS415FDOXR1

ADDITIONAL FEATURES



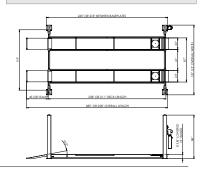


Open runway slots under rear slip plates

FEATURES

- · Built to higher quality standard; 100% North American made premium US Bucher 2HP / 1.5kw power unit.
- · Corrosion resistant protection steel components are wheel-a-brator shot blasted and acid washed before a "double bake" powder coat finish is applied.
- · Superior structural strength provides longer life and more precise alignments - Non flex double wall 23" / 584mm wide runways with built in "Z" rail. Heavy duty 10" x 8 3/8" x 1/8" wall / 254mm x 213mm x 3.2mm wall columns and 3" x 6 x 1/4" / 72mm x 210mm x 6.4mm tube traverse beams.
- · Greater flexibility with more models to chose from Available in two runway lengths with built in wheel alignment or service deck. Lift can be ordered in
- · Premium options and accessories can expand the capabilities and service life - Stainless steel radius plates and rear steer plates, built in tire inflation hoses, removable work steps, LED runway lighting and premium long life 5 year warranty HD jacking beams
- \cdot Lower maintenance costs Zirk style grease fittings at all 1 1/2" / 38mm plated hinge pins. Runway under rear slip plates is open to prevent water and dirt collecting. Thirty-two 7/8" / 875mm enclosed plated steel slip plate balls provide better support with minimal maintenance
- Extended Life "Non Twist" Cable design Machined steel nickel plated 9" / 229mm pulleys with bronze self lubricating bushings. Non spin fatigue resistant 1/2" / 12.3 mm cables are routed on double stacked pulleys (versus four stacked) to reduce stress and wear.
- Low pressure hydraulics provides longer life 4" ID x 65" / 102mm ID x 1651mm cylinder is mounted under the runway and use a premium "Parker" seal and wear ring with chrome plated plunger shaft.
- Designed for optimum productivity Single point control with stainless steel cylinder air releases engage 11 locking positions. Adjustable locking ladders 81" x 6" x 5/16" 2057mm x 70mm x 7.9 mm thick allow for accurate levelling. Power unit can be mounted on a front or rear column Built in runway compressed air outlets front and rear

EQUIPMENT FOOTPRINT

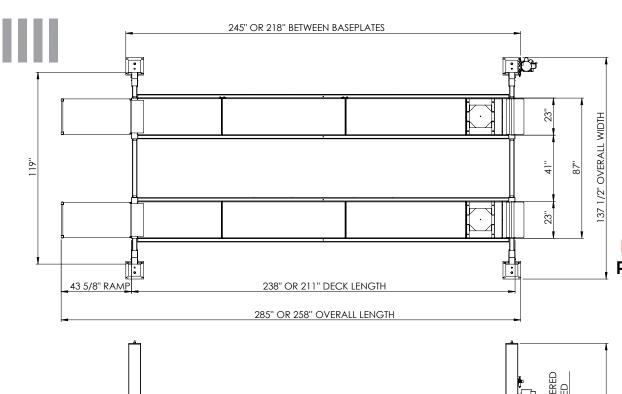








STANDARD OR EXTENED LENGTH



IDEAL WORKING DIMENSIONS

RAISED HEIGHT 75", LOWERED HEIGHT 8 3/8"- 4 WHEEL ALIGNMENT - 84" TO 164 1/2" 2 WHEEL ALIGNMENT -182" TO 209"



TECHNICAL SPECIFICATIONS

SPECIFICATIONS	
Capacity	15,000 lbs / 6.8T
Overall Length Extended Model	285" / 7239 mm
Overall Length Standard Model	258" / 6553 mm
Deck Length Extended Model	238" / 6045mm
Deck Length Standard Model	211" / 5359mm
Overall Width	137 1/2" / 3493mm
Deck Width	23" / 584mm
Lowered Height	8 3/8" / 213mm
Raised Height	75" / 1905mm
Min. 4 Wheel Align. WB	84" / 2134mm
Max.4 Wheel Align. WB	164-1/2" / 4178mm
Max. 2 Wheel Align. WB	209" or 182" /
	5309mm or 4623mm
Max. Service WB	220" or 193" / 5588mm or 4902mm
Lift Time	70 seconds
Power Requirement	230V - 60Hz - 1 Ph - 20amp
Shipping Weight	4,750 lb. / 2.2T
Part Number	TLS415ALOXR1/ TLS415FDOXR1





RUNWAYS 23"WIDE X UP TO 238" LONG





TLS415ALCRX1

15,000 LB. CAPACITY

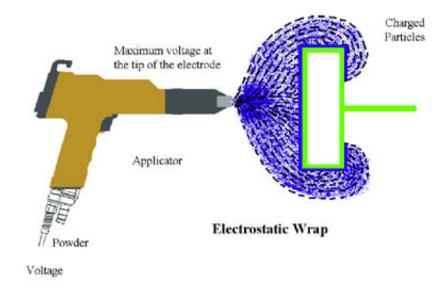
137 1/2" W X 260 1/2" OR L 285" SHOT BLASTED STEEL -POWDER COATED





PREMIUM DOUBLE BAKE POWDER COAT SURFACE PROTECTION







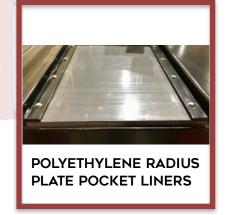


EXCLUSIVE FEATURESPREMIUM FEATURES:

















ALI PROOF LOAD TESTING AT 22,500 LB.











BUILT IN WHEEL ALIGNMENT PRECISE MEASURING ANY HEIGHT



TLS415ALOXR1





ALIGNMENT COMPATIBLE RECESSED ADJUSTABLE
PLATE POCKETS, OPTIONAL STAINLESS STEEL RADIUS
PLATES, POLYETHELENE POCKET PROTECTION &
POWDER COAT





PREMIUM MONARCH (BUCHER) US MADE POWER UNIT





TLS415ALCRX1

NORTH AMERICAN
POWER UNIT WITH
MONARCH US MADE
220V 1 PH OPTIONAL
3 PH, REGULATOR,
WATER TRAP/OILER
STANDARD





RETRACTABLE FLIP DOWN FRONT WHEEL STOPS





OPEN FRONT ACCESS PROPRIETARY DROP





REINFORCED LOW ANGLE APPROACH RAMPS








DESIGNED FOR LOW APPROACH ANGLE

48" APPROACH
RAMPS 8 3/8"
LOWERED HEIGHT
DIAMOND PLATE
WITH GUSSETS





SELF DRAINING REAR SLIP PLATES WITH 3/4" CHROME ROLLERS





TLS415ALOXR1

TLS415ALCRX1


PROPRIETARY DOUBLE SHELL

RUNWAY DESIGN INNER & OUTER JACK TRACK 23" DUAL WHEEL DECK





NON SAG DOUBLE WALL RUNWAYS





NON FLEX RUNWAY

DESIGN, PROPRIETARY **DOUBLE SHELL INNER & OUTER JACK TRACK** 23"WIDE DUAL WHEEL **DECK**



IIII FORMED COLUMN & CARRIAGE







ADJUSTABLE LEVEL 11 POSITION **ADJUSTABLE** LOCKING LADDER QT100 STEEL 75" TALL X 2 1/2" WIDE X 5/16" THICK





PREMIUM INDUSTRIAL PRE-STRESSED CABLES





1/2" PRE- STRETCHED WIRE ROPE PROPRIETARY NON ROTATION TRUNION DESIGN STRESS FREE CABLE ROUTING





PRECISION MACHINE DOUBLE STACK STEEL PULLEYS







LOW MAINTENANCE

9" MACHINED DOUBLE STACKED STEEL PULLEYS, BRONZE SELF LUBRICATING OIL LITE BEARINGS, 1/2" PRE STRETCHED WIRE ROPE



MORE FEATURES COME STANDARD








ADDED FEATURES -GREASE FITTINGS AT ALL HINGE POINTS & BUILT IN RUNWAY AIR OUTLETS





PREMIUM HYDRAULICS NORTH AMERICAN MADE





TLS415ALOXR1

TLS415ALCRX1

PREMIUM HYDRAULICS

"PARKER" SEAL /WEAR RING CHROME **CYLINDER ROD VELOCITY FUSED** SAFETY LARGE 3 1/4" **ID BORE CYLINDER**







PROVEN "INDUSTRIAL" RUST PROOFING SPRAYED INSIDE & OUTSIDE RUNWAY SURFACES













OIL DRAIN, WORK STEPS, RUNWAY TIRE INFLATION HOSES & LED LIGHTING









OPTIONAL ALIGNMENT LIFT OPTIONS





PREMIUM 'HEAVY DUTY" 7,500 LB. AC MADE IN DENMARK JACKING BEAMS 5 YR. - PARTS WARRANTY







PREMIUM PLASTIC WRAPPED STEEL FRAMED SHIPPING PACKAGE



TLS415ALOXR1 TLS415ALCRX1