The June 2018 Newsletter Gardens Gate



Port St. Lucie Botanical Gardens



EXOTIC FRUITS

In the industry, they're known as exotic fruits or specialty produce, and some people might think of these fruits and vegetables as unusual, uncommon, or simply strange.

Although exotic fruits and vegetables still represent a small percentage of all produce sales, some things once introduced as specialty items are now mainstream and not considered exotic anymore. In fact, most exotic fruits can be grown right here.

AVOCADOS

Although it might not seem like it would show up on a list of exotic fruits, avocados were, once upon a time, new to the average American consumer. But these days most everyone enjoys freshly made guacamole dip, and avocados are now commonplace in grocery stores.

These fruits have a smooth and delicious texture and flavor that makes them great on sandwiches and in salads, blended into sauces and dressings, and can even be used as an alternative to butter and oil to add healthy fat and flavor to things like pudding and cake.

June Calendar

Continued on Pg 3

Parties .	Sec. 1	3	Const.	8	No. of

President's Message Board & Committees Video Of The Month Out & About with The Gardens

•	
Pa	2
Pg	2
Pα	2

Pg7

June Planting Calendar
What's Flowering & Edibles to Plant
Partners in Horticulture Education
Garden Center Plant Sale
Propagation Thank You
HIGHLIGHT: Garden Club
Uncoming Events

Pq22
Pq23
Da 2.4

Pg24
Pg26

<u> </u>	20
Pg	26
_	27

-9	20
Pa	27
<u>гу</u>	<u> </u>
ь.	20
Da	20

<u></u>	ч	_	<u> </u>
Ξ	_		Ξ
Р	a	3	5
÷	_	_	_

RemindeR

TASTE OF THE TROPICS PLANT SALE

SATURDAY • JUNE 1614

9:00 AM - 1:00 PM



2410 SE Westmoreland Blvd. Port St. Lucie, FL 34952 Phone: 772.337.1959

Fax: 772.237.5952

E-mail: info@pslbotanicalgardens.org

Web: www.pslbg.org

Hours: Wednesday - Saturday 10am - 4pm

Sunday Noon - 4pm

Closed Monday, Tuesday & Holidays

Suggested Donations: Adults \$5

Students \$2

Children 12 & Under Welcome Free for FPSLBG Members and

Active Military with family (IDs required)

Mission Statement . . .

Friends' mission is to create and maintain a beautiful, serene sanctuary in the center of Port St. Lucie that is environmentally sound and naturally diverse and to provide educational, cultural and recreational opportunities for all who visit.

Officers & Directors . . .

President: Joleen King
Vice President: Brenda Gustafson
Secretary: Judy Nash-Wade
Treasurer: Claire Clark
Directors: Mike Alexander

Jeff Chambers Melinda DeMarco Jeffrey Policar Glenn Ryals Tim Sutton Joe Wojcik

Standing Committee Chairs . . .

Election Committee:

Stephanie

Alessandrini-Giarraffa Finance Committee: Claire Clark

Gift Shop Committee:

Mike Alexander
Brenda Gustafson

Horticulture Committee: Membership & Volunteer

1 - ff Cl - - - l - - - -

Committee:

Jeff Chambers

Resource Development Committee:

Melinda DeMarco

Strategic Planning Committee: Glenn Ryals

Newsletter...

Editor: Judy Nash-Wade Design: Mark Barnes

The Gardens is managed and operated by Friends of the Port St. Lucie Botanical Gardens, Inc., a non-profit 501(c)(3) public charity organization, that was founded to help support the daily operations of The Gardens. Friends volunteers provide hands-on daily oversight of the facility, including staffing to handle the many visitors year round. Please consider becoming a member of Friends. Friends' is a 100% volunteer organization. In all cases, donations are deductible to the extent allowed by law.

PRESIDENT'S MESSAGE...

June 21 this year marks the Summer Solstice and longest day of the year. At the Gardens, summer is a period of reduced visitor traffic, higher temperatures and humidity for working on hard labor projects outdoors, and a time when our volunteers look for creative ways to the Gardens without improve overtaxing anyone's ability to work. Some of the ambitious projects on the clipboard are: establishing a proper display for everyone's favorite Desert Roses (Adenium Obesam);



construction of new and improved propagation benches and raised beds for the Veterans Victory Corps project; erection of the new ramada/pavilion in our Secret Garden, and more. All ambitious and worthy. Consider volunteering to assist!

If you've visited the Gardens recently, you've seen firsthand Phase I of the City's Westmoreland Project adjacent to the Gardens which will bring to reality a new traffic rotary and an expansion of our pond to meet the needs of the expanded irrigation requirements.

Plan to visit the Gardens during June. We can't promise low temperatures or humidity, but we can offer shade and A/C when you need it. Hope to see you soon!

Joleen King President



Avocados grow on big trees in <u>US hardiness zones 8</u> <u>-11</u>. Some varieties of avocado are more tolerant of cold weather than others. While you can grow an avocado tree from the pit (seed) inside the fruit, you should know that it will be about 5 years before you get any fruit off of it.

If you want to grow your own avocados, you're better off buying a 2 or 3 year old avocado tree from a nursery. Plant your avocado tree in full sun, at least 6 hours per day, and give it plenty of space! Avocado trees can grow to 30 feet tall and 20 feet wide! These trees don't tolerate drought very well, so make sure to give it frequent deep watering.



PINEAPPLES

Pineapples are another exotic fruit that we're all pretty familiar with, but you might not realize that you could grow a pineapple in your own yard!

Like many exotic fruits, pineapples prefer a tropical climate and will happily grow outdoors in zones 11-12. However, the plant also grows well in containers which makes growing pineapple as a houseplant a possibility for most of us. You can choose to purchase a pineapple plant, start your plant from seed, or grow a pineapple from the leafy portion on the top of the fruit. A pineapple

Continued on Pg 4

Stop in to see the fun new items available in our Gift Shop as well as our very own Propagation Plants in our Garden Center.
Remember...
Father's Day is just around the corner.



Continued from Pg 3

plant will only make one fruit at a time, and, however it is started, it will be at least 2 years before and between harvesting your fruit.

Pineapples like conditions similar to cacti, so plant it in acidic soil in full sun, allow the soil to dry between waterings and don't over water.

DRAGON FRUIT

If you are an avid watcher of the wildly popular Food Network channel, then chances are you have seen the strange looking Dragon Fruit. Watching TV cooking shows helps introduce exotic fruits to us in useful ways like how to use them in our daily meals. For example, the dragon fruit is always delicious, but it is especially good when chilled in the refrigerator first. Cut it in half, and eat the magenta colored flesh using only a spoon. YUM!!

Dragon fruit is also used in smoothies, salad dressing, homemade wines, and as an additive in sauces. Depending on the variety of dragon fruit, the flesh may also be white. Both have a mild but satisfying sweetness and a smooth texture accented by a slight crunch from the tiny black seeds within it.



If it looks like a cactus, well that's because it is! The dragon fruit plant is a very cool vining cactus. They are often trained into cactus trees, will grow straight up a wall, and even grown in hanging baskets. The harvest season for dragon fruit begins in July and continues through November. The next time you're in the supermarket, check the produce section for this delicious fruit.

FINGER LIMES



Also referred to as the caviar of limes, these finger-shaped limes have a green oily skin that's very fragrant. Previously only grown in Australia, this exotic fruit has only recently been grown in the United States.

Snap the finger lime in half and squeeze out the caviar-like, bright green, yellow, or pink citrus pearls that literally ooze from the fruit into the palm of your hand. The finger lime has a very tart lime flavor, but it's the little beads of juice that burst in your mouth that makes these fruit amazing!

In the US, finger limes are currently grown in California and in southern Florida. It can be hard to grow from seed, so purchasing grafted plants is the best way to grow these cool plants at home. They live in full to part sun in zones 10-11 and are grown in a manner similar to other citrus plants. And, like other citrus plants, the finger lime has sharp thorns.

BANANAS

You might not consider it an exotic fruit since everyone is familiar with the banana, but they can be grown in mainland US. The plant is about twenty-five feet tall. It's very wide and the leaves are broad. The sweet banana that is sold in grocery stores is of the Cavendish group of bananas and only grows in tropical zones from cloned plants. However, there are many varieties of banana plants and plantains that can be grown up to zone 4 in the US.



The tropical Cavendish banana fruit grows best in very warm temps: about 60-80 degrees F. It loves water, rich soil, and takes up a lot of space. After the tree produces fruit, the mother plant dies and new trees grow up from the base of the parent tree.

Bananas do not grow from seed, but rather from suckers that sprout from the roots, or more accurately the rhizome, underground. To grow your own banana tree, you need to source a sucker from a friend or neighbor with a banana tree or a reputable nursery. There are many types of banana trees, so make sure that you know what kind you are getting. They are not all as sweet as what is sold in the grocery store.

PASSION FRUIT

Most of us are familiar with the stunning passion flower, but did you know that the passion flower grows on a lovely vine and some will produce unique, edible exotic fruit? There are many types of passion fruit ranging in color from purple to yellow. Depending on the variety, it will grow in zones 6-11.

The fruit produces very crunchy seeds within sacs of sweet and tart juice. They are easy to grow, but the passion flower vines can easily become intrusive in your garden and will quickly take over! Wild passion fruit typically sprouts in early spring and the fruit ripens from August til frost. They require very little care and the usual maintenance consists of pulling unwanted sprouts as you would do any



other weed. Growing passion fruit from seed can be difficult, so you might want to purchase plants.



If you Plant They will come!

UPCOMING CLASSES

Butterfly **Desert Rose Garden to Table**

Please Register Online www.pindersnursery.com



Monday-Saturday 9-5 • Sunday 10-4 Since 1975, Locally Owned & Operated

5500 SW Martin Hwy. Palm City

..growing flowers, food and friendships! 772-781-8085



Seen Around The Gardens













Ladybug Launch













ELEGANT • FULL-SERVICE • EVENT FACILITY

Port St Lucie, FL 34952

9221 SE Civic Center PI PSLCivicCenter@cityofpsl.com www.cityofpsl.com/civic 772-807-4488



2601 SE Morningside Blvd. • (772) 398-2901 Port St. Lucie, FL 34952 • Fax: (772) 398-2778

Welcome to All Garden Goers...

This month our Jazz Jams will be held on June 13th & June 27th

starting at 6:30 pm

At The Garden

Donation \$6 per person. **Gardens & Jazz Society** Members \$5 per person.

Sponsored by the Fort Pierce Jazz & Blues Society





772.801.8800 Mark@MarkBarnesMusic.com

Business Card Designs Logo Designs **Graphic Designs** Speciality Cards Real Estate Ads & Designs Video Home Tours **Basic Web Sites** Copyright Services **ASCAP & Music Site Setup QR Code Design** Video Bios and Resumes **Power Point Presentations** Virtual Assistant **Real Estate Services**

Our Wonderful Volunteers










Visitor's Pics
















































EXPERIENCE COUNTS - AND SAVINGS ADD UP



Find out about the **Competitive Rates** and **Special Benefits** available through the AARP* Auto Insurance Program from The Hartford.

Ready to learn more? Contact our agency now:

POST INSURANCE



SEE HOW MUCH YOU COULD SAVE! Call today for your FREE, no-obligation quote:

772-878-8184

POST INSURANCE 146 NW Central Park Plaza, Suite 102 Port St. Lucie, FL, 34986

info@insurewithpost.com www.InsureWithPost.com







4 th	Newsletter Committee Meeting	4:00 - 5:00 pm	All Welcome
4 th	FPSLBG 2020 Meeting	5:00 - 6:00 pm	All welcome
4 th	River Vista HOA Board Meeting	7:00 - 9:00 pm	HOA Members Only
6 th	Intermediate Spanish Class	10:00 - 11:30 am	All Welcome
7 th	Volunteer Review Committee	12:00 - 12:30 pm	Members Welcome
11 th	FPSLBG Board of Directors Meeting	4:30 pm - 6:30 pm	Members Welcome
12 th	PSL Orchid Society Meeting	12:00 - 3:00 pm	All Welcome
12 th	Master Naturalists Meeting	7:00 - 9:00 pm	Members Welcome
13 th	Intermediate Spanish Class	10:00 - 11:30 am	All Welcome
13 th	Ft. Pierce Jazz & Blues Jazz Jams	6:30 - 9:30 pm	\$6 Donation, \$5 Members
14 th	Volunteer Review Committee	12:00 - 12:30 pm	Members Welcome
14 th	PSL Angler's Meeting	5:30 - 9:30 pm	All Welcome
16 th	Taste of the Tropics Plant Sale	9:00 am - 1:00 pm	All Welcome
20 th	Intermediate Spanish Classes	10:00 - 11:30 am	All welcome
21 st	Volunteer Review Committee	12:00 - 12:30 pm	Members Welcome
21 st	TC Rare Fruit Club Meeting.	7:00 - 9:00 pm	All welcome
23 rd	Veterans Victory Corps Meeting	9:00 - 9:30 am	Veterans Welcome
23 rd	TC Bonsai Society Meeting	10:00 am - 12:00 pm	All Welcome
25 th	Treasure Coast Bromeliad Society	5:30 pm - 9:00 pm	All Welcome
27 th	Intermediate Spanish Classes	10:00 - 11:30 am	All Welcome
27 th	German American Board Meeting	2:00 pm - 4:00 pm	Members Welcome
27 th	Ft. Pierce Jazz & Blues Jazz Jams	6:30 - 9:30 pm	\$6 Donation, \$5 Members
28 th	Volunteer Review Committee	12:00 - 12:30 pm	Members Welcome



www.PSLBG.org • The Gardens is closed Mondays & Tuesdays For more information on events, please call 772.337.1959



University of Florida IFAS Extension Central Florida Gardening Calendar - June

What to Plant

Annuals/Bedding Plants: Annuals that can take full sun during the increasingly hot summer months include celosia, portulaca, vinca, and some coleus. **See** *Annuals*: http://edis.ifas.ufl.edu/topic_annual_landscape_plants

Palms: Summer's warm, rainy months are the perfect time to plant palms. Make sure not to cover the trunk with soil. **See** *Palms*: http://edis.ifas.ufl.edu/topic_palms

Herbs: Plant heat-loving herbs, including basil, ginger, summer savory, cumin, Mexican tarragon, and rosemary. **See** *Herbs*: http://edis.ifas.ufl.edu/topic_herbs

Vegetables: Plant tropical vegetables, such as boniato, calabaza, and chayote this month. **See** *South Florida Tropicals*: http://edis.ifas.ufl.edu/topic series south florida tropicals and *Chayote*: http://edis.ifas.ufl.edu/topic series south florida tropicals and *Chayote*: http://edis.ifas.ufl.edu/topic series south florida tropicals and *Chayote*: http://edis.ifas.ufl.edu/topic series south florida tropicals

What to Do

Pests: Monitor the landscape and garden weekly for harmful insects. Knowing which insects attack a plant can aid in identification and treatment. **See** *Landscape Pest Management*: http://edis.ifas.ufl.edu/topic landscape pests

Irrigation: Watch for drought stress and water as needed if rainfall has been spotty. Focus on new plantings and follow watering restrictions. When rains begin, shut down the irrigation system. **See** *Landscape Irrigation*: http://edis.ifas.ufl.edu/topic_landscape_irrigation

Propagation: Produce more plants by air layering, grafting, division, or cuttings. **See** Seeds and Propagation (Lawn and Garden): http://edis.ifas.ufl.edu/topic_garden_propagation

Palms and cycads: Watch for nutrient deficiencies or other problems and use an appropriate treatment. **See** *Palm Care*: http://edis.ifas.ufl.edu/topic_palm_care

Pruning: Lightly prune summer-flowering shrubs, like hibiscus, oleander, and ixora, during the warmer months to increase blooming. **See***Pruning Landscape Trees and Shrubs*: http://edis.ifas.ufl.edu/topic tree pruning

Fertilizer Bans: Numerous municipalities in south Florida prohibit the application of fertilizer to lawns and/or landscape plants during the summer rainy season (June–September). See if such an ordinance exists in your area.

Lawns: Check frequently for damaged areas and keep insects in check with early treatment. Determine whether yellow and brown lawn patches are caused by chinch bugs, disease, or lack of water. Take time to determine the cause so your remedy is effective. Rejuvenate areas where grass does not grow well by replacing it with versatile groundcovers. See Garden Pest Insects: http://edis.ifas.ufl.edu/topic_garden_pest_insects, The Florida-Friendly Landscaping™ Guide to Plant Selection & Landscape Design: http://fyn.ifas.ufl.edu/pdf/FYN_Plant_Selection_Guide_v090110.pdf, and Ground Covers: http://edis.ifas.ufl.edu/topic_ground_covers. See Lawn Fertilizer: http://edis.ifas.ufl.edu/topic_ground_covers. See

Soil solarization: Clean up your vegetable garden and solarize the soil for 4–6 weeks to kill pests and disease. **See** *Soil Solarization*: http://edis.ifas.ufl.edu/topic soil solarization

Lightning safety: Be safe outdoors during storm season.



* In both North and South.







For more information, please visit GardeningSolutions.ifas.ufl.edu

Angel's Trumpet Non-native, evergreen (Brugmansia spp.)

Jacaranda

Non-native, semi-deciduous (Jacaranda mimosifolia)

Orange Geiger Tree
Non-native, evergreen (Cordia sebestena)

Yellow Poinciana

Non-native, semi-deciduous (Peltophorum dubium)



	North	Central	South
Survives tires Transparting	Sweet Potatoes	Sweet Potatoes	Sweet Potatoes
Tareplante (Tare			
Jee'de Geede	Okra Peas (southern)	Okra Peas (southern)	











PARTNER WITH US TO KEEP PORT ST. LUCIE BEAUT

> All it takes is time and the willingness to collect litter twelve times a year.

VOLUNTEERS RECEIVE

- Litter Tongs
- Training
- Trash Bags
- Pickup Service
- Saftey Vest
- Community Pride
- Certificate of Appreciation
 - Adopt-A-Street Sign

For more information or to join: www.CityofPSL.com/kpslb KEEP AMERICA 450 SW Thornhill Dr. Port St. Lucie, FL. 34984 BEAUTIFUL (772) 873-6312 | KPSLB@CityofPSL.con



PortSaintLucieFL.HeavensBest.com

CARPET • HARDWOOD FLOORS

FREE ROOM CLEAN 2 ROOMS \$109

Clean 2 rooms for \$109 and get the third room free.



Larry Justice & Curtis Justice

772,464,7342 Office 772.763.8200 Larry 772.453.7956 Curtis

Serving The Treasure Coast For Over 15 years

As an old gardener saying goes...

"The better the outside looks, the worse the inside looks."

LET US HELP YOU WITH THAT!



VISIT OUR WEBSITE

Partners in Horticulture Education

With the assistance of the St. Lucie County Master Gardeners and PSLBG volunteers, students and Veterans learn basic Horticulture practices.



High School Horticulture Club

Learn and Earn Community Service hours!

Note: formal activity for students is on break for the summer. Students may still volunteer in the Gardens and attend workshops.

Workshops and Garden Time hours count toward students' volunteer community service hours. Open to all High School students! Add your school logo to our growing Horticulture partnership.



Contact Jeffrey Policar or Heather Furnari at 772-337-1959 for more information.



Veteran Victory Corps:

A horticulture program for Veterans and their family members! Enjoy comradery, handson workshops, and opportunities for providing service to your community!

VVC meets on the **4**th **Saturday of the month from 0900-0930** in the Veteran Victory Corps area near the GL Homes Green House in the Garden Center (weather permitting – or check at the Welcome Center in the **Pavilion**) Bring your own morning drink.

Contact: Judy, American Red Cross - Service to the Armed Forces at judy.nash-wade@redcross.org or the Port St. Lucie Botanical Gardens office: 772-337-1959.







JOIN US... July 16, 2018 - 9AM - 2PM at the Garden Center Propagation Area Lots of Plants & Specials!

Many plants will be







Deepest thanks go out to our St. Lucie County Community for all the wonderful plant donations we are receiving every week. This really helps our propagation garden grow and provide plants at very reasonable prices. If you drop off a plant, please be sure to leave the name of the plant and your name so we can include you in the Newsletter. Call me if you want to make a plant donation.

Keep the plants coming! Brenda Gustafson, Horticulture Chair 772-337-1959



Thank you to **Nilda Santos & her pup** for the generous donation of Fireball bromeliads and staghorns.



A Big Thank you to **Greg Fallin** for his generous donation of crotons and cuttings that we have added to our collection in the gardens.



Thanks to **Peggy Malathion & Margie Jones** for their generous donation of Bromeliads

St. Lucie West Garden Club

ATTENTION:

Nature Lovers, Butterfly Gardeners, Bird Watchers, Conservationists, and Those Who Enjoy Flowers and Plants.



The St. Lucie West Garden Club (established 1991) meets at PGA Legacy Golf & Tennis Club the 4th Monday of each month.

Call President, Pam Allen (561) 891-2959 or Membership Chairman, Darlene Berube (508) 415-7345 for more information.

See our Facebook page St. Lucie West Garden Club.





To help at the Propagation Garden Center and many other areas throughout the Garden!

If you enjoy gardening and want to learn more about propagating your Florida plants, increase your plant knowledge and other gardening techniques join our team at the Propagation Garden Center. We're there to work and learn together. We're a friendly group who would like you to join us even if it's for only a couple of hours a week. Call Jeff Chambers at 772-337-1959 or visit The Gardens during our normal business hours.



TREASURE COAST RARE FRUIT CLUB

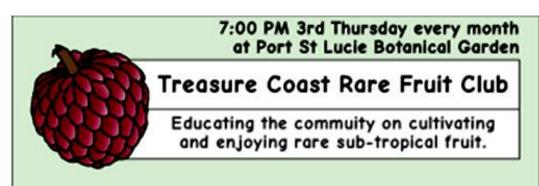
A chapter of the Rare Fruit Council International

The objective of the Treasure Coast Rare Fruit Club is to promote the cultivation, propagation and distribution of new edible species, improved varieties and the use of tropical, subtropical and rare fruits within the tri-county area.

Their mission is to educate our members and the public as to the merits of these plants and to encourage and extend their cultivation. Be it door yard or commercial use, they believe that tropical and rare fruits have a solid place and use in the community.

Members are a mix of amateur dooryard and professional horticulturists, who love to learn and share findings and expertise with everyone that will listen. These are the times that sustainable gardening is not only a true pleasure but essential.

Visit their website or visit their next meeting at 7 p.m. on June 21, 2018 here at the Port St. Lucie Botanical Gardens. They will be happy to invite you to join them and be a part of the tri-county experience in growing and harvesting the rare fruits of our area.



772-261-4621
TCRFClub@gmail.com
www.facebook/tcrarefruit
www.TreasureCoastRareFruitClub.com

Are you a Member of Friends? Friends Membership is...



Friends of the Port St. Lucie Botanical Gardens, Inc., We Are A Growing Community!



Click Here to Join or Renew Your Membership Today



Connect. Integrate. Simplify.

Technology for every workplace delivering advanced functionality, ease of use and peace of mind.

TOSHIBA BUSINESS SOLUTIONS





Pleased to be in your office

Proud to be in your community



THINK OF US AS YOUR OFFICE SOLUTIONS PARTNER!

Toshiba Business Solutions
Proud to Sponsor
"Steppin' Out for SafeSpace"

It's not just a slogan; they're words we live by. Our local Toshiba team lives in this community just like you. Let us help you save as much as 40% on your document management needs.

To learn more please contact:

Daniel Pimpo 772-418-0033

Daniel.Pimpo@tbs.toshiba.com

Lets grow together





SHADES • SHUTTERS • DRAPERIES







Shades • Shutters • Draperies
Family Owned and Operated For 3 Generations

VOTED BEST WINDOW COVERINGS!

- Free Shop @ Home Service
- Free Measuring & Installation
- Ask About FREE Motorization See Store For Details

SHOWROOM: 10658 S US Hwy 1 • Port St. Lucie | www.verticalvillage.net | 772-340-0400



JUNE 16,/2018 9:00 a.m. - 1:00 p.m.

TASTE OF THE TROPICS

Plank Sale Rare Tropical Fruit & Fruit Wine Tasting

In cooperation with the TREASURE COAST RARE FRUIT CLUB

- Free admission to the Botanical Gardens
 - Explore the wonderful world of tropical fruits available on the Treasure Coast
- Annuals, perennials and Florida-friendly plants
 - Fruit trees and shrubs
 Native plants
 - Orchids and exotics Bamboo
 - · Garden related crafts ·
- Gift Shop & Propagation Garden Center Specials

Find what you need to make your Garden grow.

Talk with the experts and tour the Gardens.

Free parking •



2410 SE Westmoreland Blvd, Port St Lucie - 772.337.1959

Donations to the Friends of the PSL Botanical Gardens are always gratefully appreciated